## Catalogue of Network Rail Standards

NR/CAT/STP/001

ISSUE 119 06 March - 04 June 2021

Copyright © 2021 IHS Markit Ltd Designed, Created and Published under licence from Network Rail Infrastructure Ltd.

No part of this document may be reproduced or disclosed to a third party without the written permission of IHS Markit Ltd

Network Rail Infrastructure Ltd. is part of the Network Rail Group of Companies.

### i. Contacts

### Search Support Contacts

Please note that it will help save time if you have available your System Number and Company Name.

### **IHS Customer Care**

For search queries and all other enquiries Phone: 01344 328300 or email customer.support@ihsmarkit.com

### **Other Information**

### Network Rail Standards Subscriptions IHS Markit Ltd

Phone: 01344 328000

### Network Rail Standards & Controls Publications Manager Neil Whitaker

Phone: 01908 782564

### Network Rail Standards Hard Copy Document Centre

IHS Retail Phone: 01344 328039 Fax: 01344 328005 or email: emeastore@ihsmarkit.com

### Railway Group Standards

Rail Safety & Standards Board Enquiry Desk Phone: 020 3142 5400 Website www.rssb.co.uk

### **Network Rail Technical Drawings**

National Records Group Email: nrgcivils@networkrail.co.uk





### **Table of Contents**

i. ii.		cts	
n. iii.		ards Challenge - Application Form	
m. 1.		to Network Rail Standards and Catalogue	
1.		Quick Find – Using the Index	
	1.1 1.2	Network Rail Standards	
	1.2	Network Rail Standards Framework	
	1.4	Types of Network Rail Standards	
	1.5	Other documents associated with Network Rail Standards	
	1.6	The Current NR Numbering Systems	
	1.7	Compliance Date	
	1.8	Technical Specifications for Interoperability (TSIs)	
	1.9	Railway Group Standards	
	1.10	Referenced Documents	
	1.11	Ordering Standards, Delivery & Prices	
_	1.12	The Network Rail Standards Portal.	
2.	-	jes in this Issue	
	2.1	New and Up-Issued Standards	
~	2.3	Emergency Changes (Previously Known As Letters of Instruction)	
3.		rk Rail Catalogues	
4	3.1	Network Rail Catalogues.	
4.	•	of Network Rail Standards	
	4.1		
		Level 1	
		Level 3	
	4.2	CIVIL ENGINEERING	
		Civil Engineering.	
		Company Standards	
		Specifications (including Procedures)	
		Level 1	
		Level 2	26
		Level 3	
		Guidance Notes (Including Codes of Practice)	
		Special Inspection Notices	
	4.2.2	Railway Estates Policy & Planning	
	4.3	Guidance Notes COMMERCIAL PROPERTY	31
	4.3	Level 2.	
	4.4	COMPANY STANDARDS GROUP	
		Level 2.	
	4.5	COMPETENCE & TRAINING MANAGEMENT	
		Company Standards	
		Specifications (including Procedures)	40
		Level 2	
		Level 3.	-
	4.6.	CONTRACTS & PROCUREMENT	
	4 7		
	4.7	ELECTRICAL POWER	
		Product Specifications	
		Level 1.	
		Level 2.	-
		Level 3	-
		Work Instructions	67
		Guidance Notes (including Codes of Practice)	68
		Special Inspection Notices	70
	4.8	ENVIRONMENT	
		Company Standards	
		Level 1	
		Level 2.	
		Level 3	
	4.9	ERGONOMICS	
	4.3	Specifications (including Procedures)	
		Level 2.	

### **Table of Contents**

4.10	FIRE SAFETY POLICY	
	Level 1	
	Level 3	
4.11		
	Level 1	
	Level 2	75
	Level 3	
	Guidance Notes	
4.12	INFRASTUCTURE MAINTENANCE	77
	Level 2	77
	Level 3	78
	Guidance Notes	89
	Special Inspection Notices	89
4.13	INTEGRATED RISK	
	Level 1	
	Level 2.	
4.14	INVESTMENT PROJECTS.	
7.17	Standard Functional Procedures.	
	Level 1	
	Level 2.	
	Level 2	
4 4 5		
4.15	LEVEL CROSSINGS	
	Level 1.	-
	Level 2	
	Level 3	-
	Guidance Notes	
	Special Inspection Notices	
4.16.1	NATIONAL DELIVERY SERVICE 1	
	Level 2 1	00
	Level 3 1	
4.16.2	SUPPLY CHAIN OPERATIONS 1	01
	Level 2 1	01
		01
4.17.1	OPERATIONS & CUSTOMER SERVICES 1	04
		04
4.17.2	OPERATIONS PRINCIPLES & STANDARDS 1	
	Company Standards	05
	Level 1 1	05
	Level 2 1	05
	Level 3 1	07
	Guidance Notes	10
4.18	RAIL MOUNTED VEHICLE & PLANT	111
	Specifications (including Procedures).	111
	Product Specifications.	
		111
	Level 2	111
	Level 3	
		16
4.19	SAFETY & COMPLIANCE	
	Accident Investigation	
4.13.1	Level 3.	
1 10 2		19
4.19.2		19
4 4 0 0		
4.19.3	Health & Safety Systems	
	Company Standards	
	Level 1	-
	Level 2.	
4.19.4		20
	Company Standards	
	Specifications (including Procedures).	
	Level 1	
	Level 2 1	
	Level 3	
	Guidance Notes	24

### **Table of Contents**

4.20	SIGNAL ENGINEERING	. 125
	Specifications (including Procedures)	
	Product Specifications.	
	Level 1	. 129
	Level 2	. 130
	Level 3	. 145
	Work Instruction	. 152
	Guidance Notes (including Codes of Practice)	
	Special Inspection Notices	
4.21	SYSTEM ENGINEERING	
	Engineering Programme Management	158
7.21.1	Level 1	
	Level 1	
4.21.3	Railway System Engineering.	
	Level 2.	
4.22	TELECOMS ENGINEERING	
	Company Standards	
	Specifications	
	Product Specifications.	
	Level 1	
	Level 2	. 161
	Level 3	. 166
	Work Instructions	. 170
	Guidance Notes (including Codes of Practice)	. 170
	Special Inspection Notices	. 171
4.23	TRACK ENGINEERING	
	Specifications (including Procedures)	
	Product Specifications	
	Level 1	
	Level 2	
	Level 3	
	Work Instructions	
	Guidance Notes	
4.04	Special Inspection Notices	
4.24	Document History (15 Month Archive)	. 200
	Issue 114 - New & Up-Issued 12/19	
	Issue 114 - Supersessions & Withdrawals 12/19	
	Issue 115 - New & Up-Issued 03/20	. 201
	Issue 115 - Supersessions & Withdrawals 03/20	. 202
	Issue 116 - New & Up-Issued 06/20	
	Issue 116 - Supersessions & Withdrawals 06/20	
	Issue 117 - New & Up-Issued 09/20	
	Issue 117 - Supersessions & Withdrawals 09/20	
	Issue 118 - New & Up-Issued 12/20	
	Issue 118 - Supersessions & Withdrawals 12/20	. 206





12<sup>th</sup> March 2018

Dear Subscriber

### **Challenging Network Rail Standards**

The aim of Network Rail's standards is to achieve a safe, high performing and cost efficient railway system. We know, however, that they are often seen as overly complex and adding unnecessary cost. Our Transformation Plan and response to the Hansford Review identified opportunities to improve by encouraging our suppliers and other stakeholders to proactively challenge our standards to increase innovation and creativity and to reduce costs.

At the end of March 2018 we will be introducing a new process that will enable suppliers and other stakeholders to raise a challenge to a standard where they consider it to be incorrect, not enable the application of best practice, or drive increased cost without comparable benefit. Suppliers and other stakeholders will be able to challenge a standard by completing an application form that will be made available on the websites that host our standards. When reviewing any challenge received we will conduct a rigorous impact assessment across a broad range of output capabilities such as safety, performance, environment and compatibility to make sure the capabilities are not compromised.

Following launch of the process we will be progressively introducing appropriate incentives to encourage challenge to our standards, for example, through providing our corporate recognition of successful applications and within future procurement contracts focusing on the early design stages. As the scope covers our whole portfolio of policies, standards, processes and specifications, including initiating dialogue with RSSB in relation to Railway Group and Industry Standards, we are looking forward to seeing the constraints that can be unlocked and the opportunities that will be enabled through successful challenges to our standards.

For more information please contact: <a href="mailto:standardsmanagement@networkrail.co.uk">standardsmanagement@networkrail.co.uk</a>

Yours sincerely

Brian Tomlinson Chief Systems Assurance Engineer Safety, Technical & Engineering

### Guidance for Completing the Standards Challenge Application Form

The standards challenge application form can be used to submit a challenge to a Network Rail standard, policy, rule, specification, business process or work instruction that is considered to: (i) be incorrect; (ii) not enable the application of modern/best practice; or (iii) drive increased cost without comparable benefit. The form can also be used to initiate dialogue with Network Rail regarding a potential challenge to Technical Standards for Interoperability, Group Standards or Rail Industry Standards.

The form is relatively straightforward to complete. The PURPLE TEXT in the form is intended to provide further guidance or examples relating to the information requested and should be overwritten or deleted if the form field is not used.

Standards Challenge – Ap	oplication Form		
instruction currently available via either the IHS considered to: (i) be incorrect; (ii) not enable t comparable benefit. This form can also be used to Standards for Interoperability, Group Standards or	to a Network Rail standard, policy, rule, specification, business process or wo or SAI wessites or internally via Network Rail's intranet site (Connect) that he application of modern/best practice; or (iii) drive increased cost with initiate dislogue with Network Rail regarding a potential challenge to Technia Rail industry Standards. See guidance note for more detail on how to comple please context: standardsmanagement@networkrail.co.uk	is ut al	
1. Applicant Details Applicant Name	PURPLE TEXT provides guidance for completing the form and should be	_	
Approant Name	overwritten or deleted if the form field is not used.		Section 1 is used to capture the
Position			Section 1 is used to capture the
Company/Organisation		_	applicant details.
Email address Telephone Number			applicant details.
Postal Address including Post Code		-	
Date form completed	dd-mmm-yyyy format e.g. 01-Apr-2018		
Status of applicant	Are you applying on behalf of your company/organisation? If applying on		
	behalf of another party please explain further.		
2. Project Details (if applicable)			Section 2 is to ascertain whether or
Is this challenge in connection with an existing	Enter Yes or No. If No please progress to Section 3 of this form.		
project?		_	not the application is being made
If so what is the name of the project?	Enter Programme or Project Name and any other relevant details includin Project Number if known.	5	not the application is being made
Current project GRIP Stage	Enter current project GRIP stage number (1 to 8).	-	in connection with an existing or
Who is the Principal Contactor for the project?	Enter the name of the Principal Contractor and also your company's	-	in connection with an existing of
	relationship to the Principal Contractor.		forthcoming project and if so
Who is the primary Network Rail contact for the	Enter the name the Network Rail Project Engineer, Project Manager or		
Are they aware and supportive of this application?	other key contact details. Enter Yes or No and provide more details where necessary.		capture the relevant details.
Are there any other key contacts that need to be	Enter names and contact details e.g. relevant Route Asset Manager.	-	capture the relevant details.
kept informed of this application?			
Is this application project delivery or time sensitive	Enter Yes or No. If Yes please explain why including key dates.		
3. Confidentiality			
Should this application be treated as confidential?	Enter Yes or No.		
If so please provide further details	Please detail the nature of the sensitivity and any limitations on sharing		Section 3 asks whether the
	with others e.g. intellectual property.		Section S asks whether the
4. Details of the Challenge			application needs to be treated as
Which standard does the challenge relate to?	Enter standard reference number, issue date and title.		application needs to be treated as
Which clause/requirement does this challenge	Enter relevant clause/requirement number(s) or enter 'General' if it relat	es	confidential. If not, details of the
relate to:	to the whole standard.	_	
What is the nature of the challenge?	Provide details of what specifically is being challenged and why e.g. does		application may be made available
What is being proposed?	not reflect latest practice, alternative approach. Provide details as to how the standard should be amended/updated.		
Does the challenge relate to a specific geographic	If so, provide further details e.g. applicable location(s), line(s) or Network	$\neg$	to other parties so they have
area?	Rail Route(s). If not, enter 'National application'.		
What would be the key benefits of the proposal?	Outline the key benefits of the proposal - to be expanded upon in Section of this form	5	visibility of the challenges that are
What is the potential scale of the proposed change?	of this form. For example, is it a project specific application, and/or does it have		
, spore en se	potential national application. The answer to this question is key to enab	le	being raised, or to provide
	the potential overall impact to be assessed.	_	
What could be involved in modifying the standard including any supporting material/resources?	For example, time, production cost, specialist resources required, training material or training development/delivery cost.		examples of good practice.
	PP-A Version: 1 Date: March 20 B Page 1 of 2		

Section 4 is focussed on the heart of the challenge seeking details of what is being proposed, why and the benefits it may bring? There are some key questions in this section that will help with further evaluation. It particular the question relating to the potential scale of application is seeking to identify if it is a project specific application and/or whether it could have potential national application. For example could it impact large quantity and/or high cost items such as electrification, track, structure, plant or signalling assets? This section also seeks information on what could potentially be involved in modifying the standard and any subsequent impact on training.

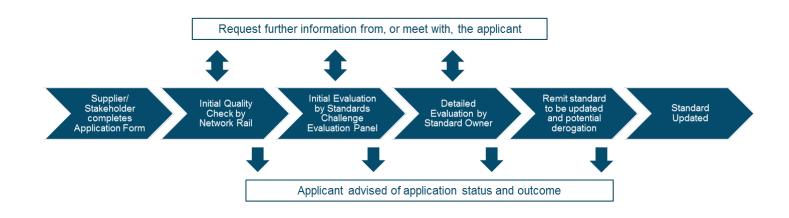
<ul> <li>Preliminary Impact Assessment</li> <li>What is the potential impact of the proposal on:</li> </ul>		nclude both <u>positive</u> and <u>negative</u> impacts as appropriate. Try to	1
		and provide further explanation/rationale where possible such overall impact can be evaluated e.g. cost per year, cost per asset,	
	and potential number of assets within scope. Also consider and detail the		
		I timescales for realisation of the impact. Enter 'None' if no impact	
egislative Compliance		known' if impact not known. mple any positive or negative impact on compliance.	
ealth and Safety		mple train accident risk, station safety, workforce safety and/or	
	public s	afety. Is it possible to estimate in terms of Fatality & Weighted	
		(FWI) or Lost Time Injuries per year?	
ecurity invironment and Sustainability		mple physical/personal or cyber/data/information security. mple energy consumption, noise or waste.	- 1
ustomer Experience	For exa	mple journey time, capacity (frequency and quantum of services) or	1
-		er/traffic flow.	
eople		mple impact on Network Rail or supplier roles such as resource orgagement or working conditions.	
ther Stakeholders		mple train operators, station operators, railway neighbours, trade	1 . 🔳
	unions o	or other companies/suppliers.	
ndustry or Corporate Reputation Operational Performance and Asset Reliability		mple public, government or regulator perception. mple Public Performance Measure (PPM), Service Affecting Failures,	4 È 📕
Aperational Performance and Asset NeilBollity		er Incident.	
roductivity and/or Project Delivery Timescales	For exa	mple, efficiency such as production rate or start/finish timescales.	1 📕
ompetibility		mple train infrastructure interfaces, future equipment compatibility.	- 📕
Juality and Provision/Receipt of Assurance sset Life		mple quality of materials or work undertaken, improved assurance. mple, maintenance, refurbishment, and/or renewal interval.	- 🔳
quipment, Systems or Processes		mple IT systems, processes or equipment required.	1 📕
evelopment and Design Costs		any costs associated with modifying the standards from Section 4.	
Anufacturing and/or Material Costs		mple sourcing, processing and/or supply.	- 1
mplementation Costs including Training		mple construction, testing or commissioning. Include any costs ed with training development and delivery from Section 4.	
perations and Maintenance Costs		r resource/material costs including supporting business processes.	1
		impact on annual and/or life cycle cost.	
enewal/Replacement and/or Disposal Costs my potential Cost Avoidance or Opportunity Cost?		r renewal interval and form of disposal e.g. reuse or recycling. ovide further details - qualitative or quantitative.	-
ther		xpand if required.	
Pite Annualize leave and Percenteries			
<ul> <li>Risks, Assumptions, Issues and Dependencies</li> <li>What the key risks and potential mitigation</li> </ul>	These a	re the key risks that could be experienced during or following	1
neasures?	impleme	entation of the proposed change and their potential mitigation	
re the any assumptions, issues or dependencies?	measure	es. dentify any relevant to this application.	- 1
re the any assumptions, issues or dependencies:	Picese I	dencity any relevant to this application.	
. Further Information			
dditional information	Please p this app	rovide any additional information that would assist in reviewing	
	this opp	indection.	1 N
Please send the completed form, together with	any relev	t attachments to: standardsmanagement@networkrail.co.uk	
bione Matine Individuals when a second data is a			
o be amended (for example, if it is inaccurate). Perso	ocessea h onal data	e the right to access their data and the right to ask for their data II not be transferred outside Network Rail and will not be	
ransferred outside the European Economic Area.			
Standards Management Team Use Only			
ate application received	dd-mm	ryyy format e.g. 01-Apr-2018	1 📕
nitial quality check undertaken by	Enter n	ne	]
nitial quality check date	dd-mm	γγγ format e.g. 01-Apr-2018	4
intered in to monitoring system by Nate entered in to monitoring system	Enter n dd-mm	ne /yyy format e.g. 01-Apr-2018	1 📕
eference Number assigned in monitoring system	STDCH	000000	1 📕
Form ID: STDCHAL-APP	-A Ver	on: 1 Date: March 2018 Page 2 of 2	

Section 7 is available to reference any supporting information that is to be submitted with the application.

Section 5 is equally important. It lists a range of output capabilities and is asking the applicant to provide their view on whether these would be positively or negatively impacted if the challenge were to be accepted and to provide details of the expected scale of the change seeking quantification, particularly costs, where possible. Where items have been quantified this will assist in evaluation of the business case for change (benefits vs. cost). For benefits please indicate the timescales within which they could expect to be realised. Where there is considered to be no positive or negative impact please enter 'None'. If the impact is not known, for example if the applicant does not have sufficient knowledge of maintenance costs, please write 'Not known' or provide a qualitative response.

Section 6 requires the key risks to be identified that could be experienced during, or following, implementation of the proposed change and their potential mitigation measures.

The completed form and supporting information should be sent to <u>standardsmanagement@networkrail.co.uk</u> and the application will follow the process below.



Form ID: STDCHAL-GUIDE-A Version: 1 Date: March 2018 Page 2 of 2

## **Standards Challenge – Application Form**

Please complete this form to submit a challenge to a Network Rail standard, policy, rule, specification, business process or work instruction currently available via either the IHS or SAI websites or internally via Network Rail's intranet site (Connect) that is considered to: (i) be incorrect; (ii) not enable the application of modern/best practice; or (iii) drive increased cost without comparable benefit. This form can also be used to initiate dialogue with Network Rail regarding a potential challenge to Technical Standards for Interoperability, Group Standards or Rail Industry Standards. See guidance note for more detail on how to complete this form. For further advice relating to standards please contact: standardsmanagement@networkrail.co.uk

### 1. Applicant Details

Applicant Name	PURPLE TEXT provides guidance for completing the form and should be overwritten or deleted if the form field is not used.
Position	
Company/Organisation	
Email address	
Telephone Number	
Postal Address including Post Code	
Date form completed	dd-mmm-yyyy format e.g. 01-Apr-2018
Status of applicant	Are you applying on behalf of your company/organisation? If applying on
	behalf of another party please explain further.

### 2. Project Details (if applicable)

Is this challenge in connection with an existing	Enter Yes or No. If No please progress to Section 3 of this form.
project?	
If so what is the name of the project?	Enter Programme or Project Name and any other relevant details including
	Project Number if known.
Current project GRIP Stage	Enter current project GRIP stage number (1 to 8).
Who is the Principal Contactor for the project?	Enter the name of the Principal Contractor and also your company's
	relationship to the Principal Contractor.
Who is the primary Network Rail contact for the	Enter the name the Network Rail Project Engineer, Project Manager or
project?	other key contact details.
Are they aware and supportive of this application?	Enter Yes or No and provide more details where necessary.
Are there any other key contacts that need to be	Enter names and contact details e.g. relevant Route Asset Manager.
kept informed of this application?	
Is this application project delivery or time sensitive?	Enter Yes or No. If Yes please explain why including key dates.

### 3. Confidentiality

Should this application be treated as confidential?	Enter Yes or No.
If so please provide further details	Please detail the nature of the sensitivity and any limitations on sharing
	with others e.g. intellectual property.

### 4. Details of the Challenge

8-		
Which standard does the challenge relate to?	Enter standard reference number, issue date and title.	
Which clause/requirement does this challenge	Enter relevant clause/requirement number(s) or enter 'General' if it relates	
relate to:	to the whole standard.	
What is the nature of the challenge?	Provide details of what specifically is being challenged and why e.g. does	
	not reflect latest practice, alternative approach.	
What is being proposed?	Provide details as to how the standard should be amended/updated.	
Does the challenge relate to a specific geographic	If so, provide further details e.g. applicable location(s), line(s) or Network	
area?	Rail Route(s). If not, enter 'National application'.	
What would be the key benefits of the proposal?	Outline the key benefits of the proposal - to be expanded upon in Section 5	
	of this form.	
What is the potential scale of the proposed change?	For example, is it a project specific application, and/or does it have	
	potential national application. The answer to this question is key to enable	
	the potential overall impact to be assessed.	
What could be involved in modifying the standard	For example, time, production cost, specialist resources required, training	
including any supporting material/resources?	material or training development/delivery cost.	

ł

### 5. Preliminary Impact Assessment

What is the potential impact of the proposal on:	Please include both <u>positive</u> and <u>negative</u> impacts as appropriate. Try to quantify and provide further explanation/rationale where possible such that the overall impact can be evaluated e.g. cost per year, cost per asset, and potential number of assets within scope. Also consider and detail the potential timescales for realisation of the impact. Enter 'None' if no impact or 'Not known' if impact not known.
Legislative Compliance	For example any positive or negative impact on compliance.
Health and Safety	For example train accident risk, station safety, workforce safety and/or public safety. Is it possible to estimate in terms of Fatality & Weighted Injuries (FWI) or Lost Time Injuries per year?
Security	For example physical/personal or cyber/data/information security.
Environment and Sustainability	For example energy consumption, noise or waste.
Customer Experience	For example journey time, capacity (frequency and quantum of services) or passenger/traffic flow.
People	For example impact on Network Rail or supplier roles such as resource levels, engagement or working conditions.
Other Stakeholders	For example train operators, station operators, railway neighbours, trade unions or other companies/suppliers.
Industry or Corporate Reputation	For example public, government or regulator perception.
Operational Performance and Asset Reliability	For example Public Performance Measure (PPM), Service Affecting Failures, Delay per Incident.
Productivity and/or Project Delivery Timescales	For example, efficiency such as production rate or start/finish timescales.
Compatibility	For example train infrastructure interfaces, future equipment compatibility.
Quality and Provision/Receipt of Assurance	For example quality of materials or work undertaken, improved assurance.
Asset Life	For example, maintenance, refurbishment, and/or renewal interval.
Equipment, Systems or Processes	For example IT systems, processes or equipment required.
Development and Design Costs	Also include any costs involved in modifying the standards from Section 4.
Manufacturing and/or Material Costs	For example sourcing, processing and/or supply.
Implementation Costs including Training	For example construction, testing or commissioning. Include any costs associated with training development and delivery from Section 4.
Operations and Maintenance Costs	Consider resource/material costs including supporting business processes. Identify impact on annual and/or life cycle cost.
Renewal/Replacement and/or Disposal Costs	Consider renewal interval and form of disposal e.g. reuse or recycling.
Any potential Cost Avoidance or Opportunity Cost?	If so, provide further details - qualitative or quantitative.
Other	Please expand if required.

### 6. Risks, Assumptions, Issues and Dependencies

These are the key risks that could be experienced during or following		
implementation of the proposed change and their potential mitigation		
measures.		
Please identify any relevant to this application.		

7. Further Information

Additional information	Please provide any additional information that would assist in reviewing	
	this application.	

### Please send the completed form, together with any relevant attachments to: standardsmanagement@networkrail.co.uk

**Privacy Notice:** Individuals whose personal data is processed have the right to access their data and the right to ask for their data to be amended (for example, if it is inaccurate). Personal data will not be transferred outside Network Rail and will not be transferred outside the European Economic Area.

### 8. Standards Management Team Use Only

Date application received	dd-mmm-yyyy format e.g. 01-Apr-2018
Initial quality check undertaken by	Enter name
Initial quality check date	dd-mmm-yyyy format e.g. 01-Apr-2018
Entered in to monitoring system by	Enter name
Date entered in to monitoring system	dd-mmm-yyyy format e.g. 01-Apr-2018
Reference Number assigned in monitoring system	STDCHAL-000000

## Guide to Network Rail Standards and Catalogue

### 1. Guide to Network Rail Standards and Catalogue

Welcome to the Catalogue of Network Rail Standards.

This document is intended as a guide to Network Rail Standards, current, as of the date of publication.

It does not include historic records, although a simple 15 month archive listing of withdrawals and supersessions is maintained for your convenience.

Whilst we endeavour to keep this content up-to-date from the information provided to us by Network Rail, IHS Markit cannot be held responsible for any errors or omissions.

The content of this catalogue is divided into the following sections:

Section 1	Is this Guide to Contents. It gives the user general information on Network Rail Standards, TSIs and Railway Group Standards.
Section 2	Lists the changes to Standards in this issue of the catalogue
Section 3	Is the listing of Network Rail Catalogues
Section 4	Is the listing of Network Rail Standards by Steering Group
Archive	Lists changes to standards over the last 15 months
Index	Index to this Catalogue

### 1.1 Quick Find – Using the Index

If you have a document of which you want to find the status, the quickest way to find your document is to look in the Index. All current standards are listed along with the page number where you will find more information on that document.

### 1.2 Network Rail Standards

"Network Rail standards" is the generic term for the documents that specify requirements and provide guidance directed towards securing the safe and efficient operation of the rail infrastructure. They support the overall company assurance system by specifying how Network Rail controls its principal health and safety risks, and how the organisation complies with Technical Specifications for Interoperability (TSIs), domestic legislation, Railway Group Standards and Network Rail Business Critical Rules."

### 1.3 Network Rail Standards Framework

The standards framework, detailed in NR/L2/EBM/STP001, is designed to enable Network Rail Standard Owners to:

- · develop requirements that are designed to control and/or help mitigate against identified safety and business risks;
- · align those requirements (risk controls) to the relevant asset management lifecycle stages; and
- describe those requirements within a hierarchy of Network Rail standards.

NOTE 1: A standard might not be needed if there are no identified risks to be controlled. NOTE 2 The Bow-Tie risk methodology may be used to identify risks and their controls.

### 1.4 Types of Network Rail Standards

A Network Rail standard shall be classified as either:

a) mandatory: 1) Level 1; 2) Level 2;

- 3) Level 3;
- b) (non-mandatory)

Guidance Note

#### NOTES

- Level 1, Level 2 and Level 3 standards are monitored for compliance on the Network Rail non-compliance database.
- Level 1 Network Rail standards shall specify the organisation's objectives, goals, strategies and policy requirements.
- Level 1 standards provide the framework for business processes, assurance systems and controls specified at Level 2.
- Examples of Level 1 standards include Asset Management Policies and the Network Rail Drugs and Alcohol Policy.
- Level 2 Network Rail standards shall specify "what" is to be achieved.
- Level 2 standards outline business processes, assurance systems and controls.
- They provide the minimum requirements against which Level 3 processes can deliver.
- · Examples of Level 2 standards are specifications, process requirements and product specifications.
- Level 3 Network Rail standards shall specify the "how to" tasks to be followed in order to deliver requirements specified in Level 2 standards.
- Examples of Level 3 standards are work instructions and process instructions.
- Guidance Notes shall provide guidance based on best practice.
- Guidance Notes are non-mandatory and are not monitored for compliance.

### 1.5 Other documents associated with Network Rail Standards

Other documents that are associated with Network Rail Standards are listed below, though not all types are included in this catalogue:

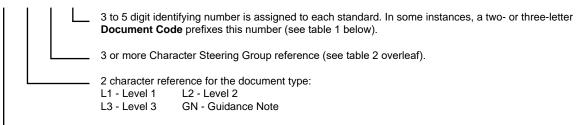
Emergency Change (also known as Letter of Instruction)	Document directly linked to an existing Network Rail standard, authorised by a Professional Head, that is used to issue mandatory instructions where there is an emergency need not otherwise covered. The Emergency Change process is specified in NR/L2/CSG/STP001.
Notice Board	Briefing documents, intended to improve the circulation of information on signalling and associated topics. Enabling the quick briefing of information on incidents, new products, and general information. The contents of Notice Boards are for guidance only and are contained within NR/L2/SIG/11120.
Technical Instruction	A document that details a mandatory specific additional requirement or amplification of one or more requirements in an existing signal engineering company standard.
Permanent Way Special Instruction (PWSI)	A particular form of specification issued by Track Engineering.
Signalling Technical Advice Notice (SIGTANS)	The method by which Network Rail advises its own engineers and contractors about changes to signalling equipment and signalling equipment in service. The requirements of SIGTANS are mandatory. Alternative practices may be accepted where they can be demonstrated to be as good or better than the contents of the SIGTAN.
Signalling Workshop Engineering Notices (SIGWENS)	The method by which Network Rail advises suppliers about additional or revised processes required in the manufacture, repair or servicing of signalling equipment before it is released for use on Network Rail signalling infrastructure. The requirements of these documents are mandatory.
Special Inspection Notices (SINS)	A Letter of Instruction, mandated by Network Rail standard, NR/L2/CSG/10072 Special Inspection Notices, used when defects in control systems or telecommunications are identified that might create a hazard.

### 1.6 The Current NR Numbering Systems

### 1.6.1 NR Numbering System in the New Framework (by Standard Level and Steering Group)

The numbering system in the new framework uses the standard level (L1, L2, L3, or GN) and Steering Group to create a unique and logical reference number.

NR / a / b / c  $\,$  The general format of a typical standard reference number is as follows



NR - Denotes a Network Rail Standard

### **Table 1 - Document Codes**

These 2- or 3-letter codes may prefix certain document numbers

Code	Meaning	Code	Meaning
CI	Civils	PG	Program Group
CP	Core Procedure	SE	Safety
EN	Environment	SG	Signalling
EP	Electrical Power	SPC	Signalling, Power & Communications
ME	Mechanical & Electrical Engineering	TE	Telecomms
MG	Management / General	ТК	Track
PL	Planning		

### Table 2a - Current Steering Group Codes (From Issue 76)

This table shows the main steering groups with standards listed in this catalogue (from Issue 76) and the sub groups they cover

Standards Steering Group	Reference	Standards Steering Group	Reference
Asset Information	ADG/AIF	Integrated Risk	RSK
Civils Engineering	CIV/RES	Investment Projects	INI (MPI), P3M
Commercial Property	PRO	Level Crossings#	XNG
Company Standards Group*	CSG	National Delivery Service	NDS/NSC
Competence & Training	СТМ	National Supply Chain	NSC/SCO <sup>®</sup>
Contracts & Procurement	CPR	Operations & Customer Services	OCS/OPS
Electrical Power	ELP	Rail Mounted Vehicle & Plant	RMVP (RVE)
Environment	ENV	Safety & Compliance	INV/OHS/HSS
Ergonomics	ERG	Signals	SIG
Fire Safety Policy	FIR	System Engineering	AMG/EBM/RSE
Information Management	INF	Telecoms	TEL
Infrastructure Maintenance	MTC	Track	OTK/TRK

\* New at Issue 99, # New at Issue 100, @ New at Issue 106

### Table 2b - Previous Steering Group Codes (Up to Issue 75)

This table shows the main steering groups with standards listed in this catalogue (up to Issue 75) and the sub groups they cover

Steering Group	Ref. Code	Steering Group	Ref. Code
ENGINEERING PROGRAMME MANAGEMENT		NATIONAL DELIVERY SERVICE	NDS
Acceptance	ACC	OPERATIONS & CUSTOMER SERVICES	
Engineering Programme Management	EBM/AMG/BUS	Operations & Customer Services	OCS
Standards Management	STP	Security Specialist	SEC
CIVIL ENGINEERING		OPERATIONS, PRINCIPLES & STANDARDS	OPS
Civil Engineering	CIV	RAIL MOUNTED VEHICLES & PLANT	RVE/RMVP
Fire Safety Policy	FIR	RAILWAY SYSTEMS ENGINEERING	
Railway Estates Policy & Planning	RSE	Railway Systems Engineering	RSE
COMMERCIAL PROPERTY	PRO	RISK & PROGRAMME CONTROL	RSK
COMPETENCE & TRAINING	СТМ	SAFETY & COMPLIANCE	
CONTRACTS & PROCUREMENT		Accident Investigation	INV
Contracts & Procurement	CON/CPR	Assurance	ASR
Supplier Accreditation		Health & Safety Systems	RSC/HSS
ELECTRICAL POWER	ELP	Occupational Health & Safety	OHS
ENVIRONMENT	ENV	Safety and Compliance	SAF
ERGONOMICS	ERG	SIGNAL ENGINEERING	SIG
INFORMATION MANAGEMENT	INF	TELECOMS ENGINEERING	TEL
INFRASTRUCTURE INVESTMENT	INI	TRACK ENGINEERING	TRK
INFRASTRUCTURE MAINTENANCE	MTC		

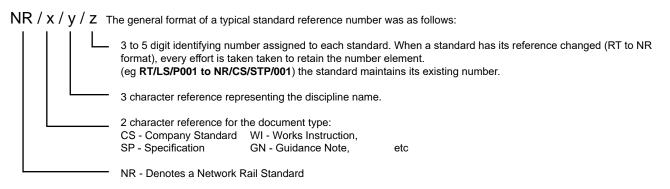
### 1.6.2 Previous NR Numbering System (by Document Type and Discipline Name)

The numbering system introduced in June 2005 used a document type and discipline name to create a reference number. This numbering system has been superceded by the numbering system in the new framework (1.5.1). Standards will be renumbered as they are migrated into the new framework. From December 2005, additional temporary front sheets were appended to the majority of then-existing standards; this carried the old RT and the replacement Network Rail-branded (NR) reference numbers. The content of the standards was not affected and existing signatures, references, issue numbers and dates were retained.

To minimise confusion, where standards have not yet been up-issued, they are listed under their RT reference numbers. Only new and up-issued standards are listed under the NR numbers.

From June 2005 until June 2007, Network Rail Standards were referenced as follows:

- Company Standards: NR/CS/[discipline name]/[number] e.g. NR/CS/STP/001
- Business Process Documents: NR/[document type]/[discipline name]/[number] e.g. NR/SP/STP/045
- Standard Functional Procedures may have additional descriptive references to align with specific activities, for example: NR/PRC/MTC/ [activity code] [number] e.g. NR/PRC/MTC/MG0011



### 1.7 Compliance Date

Compliance is the fulfilment of the requirements of a Standard. The Compliance Date is the date at which the Network Rail standard comes into force. **NOTE:** This might not necessarily be the publication date.

### 1.8 Technical Specifications for Interoperability (TSIs)

TSIs are European-wide standards and set out essential requirements in eight subsystems.

Where applicable, TSIs are mandated in the UK through The Railways (Interoperability) Regulations 2006. TSIs take precedence over all other national standards including Railway Group standards and Network Rail standards.

TSIs are monitored for compliance on the Network Rail compliance database.

### 1.9 Railway Group Standards

Railway Group Standards are defined by the Railway Group Standards Code as "a standard authorised by the Railway Group Standards Code, being:

- technical standards with which railway assets or equipment used on or as part of railway assets by or on behalf of Railway Group Members must conform; or
- · operating procedures with which the operators of railway assets must comply.

Compliance with which will contribute significantly to the safe operation of the rail network and the safe operation and safe interworking of railway assets used or to be used on or in connection with the rail network."

Railway Group Standards are produced and implemented as specified in the Railway Group Standards Code published by the RSSB and specify what must be done rather than how it should be done. Network Rail, as a member of the Railway Group, has an input to the process of developing these and must consider how it will meet the requirements. This is normally achieved by preparing Network Rail Standards.

Railway Group Standards are subordinate to TSIs.

Railway Group Standards may be accessed online at www.rssb.co.uk or directly from the Network Rail Standards on-line service.

### **1.10** Referenced Documents

Some Network Rail Standards grant mandatory or advisory status to other documents produced by Network Rail or other organisations. Referenced documents derive their authority from Network Rail Standards and therefore should only be applied in the circumstances and to the extent shown in any relevant Network Rail standard.

### 1.11 Ordering Standards, Delivery & Prices

Complete suite of Standards in electronic format. Subscription only, from:

IHS Markit Ltd Capitol Building Oldbury Bracknell RG12 8FZ Tel: 01344 404409 Fax: 01344 404421

### 1.12 The Network Rail Standards Portal

Network Rail Standards are now made available free of charge to all Network Rail suppliers and partner organisations via this online portal:

https://global.ihs.com/csf\_home.cfm?&csf=NR

For organisations that are not eligible to free of charge standards, there is pricing available on the Portal.

### Price Bands - Effective 7th December 2019

Effective December 7th 2019, hardcopy and printable Standards will be priced according to the following new price bands:

Price Band	А	В	С	D	E	F	G	Н	Phone
Price (ex VAT)	£15	£20	£35	£50	£65	£95	£140	£200	Price on Application

Price list correct at date of publishing. Errors and omissions excepted.

### **Excel and Video files**

Some Standards marked 🛄 include Excel content which is only available in electronic format.

Some documents have Additional Video content which is marked thus data a cost of £10 per video In most cases, only one video is available, but where there is more than one, the number of videos available is also shown.

### PDF downloads are now free from VAT and delivery charges.

### Modular Standards

For modular documents, the following key applies:

- · Standard only Price for Base document plus directly attached printable content including Letters of Instruction.
- Complete Price for the above plus ALL associated modules and printable content
- Individual modules Prices are as in table above. In many cases you will need to phone IHS Retail for a custom pricing.

Excel® and PowerPoint® Are regsitered trademanrks of Microsoft® Inc.



## Changes in this Issue

### 2. Changes in this Issue

### 2.1 New and Up-Issued Standards

References	Title	Replaces	Page
NR/GN/CIV/100 Issue 2	Strategic Design Manual	NR/GN/CIV/100 Issue 1	35
NR/GN/CIV/200 Issue 2	Station Design Manual	NR/GN/CIV/200 Issue 1	35
NR/GN/CIV/300 Issue 2	Compliance Design Manual	NR/GN/CIV/300 Issue 1	36
NR/GN/CIV/400 Issue 2	Operational Property Manual	NR/GN/CIV/400 Issue 1	36
NR/L1/CIV/001 Issue 1	The Management of Buildings and Civils Infrastructure	New at Issue 119	25
NR/L2/CIV/096 Issue 1	Asset Protection and Optimisation Management of Outside Party Works	New at Issue 119	28
NR/L2/CIV/177 Issue 3	Monitoring Track Over or Adjacent to Construction Works	NR/L2/CIV/177 Issue 2	30
NR/L2/CIV/191 Issue 2	Mining Manual	NR/L2/CIV/191 Issue 1	30
NR/L3/CIV/151/F010 Issue 17	Index of Standard Designs and Details for Building and Civil Engineering Works	NR/L3/CIV/151/F010 Issue 16	33
NR/L2/CTM/025 Issue 2	Competence & Training in On-Track Plant Operation & Activities	NR/L2/CTM/025 Issue 1	42
NR/L3/CTM/302 Issue 3	Production and Maintenance of Training and Assessment Solutions	NR/L3/CTM/302 Issue 2	43
NR/L2/ELP/23001 Issue 1	Technical Requirements for High Voltage A.C. Switchgear used in Traction and Non- Traction Systems	NR/PS/ELP/27236 Issue 2 NR/SP/ELP/21018 Issue 2 NR/BS/LI/061	52
NR/L3/ELP/27237 Issue 22	Overhead Line Work Instructions	NR/L3/ELP/27237 Issue 21	61
NR/L2/ENV/122 Issue 1	Biodiversity	New at Issue 119	71
NR/L2/INF/02018 Issue 7	Management of Infrastructure Records	NR/L2/INF/02018 Issue 6	75
NR/L3/MTC/CP009 Issue 8	COVID-19 Contingency Plan: Safe Working Practices	NR/L3/MTC/CP009 Issue 7	78
NR/L3/MTC/MG0213 Issue 17	Index of Standard Maintenance Forms	NR/L3/MTC/MG0213 Issue 16	81
NR/L3/MTC/RCS0216 Issue 20	Risk Control Manual	NR/L3/MTC/RCS0216 Issue 19	83
NR/L3/OPS/045 Issue 15	National Operating Procedures Index	NR/L3/OPS/045 Issue 14	107
NR/L3/OPS/045 Issue 16	National Operating Procedures Index	NR/L3/OPS/045 Issue 15	107
NR/L3/OPS/255 Issue 1	Mitigation of Point Run Throughs Within Engineering Worksites – Points Stop Equipment (PSE) Process	New at Issue 119	109
NR/GN/OTK/5000 Issue 2	Index of Off-Track and Drainage Drawings	NR/GN/OTK/5000 Issue 1	190
NR/L2/OTK/5100 Issue 4	Boundary Measure Management Manual	NR/L2/OTK/5100 Issue 3	175
NR/L2/P3M/201 Issue 1	Project Acceleration in a Controlled Environment (PACE)	New at Issue 119	92
NR/L2/RSE/02009 Issue 7	Engineering Management for Projects	NR/L2/RSE/02009 Issue 6	159
NR/L2/SIG/10157 Issue 4	Signal Sighting Assessment Process	NR/L2/SIG/10157 Issue 3	130
NR/L2/SIG/10158 Issue 2	Specification for Signal Sighting Assessment	NR/L2/SIG/10158 Issue 1	130
NR/L2/SIG/11201 Issue 13	Signalling Design Handbook	NR/L2/SIG/11201 Issue 12	131
NR/L3/TEL/31104 Issue 4	Process for Managing Telecoms Software/Hardware Changes	NR/L3/TEL/31104 Issue 3	169
NR/L3/TEL/40047 Issue 4	Process for the Management of Safety Related Reports for Telecoms Failures	NR/L3/TEL/40047 Issue 3	169
NR/L2/TRK/001 Issue 17	Inspection and Maintenance of the Permanent Way	NR/L2/TRK/001 Issue 16	175
NR/L2/TRK/2102 Issue 9	Design and Construction of Track	NR/L2/TRK/2102 Issue 8	177
NR/L3/TRK/003 Issue 35	Index of Track Engineering Forms	NR/L3/TRK/003 Issue 34	181
NR/L3/TRK/0027 Issue 3	Excavation and Ballast as Built	NR/L3/TRK/0027 Issue 2	184
NR/L3/TRK/3406 Issue 5	Design, Installation and Maintenance of Modular Bearer Joints	NR/L3/TRK/3406 Issue 4	188
NR/L3/TRK/3415 Issue 2	Refurbishment of Switches and Crossings	NR/L3/TRK/3415 Issue 1	188
NR/L3/TRK/7014 Issue 1	Inspection and Maintenance of Permanent Way using Risk Based Maintenance (Plain Line CWR Track)	New at Issue 119	190

### 2.2 Withdrawn, Closed and Superseded Standards

References	Title	Replaced by/Status
NR/GN/CIV/100 Issue 1	Strategic Design Manual	NR/GN/CIV/100 Issue 2
NR/GN/CIV/200 Issue 1	Station Design Manual	NR/GN/CIV/200 Issue 2
NR/GN/CIV/300 Issue 1	Compliance Design Manual	NR/GN/CIV/300 Issue 2
NR/GN/CIV/400 Issue 1	Operational Property Design Manual	NR/GN/CIV/400 Issue 2
NR/GN/OHS/00155 Issue 1	Short-Term Changes in the Creation and Application of Safe Work Packs and Briefing Arrangements COVID-19 Contingency Plan (Guidance for Regions on NR/L2/OHS/019)	NR/GN/OHS/00155 Issue 2 (Network Rail Internal only)
NR/GN/OTK/5000 Issue 1	Index of Off-Track Drawings	NR/GN/OTK/5000 Issue 2
NR/L2/CIV/177 Issue 2	Monitoring Track Over or Adjacent to Construction Works	NR/L2/CIV/177 Issue 3
NR/L2/CIV/191 Issue 1	Mining Manual	NR/L2/CIV/191 Issue 2
NR/L2/CTM/025 Issue 1	Competence & Training in On-Track Plant Operation	NR/L2/CTM/025 Issue 2
NR/PS/ELP/27236 Issue 2	25 KV AC Single Phase Switchgear & Ancillary Equipment	NR/L2/ELP/23001 Issue 1

## 2.2 Withdrawn, Closed and Superseded Standards

References	Title	Replaced by/Status
NR/SP/ELP/21018 Issue 2	Specification of Indoor Switchgear for 11, 22 & 33 kV Distribution Systems for D.C. Traction Substations	NR/L2/ELP/23001 Issue 1
NR/L2/INF/02018 Issue 6	Specification for the Management of Safety Related Infrastructure Records	NR/L2/INF/02018 Issue 7
NR/L2/OTK/5100 Issue 3	Boundary Measures Manual	NR/L2/OTK/5100 Issue 4
NR/L2/INI/02009 Issue 6	Engineering Management for Projects	NR/L2/RSE/02009 Issue 7
NR/L2/SIG/10157 Issue 3	Signal Sighting Assessment Process	NR/L2/SIG/10157 Issue 4
NR/L2/SIG/10158 Issue 1	Specification for Signal Sighting Assessment	NR/L2/SIG/10158 Issue 2
NR/L2/SIG/11201 Issue 12	Signalling Design Handbook	NR/L2/SIG/11201 Issue 13
NR/L2/TRK/001 Issue 16	Inspection and Maintenance of Permanent Way	NR/L2/TRK/001 Issue 17
NR/L2/TRK/2102 Issue 8	Design and Construction of Track	NR/L2/TRK/2102 Issue 9
NR/L3/CIV/151/F010 Issue 16	Index of Standard Designs and Details for Building and Civil Engineering Works	NR/L3/CIV/151/F010 Issue 17
NR/L3/CTM/302 Issue 2	Production and Maintenance of Training and Assessment Solutions	NR/L3/CTM/302 Issue 3
NR/L3/ELP/27237 Issue 21	Overhead Line Work Instructions	NR/L3/ELP/27237 Issue 22
NR/L3/MTC/MG0213 Issue 16	Index of Standard Maintenance Forms	NR/L3/MTC/MG0213 Issue 17
NR/L3/MTC/RCS0216 Issue 19	Risk Control Manual	NR/L3/MTC/RCS0216 Issue 20
NR/L3/OPS/045 Issue 14	National Operating Procedures Index	NR/L3/OPS/045 Issue 15
NR/L3/OPS/045 Issue 15	National Operating Procedures Index	NR/L3/OPS/045 Issue 16
NR/L3/TEL/31104 Issue 3	Process for Managing Telecoms Software/Hardware Changes	NR/L3/TEL/31104 Issue 4
NR/L3/TEL/40047 Issue 3	Process for the Management of Safety Related Reports for Telecoms Failures	NR/L3/TEL/40047 Issue 4
NR/L3/INI/TK0027 Issue 2	Test & Inspection Plan	NR/L3/TRK/0027 Issue 3
NR/L3/TRK/003 Issue 34	Index of Track Engineering Forms	NR/L3/TRK/003 Issue 35
NR/L3/TRK/3406 Issue 4	Design, Installation and Maintenance of Modular Bearer Joints	NR/L3/TRK/3406 Issue 5
NR/L3/TRK/3415 Issue 1	Refurbishment of Switches and Crossings	NR/L3/TRK/3415 Issue 2
NR/L2/ELP/23001 Issue 2	Maintenance of Plasma Screens used for Passenger Information Displays	Withdrawn

### 2.3 Emergency Changes (Previously Known As Letters of Instruction)

To access any active Emergency Change you need to refer to its associated Network Rail Standard. The front page of the standard will provide details of the relevant change. When using the online service there will be an active link to each relevant change.

Historic changes (shown in italic) will be removed next publication. Please note, some changes may stay current after the stated Expiry Date

Reference	Title	Issue	Date	
NR/BS/LI/462	Standard/control document affected: NR/L3/OPS/251 (Issue 3), Unmanned Aircraft System (Drone/UAS) Operations	1	08/12/2020	
NR/BS/LI/461	Standard/control document affected: NR/L3/ELP/21067 (Issue 5), Instructions for making out, issuing and cancelling high voltage Permits to Work, Sanctions for Test and Circuit State Certificates	1	13/11/2020	
NR/BS/LI/457	Standard/control document affected: NR/L3/ELP/29987 [Working On or About 25 kV a.c Electrified Lines]	1	22/12/2020	
NR/BS/LI/456	Standard/control document affected: NR/L3/ELP/21067 (Issue 5), Instructions for making out, issuing and cancelling high voltage Permits to Work, Sanctions for Test and Circuit State Certificates			
NR/BS/LI/455	Standard/control document affected: NR/L3/OPS/045/3.17 Weather Arrangements (Issue 03)	1	14/09/2020	
NR/BS/LI/454	Standard/control document affected: NR/L3/OPS/021 Module 13 Managing the Weather – Extreme Weather Response Process (Issue 01)	1	14/09/2020	
NR/BS/LI/453	Standard/control document affected: NR/L3/OPS/021 Module 8 Managing The Weather - Earthworks (Issue 01)	1	18/08/2020	
NR/BS/LI/452	Standard/control document affected: NR/L3/ELP/29987 [Working On or About 25 kV a.c Electrified Lines] – SUPERSEDED BY NR/BS/LI/457 – HISTORIC ON 22/12/2020	1	14/08/2020	
NR/BS/LI/448	Standard/control document affected: NR/L2/CTM/025 (Issue 1), Competence & Training in On-Track Plant Operation	1	23/10/2020	
NR/BS/LI/447	Standard/control document affected: NR/SP/ELP/21060 (Issue 2), Issue of Safety Documentation for Work on 650/750 V dc Apparatus	1	12/06/2020	
NR/BS/LI/446	Standard/control document affected: NR/L3/ELP/29987 Issue 5 [Working On or About 25 kV a.c Electrified Lines] - SUPERSEDED BY NR/BS/LI/457 – HISTORIC ON 31/12/2020	1	22/05/2020	
NR/BS/LI/445	Standard/control document affected: NR/L3/ELP/27241 (Issue 4), Fixed Plant Work Instructions	1	27/03/2020	
NR/BS/LI/444	Standard/control document affected: NR/L2/ELP/27238 (Issue 7), Maintenance Specification for Fixed Plant Equipment	1	27/03/2020	
NR/BS/LI/443	Standard/control document affected: NR/L2/ELP/21088 (Issue 3), General Maintenance Parameters for Overhead Line Electrification Equipment	1	25/03/2020	
NR/BS/LI/442	Standard/control document affected: NR/L2/TRK/1054 (Issue 5), Inspection of cast, welded and fabricated crossings in the track	1	25/03/2020	
NR/BS/LI/441	Standard/control document affected: NR/L2/TRK/053 (Issue 9), Inspection and Repair to Control the Risk of Derailment at Switches	1	25/03/2020	
NR/BS/LI/440	Standard/control document affected: NR/L2/TRK/001 (Issue 15), Inspection and Maintenance of Permanent Way	1	25/03/2020	
NR/BS/LI/432	Standard/control document affected: NR/L3/SIG/10661 (Issue 18/19), Signalling Maintenance Task Intervals – WITHDRAWN - HISTORIC ON 05/12/2020	1	23/03/2020	
NR/BS/LI/429	Standard/control document affected: NR/SP/CTM/016 Issue 1, Competency & Training in Fixed Plant Engineering	1	15/06/2020	
NR/BS/LI/428	Standard/control document affected: NR/L3/TRK/3510/A01 (Issue 1), Lubrication of Plain Line Running Rails, Check Rails and S&C	1	22/07/2020	
NR/BS/LI/426	Standard/control document affected: NR/L1/CIV/032 (Issue 2), The Management of Structures	2	20/07/2020	
NR/BS/LI/424	Standard/control document affected: NR/SP/SIG/19812 (issue 1), Cross Track Cable Management – SUPERSEDED BY NR/L2/SIG/19812 Issue 2 – HISTORIC ON 06/03/2021	2	22/05/2020	
NR/BS/LI/419	Standard/control document affected: NR/L3/ELP/29987 [Working On or About 25 kV a.c. Electrified Lines] (Issue 5) – SUPERSEDED BY NR/BS/LI/457 – HISTORIC ON 31/12/2020	2	13/02/2020	
NR/BS/LI/389	Standard affected: NR/L2/SIG/30009 (Issue 11). Signalling Principles Handbook – SUPERSEDED BY NR/L2/SIG/30009 Issue 19 – HISTORIC ON 06/03/2021	1	13/02/2017	
NR/BS/LI/383	Standard affected: NR/L2/CTM/021 (Issue 4). Competence and Training	2	08/12/2016	
NR/BS/LI/371	Standard affected: NR/L2/CIV/162 (Issue 2). Platform Extensions. Location of metal structures on Third Rail area Station Platforms	1	02/03/2016	
NR/BS/LI/348	Requirements for undertaking the roles of Lead Examiner and Examining Engineer for the examination of Tunnels. Standards affected: NR/L3/CIV/006 Part 4A Issue 1, NR/L3/CIV/006 Part 4B Issue 1 and NR/L3/CIV/006 Part 1D Issue 1. SUPERSEDED BY NR/L3/CIV/006 ISSUE 9 – HISTORIC ON 01/04/2021	1	23/02/2015	
NR/BS/LI/347	Standard affected: NR/L2/CTM/028 (Issue 2). Competence and Training	1	16/01/2015	
NR/BS/LI/342	Standard affected: NR/SP/ELP/21028 (Issue 3). Specification for ancillary wiring of electrical distribution equipment on A.C. and D.C. electrified lines	1	13/04/2016	
NR/BS/LI/331	Requirements for parapet heights on over bridge and footbridge structures spanning overhead line electrification equipment	3	18/12/2020	

### 2.3 Emergency Changes

Reference	Title	Issue	Date
NR/BS/LI/328	Standard affected: NR/SP/ELP/21104 (ISSUE 2). Design and Installation of Electric Track Equipment for DC Electrified Lines	1	28/03/2014
NR/BS/LI/326	Standard affected: NR/L2/OHS/050 (Issue 4), Sentinel Scheme Rules	1	16/04/2014
NR/BS/LI/306	Standard affected: NR/L1/CIV/032: The Management of Structures [Issue 2]	2	26/09/2014
NR/BS/LI/305	Standards Affected: NR/L2/TRK/001 Issue 6. NR/L2/TRK/2102 Issue 6. NR/L2/TRK/3038 Issue 5. NR/L2/TRK/0032 Issue 5.NR/L2/TRK/0132 Issue 6. NR/L3/TRK/3510/A01 Issue 1. NR/L3/TRK/3510/B01 Issue 1.NR/L3/TRK/1015 Issue 2	2	31/01/2014
NR/BS/LI/292	NR/L3/TRK/1010 (Issue 2). Management of responses to extreme weather conditions at structures. earthworks and other key locations	1	18/07/2013
NR/BS/LI/256	Standard affected: NR/SP/ELP/27243 (Issue 1). Specification for Signalling Power Supplies	2	24/10/2016
NR/BS/LI/217	Standards affected: NR/SP/ELP/27224 [Issue: 2] Specification for the installation of cable routes forming part of the traction distribution system	4	25/01/2016
NR/BS/LI/163	Standard affected: RT/CE/S/130 (Issue 1). Flash-Welded Rails: Site Welded Strings	2	01/10/2010
NR/BS/LI/154	Use Of The Geismar THR542 Lightweight Stressing Equipment In Tandem. Standard affected: NR/L2/TRK/3011 (Issue 6)	1	18/01/2010
NR/BS/LI/106	Electric Points Heating - standard affected NR/L2/ELP/40045	2	01/09/2011
NR/BS/LI/101	Standard affected: RT/CE/S/077 Storage. Installation & Testing of TSR & ESR AWS	1	08/09/2008
NR/BS/LI/091	Use of CEMBRE Rail Web Connection Systems on DC Conductor Rail - standard affected NR/GN/ELP/27020	1	27/05/2008
NR/BS/LI/061	Dangerous Incident Notification: 11kV indoor switchgear type YSF6 manufactured by Yorkshire Switchgear WITHDRAWN BY NR/L2/ELP/23001 ISSUE 1 – HISTORIC ON 06/03/2022	1	23/11/2006
NR/BS/LI/060	Traction electrical distribution sites with compromised earthing due to theft of cables - affected standard NR/SP/ELP/21032	1	23/11/2006
NR/BS/LI/047 - E&P	Bimold Connections on Rectifier Transformers at DC Traction Substations	1	05/052006
NR/BS/LI/040	650 V D.C. Traction Power Cables - Support Systems - affected standard NR/SP/ELP/27224	1	20/12/2005
NR/BS/LI/032	Labelling of Track Isolating Switches (T.I.S)	1	17/10/2005
NR/BS/LI/028	Segregation of D.C. Track Feed Cables	1	22/08/2005
NR/BS/LI/025	Paralleling of EDFE Supply Points New Cross - Croydon. Wimbledon. Northfleet: Restrictions	3	07/01/2008

# Network Rail Catalogues

### 3. Network Rail Catalogues

### 3.1 Network Rail Catalogues

NR/CAT/STP001	Catalogue of Network Rail Standards Issue 119; Mar 21	Replaces
		NR/CAT/STP001 lss 118; Dec 20

The Network Rail Standards Catalogue, formerly known as The Line Standards Catalogue, lists Standards issued by Engineering, Safety & Environment, and Contract & Supply.

RT/LS/CAT004	Index of Network Rail Documents Relating to Signalling and Communications	Replaces
	Equipment: Part 2 – Signalling Structure Drawings Issue 4; Feb 00	lss 3;

This catalogue lists documents (drawings) relating to signalling equipment - Signalling Structure Drawings.

NR/L2/SIG/CAT003	Index of Network Rail Documents Relating to Signalling	Compliance	Replaces
	Equipment Issue 10; Mar 19	01/06/19	RT/L3/CAT003 lss 9; Dec 16

This index is part 1 of a 4 part series providing listings of documents relating to Signalling Equipment. Part 1 deals with former BRS SM (Mechanical) drawings and BRS SE (Electrical) drawings.

NR/GN/SIG/CAT005	Index of Network Rail Documents Relating to Signalling & Communications	Replaces
	Equipment Issue 54; Mar 20	NR/GN/SIG/CAT005 Iss 53; Mar 19

The purpose of this standard is to provide signal engineers a standardised approach to signalling design. This prevents additional costs being incurred when a design solution already exists and assists maintainers when fault finding. The document includes a listing of typical circuits for signalling and level crossing applications.

NR/GN/SIG/CAT006	Index of NR Documents Relating to Signalling and Communications Equipment Issue 11; Jun 12	<b>Replaces</b> RT/LS/CAT006 lss 10; Aug 04
		· · · · · · · · · , · · · · · · · · · ·

This catalogue lists documents (drawings) relating to signalling equipment – Equipment and Systems Specifications. The standards shown in catalogue 6 are for reference purposes only, they may not reflect today's requirements nor Network Rail's future asset strategy.

## Listing of Network Rail Standards

### 4. Listing of Network Rail Standards

### 4.1 ASSET INFORMATION

	Level	1	
NR/L1/ADG/001	Asset Data Policy Issue 1; Dec 16	Compliance 04/03/17	<b>Replaces</b> New at Issue 102
This policy specifies	the principles for governance of the Network Rail quality	/ management system for asset-	related data and information. In

This policy specifies the principles for governance of the Network Rail quality management system for asset-related data and information. In support of Network Rail's objective to treat data as an asset, these principles apply to the asset data estate across all its lifecycle stages.

NR/L1/ADG/004 Geospatial Referencing Issue 1; Dec 20	Compliance 31/03/24	Replaces New at Issue 118
--	------------------------	------------------------------

This policy mandates requirements to improve Network Rail's geospatial referencing data and provides a structure to accurately capture and reference geospatial data.

(Includes PowerPoint Briefing)

### Level 2

	<b>Compliance</b> 03/06/17	<b>Replaces</b> NR/L2/ADG/002 Iss 1; Dec 16
--	----------------------------	--

These modular standards set out the processes within the quality management system for asset-related data and information and for asset data governance:

• data quality planning – the process to define data and information requirements and to set plans to maintain the required accuracy of asset related data;

- data architecture management the process to maintain the asset data architecture and at a conceptual level to meet business information needs;
- data stewardship management the process to define the responsibilities for asset data and deliver a stewardship model;
- data flow management the process to identify where and how asset related data is used and maintained throughout Network Rail;
- data design the process to translate data requirements into logical and physical designs to store and maintain asset related data;
- data quality criteria set-up the process to define the measures and method to (assess) the accuracy of asset related data;
- data error cause analysis the process to perform root cause analysis of identified errors and issues and to develop remediation plans;
- data processing the processes to collect, maintain and provide asset related data for reporting and use;
- data quality measurement the process to measure the accuracy of asset related data;
- data error correction the process to correct / fix asset related data issues and errors;
- verification and validation of asset related data the process to perform self-assurance and cross functional assurance of the accuracy of
- asset related data and the effectiveness of the asset data governance framework; and,
- operate the asset data governance framework the process to maintain and modify the asset data governance framework.

NR/L2/ADG/002/	Module	Issue	Issue Date
01	Data Quality Planning	1	Dec 2016
02	Data Architecture Management	1	Dec 2016
03	Data Stewardship Management	1	Dec 2016
04	Data Flow Management	1	Dec 2016
05	Data Design	1	Dec 2016
06	Data Quality Criteria Set-up	1	Dec 2016
07	Data Error Cause Analysis	1	Dec 2016
08	Data Quality Measurement	1	Dec 2016
09	Data Error Correction	1	Dec 2016
10	Data Processing – Collection	1	Dec 2016
11	Data Processing – Maintenance	1	Dec 2016
12	Data Processing – Presentation for use	1	Dec 2016
13	Validation and Verification of Asset Data	1	Mar 2017
14	Operate Asset Data Governance Framework	1	Mar 2017

Level 3	

 NR/L3/AIF/003
 Asset Data Management for Ellipse and GEOGIS
 Compliance 04/12/10
 Replaces

 Replaces: NR/L2/EBM/MG0027, (NR/L3/MTC/MG0027) Iss 2, NR/L3/EBM/AM0001 Iss 2
 See below

This standard specifies the processes that are used to manage changes to data concerning the infrastructure assets of Network Rail.

 
 NR/L3/AIF/005
 Management of Asset Data and Information in the Rail Vehicle Asset Register Issue 2; Sep 11
 Compliance 03/09/11
 Replaces

 NR/L3/AIF/005 Iss 1; Sep 10
 NR/L3/AIF/005 Iss 1; Sep 10

This standard implements the requirements of NR/L2/AIF/001, Asset data management for assets contained in the Rail Vehicle Asset Register (RVAR).

### **4.2 CIVIL ENGINEERING**

### 4.2 CIVIL ENGINEERING

### 4.2.1 Civil Engineering

DT/OF/0/000

### **Company Standards**

### RT/CE/P/044 Managing Structures Works Issue 1; Apr 04

The purpose of this Network Rail Standard is to define the requirements for works to new and existing structures on, over or under Network Rail's infrastructure such that there is no unacceptable risk to safety as a result of their Design or construction. Responds to GC/RT5180, GC/RT5203 and GK/RT0033

### Specifications (including Procedures)

RT/CE/S/080	Management of Existing Bridges and Culverts Issue 1; Apr 04	<b>Replaces</b> RT/CE/P/023 lss 3; Feb 99 RT/CE/S/222 lss 1; Feb 99
The purpose of this Specification is to define the requirements for the management of existing Bridges and Culverts on, over or under Network		

The purpose of this Specification is to define the requirements for the management of existing Bridges and Culverts on, over or under Network Rail's infrastructure such that there is no unacceptable risk to safety as a result of their condition, use or location.

exempt of Eviation Detaining Malla large 4. Apr 04

R1/CE/S/082	Management of Existing Retaining Walls Issue 1; Apr 04	Replaces RT/CE/P/023 lss 3; Feb 99 RT/CE/S/222 lss 1; Feb 99
	s Specification is to define the requirements for the management of existing Retaining W no unacceptable risk to safety as a result of their condition, use or location.	/alls on Network Rail's infrastructure
RT/CE/S/087	Management of Existing Buildings and Station Structures Issue 1; Apr 04	<b>Replaces</b> RT/CE/P/023 lss 3; Feb 99 RT/CE/S/222 lss 1; Feb 99

The purpose of this Specification is to define the requirements for the management of existing Buildings and station structures on, over or under Network Rail's infrastructure such that there is no unacceptable risk to safety as a result of their condition, use or location.

RT/CE/S/091	Management of Existing Ancillary Structures Issue 1; Apr 04	Replaces
		RT/CE/P/023 Iss 3; Feb 99
		RT/CE/S/222 Iss 1; Feb 99

The purpose of this Specification is to define the requirements for the management of existing Ancillary Structures on, over or under Network Rail's infrastructure such that there is no unacceptable risk to safety as a result of their condition, use or location.

### RT/ENGP/06 Buildings, Stations & Depots Engineering Policy Issue 2; Dec 01

The Buildings, Stations and Depots (BS&D) engineering policy sets out a proactive and pragmatic asset management regime for maintaining ('steady state'), improving ('renewal improvements'), enhancing (new and improved) assets and rationalising/right sizing redundant or oversized assets.

Level 1				
NR/L1/CIV/001	The Management of Buildings and Civils Infrastructure Issue 1; Mar 21	Compliance 06/03/22	Replaces New at Issue 119	
The purpose of this document is to define the Network Rail Buildings and Civils (B&C) Infrastructure, identify the assets, define accountabilities				

The purpose of this document is to define the Network Rail Buildings and Civils (B&C) Infrastructure, identify the assets, define accountabilities and help users navigate through the Buildings and Civils standards framework.

NR/L1/CIV/032	The Management of Structures Issue 2; Sep 09	Compliance	Replaces
		05/12/09	RT/CE/P/032 lss 1; Apr 04

The purpose of this standard is to define the essential procedures that have to be followed so that no unacceptable risk to the safe use or performance of railway infrastructure will arise from the stability, load-bearing capacity, condition or use of existing structures. *(Contains NR/BS/LI/306 Issue 2, NR/BS/LI/426 Issue 2)* 

NR/L1/CIV/094         National Asset Protection and Optimisation Delivery Framework Issue 1; Jun 18         Compliance 01/09/18         Replaces	NR/L1/CIV/094			•	
--	---------------	--	--	---	--

This document provides a National framework for Network Rail's Asset Protection and Optimisation function.

NR/L1/CIV/192 Management of Lift Assets Issue 1; Mar 20	Compliance 07/03/20	Replaces New at Issue 115
---	------------------------	------------------------------

The purpose of this document is to specify the high-level requirements to be followed when undertaking any activity as part of the life cycle management for Lift assets.

Replaces

NR/L1/CIV/192/	Title	Issue	Issue Date
01	Lift Asset Data/Information Management	1	Mar 2020
02	Lift Asset Design	1	Mar 2020
04	Lift Maintenance	1	Mar 2020

NR/L1/CIV/195	Management of Escalator and Moving Walk Assets	Compliance	Replaces
	Issue 1; Mar 20	07/03/20	New at Issue 115

The purpose of this document is to specify the high-level requirements to be followed when undertaking any activity as part of the life cycle management for escalator and moving walk (EMW) assets.

NR/L1/CIV/195/	Title	Issue	Issue Date
01	Escalator and Moving Walk Asset Data/Information Management	1	Mar 2020
02	Escalator and Moving Walk Assets Design	1	Mar 2020
04	Escalator and Moving Walk Maintenance	1	Mar 2020

### Level 2

NR/L2/CIV/003	Engineering and Architectural Assurance of Building and	Compliance	<b>Replaces</b>
	Civil Engineering Works Issue 6; Sep 20	05/12/20	NR/L2/CIV/003 Iss 5; Dec 18

This business process sets out:

a) the engineering and architectural assurance of Works to Building and Civil Engineering infrastructure; and b) Entry into (Operational) Service (EIS) requirements for such Works.

Includes PowerPoint Briefing

NR/L2/CIV/005	Drainage Systems Manual Issue 1; Jun 18	Compliance	Replaces
		03/12/18	See Below

**Replaces:** NR/L3/CIV/005 Iss 2, NR/L3/TRK/002/D08 Iss 1, NR/L3/TRK/002/D18 Iss 1, TWI 2B009 ISS 1, TWI 2B011 ISS 1, TWI 2B012 ISS 1, TWI 2B013 ISS 1, TWI 2B014 ISS 1, TWI 2B017 ISS 1

This Manual helps mitigate the risk of drainage system failure by promoting a co-ordinated approach to the management of railway drainage assets.

NR/L2/CIV/005/	Title	Issue	Issue Date
01	Drainage Asset Management	1	Jun 2018
02	Railway Drainage	1	Jun 2018
03	Drainage Management Plans	1	Jun 2018
04	Drainage Inspections	1	Jun 2018
05	Drainage Surveys	1	Jun 2018
06	Drainage Evaluation	1	Jun 2018
07	Drainage Intervention	1	Jun 2018
08	Drainage Assessment	1	Jun 2018
09	Drainage Design	1	Jun 2018
10	Drainage Installation	1	Jun 2018
11	Drainage Maintenance	1	Jun 2018
12	Maintenance of Chambers	1	Jun 2018
13	Maintenance of Pipes	1	Jun 2018
14	Maintenance of Channels including Ditches	1	Jun 2018
15	Maintenance of Culverts	1	Jun 2018

NR/L2/CIV/035

Management of Structures Issue 2; Jun 19

Compliance 01/06/19 Replaces NR/L2/CIV/035 lss 1; Dec 17

This document sets out the procedures and defines the methods and requirements for carrying out Structural Assessments. It forms part of the control barrier 'Carry out Structural Assessment and implement actions' to prevent functional failure of the structure.

NR/L2/CIV/035/	Title	Issue	Issue Date
MOD01	Management of Structural Assessment	2	Jun 2019
MOD02	Carry Out Structural Assessment	1	Dec 2017

### 4.2 CIVIL ENGINEERING

NR/L2/CIV/044	Planning, Design and Construction of Undertrack Crossings	Compliance	Replaces
	Issue 4; Mar 20	01/06/20	NR/L2/CIV/044 Iss 3; Jun 17

This Network Rail Business Process Document defines the requirements for the planning, design and construction of undertrack crossings to maintain:

• safe operation of trains; and / or

• the safe movement and control of people to and from the trains.

It contains requirements supplementary to NR/CS/CIV/044. Compliance with this Specification and the Procedures and Specifications referenced in it, will deliver compliance with the Railway Group Standards in respect of the design and construction of undertrack crossings.

NR/L2/CIV/072	Wind Loading of Overhead Line Equipment and Structures	Compliance	Replaces
	Issue 2; Sep 19	07/12/19	NR/L2/CIV/072 lss 1; Dec 15

This standard enables Network Rail to achieve economy, safety and performance in the design of overhead line equipment, structures and foundations.

Guidance is provided on the application of design to the structural Eurocodes, as well as supplementary information to the application of BS EN 50119:2009.

NR/L2/CIV/073	Design of Overhead Line Structures Issue 1; Dec 15	Compliance 05/03/16	<b>Replaces</b> RT/E/S/27215 lss 1: Dec 04
		03/03/10	R1/E/0/212101331, DCC 04

This standard enables Network Rail to achieve economy, safety and performance in the design of overhead line equipment. Guidance is provided on the application of design to the structural Eurocodes, as well as supplementary information to the application of BS EN 50119:2009.

#### NR/L2/CIV/073/F001 Design of OLE Structures to Eurocodes Issue 1; Dec 15

In conjunction with the development of Network Rail's new codes NR/L2/CIV/072 and NR/L2/CIV/073 for OLE Structure design to the Eurocodes, this document contains worked examples demonstrating the use of the Eurocode for the design of typical OLE structures.

NR/L2/CIV/074	Design and Installation of Overhead Line Foundations	Compliance	Replaces
	Issue 1; Dec 17	03/03/18	New at Issue 106

This standard defines the requirements for the design of foundations for Overhead Line Equipment, to achieve economy, safety and performance and mitigate the risk of dewirements.

Guidance is provided to the application of design to the structural Eurocodes, as well as supplementary information to the application of BS EN 50119: 2009.

NR/L2/CIV/084	Management of Tunnels Issue 2; Mar 19	Compliance 02/03/19	<b>Replaces</b> RT/CE/S/084 lss 1; Apr 04
		02/03/13	11/0L/0/004 133 1, Apr 04

To set out the approach for the management of Tunnels through their lifecycle to meet the requirements in Network Rail's Tunnels' Asset Policy and Asset Management Strategy.

To provide a framework to support the operating business to deliver safe, reliable and sustainable Tunnels throughout their lifecycle by mitigating risks to Tunnels managed by Network Rail.

Includes Excel Content

NR/L2/CIV/086	Management of Earthworks Manual Issue 9; Mar 19	Compliance 02/03/19	Replaces NR/L2/CIV/086 lss 8; Sep 18
		02/00/10	

This process outlines the procedures that manage the geotechnical controls mitigating the risks of:

loss of track support and/or track geometry;

slope failure leading to loss of kinematic envelope and/or track geometry.

NR/L2/CIV/086/	Title	Issue	Issue Date
Mod01	Earthwork Evaluations	1	Sep 2017
Mod02	Earthwork Assessments	1	Mar 2018
Mod03	Geohazard Assessment	1	Mar 2019
Mod04	Earthworks Interventions	1	Sep 2017
Mod05	Earthwork Mitigations	1	Sep 2017
Mod06	Earthworks Monitoring Strategy Selection and Implementation	1	Sep 2017
Mod07	Earthworks Operational Restriction Selection and Implementation	1	Sep 2017
Mod08	Earthworks temporary restraint selection and implementation	1	Sep 2017
Mod09	Earthworks Adverse/Extreme Weather Risk Assessment	1	Sep 2017
Mod11	Definition of Earthworks Derailment Models	1	Sep 2017
Mod12	Definition of Earthwork Criticality	1	Sep 2017
Mod13	Management of Vegetation on Earthworks	1	Sep 2018

 
 NR/L2/CIV/095
 Asset Protection and Optimisation Management of Third Party Works on Network Rail Infrastructure Issue 1; Mar 20
 Compliance 06/06/20
 Replaces

 NR/L2/CIV/095
 NR/L2/INI/CP0043 Iss 3; Jun 16
 NR/L2/INI/CP0043 Iss 3; Jun 16

The purpose of this business process is to support in the mitigation of potential risks imported to the Network Rail infrastructure by Third Party organisations when working on, near, over or under the infrastructure through the application of Asset Protection and Optimisation (ASPRO) controls.

The purpose of this business process is to support the mitigation of potential risks imported to the Network Rail (NR) infrastructure by Outside Party organisations. These Outside Parties may present risks when working on, near, over or under the infrastructure therefore the Asset Protection and Optimisation (ASPRO) function should evaluate what level of control is required.

NR/L2/CIV/140	Model Clauses for Civil Engineering Works Issue 12; Mar 17	Compliance	Replaces
		03/06/17	NR/L3/CIV/140 lss 11; Jun 16

The purpose of the standard is to define the requirements for the production and use of Model Clauses for specifying Civil Engineering Works.

Sections	Title	Issue	Issue Date
10	General	2	Jun 2008
21	Aerial Survey	1A	Sep 1996
22	Land and Trackwork Surveys	1A	Sep 1996
23	Structural Repair Survey	2	Jun 2010
25	Presentation of Survey Data and Information	1A	Sep 1996
30 - 35	Ground Investigation	1C	Dec 1996
	30:General Requirements for Ground Investigation		
	31:Schedule 1: Information		
	32:Schedule 2: Exploratory Holes		
	33:Schedule 3: Employer's Representative's Facilities		
	34:Schedule 4: Specification Amendments		
	35:Schedule 5: Specification Additions		
40	Demolition and Site Clearance	2	Jun 2008
50	General requirements for Earthworks and Excavations	2	Sep 2010
51	Excavations	2	Sep 2010
52	Earthworks	2	Sep 2010
53	Grouting of Embankments	2	Sep 2010
70	General Requirements for Piling	2	Mar 2010
71	Precast Concrete Piles	2	Mar 2010
72	Cast-in-place Piles	2	Mar 2010
73	Steel Piles	2	Mar 2010
74	Timber Piles	2	Mar 2010
75	Testing of Piles	2	Mar 2010
76	General Requirements for Embedded Retaining Walls	2	Mar 2010
77	Diaphragm Walls	2	Mar 2010
78	Embedded Retaining Walls constructed using Bored Concrete Piles	2	Mar 2010
79	Sheet Pile Walls	2	Mar 2010
83	Structural Concrete Repairs	2	Aug 2008
85	Concrete for Ancillary Purposes	2	Aug 2008
93	Structural Steelwork Repairs	1A	Feb 1997
100	Bearings	2	Jun 2010
100GN	Guidance Note for the specification of bearings	2	Jun 2010
110	General requirements for Waterproofing Underline Bridges	2	Dec 2008
111	Tightly bonded systems for Underbridge Bridges	2	Dec 2008
112	Loose-laid systems for Underline Bridges	2	Dec 2008
113	Waterproofing road carrying Bridges	2	Dec 2008
114	Tanking	2	Dec 2008
120	General Requirements for Bridge Installation Methods and Temporary Works	3	Jun 2008
121	Bridge Installation by Sliding or Rolling	3	Jun 2008
122	Bridge Installation by Large Capacity Crane	3	Jun 2008
123	Bridge Installation Using Self Propelled Lifting Vehicles	3	Jun 2008
124	Temporary Works Tunnels Constructed Using a Shield	3	Jun 2008
125	Bridge Installation by Thrust Boring	3	Jun 2008
126	Temporary Bridges	3	Jun 2008

Sections	Title	Issue	Issue Date
130 - 134	Inspection of New Steelwork, Precast Concrete, Protective Treatment and Waterproofing	1A	Jan 1997
	130:General Requirements for Inspection		
	131:Inspection of New Steelwork		
	132:Inspection of Precast Concrete		
	133:Inspection of Protective Treatment		
	134:Inspection of Waterproofing		
50	Brickwork, Blockwork and Masonry	1C	Sep 1994
53	Brickwork and Masonry Repairs	1A	May 1997
60	General requirements for structural timber	2	Dec 2009
60GN	Guidance Note for structural timber	2	Dec 2009
61	Design requirements for structural timber	2	Dec 2009
62	Workmanship for structural timber	2	Dec 2009
63	Maintenance and repair of structural timber	2	Dec 2009
64	Timber preservation and fire protection	2	Dec 2009
70	General requirements for protective treatments	2	Jun 2009
71	Maintenance coating works	2	Jun 2009
72	Protective coating of new structural steelwork	2	Jun 2009
73	Protective coating of existing structural steelwork and ironwork	2	Jun 2009
74	Protective coating of timber surfaces	2	Jun 2009
75	Protective coating of concrete and masonry surfaces	2	Jun 2009
76	Protective coating systems	2	Jun 2009
80 - 182	Building and Structure Drainage	1C	Mar 1996
	180:General Requirements for Drainage		
	181:Materials		
	182:Installation		
85 & 186	Track Drainage	1B	Jan 1997
	185:Track Drainage		
	186:Maintenance of Track Drainage		
190 & 191	External Service Ducts and Cable Troughing	1C	Feb 1996
	190:Ducts		
	191:Cable Troughing		
200	General Requirements for Roads and Pavings	2	Sept 2009
201	Subgrade and Formation Works	2	Sept 2009
202	Road Pavements	2	Sept 2009
203	Kerbs, Footways and Paved Areas	2	Sept 2009
204	Traffic Signs and Road Markings	2	Sept 2009
210	Permanent Way General	1B	Mar 1997
211	Permanent Way Design	1B	Mar 1997
212	Installation of New and Renewal of Existing Permanent Way	1B	Mar 1997
213	Permanent Way Acceptance Standards	1B	Mar 1997
14	Inspection of Permanent Way	1B	Mar 1997
215	Maintenance of Permanent Way	1B	Mar 1997
216 217	Permanent Way Materials Construction Standards for Permanent Way	1B 1B	Mar 1997 Mar 1997
218	· · · · · · · · · · · · · · · · · · ·	1B	
	Permanent Way Small Plant, Tools and Equipment		Mar 1997
219 220	Permanent Way Ancillary Equipment Permanent Way Incident Management	1B 1B	Mar 1997 Mar 1997
20	Permanent Way for Bridgework	1A	Mar 1997
225	Permanent Way Particular Specification (Plain Line Renewals)	1B	Mar 1997
226	Permanent Way Particular Specification (Frain Line Renewals)	1A	Mar 1997
227	Permanent Way Particular Specification for Bridgeworks	1A	Mar 1997
30	General Requirements for Level Crossings	1A 1A	Jan 1997
.30 30GN	Level Crossing Guidance Notes for Specifiers	1A	Jan 1997
31	Public Vehicular Level Crossings	1A 1A	Jan 1997 Jan 1997
32	Occupation and Accommodation Level Crossings	1A 1A	Jan 1997
33	Footpath, Bridleway and Other Minor Types of Level Crossings	1A 1A	Jan 1997 Jan 1997
240	Fencing and Gates	2 1C	Jun 2008
250 - 253	Landscaping		Mar 1996
	250:Preparation of Topsoil		
	251:Grass Seeding and Turfing		
	252:Planting of Shrubs and Trees		

Sections	Title	Issue	Issue Date
255 - 257	Management of Lineside Vegetation	1 B	Mar 1996
	255:General Requirements for the Management of Lineside Vegetation		
	256:Weedkilling		
	257:Tree Felling and Scrub Clearance		
1700	Structural Concrete	1	Mar 2017
1800	Structural Steelwork	1	Jun 2016

This business process supports the statutory requirement to achieve consistency between installations undertaken in different locations. It sets out the requirements for the provision of Wayfinding in a consistent manner that enables designs and compliance to be measured.

NR/L2/CIV/168	Asbestos Management Issue 1; Mar 17	Compliance	Replaces
		03/09/21	New at Issue 103

This business process sets out the process by which Network Rail will comply with the current Control of Asbestos Regulations (CAR) and associated approved code of practice and guidance L143.

NR/L2/CIV/169	Design of Tunnels Issue 1; Mar 19	Compliance	Replaces
		02/03/19	New at Issue 111

The purpose of this standard is to define the requirements for the Design and enable the project team to confirm that the Design complies with relevant codes and standards such that there is no unacceptable risk to safety as a result of the Design.

NR/L2/CIV/171	Examinations, Inspections and Assessments of Buildings &	Compliance	Replaces
	Architecture Assets: Structures and Fabric Issue 2; Sep 19	01/04/21	NR/L2/CIV/171 Iss 1; Dec 17

The process outlined in this document helps manage, through examinations and inspections, the following risks:

a) loss of safe environment

b) slips, trips and falls at building assets

c) train collision due to failure of building asset.

NR/L2/CIV/172	Buildings and Architecture: Instructing Reactive, Minor	Compliance	Replaces
	Emerging Works and Business Plan Interventions Issue 1: Dec 17	03/03/18	New at Issue 106

This document outlines the business process for the planning, investment and maintenance management of building fabric and Mechanical and Electrical (M&E) assets.

NR/L2/CIV/177	Monitoring Track Over or Adjacent to Construction Works	Compliance	Replaces
	Issue 3; Mar 21	06/03/21	NR/L2/CIV/177 Iss 2; Mar 20

This business process controls the hazard of non-compliant track geometry being caused through Construction Works which could affect train operations.

It defines the requirements for monitoring of the Track over or adjacent to Construction Works to maintain:

a) safe operation of trains; and/ or

b) the safe movement and control of people to and from the trains.

NR/L2/CIV/191	Mining Manual Issue 2; Mar 21	Compliance	Replaces
		06/09/21	NR/I 2/CIV/191 lss 1 Mar 20

The purpose of this manual and its modules is to define the roles, responsibilities and procedures for managing the risks that mineral extraction poses to safety and performance throughout

Network Rail. This helps to achieve compliance with the requirements of mineral and construction legislation, as identified in the individual modules.

NR/L2/CIV/191/	Document Title	Issue	Issue Date
1	Managing the Risk from Abandoned Underground Mines to Existing Infrastructure	1	Mar 2020
2	Planning Consultations for Mineral Extraction	1	Mar 2020
3	Inspection of Surface Mining and Tips	1	Mar 2020
4	Assessing the Risk to the Railway from Hydraulic Fracturing	1	Mar 2020
5	Managing the Risk from Mining in Design and Construction	1	Mar 2020
6	Notices of Approach for Mineral Extraction	1	Mar 2020
7	Inspection of Abandoned Underground Mines	1	Mar 2020
8	Inspection of Working Underground Mines	1	Mar 2020
9	Management of Mining Related Incidents	1	Mar 2021

NR/L2/CIV/193	Standard Specification for New and Upgraded Lifts	Compliance	Replaces
	Issue 1; Dec 19	01/01/20	NR/GN/ELP/27230 Iss 1
			NR/SP/ELP/27228 Iss 1

The purpose of this specification is to provide a recognised methodology and standardised approach for the installation of new lifts or refurbishing existing lifts and/or replacement of life expired lifts.

NR/L2/CIV/196	Standard Specification for New and Upgraded Escalators	Compliance	Replaces
	Issue 1; Dec 19	01/01/20	NR/SP/ELP/40067 Iss 1

The purpose of this specification is to provide a recognised methodology and standardised approach for the installation of new lifts or refurbishing existing escalators and/or replacement of life expired lifts.

NR/L2/CIV/250	Landlord's Consent Issue 1; Mar 20	Compliance	Replaces
		05/12/20	New at Issue 115

The purpose of this business process is to confirm Network Rail are maintaining and protecting the safety of the railway by ensuring that all necessary Network Rail departments have consented for the works to go ahead and support our position as being a Statutory Undertaker under the Buildings Act 1984 (England and Wales Only).

NR/L2/CIV/295	Scour Assessment of Bridges, Culverts and Retaining Walls	Compliance	Replaces
	Issue 2; Sep 18	01/12/18	NR/L2/CIV/295 lss 1; Jun 17

This business process describes the procedures for safeguarding Network Rail structures from the risk of scour. It manages the threat of scour, which can lead to functional failure of a structure.

	Level 3		
NR/L3/CIV/006	Structures, Tunnels and Operational Property Examinations	Compliance	Replaces
	Issue 9; Sep 19	01/04/21	NR/L3/CIV/006 lss 8; Jun 17

This document is the overarching document for the set of documents that govern how the examinations of Buildings and Civils Assets should be managed and carried out. This document guides the user to the applicable part of the standard depending on asset type and activity. Failure to implement and manage examination regime for Buildings and Civils assets could result in potential functional failures going undetected by the asset management teams. This may result in accidents and/or disruptions to the operation of the railway network.

NR/L3/CIV/006/	Document Title	Issue	Issue Date
1A	Management of Examinations	4	Sep 2019
1B	Undertake Examinations	3	Sep 2019
1C	Management of Additional Examinations	6	Sep 2019
1D	Creating and Maintaining Structure Hierarchy	3	Sep 2019
1E	Structures Defects	1	Sep 2019
2A	Detailed Examination Requirements	3	Sep 2019
2B	Requirements for Visual Examination	3	Sep 2019
2C	Requirements for Underwater Examination	2	Sep 2019
2D	Requirements for Visual by Line of Route	1	Sep 2019
3A	Examination of Operational Property Structures and Fabric	3	Sep 2019
3B	Examination of Operational Property Structures and Fabric - Reconnaissance Survey	1	Sep 2019
3C	Examination of Operational Property Structures and Fabric - Visual Examinations	1	Sep 2019
3D	Examination of Operational Property Structures and Fabric – Pre-detailed Inspection and Detailed Examinations	1	Sep 2019
3E	Examination of Operational Property Structures and Fabric - HCE Examinations	1	Sep 2019
3F	Examination of Operational Property Structures and Fabric - Additional Examinations	1	Sep 2019
3G	Examination of Operational Property Structures, Fabric and M&E - Reporting and Recording of Examinations in OPAS	1	Sep 2019
4A	Examination of Tunnels	2	Sep 2019
4C	Recording of Tunnel Condition Marking Index (TCMI)	3	Sep 2019
4D	Unlined Tunnel Geotechnical Risk Assessment (UTGRA)	2	Sep 2019

‡ = Includes Excel Content

NR/L3/CIV/00012

Road Vehicle Incursions: Risk Assessment of Public and Non-Public Bridge and Neighbouring Sites Issue 2; Sep 20 Compliance 05/12/20

NR/L3/CIV/00012 lss 1; Jun 03

Replaces

This standard sets out methodologies to establish the risk of road vehicle incursion at public and non-public sites. This standard covers the following scenarios:

a) Overbridge sites carrying single carriageway roads, dual-carriageway roads and motorways;

b) Neighbouring sites where road and rail are beside each other;

c) Areas adjacent to a railway line where vehicles regularly park.

Includes Excel Content

NR/L3/CIV/020	Design of Bridges Issue 1; Mar 11		Replaces RT/CE/S/00	7 lss 1; Jun 10
The purpose of the (Contains NR/BS/LI	standard is to define the requirements for the structural Design of Brid /331)	dges and Bridge-like str	ructures	
NR/L3/CIV/023	Assessment of Footbridges Issue 1; Mar 18		Replaces New at Issue	e 107
This document prov	ides requirements and advice for the assessment of footbridges.			
NR/L3/CIV/024	Assessment of Operational Property Structures Issue 1; Mar 18		Replaces New at Issue	e 107
This document prov	ides requirements and advice for the assessment of Operational Prop	perty structures.		
NR/L3/CIV/028	Reporting of Structures and Operational Property Safety Related Events Issue 6; Sep 19		<b>Replaces</b> NR/L3/CIV/(	028 lss 5; Sep 15
b) carry out a contin	eport safety related events; uous review of the performance of the network; ractice through lessons learned Scope.			
NR/L3/CIV/028/	Title		Issue	Issue Date
01	Guidance on Filling in the CIV028 Structures Safety Event Template		1	Sep 2019
02	Guidance on Filling in the CIV028 Operational Property Safety Event Templa	ate	1	Sep 2019
NR/L3/CIV/030	Platform Components and Prefabricated Construction Systems Issue 3; Sep 11	Compliance 03/12/11	Replaces RT/E/PS/00	030 lss 2; Jun 05
This specification pr at Network Rail own	rovides specification requirements for manufactured platform compon and stations.	nents and pre-fabricated	l platform sy	stems to be installed
NR/L3/CIV/038	Managing the Potential Effects of Coal Mining Subsidence Issue 1; Dec 08	01/03/09	<b>Replaces</b> NR/SP/CIV/03 (RT/CE/P/037	7 Iss 2; Apr 04 )
The purpose of this standard is to define the procedure for managing the potential effects of subsidence arising from coal mining, so that in following this procedure (a) such effects will not produce an unacceptable risk to the integrity, safe use or performance of the rail infrastructure, and (b) the cost of Works to manage such effects or for requiring Reservation of Support are determined and, respectively, recovered or paid.				
NR/L3/CIV/039	Specification for the Assessment and Certification of Protective Coatings and Sealants Issue 5; Mar 09		<b>Replaces</b> RT/CE/S/03	9 Iss 4; Feb 02
	standard is to define the procedures and test methods that shall be for Network Rail's infrastructure.	ollowed when assessing	g and certify	ing coatings and
NR/L3/CIV/040	Work Instruction for the Use of Protective Coating Systems Issue 2; Jun 19	•	<b>Replaces</b> NR/L3/CIV/1	40 lss 1; Mar 09
and reapplied to:	n defines the selection and use of protective coating systems for Network and the infrastructure so that it provides the required service life is			coatings are applied

• preserve and protect the infrastructure so that it provides the required service life in the most cost-effective manner;

• in some cases, the colour of the final coat complies with regulations that govern the safe operation of the railway; and/or

• to satisfy aesthetic requirements.

NR/L3/CIV/041	Waterproofing Systems for Underline Bridge Decks	Compliance	<b>Replaces</b>
	Issue 3; Aug 08	06/06/09	RT/CE/S/041 Iss 2; Aug 01

This specification provides the performance criteria for waterproofing systems proposed to be used on Network Rail's underline bridge decks and provides recommendations for tests to be carried out to prove compliance with the performance requirements. Responds to GC/RT5110

NR/L3/CIV/065 Examination of Earthworks Manual Issue 6; Sep 17	Compliance 31/12/17	<b>Replaces</b> NR/L3/CIV/065 lss 5; Dec 14
--	---------------------	--

This business process manages the control, 'earthwork examination', mitigating the following risks:

• loss of track support or track geometry;

• slope failure leading to loss of kinematic envelope or track geometry.

NR/L3/CIV/065/	Title	Iss	sue Is:	sue Date
Mod01	Definition of Risk Evaluation Matrix	1	Se	ep 2017
Mod02	Definition of Soil Cutting Hazard Index	1	Se	ep 2017
Mod03	Definition of Rock Slope Hazard Index	1	Se	ep 2017
Mod04	Definition of Soil Embankment Hazard Index	1	Se	ep 2017

NR/L3/CIV/066	Managing the Risks to the Railway from Landfill Operations	Compliance	Replaces
	Issue 1; Sep 20	05/09/20	NR/L3/CIV/037 lss 3; Dec 08

The purpose of this standard is to help mitigate risks that Landfill operations pose to Network Rail's operations and infrastructure.

NR/L3/CIV/071	Geotechnical Design Issue 4; Jun 11	Compliance	Replaces
		03/09/11	NR/L3/CIV/071 lss 3; Mar 10

The purpose of the standard is to define the requirements for geotechnical designs undertaken for Network Rail.

NR/L3/CIV/076	Management of the Risk of Bridge Strikes from Road	Compliance	Replaces
	Vehicles and Waterborne Vessels Issue 4, Sep 10	04/12/10	NR/L3/CIV/076 Iss 3, Jun 2008

The purpose of this Network Rail standard is to:

• define the requirements for the management of Underline and Overline Bridges on Network Rail's infrastructure such that there is no unacceptable risk to safety as a result of Bridge Strikes;

• reduce the risks to the operational railway from Bridge Strikes, as far as is reasonably practicable, by assessing the safety risks at each Bridge and implementing mitigating measures as necessary;

• reduce train delays resulting from Bridge Strikes, as far as is reasonably practicable, without compromising the safety of train operations.

NR/L3/CIV/142	The Management of the Movement of Abnormal Road Loads	Compliance	<b>Replaces</b>
	Issue 3; Dec 17	03/03/18	NR/L3/CIV/142 Iss 2; Sep 10

The purpose of this document is to define the requirements for the management of the movement of Abnormal Road Loads over Network Rail structures. These procedures form a control barrier against the threat of overloading by live loads to structures.

NR/L3/CIV/151	Engineering Assurance of Standard Designs and Details for	Compliance	<b>Replaces</b>
	Building and Civil Engineering Works Issue 6; Mar 12	03/03/12	NR/L3/CIV/151 Iss 5; Mar 11
The purpose of the st	andard is to issue Standard Designs and Details for Building and Civ	il Engineering Work	s, along with supplementary

information to that given in NR/L2/CIV/003 on the process for their application.

NR/L3/CIV/151/F010	Index of Standard Designs and Details for Building and Civil	Compliance	Replaces
	Engineering Works Issue 17; Mar 21	N/A	NR/L3/CIV/151/F010 lss 16; Sep 20

This document provides lists of Drawings, Engineering Assurance Forms, Technical User Manuals and Selection Guides.

NR/L3/CIV/160	The Design of Car Parks for Railway Stations and Depots	Compliance	Replaces
	Issue 1; Jun 09	05/12/09	New at Issue 72

The purpose of the standard is to provide direction and guidance on the design of car parks for railway stations and depots.

NR/L3/CIV/162	Platform Extensions Issue 2; Sep 11	Compliance	Replaces
		03/12/11	NR/L3/CIV/162 lss 1; Mar 10

This Standard provides requirements and guidance on works to extend existing platforms at stations; for example, those involved in the Longer Trains Programme.

(Contains NR/BS/LI/371)

NR/L3/CIV/164	Legionnaires' Disease — The Control of Legionella Bacteria	Compliance	Replaces
	in Water Systems Issue 1; Sep 11	03/12/11	New at issue 81

The purpose of this Standard is to raise awareness of legionella risks and obligations of employers under HSE regulations. Responsible persons are identified, and requirements provided to reduce the growth of legionella and subsequent infection risks to passengers and employees on Network Rail Property

NR/L3/CIV/170	Assessment of Tunnels Issue 1; Mar 19	Compliance 02/03/19	Replaces New at Issue 111	

This document provides requirements and guidance for the structural assessment of Tunnels.

NR/L3/CIV/176	Management of Reports on Bridge Strikes Issue 4; Sep 10	Compliance	<b>Replaces</b> NR/L3/CIV/176 lss 3: Jun 06
		04/12/10	NR/L3/CIV/170 ISS 3, JUN 00

The purpose of this Network Rail standard is to define the processes and the responsibilities for reporting information on Bridge Strikes.

NR/L3/CIV/185	Management of Reports of Safety Related Geotechnical	Compliance	Replaces
	Incidents Issue 3; Sep 20	05/09/20	NR/L3/CIV/185 lss 1*: Sep 17

This procedure manages the control, 'the receipt of ad-hoc reports from train operating companies, freight operating companies, Network Rail staff and earthworks reporting procedures', relating to the risks of:

a) loss of track support and/or track geometry

b) slope failure leading to loss of kinematic envelope and/or track geometry.

NR/L3/CIV/185/	Title	Issue	Issue Date
01	Reporting of the M6 Regulatory Measure for Earthwork Failures	2	Sep 2020
* Issue 2 withdrawn befo	re publication.		

NR/L3/CIV/187	Coastal and Estuarine Asset Management Plans	Compliance	Replaces
	Issue 1; Sep 19	07/12/20	RT/CE/S/089 Iss 1; Apr 04
			NR/L3/CIV/006/6 Issue 1

Coastal and Estuarine assets require specialist knowledge to fully understand the associated coastal erosion and flood risks. This work instruction mitigates the risk to the safe use or performance of railway infrastructure due to coastal and estuarine asset failure by the preparation and implementation of Coastal and Estuarine Asset Management Plans (CEAMPs). The CEAMP will provide recommendations for asset management interventions.

NR/L3/CIV/190	Developing Extreme Weather Plans Issue 1; Dec 17	Compliance	Replaces
		03/03/19	New at Issue 106

The purpose of this document is to define a standard approach for the development of Extreme Weather Plans for Structures assets. An Extreme Weather Plan (Structures) (EWPS):

- identifies structures at risk from extreme weather;
- outlines the management actions to protect the structures under these conditions; and
- defines a procedure for receiving and acting upon notifications of extreme weather.

NR/L3/CIV/194	Selection and Design of New and Upgraded Lifts	Compliance	Replaces
	Issue 1; Dec 19	01/01/2020	NR/GN/ELP/27230 lss 1

The purpose of this work instruction is to provide a systematic approach to the selection and design of Lifts.

NR/L3/CIV/197	Selection and Design of New and Upgraded Escalators and	Compliance	Replaces
	Moving Walk Issue 1; Dec 19	01/01/2020	NR/SP/ELP/40067 Iss 1

The purpose of this work instruction is to provide a systematic approach to the selection and design of Escalators and Moving Walks.

NR/L3/CIV/300	Managing Complaints About Pigeons Issue 1; Jun 07	Compliance	Replaces
		02/06/07	

The purpose of this Work Instruction is to define:

• The procedure for managing complaints and Legal Notices concerning the nuisance caused by pigeons

• The roles and responsibilities of Network Rail employees in managing such complaints and Notices.

The procedure is designed to deliver an amicable, timely and cost-effective solution that satisfies all legal obligations.

#### Guidance Notes (Including Codes of Practice)

### NR/GN/CIV/001 Waterproofing Underline Bridge Decks Issue 3; Aug 08

Replaces RT/CE/C/001 Iss 2; Aug 01

Replaces

Replaces

The purpose of this standard is to supplement NR/GN/CIV/041: Waterproofing systems for Underline Bridge decks by providing information on; • the types of Waterproofing Systems, and their components,

- the selection of a Waterproofing System for a particular bridge deck,
- the detailing of a Waterproofing System,
- the application of a Waterproofing System,
- the performance criteria for a Waterproofing System.

### NR/GN/CIV/002 The Use of Protective Treatments and Sealants Issue 5; Mar 09

The purpose of this standard is to support NR/L3/CIV/040: Specification for the use of protective coating systems by providing guidance and information on the selection, application and reapplication of such systems to Network Rail infrastructure.

### NR/GN/CIV/025 The Structural Assessment of Underbridges Issue 3: Jun 06

RT/CE/C/025 lss 2; Feb 04

RT/CE/C/002 Iss 4; Feb 02

The purpose of this document is to provide recommendations for applicable standards and analytical methods which may be used to determine the load carrying capacity of existing Network Rail underbridges.

### NR/GN/CIV/100 Strategic Design Manual Issue 2: Mar 21

Replaces NR/GN/CIV/100 Iss 1: Dec 20

Replaces New at Issue 78

This standard provides advisory guidance which supports Network Rail's broad objectives, goals, strategies and policy requirements for station design and planning. It references UK legislation and British Standards and provides a framework for design processes, assurance systems and specified controls that will encourage good design, assurance and control at all levels of station and infrastructure.

NR/GN/CIV/100/	Title	Issue	Issue Date
01	Design Advice Panel Project Guidance	1	Dec 2020
02	Station Design Guidance	1	Mar 2021
05	Heritage: Care and Development	1	Dec 2020

NR/GN/CIV/163	Management of Water Supply Issue 1: Dec 10	Replaces
		New at Issue 78

The purpose of this document is to establish roles and responsibilities for the monitoring, reporting, tracking and repair of water leaks, as well as the process for claims resulting from water leaks, leading to the proactive management of water consumption.

NR/GN/CIV/165	De-icing of Operational Property Assets Issue 1: Dec 10	Replaces New at Issue 78

This Guidance Note provides recommendations and guidance on the use of de-icing products on all Network Rail Operational Property. This includes both Franchised Stations and Managed Stations, Depots and lineside buildings.

NR/GN/CIV/166 R22 Refrigerant Systems – Phasing out Issue 1: Dec 10

This guidance is provided for phasing out of R22 refrigerant systems currently in use on all Network Rail Operational Property, in accordance with EU Regulations for reduction of greenhouse gases and gases which are likely to cause damage to the ozone layer. Guidance is provided for suitable cost effective alternatives to R22. This guidance applies to all R22 refrigerant systems present in Stations, Depots and all lineside buildings.

NR/GN/CIV/200	Station Design Manual Issue 2; Mar 21	Replaces
		NR/GN/CIV/200 Iss 1: Dec 20

This standard provides advisory guidance which supports Network Rail's broad objectives, goals, strategies and policy requirements for station design and planning. It references UK legislation and British Standards and provides a framework for design processes, assurance systems and specified controls that will encourage good design, assurance and control at all levels of station and infrastructure development.

NR/GN/CIV/200/	Title	Issue	Issue Date
04	Public Toilets In Stations	2	Mar 2021
07	Station Footbridges & Subways	1	Dec 2020

NR/GN/CIV/201	Managing Bridge Strike Incidents - Good Practice Guide for Bridge Strike	Replaces
	Nominees Issue 4; Jun 08	NR/GN/CIV/201 Issue 3; Apr 06

The purpose of NR/GN/CIV/201 is to provide guidance and additional information on the processes to be followed by Bridge Strike Nominees during examinations of Bridges following a reported bridge strike, and gives examples showing the damage limits to a bridge following a bridge strike up to which Bridge Strike Nominees are authorised to permit train movements.

NR/GN/CIV/202	Management of the Risk of Bridge Strikes Issue 3; Sep 10	Replaces
		NR/GN/CIV/202 Issue 2; Jun 08

The purpose of this Guidance Note is to provide guidance and information to those within Network Rail, and its suppliers, contractors and consultants who have responsibilities for complying with the requirements of NR/L3/CIV/076 Management of the risk of Bridge Strikes from road vehicles and waterborne vessels.

 NR/GN/CIV/203
 Evaluation and Assessment of Earthworks Issue 1; Oct 07
 Replaces

 The purpose of this document is to provide guidance on the Evaluation and Assessment of Earthworks. The objectives of these key activities of

the asset management cycle are (a) to determine or confirm the stability of existing Earthworks, and (b) to assess the risk posed by the continued use of an Earthwork. The information from (a) and (b) may be used in the design of remedial works to the Earthwork.

 NR/GN/CIV/208
 Ground Investigation Issue 1; Dec 18
 Replaces

 New at Issue 110
 New at Issue 110

The purpose of this guidance note is to provide guidance, information and best practice on the design and implementation of ground investigations.

This document provides guidance on railway specific aspects of ground investigation, including ecological surveys, contaminated land, buried services, operational railway restrictions and mining.

### **4.2 CIVIL ENGINEERING**

### NR/GN/CIV/300 Compliance Design Manual Issue 2; Mar 21

NR/GN/CIV/300 lss 1; Dec 20

NR/GN/CIV/400 lss 1; Dec 20

Replaces

Replaces

This standard provides advisory guidance which supports Network Rail's broad objectives, goals, strategies and policy requirements for station design and planning. It references UK legislation and British Standards and provides a framework for design processes, assurance systems and specified controls that will encourage good design, assurance and control at all levels of station and infrastructure development

NR/GN/CIV/300/	Title	Issue	Issue Date
01	Wayfinding	1	Dec 2020
04	Inclusive Design	1	Mar 2021

### NR/GN/CIV/400 Operational Property Design Manual Issue 2; Mar 21

This standard provides advisory guidance which supports Network Rail's broad objectives, goals, strategies and policy requirements for station design and planning. It references UK legislation and British Standards and provides a framework for design processes, assurance systems and specified controls that will encourage good design, assurance and control at all levels of station and infrastructure development.

NR/GN/CIV/400/	Title	Issue	Issue Date
04	Maintenance Delivery Units	1	Mar 2021
05	Office Workplace DNA	1	Mar 2021
06	Redundant Signal Box Strategy	1	Dec 2020

### NR/GN/CIV/801 The Application of the Observational Approach to the Design of Remedial Works to Earthworks Issue 3; Mar 09 Replaces NR/L3/CIV/801 Iss 2; Apr 07

The purpose of this Guidance Note is to supplement NR/SP/CIV/071: Design of earthworks, earthwork remediations and geotechnical aspects of foundations for structures by providing advice on the application of the Observational Approach (OA) to the design of remedial works to embankments and soil cuttings.

RT/CE/C/015	The Assessment of Underbridge Capacity Issue 1; Nov 95	Replaces	
Defines parameters and methods for the assessment of underbridges owned by Network Rail.			
Responds to GC/RT5100			

### Special Inspection Notices NR/SIN/143 Special Inspection of Architectural Features Attached to Station Building Assets Issue 3; Apr 15\* Compliance 30/04/16 Replaces New at Issue 97

This Special Inspection Notice (SIN) applies to all station building assets which have decorative or functional architectural features attached to them. This SIN is issued following an incident at Bath Spa Station and requires Route Asset Managers (RAMs) responsible for station buildings as part of the Operational Property portfolio to:-

· Identify if the above features are present on Station buildings

· Instruct and manage a detailed additional inspection / examination of these features by utilising the current CEFA contractor or a competent

surveyor.

\* Issues 1 & 2 were not formally published

### 4.2 CIVIL ENGINEERING 4.2.2 Railway Estates Policy & Planning

### 4.2.2 Railway Estates Policy & Planning

**Guidance Notes** 

RT/LS/G/00002	Responsive Maintenance Issue 3; Jun 05	Replaces
	•	RT/LS/G/00002 lss 2; Apr 01

This guidance note has been developed to provide practical advice for use at an operational level to maximise the value for money spent on common responsive maintenance repairs.

Price: D

### 4.3 COMMERCIAL PROPERTY

### 4.3 COMMERCIAL PROPERTY

	Level 2		
NR/L2/PRO/001	Property Clearance Process Issue 1; Dec 09	Compliance 06/03/10	Replaces New at Issue 74

This Network Rail standard specifies the application process to be followed for Stage 1 (Business) Clearance and Stage 2 (Technical) Clearance and defines the type of proposals and schemes which are subject to or exempt from the clearance process.

#### Level 2

NR/L2/CSG/STP001 Standards and Controls Management Manual Issue 8; Jun 20

Compliance 05/12/20

Replaces NR/L2/CSG/STP001 Iss 7; Mar 18

The purpose of this manual and its modules is to:

• support the control of risks throughout Network Rail;

• help maintain a consistent, safe and coherent company-wide set of standards and control documents;

- provide structure and consistency to the management of the Network Rail standards and control documents change process; and
- · provide structure and consistency to the management of variations to standards and control documents; and
- · provide structure and consistency to the production and use of bowties in support of the development of standards and control documents.

NR/L2/CSG/STP001	Title	Issue	issue Date
01	Principles of Standard and Control Management (Contains PowerPoint Briefing)	8	Jun 2020
02	Managing Standard and Control Document Change Projects	8	Jun 2020
03	Drafting Criteria for Standards and Control Documents	3	Dec 2016
04	Managing Variations to Network Rail Standards and Control Documents and Railway Group Standards	7	Jun 2020
05	Producing Bowties and Using Them to Support the Management of Standards and Control Documents	1	Dec 2016

NR/L2/CSG/10072	Business Process for Special Inspection Notices	Compliance	Replaces
	Issue 1; Mar 16	04/06/16	NR/L2/SIG/10072 Iss 6; Dec 10

This purpose of this standard is to provide a consistent approach to the development, implementation and closure of special inspection notices (SINs).

	Company Standa	rds		
NR/CS/CTM/001	Competence Management Issue 1; Dec 06	Compliance 31/12/07	Replaces	

This standard sets out the requirements for a management system that ensures people involved in work or provision of services that may affect the operational safety and/or performance of Network Rail controlled infrastructure, are competent to perform the work. It defines processes to ensure Network Rail maintains a robust Competence Management System.

Specifications (including Procedures)				
NR/SP/CTM/011	Competence and Training in Track Engineering Issue 1; Dec 06	Compliance 31/12/08	Replaces	

This specification sets out the minimum requirements for the training and assessment of people who undertake track engineering work on Network Rail controlled infrastructure. It defines processes that shall be implemented to ensure that people who undertake track engineering work are competent to perform the work.

NR/SP/CTM/016	Competence and Training in Fixed Plant Engineering	Compliance	Replaces
	Issue 1; Dec 06	31/03/09	

This specification sets out the minimum requirements for the assessment of people who undertake Fixed Plant engineering work on Network Rail controlled infrastructure. It defines processes that shall be implemented and the standards that shall be achieved to ensure that people who undertake Fixed Plant engineering tasks are competent to perform the work. Where a person is required to isolate or work near electrical equipment reference should be made to NR/SP/CTM/018 Training & Competence in Traction Power Distribution Engineering (Contains NR/BS/LI/429 Issue 1)

NR/SP/CTM/017	Competence and Training in Civil Engineering Issue 1; Jun 06	Compliance	Replaces	
---------------	--	------------	----------	--

This Specification sets out the minimum requirements for the training and assessment of people who undertake Civil Engineering work that may affect the operational safety of Network Rail controlled infrastructure. It defines processes that shall be implemented and the standards that shall be achieved to ensure that personnel who undertake Civil Engineering work are competent to perform the work.

	Level 2		
NR/L2/CTM/012	Competence and Training in Signal Engineering Issue 3; Sep 11	Compliance 02/06/12	<b>Replaces</b> NR/L2/CTM/012 lss 2; Mar 10

This specification sets out the minimum requirements for the training and assessment of people who undertake signal engineering work on Network Rail managed infrastructure. It defines processes that shall be implemented and the standards that shall be achieved to confirm that people who undertake signal engineering work are competent to perform the work.

NR/L2/CTM/012/	Document Title	Issue	Issue Date
001	Sig. 1: Undertake Preventative Maintenance of Track Circuits	1	Mar 2010
002	Sig. 2: Undertake Preventative Maintenance of Electrical Signals and AWS	1	Mar 2010
003	Sig. 3: Undertake Preventative Maintenance of Signalling Power Supplies	1	Mar 2010
004	Sig. 4: Undertake Preventative Maintenance of Signalling Cables	1	Mar 2010
005	Sig. 5: Undertake Corrective and Preventative Maintenance of Track Circuits	1	Mar 2010
006	Sig. 6: Undertake Corrective and Preventative Maintenance of Axle Counters	1	Mar 2010
007	Sig. 7: Undertake Corrective and Preventative Maintenance of Electrical Signals Including AWS and TPWS	1	Mar 2010
008	Sig. 8: Undertake Corrective and Preventative Maintenance of Mechanical Signals and AWS Equipment	1	Mar 2010
009	Sig. 9: Undertake Corrective and Preventative Maintenance of Mechanically Operated Points	1	Mar 2010
010	Sig. 10: Undertake corrective and Preventative Maintenance of Electro-Mechanical Point Machines	1	Mar 2010
011	Sig. 11: Undertake Corrective and Preventative Maintenance of Pneumatically Operated Point Machines	1	Mar 2010
012	Sig. 12: Undertake Corrective and Preventative Maintenance of Rail Clamp Point Lock Point Machines	1	Mar 2010
013	Sig. 13: Undertake Corrective and Preventative Maintenance of Signalling Power Supplies	1	Mar 2010
014	Sig. 14: Undertake Corrective and Preventative Maintenance of Signalling Cables	1	Mar 2010
015	Sig. 15: Undertake Corrective and Preventative Maintenance of Level Crossing Systems	1	Mar 2010
016	Sig. 16: Undertake Corrective and Preventative Maintenance of Lever Frames And Locks And Circuit Controllers	1	Mar 2010
017	Sig. 17: Undertake Corrective and Preventative Maintenance of Absolute Block Systems	1	Mar 2010
018	Sig. 18: Undertake Corrective and Preventative Maintenance of Relay Based Interlocking	1	Mar 2010
019	Sig. 19: Undertake Corrective and Preventative Maintenance of Electronic Based Interlocking	1	Mar 2010
020	Sig. 20: Undertake Corrective and Preventative Maintenance of Control Systems	1	Mar 2010
021	Sig. 21: Undertake Corrective and Preventative Maintenance of Train Describer Systems	1	Mar 2010
022	Sig. 22: Undertake Corrective and Preventative Maintenance of Hot Axle Box Detector Systems	1	Mar 2010
023	Sig. 23: Undertake Initial Diagnosis of Failures to Determine the Necessary Course of Action	1	Mar 2010
024	Sig. 24: Effective Progression of Work and Use of Resources During Signalling Testing, Maintenance or Installation Activities	1	Mar 2010
025	Sig. 25: Take And Relinguish Responsibility for Signalling Equipment	1	Mar 2010

NR/L2/CTM/012/	Document Title	Issue	Issue Date
026	Sig. 26: Implement And Monitor Safe Working Systems for Signal Engineering Maintenance and Renewal Activities	1	Mar 2010
027	Sig. 27: Assemble System and Sub System Component Parts	1	Mar 2010
028	Sig. 28: Install and Terminate Wires and Cables	1	Mar 2010
029	Sig. 29: Install and Configure Track Circuits	1	Mar 2010
030	Sig. 30: Install and Configure Axle Counters	1	Mar 2010
031	Sig. 31: Install and Adjust Electro–Mechanical Point Operating Systems	1	Mar 2010
032	Sig. 32: Install and Adjust Mechanical Point Operating Systems	1	Mar 2010
033	Sig. 33: Install and Adjust Mechanical Signals	1	Mar 2010
034	Sig. 34: Install and Adjust Rail Clamp Point Locks	1	Mar 2010
035	Sig. 35: Install and Configure Signalling Power Supply Systems	1	Mar 2010
036	Sig. 36: Control Planned and Staged Alterations to Existing Signalling Systems	1	Mar 2010
037	Sig. 37: Inspect Level Crossings	1	Mar 2010
038	Sig. 38: Special Inspection of S&T Equipment	1	Mar 2010
039	Sig. 39: Undertake Corrective and Preventative Maintenance of Points Fittings	1	Mar 2010
040	Sig. 40: Undertake Corrective And Preventative Maintenance of Intelligent Infrastructure Systems	1	Mar 2010
041	Sig. 41: Undertake Corrective And Preventative Maintenance of Rail Mounted Treadles	1	Mar 2010
042	Sig. 42: Work Safely on Signalling Power Supplies	1	Mar 2010
043	Sig. 43: Joint and Terminate Cables and Wires	1	Mar 2010
044	Smth (Core): Confirm That Signalling Systems Have Been Tested to Signal Maintenance Testing Handbook Requirements Following Maintenance /Defect Repair or Renewal	1	Mar 2010
045	SWT Mod 1: Tester in Charge	1	Mar 2010
046	SWT Mod 2: Principles Tester	1	Mar 2010
047	SWT Mod 3: Signalling Verification Tester	1	Mar 2010
048	SWT Mod 4: Signalling Functional Tester	1	Mar 2010
049	SWT Mod 5: Undertake Tests/Checks Under Direction of a Qualified Tester	1	Mar 2010
050	SWT Mod 6: Configure, Test and Introduce Electronic Systems & Equipment into Service	1	Mar 2010
055	Sig. 55: G1 10 Tester / Lead Tester	1	Mar 2010
056	Sig. 56: G1 10 Test Schedule Author / Checker	1	Mar 2010
057	Sig. 57: G1 10 Test Schedule Approver	1	Mar 2010

NR/L2/CTM/014	Competence and Training in Overhead Line Engineering	Compliance	Replaces
	Issue 2; Mar 10	05/06/10	See below

**Replaces:** NR/SP/CTM/014 lss 1; Dec 06, NR/L2/ELP/24001 lss 5; Aug 08, NR/L2/ELP/21070 lss 5; Aug 08 This specification sets out the minimum requirements for the assessment of personnel who undertake OLE engineering, isolation and/or switching and object removal activities on Network Rail managed infrastructure. It defines processes to be implemented and the standards to be achieved to confirm that personnel who undertake OLE engineering, isolation and/or switching and object removal activities are competent to perform the

 
 NR/L2/CTM/018
 Competence and Training in Traction Power Distribution Issue 2; Mar 10
 Compliance 05/03/11
 Replaces

 NR/SP/CTM/018 Iss 1; Dec 06

This specification sets out the minimum requirements for the assessment of personnel who undertake Traction Power Distribution work on Network Rail controlled infrastructure. It defines processes to be implemented and the standards to be achieved to confirm that personnel who undertake Traction Power Distribution work are competent to perform the work.

NR/L2/CTM/021	Competence and Training in Track Safety	Compliance	Replaces
	Issue 4; Dec 10	04/12/10	NR/L2/CTM/021 lss 3; Sep 10

This specification sets out the minimum requirements for the training and assessment of individuals who undertake Track Safety activities on Network Rail managed infrastructure. It defines the processes that are to be implemented and the standards that are to be achieved to confirm that individuals who are required to go on or near the line are competent. (Contains NR/BS/LI/383)

NR/L2/CTM/022	Competence and Training in the Loading and Load	Compliance	<b>Replaces</b>
	Examination of Infrastructure Wagons (Including Special	01/09/12	NR/L2/CTM/022 Iss 1; Jun 07
	Vehicles) Issue 2; Jun 12		

The purpose of this standard is to set out the minimum requirements for the training and assessment of individuals who undertake loading and load examination of infrastructure wagon activities on Network Rail managed infrastructure. It defines processes to be implemented and the standards to be achieved to confirm that individuals who undertake loading and examination of loading of infrastructure wagons activities are competent.

work.

NR/L2/CTM/025	Competence & Training in On-Track Plant Operation &	Compliance	Replaces
	Activities Issue 2; Mar 21	05/06/21	NR/L2/CTM/025 lss 1; Sep 08

This standard is part of the competence and trainingrequirements for planning, controlling and operating On-Track Plant within a possession. It: a) Sets out the minimum requirements for the training and competence assessment of persons who plan, control and operate OTP used on Network Rail managed infrastructure.

b) It defines processes to be implemented and the standards to be achieved to confirm that persons who plan, control and operate OTP are competent to do so.

NR/L2/CTM/028 Competence and Training In OLE Construction Engineering 01/07.	
--	--

This specification sets out the minimum requirements for the assessment of personnel who undertake OLE construction, renewals, enhancement and/or modification project activities on Network Rail Managed Infrastructure. It defines the processes to be implemented and the standards that are to be achieved to confirm that personnel undertaking these activities are competent to perform their tasks. (Contains NR/BS/LI/347)

NR/L2/CTM/201	Competence Management Issue 2; Mar 12	Compliance	Replaces
		02/06/12	NR/L2/CTM/001 lss 1; Dec 10

This standard sets out the requirements for managing the competence of Network Rail employees involved in work that can affect the operational safety and/or performance of Network Rail managed infrastructure. It defines the processes that Network Rail implements and maintains as part of its Competence Management System.

NR/L2/CTM/202	Quality Assurance of Training & Assessment Organisations	Compliance	Replaces
	Issue 3; Dec 19	07/03/2020	NR/L2/CTM/202 Iss 2; Dec 11

This business process is part of Network Rail's Competence Management System. It:

a) provides assurance that training and/or assessment organisations have safe and effective management systems in place to deliver training and/or assessments which awards a Network Rail competence; and

b) confirms that training and/or assessment organisations use approved trainers and/or assessors with the required skills and knowledge.

NR/L2/CTM/205	Competence and Training for the Maintenance of Traction	Compliance	Replaces
	and Rolling Stock and On-track Machines Issue 1; Jun 11	02/06/12	New at Issue 80

The purpose of this document is to define the minimum requirements for the training and assessment of individuals required to undertake maintenance and/or overhaul work on Traction and Rolling Stock (T&RS) and On-track machine (Including modules on-track plant, which have been deemed to be T&RS assets in order to reduce ambiguity and complexity), which are owned, hired and/or leased by Network Rail, or where Network Rail has an engineering responsibility.

NR/L2/CTM/206	Competence and Training in Lookout Operated Warning	Compliance	Replaces
	Systems Issue 1; Sep 11	03/12/11	New at Issue 81

This standard sets out the minimum requirements for the training and assessment of personnel who operate or control the operation of Lookout Operated Warning Systems (LOWS) equipment on the Network Rail Managed Infrastructure

NR/L2/CTM/207	Competence and Training in Planning	Compliance	Replaces
	Issue 2; Jun 12	01/06/13	NR/L2/CTM/207 lss 1; Sep 11

The purpose of this standard is to set out the minimum requirements for the training and review/assessment of individuals who undertake the planning of work activities that takes place on, or that affects the Network Rail managed infrastructure. It defines processes that are to be implemented and the standards that are to be achieved to confirm that people who are required to undertake these activities are competent.

NR/L2/CTM/209	Competence and Training in Safe System of Work Planner	Compliance	Replaces
	Issue 1; Dec 10	04/06/11	New at Issue 78

The purpose of this standard is to set out the minimum requirements for the training and assessment of individuals who plan a safe system of work (SSOW) on the Network Rail managed infrastructure. It defines processes that are to be implemented and the standards that are to be achieved to confirm that people who are required to a plan a SSOW for individuals or groups that go on or near the line are competent.

The purpose of this standard is to set out the minimum requirements for the training and assessment of individuals who operate and/or use portable, transportable and/or mobile plant on Network Rail managed infrastructure. It defines processes that are to be implemented and the standards that are to be achieved to confirm that individuals who operate and/or use portable, transportable and/or mobile plant are competent.

NR/L2/CTM/222	Competence and Training in Track Welding, Weld Inspection	Compliance	Replaces
	and Ancillary Processes Issue 1; Dec 10	04/06/11	New at Issue 78

This standard sets out the minimum requirements for the training and competence assessment of individuals who undertake track welding activities on Network Rail managed infrastructure. It defines processes to be implemented and the standards to be achieved to confirm that individuals who undertake track welding activities are competent to do so.

CTM Level 3

			Level
NR/L2/CTM/223	Competence and Training in Managing Site Sa Issue 1; Jun 11	afety Compliance 04/06/14	<b>Replaces</b> New at Issue 80
	ut the minimum requirements for the training and ass nes processes that shall be implemented to confirm th		
NR/L2/CTM/229	Competence and Training for Emergency Evac Wardens and Persons Responsible for Fire Sa Issue 1; Mar 12		Replaces New at Issue 83
	ut the minimum requirements for the training and ass Evacuation Wardens and Persons Responsible for Fi		ees who are required to undertake the
	Leve	el 3	
NR/L3/CTM/131	IRSE Assessing Agency Network Rail Watford	Issue 1; Sep 09 <b>Compliance</b> 05/09/2009	<b>Replaces</b> New at Issue 73
This Standard define	s how Competence and Training Management opera	te the Maintenance IRSE Assess	sing Agency located at Watford.
NR/L3/CTM/301	Management Review & Advisory Visit Process	s Issue 1; Jun 10 Compliance 04/09/10	<b>Replaces</b> NR/L3/CTM/108 lss 4 NR/L3/CTM/111 lss 3
Rail C&T teams and	es the information required and the processes neces the responsibilities, scope, methods and processes r aining to required standards and the Network Rail Ass	equired to check/confirm the stat	tus of the compliance of Network Rail
NR/L3/CTM/302	Production and Maintenance of Training and A Solutions Issue 3; Mar 21	Assessment Compliance 05/06/21	<b>Replaces</b> NR/L3/CTM/302 Iss 2; Sep 18
efficient, effective an instruction: a) controls the risk o b) uses selected eler	provides guidance and direction for Network Rail em d safe. This process serves as a guiding framework f f unsafe and inefficient working practicesdue to the in nents taken from Systems Approach toTraining (SAT gical process to be applied to the production and mai	or creating effective training and nplementation of unsuitable traini ) and Analyse, Design, Develop,	assessment solutions. This work
NR/L3/CTM/303	Trainer Approval Issue 1; Jun 10	<b>Compliance</b> 04/09/10	<b>Replaces</b> NR/L3/CTM/105 lss 3 NR/L3/CTM/106 lss 3
framework whereby	tablishes the process to be followed to approve and professional and vocational competence requirement auditable quality control process to maintain safe and	ts are satisfied prior to unobserve	
NR/L3/CTM/304	Training, Planning and Administration Issue 1;	Jun 10 <b>Compliance</b> 04/09/10	Replaces See below
This procedure sets	TM/101 Iss 4, NR/L3/CTM/102 Iss 3, NR/L3/CTM/103 out the process to be followed for establishing prioriti- elivery of these requirements, including the provision	sed statement of training requirer	ments, and subsequent planning,
NR/L3/CTM/305	Training Evaluation Issue 1; Jun 10	Compliance 04/09/10	<b>Replaces</b> NR/L3/CTM/104 lss 3 NR/L3/CTM/114 lss 3
per the Kirkpatrick m	s the processes required to evaluate Network Rail tra odel) and intermediate level evaluation (as per Netwo iated with Network Rail's training events.		
NR/L3/CTM/306	Skills Assessment Scheme Issue 2; Dec 15	Compliance 11/10/16	<b>Replaces</b> NR/L3/CTM/306 lss 1; Sep 10
TI 01111 1			

The Skills Assessment Scheme is a competence assurance process based on risk. It applies a methodology to attain, maintain and renew competence based on the activity being performed by an individual

NR/L3/CTM/306/	Title	Issue	Issue Date
01	Competence Assurance Process	1	Dec 2015
02	Assessor Competence	1	Dec 2015
03	Verification and Audit	1	Dec 2015

NR/L3/CTM/307	Advanced Apprenticeship Scheme and Foundation Degree	Compliance	Replaces
	(Part-time) Programme Administration Issue 1; Sep 10	04/12/10	NR/L3/CTM/133 lss 1

The purpose of the document - NR/L3/CTM/307 - is to define the administrative processes to be followed in regard to the Advanced Apprenticeship (AA) Scheme and the Foundation Degree (FD) (part-time) programme.

### 4.6. CONTRACTS & PROCUREMENT

#### **Guidance Notes**

NR/GN/CPR/401 Guidance on Contractual Health and Safety Requirements	<b>Compliance</b>	Replaces
Issue 1; Dec 08	n/a	NR/SP/CPR/008 Iss E14

The purpose of this document is to show how the process and requirements specified in the obsolete standard Contract Requirements Safety (NR/SP/CPR/008) are dealt with in revised company standards and other documents.

#### **Specifications (including Procedures)**

NR/SP/ELP/21014 Specification of Voltage Testing of High Voltage Electrical Distribution Replaces Equipment (Including Cables) on AC and DC Electrified Lines Issue 2; Dec 05 RT/E/S/21014 Iss 1; Nov 97 This specification states the Directorate's requirements for voltage testing (pressure testing) of major items of electrical distribution equipment, in the range 3.3kV to 66kV, 50Hz, on AC and DC Electrified Lines when the performance of insulation has been affected by refurbishment, modification, repair or relocation. The test voltage values and acceptance criteria are included. NR/SP/ELP/21024 Specification for Impedance Protection Relay for 650/750V DC Track Feeder Replaces Circuit Breakers Issue 2; Dec 05 RT/E/S/21024 Iss 1; Mar 97 This specification states the requirements for the design, manufacture and testing of an impedance protection relay for use in association with new or existing 650/750V dc track feeder circuit breakers. When the relay is installed on existing switchgear, as a replacement for an existing protection device, this specification shall also apply to circuit breaker operation, wiring modifications external to the relay and accessories. NR/SP/ELP/21026 Specification for 415V and 440V Changeover Switchboards for DC Traction Replaces Substations Issue 2; Dec 05 RT/E/S/21026 lss 1; Mar 98 This specification states the requirements for the design, manufacture and testing of low voltage changeover switchboards used in DC traction substations for the control and distribution of 400 V or 440 V, 50 Hz auxiliary supplies for substation domestic and for signalling and other trackside purposes. NR/SP/ELP/21028 Specification for Ancillary Wiring of Electrical Distribution Equipment on AC Replaces NR/SP/ELP/21028 Iss 2; Dec 05 and DC Electrified Lines Issue 3; Feb 06 This specification states the requirements for the design, manufacture, installation and testing of ancillary wiring between main items of electrical distribution equipment including SCADA outstation equipment on ac and dc Electrified Lines together with the preparation of associated documentation. Where required, the requirements for wiring within an item of electrical distribution equipment will be specified in the procurement specification. (Contains NR/BS/LI/342) NR/SP/ELP/21030 Specification for Prefabricated and Modular Steel Housings for Electrical Replaces Distribution Equipment on DC Electrified Lines Issue 2; Dec 05 RT/E/S/21030 Iss 1; Nov 97 This specification states the Directorate's requirements for secure and weatherproof prefabricated and modular housings of steel construction for indoor electrical distribution equipment for dc electrified Lines. The specification states requirements for overall performance and technical details including construction and testing. A Please see caution below NR/SP/ELP/21032 Earthing Systems for DC Traction Substations, Track Paralleling Huts and Replaces RT/E/S/21032 Iss 1; Oct 96 Similar Equipment Locations Issue 2; Apr 06 This specification states the requirements for the design, manufacture, installation and testing of equipotential bonding of equipment and earth electrode systems for d.c. traction substations, track paralleling huts and similar equipment locations (except for metal enclosures around controlled track switches). (Contains NR/BS/LI/060) NR/SP/ELP/21033 Specification for the Welding of Transformer Tanks and Conservators During Replaces Manufacture Issue 2; Dec 05 RT/E/S/21033 Iss 1; Dec 96 This specification states the requirements for the control of welding, including supervision, materials, welding procedures, inspection, testing and also the approval of welders and operators, to achieve the appropriate quality level during the manufacture of power transformer tanks and conservators. NR/SP/ELP/21041 Specification of Batteries and Battery Charging Equipment for Electrification Replaces Applications Issue 2; Dec 05 RT/E/S/21041 Iss 1: Nov 97

This specification states the requirements for the design, manufacture and testing of batteries and battery charging equipment for use in substations and at other similar locations to provide supplies for tripping, closing, protection and control of electrical switchgear and associated electrical distribution equipment.

A Please see caution below

CAUTION: The requirements for protective treatments materials and their application referred to in this specification have been superseded by: NR/L3/CIV/039 - Specification for the Assessment and Certification of Protective Coatings & Sealants; NR/GN/CIV/002 - The use of Protective Treatments & Sealants ELP

Specs

NR/SP/ELP/21046	Examination of DC Traction Electrification Equipment in Light Maintenance Depots Issue 3; Apr 06	Replaces RT/E/S/21046 lss 2; Sep 97
	es the requirements for the periodic examination, to determine the general condition, of e epots for the purpose of supplying traction power to rolling stock.	dc electrification equipment installed
NR/SP/ELP/21051	Specification for Calculation of Protection Settings for DC Circuit Breakers Issue 2; Dec 05	<b>Replaces</b> RT/E/S/21051 Iss 1; Oct 98
This specification state circuits of track feeder	es the requirements for the calculation of settings for protection against short circuit fault sections.	s between the positive and negative
NR/SP/ELP/21060	Issue of Safety Documentation for Work on 650/750VDC Apparatus Issue 2; Feb 06	<b>Replaces</b> RT/E/S/21060 Iss 1; Mar 98
This specification sets (Contains NR/BS/LI/44	out the issuing of safety documentation to prevent injury or danger to persons working ( 47)	on or near 650/750Vdc apparatus.
NR/SP/ELP/21066	Restrictions on Entry into Substations Equipped with GEC Type KC 33kV Switchgear Issue 4; Apr 06	<b>Replaces</b> RT/E/S/21066 Iss 3; Jun 99
This specification deta 33kV switchgear.	ils the special arrangements necessary for persons requiring entry into certain substatio	ons equipped with GEC type KC
NR/SP/ELP/21073	The Siting of Pantograph Monitoring Equipment Issue 2; Apr 06	<b>Replaces</b> RT/E/S/21073 Iss 1; Nov 97
	es the requirements for siting of trackside pantograph monitoring equipment defined in N rackside pantograph monitoring equipment".	letwork Rail specification
NR/SP/ELP/21081	Specification of Security Palisade Fencing for Electrical Distribution Installations for AC and DC Electrified Lines Issue 2; Dec 05	<b>Replaces</b> RT/E/S/21081 Iss 1; Mar 98
This specification states the requirements for the design, manufacture and installation of perimeter palisade fencing of the security type for use, when specified, around electric traction distribution installations.		
NR/SP/ELP/21082	25kV Overhead Line Equipment Insulators Issue 2; Feb 06	<b>Replaces</b> RT/E/S/21082 Iss 1; Mar 98
This specification state Electrified Lines.	es the requirements for the design, manufacture and testing of insulators for overhead lin	ne equipment used on 25 kV ac
NR/SP/ELP/21104	Design and Installation of Electric Track Equipment for DC Electrified Lines Issue 2; Apr 06	<b>Replaces</b> RT/E/S/21104 Iss 1; Mar 98
	es the requirements for the design, manufacture, installation and testing of electric track for use on the existing third rail dc traction system areas and where extensions are prop 28)	
NR/SP/ELP/21106	Specification for 25kV AC System Protection Calculations Issue 2; Dec 05	<b>Replaces</b> RT/E/S/21106 lss 1; Dec 98
	es the requirements for system protection calculations for 25 kVac traction installations to gligible impedance at the point of fault.	o cater for overloads and short
NR/SP/ELP/21107	Bolted Running Rail Connections for Traction Bonding on AC and DC Electrified Lines Issue 2; Apr 06	<b>Replaces</b> RT/E/S/21107 Iss 1; Mar 98
	es the requirements for the design, manufacture and testing of bolted electrical connections sed for: a) traction bonding; b) signal track circuit connections.	ons for attachment to running rails.
NR/SP/ELP/21112	Calculation of Protection Settings for 3-phase H.V. Distribution Systems Issue 2; Apr 06	<b>Replaces</b> RT/E/S/21112 Iss 1; Dec 98
	es the requirements for the calculation of settings on 3 phase h.v. distribution systems fo fied in the procurement specification, overloads.	r protection against short circuit
NR/SP/ELP/21130	Technical Competency Requirements for Design of Overhead Line Equipment Issue 2; Feb 06	Replaces RT/E/S/21130 lss 1; Dec 98
This specification state	es the requirements for technical competency and accreditation for the supply of overhea	ad line equipment design to

This specification states the requirements for technical competency and accreditation for the supply of overhead line equipment design to Network Rail.

ELP Specs

#### NR/SP/ELP/27021 Electric Track Equipment Layout Design for DC Electrified Lines Issue 2; Apr 06 Replaces RT/E/C/27021 Iss 1; Mar 98 This guidance note states the best practice for electric track equipment layout design on Network Rail dc Electrified Lines including those which are designated 'standard current' and 'high current'. NR/SP/ELP/27030 Overhead Line Equipment as Installed Data Records Issue 2; Apr 06 Replaces RT/E/C/27030 Iss 1; 1 Dec 04 This document defines the record of parameters which need to be produced and kept up to date. The data records will form the basis of any future developments in automated checking of the electrified system parameters for acceptance and maintenance. NR/SP/ELP/27044 Allocation of Designations for Switching Stations, Auxiliary Supply Points, Replaces Electrical Sections, Overhead Line Switches, Circuit Breakers and the Like, for RT/E/C/27044 Iss 1; Dec 04 AC Electrified Lines Issue 2; Apr 06 The principles laid down in this document give the preferred method of determining designations for use on all future electrification schemes. NR/SP/ELP/27169 Isolation of Switching Stations at Electrical Control Room Boundaries to Replaces Comply with issue of Permits-to-work and Sanctions-for-test Certificates RT/E/P/27169 lss 1; Dec 04 Issue 2; Apr 06 At switching stations where the high voltage equipment is part or dual controlled from two different Electrical Control Rooms (ECR) the information defined in this specification will apply for isolation of the high voltage equipment and issue of Permit-to-Work (21067/P/1) or Sanctionfor-Test (21067/S/1) NR/SP/ELP/27175 Acceptance of High Mast Winching Mechanisms and Associated Equipment Replaces Issue 2; Dec 05 RT/E/P/27175 lss 1; Dec 04 This specification is written to ensure a common policy and assist in the fulfilment of statutory obligations for the acceptance, registration, testing and certification of high mast winching mechanisms and associated equipment. NR/SP/ELP/27183 50 Cycle Single Phase AC Electrification Overhead Line Equipment Replaces RT/E/S/27183 Iss 1; Dec 04 Issue 2; Apr 06 This standard includes drawings, descriptions, loading diagrams, calculations and instructions appertaining to the equipment shall be provided in sufficient detail to permit efficient manufacture, erection and maintenance in "polluted" and "clean" areas, of a nominal 25kV, 50 cycles, single phase ac overhead system of railway electrification. NR/SP/ELP/27192 Design and Installation of Negative Bonding and Associated Equipment on Replaces High Current DC Electrified Lines Issue 2; Apr 06 RT/E/S/27192 lss 1; Dec 04 This specification details the engineering requirements for the design and installation of negative bonding on Network Rail dc Electrified Lines which are designated "High Current". NR/SP/ELP/27193 Specification for Earthing and Bonding for Dollands Moor International Freight Replaces Yard Issue 2; Feb 06 RT/E/S/27193 Iss 1; Dec 04 This document details the specific earthing and bonding requirements for Dollands Moor International Freight Yard. NR/SP/ELP/27195 Earthing and Bonding at North Pole International Depot Issue 2; Feb 06 Replaces RT/E/S/27195 Iss 1; Dec 04 This Earthing and Bonding specification is unique to the North Pole Depot area and the section of the West London Lines between West Way and Mitre Bridge Junction, it should be read in conjunction with NR/SP/ELP/21085 which contains general information regarding standard bonding practices, cable sizes, use of spider plates etc. NR/SP/ELP/27202 Concrete for Overhead Line Equipment Structures Issue 2; Feb 06 Replaces RT/E/S/27202 Iss 1: Dec 04 This Specification pertains to every aspect of the use of concrete for overhead line electrification foundations and associated concrete structures. NR/SP/ELP/27203 Provision of Isolation, Earthing and Indication Facilities Where Local Isolations Replaces are Permitted on AC Electrified Lines Issue 2; Apr 06 RT/E/S/27203 Iss 1; Dec 04 This document covers the provisions necessary to enable the procedures to be followed within those areas and for those tasks to which local isolation instructions apply. It amplifies, but in no way modifies the requirements of NR/L3/ELP/29987. NR/SP/ELP/27205 Specification for the Installation and Operation of Buffer Sections and Replaces Permanently Earthed Sections in AC Overhead Line Equipment Issue 2; Apr 06 RT/E/S/27205 Iss 1; Dec 04

This document details the installation and operational requirements for buffer sections and permanently earthed sections on ac overhead line equipment.

NR/SP/ELP/27210

Replaces

#### RT/E/S/27170 lss 1; Dec 04 This specification defines the minimum planned periodic maintenance that shall be carried out on electro mechanical supervisory equipment in order to ensure the safety of the electrical system. NR/SP/ELP/27217 **Emergency Disconnection of Grid Supply Feeders for DC Electrification** Replaces Issue 2; Apr 06 RT/E/S/27217 Iss 1; Dec 04 This standard lays down the arrangements to be adopted following the removal of emergency tripping facilities that utilised the electrification telephone circuits. NR/SP/ELP/27224 Specification for Installation of Cable Routes Forming Part of The Traction Replaces Distribution System Issue 2; Apr 06 RT/E/S/27224 Iss 1; Aug 05 This document details the requirements for the design, refurbishment and construction of new cable routes and the refurbishment of existing cable routes for high voltage ac power distribution cables and associated pilot supervisory cables, signalling supply distribution and point heater cables, ac and dc traction cables and other cables used on electrical distribution systems. (NR/BS/LI/040, NR/BS/LI/217) NR/SP/ELP/27242 Specification of Low Voltage Electrical Installations on Railway Premises Replaces (Including Plugs, Sockets, Trailing Leads and Appliances) Issue 1; Dec 05 This specification has been prepared to control the design and maintenance of hydraulic fluid power systems. NR/SP/ELP/27243 Specification for Signalling Power Supplies Issue 1; Aug 06 Replaces This document specifies Network Rail's requirements for signalling power supply trackside distribution systems. This document focuses on the different types of distribution feeder that can be used and the applicability of BS7671. These requirements ensure that the system design complies with the Electricity at Work Regulations 1989. This specification references supporting standards where appropriate. (Includes NR/BS/LI/256) NR/SP/ELP/27300 Specification for Computer Aided Design Formats for Electrification and Plant Replaces Documentation Issue E1; Sep 05 The purpose of this document is to ensure that Cad documentation is consistent in appearance and format. The processes described in this specification shall be applied to 'drawings' which includes any document that is wholly or primarily graphical in nature. NR/SP/ELP/40041 Core Maintenance Specification for Overhead Trolley Jumper Systems Replaces RT/E/S/40041 Iss 1; Mar 96 Issue 2: Apr 06 This document is the Technical Specification for the maintenance of Overhead Trolley Jumper Systems. The document is to be read in conjunction with the relevant Contract Documentation. NR/SP/FLP/40042 Periodic Inspection and Testing of Electrical Installations, Appliances and Replaces RT/E/P/40042 lss 2; Dec 01 Equipment Issue 3; Feb 06 This procedure defines the process for determining the frequency of testing and examination and the minium standard of testing that the installations, equipment and appliances shall undergo in order to ensure continued safe usage. RT/E/S/27223 Specification for Tyne and Wear Metro (Sunderland Extension) – OLE Replaces Maintenance Issue E1; Jun 05 This specification states the minimum requirements in order to ensure the safety and reliability of the Tyne and Wear Metro (Sunderland Extension) overhead line electrification energised at 1500V dc. RT/E/P/24000 Content and Preparation of Control Room Instructions Issue 3; Dec 02 Replaces RT/E/P/24000 Iss 2; Aug 02 This procedure states the mandatory requirements for the content and preparation of electrical control room instructions by Network Rail zones for use at electrical control rooms by electrical control operators to ensure that adequate and correct procedures are followed in the control and operation of the electrification and plant equipment under their jurisdiction. RT/E/P/24010 Management of Warnings and Alarms Received from Trackside Pantograph Replaces Monitoring Equipment Issue 1; Nov 97 This is a procedure for the reporting and investigating pantograph uplift exceedances detected by trackside pantograph monitoring equipment operating on 25kV overhead line electrification equipment managed by Network Rail.

Maintenance of Electro-mechanical Supervisory Equipment Issue 2; Apr 06

#### RT/E/P/27180 Operating & Maintaining Escalator Trolleys at London Victoria Issue 1; Dec 04

Replaces formerly SP-PM-66

Former BRB standard, migrated to Network Rail template, December 04

NR/PS/ELP/00021

#### Product Specifications

#### NR/PS/ELP/00003 Resistive Type Live Line Indicators Issue 2; Feb 06

This Product Specification states the minimum performance requirements for a resistive type live line indicating device for use on the overhead line and switching station equipment.

NR/PS/ELP/00006	Portable DC Short Circuiting Devices Issue 2; Apr 06	Replaces RT/E/PS/00006 lss 1; Apr 00
This Product Specifica devices to be used on	tion gives the minimum performance requirements for the design, n d.c. electrified lines.	nanufacture and testing of portable short circuiting

NR/PS/ELP/00007	Product Specification for Uninterruptible Power Supplies (UPS) Issue 3; Oct 05	Replaces RT/E/PS/00007 Iss 2; Jun 03
This product specifica	tion states the requirements for Uninterruptible Dower Supply (UDS) units when installed	to provide power for Network

This product specification states the requirements for Uninterruptible Power Supply (UPS) units when installed to provide power for Network Rail's operational infrastructure.

NR/PS/ELP/00008	Product Specification for High Voltage Cables and Accessories for Traction Supplies Issue 3; Dec 05	Replaces RT/E/PS/00008 lss 2; Dec 01
This Deaduct Caseling	tion states the Directory is a maintenant for a share size inculated 0.25(44.10), 40.7(20.1	$\lambda$ (and $40/22$ k) (air rist and there a

This Product Specification states the Directorate's requirements for polymeric insulated 6.35/11 kV, 12.7/22 kV and 19/33 kV single and threecore cables for DC Electrified Lines and 25 kV two-core concentric and single-core cables and accessories for AC Electrified Lines.

Issue 2; Oct 05 RT/E/PS/00021 Iss 1; Oct 01 This product specification states the minimum requirements for diesel generating sets installed as fixed installations in order to provide standby power supplies for signalling equipment on Network Rail's operational infrastructure.

Product Specification for Standby Diesel Generators for Signalling Supplies

NR/PS/ELP/00022	400V 3-phase AC Shore Supply Equipment for use in non Electrified Areas Issue 2; Feb 06	<b>Replaces</b> RT/E/PS/00022 Iss 1; Apr 01

This product specification states the requirements for the design, manufacture, testing, installation and commissioning of 400 V, 3 phase, 3 wire, 50 Hz shore supply equipment for use in non electrified areas in depots etc, to provide power supplies for train auxiliaries when the train is stabled and the on-board auxiliary power supplies are not in service.

Note: NR/PS/ELP/00022 Issue 2, (aka NR/L2/RMVP/00022) is no longer mandatory, as of July 2012

NR/PS/ELP/21072	Trackside Pantograph Monitoring Equipment Issue 2; Apr 06	Replaces
		RT/E/S/21072 lss 1; Nov 97

This specification states the Directorate's performance requirements for equipment to monitor the dynamic performance of pantographs fitted to passing trains.

NR/PS/ELP/27182	Insulating Shroud for Foot of Conductor Rail Issue 2; Apr 06	<b>Replaces</b> RT/E/S/27182 lss 1; Dec 04

This product specification covers the design, manufacture and testing of a conductor rail shroud for use in conjunction with Network Rail standard conductor rail systems other than the dc Electrified lines in the Liverpool area.

 
 NR/PS/ELP/27187
 Product Specification for Fused Isolators Issue 2; Apr 06
 Replaces RT/E/S/27187 Iss 1; Dec 04

 The Specification covers the design, manufacture and testing of silicone-rubber covered "primary" live-line insulated poles for use in live-line testing and earthing on electrified lines.
 Replaces

NR/PS/ELP/27188 Silicone–Rubber Covered Primary Live Line Insulated Poles Issue 2; Apr 06 Replaces

RT/E/S/27188 Iss 1; Dec 04 The Specification covers the design, manufacture and testing of silicone-rubber covered "primary" live-line insulated poles for use in live-line testing and earthing on electrified lines.

NR/PS/ELP/27189	Ancillary Equipment Enclosures for 25kV Structure Mounted Outdoor	Replaces
	Switchgear Issue 2; Feb 06	RT/E/S/27189 lss 1; Dec 04

This specification covers the requirements for the design, manufacture and installation of these types of enclosures together with the preparation of associated drawings, manuals, provision of certain electrical fittings and their installation.

Replaces device for u

Replaces

# NR/PS/ELP/27196 Specification for Outdoor Ancillary Cubicles for 25kV AC Isolation Replaces Transformers Issue 2; Feb 06 RT/E/S/27196 Iss 1; Dec 04

This specification covers the electrical supply and pilot cables to the isolating transformers, from outdoor ancillary cubicles, installation and commissioning of outdoor ancillary cubicles and the electrical equipment housed within the cubicle. This specification includes the design, manufacture, erection, factory & site testing/commissioning and for the supply and installation testing/commissioning of the cubicle and electrical installation.

NR/PS/ELP/27219	750V DC Track Voltage Relays Issue 2; Apr 06	Replaces
		RT/E/S/27219 Iss 1; Dec 04

This general specification covers the design and manufacture of track voltage relay systems, based on solid state technology, for use on 750V dc third rail electrification systems. The system specified in this document are to be used for indicating the state of energisation of a track section and to trip the associated dc circuit breakers in the event of a fault that creates low voltage conditions.

NR/PS/ELP/27220	Paired Core Compound Filled Supervisory Cable Issue 2; Apr 06	<b>Replaces</b> RT/E/S/27220 Iss 1; Dec 04

This specification details the requirements for paired core compound filled supervisory cables for modem based supervisory systems operating in the VF range 300 to 3000 Hz.

Level				
NR/L1/ELP/27000	Policy Requirements for Electrical Power Assets Issue 3; Dec 20	Compliance 31/03/21	<b>Replaces</b> NR/L1/ELP/27000 lss 2; Mar 17	

The requirements in NR/L1/ELP/27000 have been updated to reflect changes in the EP standard portfolio, the CP6 EP Asset Policy and the Routes' strategic business plans, the electrical safety vision and variations against the existing standard. The changes include:

The transposition of relevant requirements from the CP6 Asset Policy into the standard;

• Removal of duplication and misalignment of requirements;

· Providing greater clarity on the difference between requirements and guidance;

Incorporate any lessons learnt from recent renewals and enhancement schemes to drive improvements in safety, performance and/or delivery
efficiency;

• Modification to the policy for PCB contaminated asset to align with changes to legislation.

#### NR/L2/ELP/1007 Specification for 25kV A.C. Disconnectors, Earthing Switches and Switches Compliance 07/09/19 Replaces NR/L2/ELP/1007 Iss 2; Mar 17

The purpose of this document is to define the specific requirements for Network Rail's 25 kV A.C. single-pole and two-pole disconnectors, earthing switches and switches for on-load applications, following as closely as possible those identified within the applicable British Standard BS EN 50152-2:2012

NR/L2/ELP/21015	Maintenance of Negative Traction Cables and Bonding for	Compliance	Replaces
	DC Conductor Rail Systems Issue 4; Sep 17	02/12/17	NR/L2/ELP/21015 Iss 3; Jun 15

The purpose of this standard is to specify the planned periodic maintenance for negative traction cables and bonding on DC conductor rail traction power electrified lines.

NR/L2/ELP/21048	Maintenance of Positive Conductor Rail and Traction Cables	Compliance	Replaces
	for DC Conductor Rail Systems Issue 2; Sep 17	02/12/17	NR/L2/ELP/21048 Iss 1
			NR/SP/ELP/27048 lss 2

The purpose of this standard is to specify the planned periodic maintenance for positive conductor rail and associated cables on DC conductor rail traction power electrified lines.

NR/L2/ELP/21085	Earthing and Bonding on A.C. Electrified Railways	Compliance	Replaces
	Issue 4; Jun 20	05/12/20	NR/SP/ELP/21085 Iss E3; Apr 07 NR/GN/ELP/00004 Iss 2: Apr 06

The purpose of this standard is to define the fundamental design principles that support the development of earthing and bonding system design to meet legislative requirements and to achieve safety, economy and performance.

NR/L2/ELP/21087	Specification of Maintenance Frequency and Defect	Compliance	Replaces
	Prioritisation of Overhead Line Electrification Equipment	06/06/20	NR/L2/ELP/21087 Iss 8; Sep 18
	Issue 9; Jun 20		

This specification defines the required delivery frequency of maintenance work activities on Overhead Line Electrification Equipment by detailing the asset technical requirements to produce the optimum frequencies for inspection and defect removal, maximising availability through Risk Based Maintenance.

Includes Excel Content

#### NR/L2/ELP/21088 General Maintenance Parameters for Overhead Line Electrification Equipment Issue 3; Dec 15

Compliance 01/03/16

Replaces NR/SP/ELP/21088 Iss 2; Apr 06

This standard defines the general maintenance parameters for all OLE systems currently in use on Network Rail controlled infrastructure. The maintenance parameters for each OLE system are detailed within the modules which support this standard.

NR/L2/ELP/21088/	Title	Issue	Issue Date
01	Glossary	1	Dec 2015
02	Mark 1 Maintenance Parameters (Contains NR/BS/LI/443)	1	Dec 2015
03	Mark 2 Maintenance Parameters (Contains NR/BS/LI/443)	1	Dec 2015
04	Mark 3 Maintenance Parameters (Contains NR/BS/LI/443)	1	Dec 2015
05	Mark 3A Maintenance Parameters (Contains NR/BS/LI/443)	1	Dec 2015
06	Mark 3B Maintenance Parameters (Contains NR/BS/LI/443)	1	Dec 2015
07	Mark 3C Maintenance Parameters (Contains NR/BS/LI/443)	1	Dec 2015
08	Mark 3D Maintenance Parameters (Contains NR/BS/LI/443)	1	Dec 2015
09	Mark 5 Maintenance Parameters (Contains NR/BS/LI/443)	1	Dec 2015
10	BBC Maintenance Parameters (Contains NR/BS/LI/443)	1	Dec 2015
11	GE-MSW Maintenance Parameters (Contains NR/BS/LI/443)	1	Dec 2015
12	SCS Maintenance Parameters (Contains NR/BS/LI/443)	1	Dec 2015
13	Sunderland Direct Maintenance Parameters (Contains NR/BS/LI/443)	1	Dec 2015
14	SICAT Maintenance Parameters (Contains NR/BS/LI/443)	1	Dec 2015
15	UK1 Maintenance Parameters (Contains NR/BS/LI/443)	1	Dec 2015
16	Series 1 Maintenance Parameters (Contains NR/BS/LI/443)	1	Dec 2015
17	Series 2 Maintenance Parameters (Contains NR/BS/LI/443)	1	Dec 2015

NR/L2/ELP/21090	OLE Seasonal Preparation Response for Extreme Weather	Compliance	Replaces
	Issue 1; Dec 20	05/12/20	New at Issue 118

The purpose of this document is to provide a systematic and structured approach to preparing and responding to the threat of adverse weather conditions, the triggers and monitoring regime that determine when action needs to take place to prevent overhead line failures that lead to disruption of the line, and the actions that are required to prevent any service affecting failures.

NR/L2/ELP/21120	E&P Records Management Process Issue 1 Jun 08	Compliance	Replaces
		01/12/08	New at Issue 68

This document describes the management of new and altered Electrification and Plant Business Critical records for which the Network Records Group are custodians

NR/L2/ELP/21131	Warning and Other Signs for A.C. and D.C. Electrified Lines	Compliance	Replaces
	Issue 3; Dec 19	01/01/20	NR/L2/ELP/21131 Iss 2; Dec 18

The purpose of this document is to provide a specification for the design and display of signs on Network Rail infrastructure to warn and provide safety information to persons on or near a.c and/or d.c electrified lines.

NR/L2/ELP/23001	Technical Requirements for High Voltage A.C. Switchgear	Compliance	<b>Replaces</b>
	used in Traction and Non-Traction Systems Issue 1; Mar 21	06/03/22	NR/PS/ELP/27236 Iss 2
			NR/SP/ELP/21018 lss 2

This standard states the specific requirements for the design, manufacture, and testing of High Voltage (HV) switchgear used for traction and nontraction power supplies on Network Rail infrastructure.

NR/L2/ELP/23001/	Title	Issue	Issue Date
MOD A	Technical Requirements for 25 kV A.C. Switchgear	1	Mar 2021
MOD B	Technical Requirements for 6.6, 11, 22 and 33 kV A.C. Switchgear	1	Mar 2021

NR/L2/ELP/23002	Specification for High Voltage AC Cables, AC Traction	Compliance	Replaces
	Earthing and Bonding Cables DC Traction Cables, Pilot	05/06/21	NR/PS/ELP/21101 Iss 2
	Cables and Associated Accessories Issue 1; Dec 20		

The purpose of this manual is to define the requirements for high voltage (HV) AC cables, AC traction bonding, DC traction power cables, multicore pilot cables and cable accessories to provide assurance that they are suitable for use on Network Rail infrastructure.

NR/L2/ELP/23002/	Title	Issue	Issue Date
02	750V and 1500V DC Traction Power Cables	1	Dec 2020
05	Earthing and Bonding Cables for A.C. Electric Traction Energy Sub-systems	1	Dec 2020

NR/L2/ELP/23003

Technical Requirements for Transformers, Rectifiers, and Oil Containment Systems Used in A.C. & D.C. Electrification Issue 1; Mar 20

Compliance 05/09/20 Replaces See below

**Replaces:** NR/L2/ELP/27400, NR/PS/ELP/27185, NR/SP/ELP/21019, NR/SP/ELP/21020, NR/SP/ELP/21021, NR/SP/ELP/21036, NR/SP/ELP/21075 (All Iss 2) This standard states the specific requirements of the design, manufacture, and testing of transformers and transformer rectifier units used for traction supplies on Network Rail infrastructure. It also includes the requirements of oil containment systems applicable to liquid-filled transformers utilised for this purpose.

NR/L2/ELP/23003/	Title	Issue	Issue Date
MOD A	Technical Requirements for A.C. Electrification Transformers	1	Mar 2020
MOD B	Technical Requirements for D.C. Electrification Transformers and Rectifiers	1	Mar 2020
MOD C	Insulating Oil and Secondary Oil Containment Measures for Transformers used in A.C. & D.C. Electrification	1	Mar 2020

NR/L2/ELP/24011	Booster Transformer Outages Issue 3; Jun 08	Compliance	Replaces
			NR/SD/EL D/2/011 les 2. Dec 05

This specification defines the process for managing the outages of booster transformers on Network Rail's 25 kV a.c., 50 Hz electrified lines. It details the actions required to be taken. Further and more detailed information on booster transformer outages can be found in the Network Rail guidance notes NR/GN/ELP/24015

NR/L2/ELP/24013	Notification of Energisation of New AC and DC Electrified	Compliance	Replaces
	Lines Issue 4; Dec 10	05/03/11	NR/SP/ELP/24013 Iss 3; Apr 06

This procedure states the requirements for the design and the display of posters, the publication of notices and the provision of advice concerning the energisation of new, or extensions to ac and dc electrified lines and distribution equipment forming part of the traction distribution system.

NR/L2/ELP/25001	Electrical Safety Principles for New Electrification	Compliance	Replaces
	Issue 1; Sep 17	02/10/17	New at Issue 105

This document provides design principles for new electrification projects that will mitigate the risks of working on or near electrified railways.

NR/L2/ELP/27009	Overhead Line Equipment Campaign Changes	Compliance	Replaces
	Issue 3; Mar 17	03/06/17	NR/L2/ELP/27009 Iss 2; Dec 11

This standard is a catalogue of all approved campaign changes which apply to overhead line equipment (OLE) installed on the Network Rail infrastructure. It enables improved OLE asset performance by achieving a clear understanding of the extent of the risk of the overhead contact system (OCS) failing.

Mod	Title	Issue	Issue Date
C01	Replacement of Cam Type 753 Copper Loop Droppers.	1	Dec 2011
C02	Replacement of BICC Double Ceramic Bead Skidded Neutral Sections.	1	Dec 2011
C03	Replacement of Solid 3/16" Copper 'V' Droppers Prone to Fatigue Failure.	1	Dec 2011
C04	Replacement of Solid 3/16" Copper Windstay Droppers prone to Fatigue Failure.	1	Dec 2011
C05	Replacement of Illegible Structure Number Plates (Stencilled Types).	1	Dec 2011
C06	Replacement of Illegible Structure Number Plates (Self Adhesive Plastic Types).	1	Dec 2011
C07	Upgrading of In-Span Catenary to Contact Wire Jumpers to Minimise Current Related Dropper / Catenary Burning.	1	Dec 2011
C08	Replacement of Solid Core Porcelain Insulators in Terminations Vulnerable to Vandalism Catastrophic Failure.	1	Dec 2011
C09	Replacement of Claw Type Copper Return Conductor Support Insulators Prone to Damaging Return Conductor Stranding.	1	Dec 2011
C10	Damage to Stranded Catenary from Bird Initiated Short Circuits at Portal Structure Supports.	1	Dec 2011
C11	Replacement of Plastic Dropper Sleeves Prone to Ultra Violet Degradation.	1	Dec 2011
C12	Modification of Seized Mechanically Independent Registration (MIR) Hinge Assemblies.	1	Dec 2011
C13	Replace PTFE Spacer Ceramic Beads	1	Dec 2011
C14	Replacement of Bearings In Termination & Support Pulleys Prone to Seizure due to Insufficient Clearance.	1	Dec 2011
C15	Replacement of Roller Bearings in Termination Pulleys.	1	Dec 2011
C16	Replacement of Butyl Rubber U/Br and in Span Rod Insulation Prone to Ultra Violet Degradation.	1	Dec 2011
C17	Replace Copper Ply Span and Tail Wire	1	Dec 2011
C18	Replacement of Taylor Tunnicliff Gas Filled Hollow Support Insulators Prone to Failure.	1	Dec 2011
C19	Replacement of Steatite and Porcelain Products Insulators Prone to Failure.	1	Dec 2011
C20	Catenary Wear at Pulley Wheel Supports.	1	Dec 2011
C21	Rapid Wear of the Steady Arm Eye Due to Normal Movement of the Wind Stay Dropper.	1	Dec 2011
C22	Fouling of Deep Curved Steady Arm Anti-Wind Stirrups / Protective Saddles.	1	Dec 2011
C23	Replacement of 'Dunted' Porcelain Insulators	1	Dec 2011
C24	Replacement of 19/3.2Mm Copper Dead End Grips	1	Dec 2011
C25	Rapid Wear of Aluminium & Copper Dropper Saddles in Awac & 19/2.1mm Catenary.	1	Dec 2011
C26	Burning at 'Tee Off' Bi-Metal Termination Feeder Connections	1	Dec 2011
C27	Failure of Cross Span Wire to Tube Clamps When Disturbed.	1	Dec 2011
C28	Modification of Cross - Contact Bridge Assemblies.	1	Dec 2011
C29	Removal of 'Goal Post' Uplift Stop Assemblies for Flat Registrations	1	Dec 2011

Mod	Title	Issue	Issue Date
C30	Replacement of PTFE Rod Insulators With 'O' Ring End Fitting Seals.	1	Dec 2011
C31	Damage to Stranded Catenary From Bird Initiated Short Circuits at Overbridges.	1	Dec 2011
C32	Damage to Contenary or Contact Wire From Short Circuits at to Concrete / Non Metallic Overbridges.	1	Dec 2011
C33	Damage to Stress Graded Bridge Arm End Fittings From Bird Related Short Circuits at Overbridges	1	Dec 2011
C34	Modification of LEL (BPE) Tubular Blade Isolators Prone To Current Burning / Loose Blade - Jaw Fit.	1	Dec 2011
C35	Modification of South Wales (LEL) Tubular Blade Isolators.	1	Dec 2011
C36	Modification of Morris Line Type Isolator Jaw Connection Plate.	1	Dec 2011
C37	Replacement of BICC High Speed Section Insulator Armour Plate Glass Insulation.	1	Dec 2011
C38	Skidded Neutral Sections and Skidless Ceramic Beads for Class 373 Pantographs	1	Dec 2011
C39	Revised Stagger and Mid Span Offset Criteria for Enhanced Sway Characteristics.	1	Dec 2011
C40	Replacement of 'Pea Shooter' Type Bi Metal Connections to AWAC Catenary	1	Dec 2011
C41	Replacement of 10.5Mm Deformed Type Bi Metal Connections To Awac Catenary	1	Dec 2011
C42	Failure of In-Span Jumper Support Straps 'White Arrow' Type.	1	Dec 2011
C43	Replacement of 'Cad Weld' Traction Bond Rail Connections.	1	Dec 2011
C44	Replacement of 4mm Stainless Steel Solid Droppers.	1	Dec 2011
C45	Replacement of Adjustable 'Rat Trap' Type Dropper Assemblies in Bridge Approach Spans.	1	Dec 2011
C46	Flashover Damage to Ceramic Beads 'Earth End' in Skidless Neutral Section Assemblies.	1	Dec 2011
C47	Removal of Contact Wire Splices Installed Next to Registrations or in 1St Dropper Panels.	1	Dec 2011
C48	Replacement of Porcelain Insulators Prone to Vandalism Damage.	1	Dec 2011
C49	Damage to Catenary from Bird Short Circuits to Return Conductor.	1	Dec 2011
C50	Replacement of Corroded 'Steel Stranded' Type Structure to Rail Bonds.	1	Dec 2011
C51	General Wire Creep Compensation Work.	1	Dec 2011
C52	Conversion of Obsolete Mark 2 Equipment.	1	Dec 2011
C53	Revised Return Conductor Support Design at Booster Transformer Connection Locations.	1	Dec 2011
C54	Replacement of Defective Cap & Pin Insulators.	1	Dec 2011
C55	Modification of Morris Line Type Motorised Mechanisms.	1	Dec 2011
C56	Modification of Morris Line Type Motorised Isolators Prone to Blade Misalignment.	1	Dec 2011
C57	Loosening of Siemens Elasticated Bridge Support Arm.	1	Dec 2011
C58	Insulator Flashover Damage to Stainless Steel Bridles at O/Lap Anchor Terminations.	1	Dec 2011
C59	Modification of Cross Track Feeder Wire Electrical Separation.	1	Dec 2011
C60	Modification of Track Feeder Wires With >3M Unsupported Wire.	1	Dec 2011
C61	Modification of Arthur Flury Section Insulators Prone To Premature Skid Failure.	1	Dec 2011
C62	Modification of Arthur Flury 'Skidded' Neutral Section Insulators	1	Dec 2011
C63	Renew High Risk Porcelain Insulators (Spanwire, Tensile And A682) Prone to Failure due to Discing.	1	Dec 2011
C64	Renew Awac Catenary Prone to Failure Due to Corrosion of the Stainless Steel Inner Cores.	1	Dec 2011
C65	Renew 'Korean' Style Registrations in Tunnel Assemblies.	1	Dec 2011
C66	Renew Arc Damaged Registrations in Headspan Assemblies.	1	Dec 2011
C67	Modify Balance Weight Anchor Tubes in Balfour Beatty Sunderland Direct OLE Equipment.	1	Dec 2011
C68	Renew Half-Flying-Duck Insulators in Overlap Spans.	1	Dec 2011
C69	Renew Slow Speed 'Symmetrical' Section Insulators.	1	Dec 2011
C70	Renew Dep Stalks Without End Nuts.	1	Dec 2011
C71	Balance Weight Anchor Guide Tube Supports	1	Dec 2011
C72	Replacement of A653 Registrations	1	Dec 2011
C73	Insufficient Radial Loading on Uk1 Registrations	1	Dec 2011
C74	Damage To Bridle Wire Due to Current Transfer Through Bridle Wire and Pulley Wheel	1	Dec 2011
C75	Modification of Refurbished MIR Swivel Brackets	1	Dec 2011
C76	Level Arm Modification to Arthur Flury Neutral Sections	1	Dec 2011
C80	Earth Wire Failure due to Water Ingress/Corrosion in Tunnels	1	Mar 2017
C80	Reposition Contact Wire Knuckle	1	Mar 2017 Mar 2017
C86 C87	Replace Worn Stainless Steel Bridles	1	Mar 2017 Mar 2017
C90	Metallic Bridge Porcelain Insulator Replacement	1	Mar 2017 Mar 2017
C90 C91	Removal of Auxiliary Catenary	1	Mar 2017 Mar 2017

NR/L2/ELP/27023	Conductor Rail Heating Standard	Compliance	Replaces
	Issue 1; Dec 20	06/03/21	New at Issue 118

The standard states the specific requirements for the design, manufacture and testing components and systems comprising the conductor rail heating installations for use on Network Rail's d.c. electrification infrastructure. The conductor rail heating system is designed to manage icing risk that could prevent effective current collection between the conductor rail and the current collection shoes on the train.

NR/L2/ELP/23023/	Title	Issue	Issue Date
MOD A	Technical Requirement for Conductor Rail Heating	1	Dec 2020
MOD B	Design and Installation Requirement for Conductor Rail Heating	1	Dec 2020

NR/L2/ELP/27032	Management of Incidents Involving Damage to the OLE Issue 1; Jun 15	Compliance 01/06/16	<b>Replaces</b> NR/GN/ELP/00003 Is	s 2; Apr 06
incident. This inclu • Route Operatio • Maintenance re • Route asset m It is intended princi	ons and Control staff			Ū
NR/L2/ELP/27212	Maintenance of Mark I Overhead Line Equipment Issue 3; Aug 08	Compliance 26/08/08	<b>Replaces</b> NR/SP/ELP/27212 Iss 2; Apr 06	
This specification c method of formulat	letails the maintenance tolerances for mark i design overhead line eq ion.	uipment and shows th	ne background informati	on and
NR/L2/ELP/27213	Maintenance of Mark Illa Overhead Line Equipment Issue 3; Aug 08	Compliance 26/08/08	<b>Replaces</b> NR/SP/ELP/27213 Iss 2; Apr 06	
This specification c method of formulat	letails the maintenance tolerances for mark iiia design overhead line e ion.	equipment and shows	the background inform	ation and
NR/L2/ELP/27214	Maintenance of Mark IIIb Overhead Line Equipment Issue 3; Aug 08	Compliance 26/08/08	<b>Replaces</b> NR/SP/ELP/27214 Iss 2; Apr 06	
This specification of method of formulat	letails the maintenance tolerances for mark iiib design overhead line e ion.	equipment and shows	s the background inform	ation and
NR/L2/ELP/27229	Specification for Remote Control Equipment for Electrical Distribution Systems Issue 2; Aug 08	<b>Compliance</b> 26/08/08	Replaces See below	
This specification s acquisition, SCADA	ELP/27229 Iss 1; Oct 05; RT/E/WI/27124 Iss 1; Dec 04; RT/E/WI/2712 tates the directorate's minimum requirements for remote control equi A equipment) and systems for remote monitoring and control to electri rical Control Rooms.	pment (also known as	s supervisory control and	d data
NR/L2/ELP/27238	Maintenance Specification for Fixed Plant Equipment Issue 7; Jul 14	<b>Compliance</b> 01/11/14	Replaces NR/L2/ELP/27238 Iss	6; Sep 11
This Network Rail s electrical fixed plar (Contains NR/BS/L		performed upon on Ne	etwork Rail's mechanica	l and
NR/L2/ELP/27238/	Title		Issue	Issue Date
APP-A	Standby Generators (Contains NR/BS/LI/444)		Issue 6	Sep 2011
APP-B	Electrical Points Heating Installations		Issue 7	Sep 2011
			1 0	0 0044

NR/L2/LLF/2/230/	THE	ISSUE	Issue Date
APP-A	Standby Generators (Contains NR/BS/LI/444)	Issue 6	Sep 2011
APP-B	Electrical Points Heating Installations	Issue 7	Sep 2011
APP-C	Gas/Oil Fired Heating Systems (Contains NR/BS/LI/444)	Issue 6	Sep 2011
APP-D	Air Conditioning and Ventilation Equipment (Contains NR/BS/LI/444)	Issue 6	Sep 2011
APP-E	Electrical Installations and Equipment (Contains NR/BS/LI/444)	Issue 6	Sep 2011
APP-F	Lighting Installations	Issue 6	Sep 2011
APP-G	Emergency Lighting Equipment	Issue 6	Sep 2011
APP-H	Water Distribution Systems	Issue 6	Sep 2011
APP-I	Fire Alarm Systems	Issue 6	Sep 2011
APP-J	Sewage Disposal Plant (Contains NR/BS/LI/444)	Issue 6	Sep 2011
APP-K	Building Maintenance Platforms	Issue 6	Sep 2011
APP-L	Winches	Issue 6	Sep 2011
APP-M	Hydraulic Buffer Stops	Issue 6	Sep 2011
APP-N	Maintenance of Uninterruptible Power Supply Equipment	Issue 6	Sep 2011
APP-O	Non-traction High Voltage Electrical Equipment	Issue 6	Sep 2011
APP-P	Pumping Installations	Issue 6	Sep 2011
APP-Q	Signalling and Safety Related Power Supplies (Contains NR/BS/LI/444)	Issue 6	Sep 2011
APP-R	Moving Bridges (Contains NR/BS/LI/444)	Issue 6	Sep 2011

NR/L2/ELP/27239 Maintenance Specification for Electrification Distribution	Compliance	<b>Replaces</b>
Equipment Issue 2; Jun 08	26/08/08	NR/SP/ELP/27239 lss 1; Oct 05

This specification states the Directorate's general requirements that apply to all maintenance undertaken on Network Rail's electrical and plant equipment.

NR/L2/ELP/27275	A.C. Electric Traction Energy Subsystems - System Design	Compliance	Replaces
	Principles Issue 1; Dec 17	03/03/18	New at Issue 106

The purpose of this standard is to:

- describe the design principles for a.c. electric traction power systems that would lead to compliance with the legislative requirements of Commission Regulation (EU) No. 1301/2014 of 18 November 2014 on the technical specifications for interoperability relating to the 'energy' subsystem of the rail system in the Union;
- allow equipment to be specified so as to prevent danger (as required by the Electricity at Work Regulations 1989);
- provide a standardised approach for the design, dimensioning and assessment of a.c. traction power systems and the provision of economically efficient system designs.

NR/L2/ELP/27307	Management of M&EE Safety Related Event Reports	Compliance	Replaces
	Issue 4; Dec 17	03/03/18	NR/L2/ELP/27307 lss 3; Sep 17

This standard provides a common safety related event (SRE) reporting process for M&EE comprising Power Distribution HV/LV, Contact Systems AC/DC, Traction and Rolling stock (T&RS) and Plant.

Includes Excel Content

NR/L2/ELP/27311	Engineering Assurance Requirements for Design and	Compliance	Replaces
	Implementation of Electrical Power Issue 6; Sep 20	05/12/20	NR/L2/ELP/27311 Iss 5; Jun 19

The purpose of this specification is to support the control of risk to Network Rail's infrastructure and railway operations that may arise as a result of any changes to electrical power assets by mandating an electrical power specific engineering assurance process in support of the main engineering assurance process described in NR/L2/INI/02009.

NR/L2/ELP/27314	Construction Assurance for Overhead Contact Systems	Compliance	Replaces
	Issue 2; Sep 19	07/12/19	NR/L2/ELP/27314 Iss 1; Dec 17

The purpose of this standard is to define the Construction Assurance requirements for new or modified Overhead Contact Systems (OCS). ( Im Includes Excel Content)

NR/L2/ELP/27314/	Module	Issue	Issue Date
01	Material Control	1	Sep 2019
02	Installation	1	Sep 2019
03	Testing and Commissioning	1	Sep 2019
04	Post Commissioning	1	Sep 2019

NR/L2/ELP/27320	Fixed Plant Equipment Reporting Issue 2; Aug 08	Compliance	Replaces
		26/08/08	NR/L2/ELP/27320 lss 1; Jun 07

This specification details the information required to be reported on Network Rail's fixed plant equipment.

This standard specifies the requirements for train borne monitoring of Traction Power Contact Systems. The purpose is to standardise monitoring provisions and drive improvements in safety, economy and performance.

NR/L2/ELP/27401	Configuration Management and Change to Protection and	Compliance	Replaces
	Control Systems Issue 1; Dec 09	05/06/10	New at Issue 74

This standard states the requirement for the management of hardware and software configuration of electrical fault protection and control devices.

NR/L2/ELP/27402         Specification for Protection and Control Devices for Electrical Systems Issue 1; Dec 09         Compliance 05/06/10         Replaces NR/SP/ELP/21035 Iss 2	s 2
---	-----

This specification states the requirements for the design, manufacture and type testing of protection and control devices.

NR/L2/ELP/27411	Product Specification for Polymeric Insulators for Top-	Compliance	Replaces
	Contact Conductor Rails Issue 1; Mar 12	03/06/12	New at Issue 83

This specification defines technical and performance requirements for polymeric insulators for support of conductor rails for third and fourth rail electrified lines on Network Rail infrastructure.

# NR/L2/ELP/27428 Product Specification for National Procurement of OLE Compliance Replaces Components Issue 1; Dec 16 04/03/17 New at Issue 102

This Product Specification has been prepared to supplement the provisions of the relevant European, British & International Standards; and codes of practice for the purchase, quality control and inspection of OLE components for use on 25kV AC Electrified Lines..

NR/L2/ELP/27428/	Module	Issue	Issue Date
01	Fixings for Railway Electrification Equipment	1	Dec 2016
02	25kV A.C. Discrete Sectioning Devices for Railway Electrification Equipment	1	Dec 2016
03	25kV A.C. Tensioning Devices for Railway Electrification Equipment	1	Dec 2016
04	25kV A.C. Insulators for Railway Electrification Equipment	1	Dec 2016
05	25kV A.C. Clips and Clamps for Railway Electrification Equipment	1	Dec 2016
06	25kV A.C. Overhead Contact Line Droppers for Railway Electrification Equipment	1	Dec 2016
07	25kV A.C. Overhead Contact Line Cantilever Assemblies for Railway Electrification Equipment	1	Dec 2016

NR/L2/ELP/27500	Production of Comprehensive Track Diagrams and	Compliance	Replaces
	Operations Diagrams Issue 2; Dec 17	03/03/18	NR/L2/ELP/27500 Iss 1; Mar 10

This standard sets out the detailed requirements necessary for all Comprehensive Track Diagrams (CTDs) and Operations Diagrams .produced by or on behalf of Network Rail to maintain a consistent standard in terms of content, format and overall appearance.

NR/L2/ELP/27550	Traction Power Isolation Documentation Issue 3; Dec 19	Compliance	Replaces
		07/03/20	NR/L2/ELP/27550 lss 2: Jun 19

This standard sets out the detailed requirements necessary for all Traction Power Isolation documentation produced by or on behalf of Network Rail to maintain a consistent standard in terms of content, format and overall appearance.

NR/L2/ELP/27550/	Module	Issue	Issue Date
01	Production and Control of Isolation Diagrams and Instructions (Includes PowerPoint Briefing)	2*	Jun 2019
1A	Layout and Technical Content of Isolation Diagrams and Instructions (Includes PowerPoint Briefing)	2*	Dec 2019

	Compliance 06/06/20	Replaces New at Issue 116
--	------------------------	------------------------------

The Traction Power Centralised Management System (TPCMS) provides the user interface and the data concentrator for the Network Rail SCADA network. This standard addresses the process required for managing changes on the electrification network that require an update to TPCMS.

NR/L2/ELP/27715	Overhead Contact System Design Specification	Compliance	Replaces
	Issue 3; Sep 18	01/09/18	NR/L2/ELP/27715 lss 2; Mar 18

The purpose of this standard is to specify the Network Rail requirements to achieve safety, economy and performance when developing Overhead Contact System design for an electrified railway

NR/L2/ELP/27715/	Module	Issue	Issue Date
01	Fundamental Design Requirements	1	Mar 2018
02	Allocation Design Principles	1	Mar 2018
03	Design of Auto Transformer Feeder and Ancillary Conductors	1	Mar 2018
04	Electrical and Mechanical Clearances and Separation	3	Sep 2018
05	Engineering Deliverables	1	Mar 2018
06	Governance of Overhead Contact System Design Ranges	1	Mar 2018

NR/L2/ELP/27730	Specification for 750V dc Switchgear Issue 2; Mar 18	<b>Compliance</b> 03/03/18	<b>Replaces</b> NR/L2/ELP/27730 Iss 1, Jun 17
<b>T</b> I (11)		750371 311	6 H - 1 - H - H - H - H - H - H - H - H -

The purpose of this document is to define the specific requirements for Network Rail's 750 V d.c. switchgear, following as closely as possible those identified within the applicable British Standard BS EN 50123 parts 1 - 4, 6, 7 Railway applications – Fixed installations – D.C. Switchgear.

NR/L2/ELP/27800	Specification for 25 kV a.c. Earthing Pantographs and	Compliance	Replaces
	Interface with Vehicle (On Track Plant or Road Rail Vehicles)	06/12/20	New at Issue 118
	Issue 1; Dec 20		

This standard defines the requirement for the production, design and testing of an earthing pantograph fitted to rail mounted plant or machinery. The earthing pantograph mitigates the risk of electric shock by providing an earth on the 25 kV a.c. overhead contact system as part of an implementation of an isolation in line with Network Rail's electrical safety principles and isolation processes.

NR/L2/ELP/27801	Portable 25 kV Earths and Earth Continuity Jumpers Issue 1; Mar 20	Compliance 06/06/20	<b>Replaces</b> New at Issue 115	

The purpose of this standard is to define the functionality and performance requirements for 25 kV portable earthing equipment such that, when devices are maintained, stored and operated correctly, the risk of staff being subjected to an electric shock is mitigated should an electrical isolation be inadvertently re-energised or become charged.

NR/L2/ELP/40045	Electric Point Heating Issue 6; Aug 08	Compliance	Replaces
		26/08/08	NR/SP/ELP/40045 lss 5; Dec 05

This Specification states the minimum requirements for the components and systems comprising the electric point heating installations for use on Network Rail infrastructure (Contains NR/BS/LI/106)

NR/L2/ELP/40068	Principal Supply Point (DNO + DG) Specification	Compliance	Replaces
	Issue 1; Aug 07	06/10/07	

This specification describes the requirements for a 'DNO and DG' (Distribution Network Operator and Diesel Generator set) based principal supply points.

NR/L2/ELP/40069	Specification for Railway Pumping Installations	Compliance	Replaces
	Issue 1; Aug 07	06/10/07	

This Network Rail standard specifies the fundamental requirements for all railway pumping installations on Network Rail Infrastructure.

NR/L2/ELP/CTM015	Competence & Training in DC Conductor Rail Engineering	Compliance	Replaces
	Issue 2; Jun 19	05/06/21	NR/SP/CTM/015 iss 1; Dec 06

This specification sets out the minimum requirements for the assessment of personnel who undertake DC Conductor Rail maintenance and/or isolation work on Network Rail controlled infrastructure. It defines processes that shall be implemented and the standards that shall be achieved to ensure that personnel who undertake d.c. conductor rail maintenance and/or isolation work are competent to perform the work. Includes PowerPoint attachment

NR/L2/ELP/CTM015/	Module	Issue	Issue Date
001	DCCR 1: Undertake Installation of Conductor Rail Equipment.	2	Jun 2019
002	DCCR 2: Install or Replace DC Conductor Rail and Associated Components in Accordance with Design Drawings and Specifications	2	Jun 2019
003	DCCR 3: Install or Undertake Corrective Maintenance on Traction Cable & Bonding Systems	2	Jun 2019
004	DCCR 4: Inspect the DC Conductor Rail Equipment	2	Jun 2019
005	DCCR 5: Inspect Negative Bonding Systems	2	Jun 2019
006	DCCR 6: The Effective Progression of DC Conductor Rail Maintenance or Renewal Activities	2	Jun 2019
007	DCCR 7: Maintenance of Conductor Rail Equipment in DC Depots	2	Jun 2019
008	DCCR 8: Manually Switch the Electrical Supply to DC Conductor Rail Equipment to Meet Defined Requirements	2	Jun 2019
009	DCCR 9: Test and Strap DC Conductor Rail Equipment to Meet Defined Isolation Requirements	2	Jun 2019
010	DCCR 10: Contribute to Minimising Risk When Working On or Near Live DC Conductor Rail or Electrical Power Supply Equipment	2	Jun 2019
011	DCCR 11: Manage the Isolation and Earthing / Short Circuiting of Equipment	2	Jun 2019

	Level 3		
NR/L3/ELP/00110	Maintenance of Electrification, Plant, Signalling and Telecommunications Equipment, Incorporating Asbestos Materials or Components Issue 2; Jun 08	Compliance 26/08/08	<b>Replaces</b> RT/E/WI/00110 Iss E1; May 04

This Work Instruction supplements existing maintenance instructions with asbestos related requirements for electrification, plant, signalling and telecommunications equipment incorporating asbestos materials or components to ensure compliance with current legislation.

NR/L3/ELP/3091	DC Conductor Rail Electrified Lines Working Instructions	Compliance	Replaces
	Issue 5; Sep 19	07/12/19	NR/L3/ELP/3091 lss 4; Sep 18

This Level 3 standard comprises of a suite of main modules and supporting modules. These modules provide a consistent approach to working on the operational railway with d.c. conductor rail electrification, in relation to the dangers arising from working on, or near to exposed live parts. This standard sets out the requirements associated

NR/L3/ELP/3091/	Module	Issue	Issue Date
01	General Requirements	1	Sep 2019
02	Assessing Electrical Risks When Working on or about the Operational Railway with Conductor Rail Electrification	1	Sep 2019
03	Planning of Conductor Rail Isolations	1	Sep 2019
04	Disconnection, Securing, Testing and Short Circuiting Conductor Rail Isolations	1	Sep 2019

NR/L3/ELP/3091/	Module	Issue	Issue Date
06	Electrical Safety Documentation	1	Sep 2019
07	Altering the Extent of a Conductor Rail Isolation	1	Sep 2019
08	Restoring the Conductor Rail Equipment	1	Sep 2019
09	Emergency Switch Off and Rescue of Persons	1	Sep 2019
10	Temporary Isolations	1	Sep 2019
11	Machine Switch Out	1	Sep 2019
Supporting Modules			
A	List of Isolation Documents and Forms	1	Sep 2019
С	Local Isolation Instructions	1	Sep 2019
D	Short Circuiting Conductor Rail Equipment	1	Sep 2019
E	Traction System Return and Bonding	1	Sep 2019
F	Contact Details for Electrical Control Operators	1	Sep 2019
G	Introduction to DC Conductor Rail Systems	1	Sep 2019
Н	Working on DC Track Feeder Cables and Equipment connected between the Track Circuit Breaker and the Conductor Rail	1	Sep 2019

NR/L3/ELP/21067	Instructions for Making out Issuing and Cancelling High	Compliance	Replaces
	Voltage Permits to Work, Sanctions for Test and Circuit State	03/12/11	NR/L3/ELP/21067 Iss 4; Jun 11
	Certificates Issue 5; Dec 11		

This Level 3 Standard gives instructions for the making out, issuing and cancelling of Permits-to-Work, Sanctions-for-Test and Circuit State Certificates for work on high voltage equipment as detailed in Section 2. It forms part of a set of Network Rail Standards which govern safe working on or near all its electrical equipment, distribution systems and traction supply systems. (Contains NR/BS/LI/461) Includes Excel Content

NR/L3/ELP/22001	Procedure and Competence Requirements for Persons	Compliance	Replaces
	Undertaking Works in the Vicinity of High Voltage Cables	26/08/08	
	Issue 1; Aug 08		

This standard is to confirm works undertaken in the vicinity of High Voltage cables are conducted in a manner which minimises risk to persons, cables and the environment.

NR/L3/ELP/25000	Electrical Safety Measures for Working on the Operational	Compliance	Replaces
	Railway with Overhead Electrification (Trial Areas Only)	02/03/20	New at Issue 113
	Issue 1: Sep 19		

This modular standard provides a consistent approach to working on the operational railway with overhead electrification, in relation to the dangers arising from working on, or near to, exposed Live parts. *Includes PowerPoint attachment* 

NR/L3/ELP/25000/	Module	Issue	Issue Date
MOD01	General Requirements	1	Sep 2019
MOD02	Assessing Electrical Risk When Working On the Operational Railway with Overhead Electrification	1	Sep 2019
MOD03	Planning of Earthed Isolations	1	Sep 2019
MOD04	Disconnection, Securing, Testing and Earthing of Overhead Line Equipment	1	Sep 2019
MOD05	Site Control Measures to Establish the Electrical Safe System of Work	1	Sep 2019
MOD06	Electrical Safety Documentation	1	Sep 2019
MOD07	Altering the Extent of an Existing Earthed Isolation	1	Sep 2019
MOD08	Restoring the Overhead Line Equipment	1	Sep 2019
MOD09	Emergency Switch-Off and Arranging an Earthed Isolation at Short Notice	1	Sep 2019
Supporting Modules		¥	
MODA	List of Electrical Safety Documents and Forms	1	Sep 2019
MODB	Outage Planning Process	1	Sep 2019
MODC	Local Earthed Isolations	1	Sep 2019
MODD	Earthing of the Overhead Line Equipment	1	Sep 2019
MODE	Traction Return System and Bonding	1	Sep 2019
MODF	Contact Details for Electrical Control Operators	1	Sep 2019
MODG	Introduction to Overhead Line Equipment	1	Sep 2019

#### NR/L3/ELP/27051 Working Instructions for DC Electrified Lines in the Liverpool Area - Manual Issue 6; Sep 19 Compliance 03/01/20 Replaces NR/L3/ELP/27051 Iss 5; Dec 17

The purpose of this standard is to set:

- electrical safety requirements for persons working on or near to 3rd rail DC. electrified lines in the Liverpool area that will enable them carry out their duties without risk of danger from the conductor rail to themselves or other persons and

- railway operating and safety requirements that apply specifically to the underground railway in the Liverpool area and

- requirements for working of trains on the 3rd rail DC electrified lines and associated depots and sidings in the Liverpool area

Includes PowerPoint attachment

NR/L3/ELP/27051/	Module	Issue	Issue Date
01	General Instructions for Working On or Near Conductor Rail Equipment	2	Sep 2019
02	Isolation and Emergency Switch Off of Conductor Rails	2	Sep 2019
03	Working of Trains	2	Sep 2019
04	Additional Instructions in Respect of Mersey, Link and Loop Sections	2	Sep 2019
05	Fire and Dangerous Substances, Liquids etc.	2	Sep 2019

NR/L3/ELP/27052 Working Instructions for DC Electrified Lines on the Northern Compliance 06/06/20

Replaces NR/WI/ELP/27052 Iss 4; Jun 07

This document contains the working instructions for the dc electrified lines on the Northern City line.

NR/L3/ELP/27052/	Module	Issue	Issue Date
01	Description of Electrification System	1	Mar 2020
02	General Instructions for Working On or Near Conductor Rail Equipment	1	Mar 2020
03	Isolation of Conductor Rails	1	Mar 2020
04	Working of Trains	1	Mar 2020
05	Engineering Work and Obstruction of the Line Within the Tunnel	1	Mar 2020
06	Shut Down Arrangements	1	Mar 2020
07	Station Emergency Evacuation Instructions	1	Mar 2020

NR/L3/ELP/27077	Single to Three Phase Converter Installations Issue 3; Aug 08	Compliance 26/08/08	Replaces NR/WI/ELP/27077 Iss 2; Feb 06
		20,00,00	

This document describes the periodic maintenance requirements for all Single to Three Phase Converter installations associated with Signalling Supplies.

NR/L3/ELP/27115	Arrangements for Isolation of the Conductor Rail for Pre-	Compliance	Replaces
	planned Possessions of the Line Issue 4: Sep 18	01/12/18	NR/L3/ELP/27115 Iss 3: Aug 08

These instructions specify the actions and documentation required for staff undertaking isolation in connection with possessions. These instructions supplement the requirements of the DC Electrified Lines Instructions, NR/L3/ELP/3091.

NR/L3/ELP/27122	Loss of High Voltage Supply to, or the Tripping of, a High	Compliance	Replaces
	Voltage Circuit Breaker for no Known Reason in a Substation	26/08/08	NR/WI/ELP/27122 Iss 2; Apr 06
	Building Containing Metal Clad Switchgear With Bitumastic		
	Compound Filled Busbar Chambers Issue 3; Jun 08		

This instruction applies to switchgear operating at 11kV and above. If the High Voltage (HV) supply is lost or a HV circuit breaker operates for no known reason in a building equipped with metal clad switchgear with bitumastic compound filled busbar chambers and staff are present at that location, the following instructions shall be carried out. A list of substations where this instruction is applicable shall be produced within each territory and made available in the appropriate electrical control room instructions.

NR/L3/ELP/27134 Reporting of Electric Track Equipment Defects Issue 3; Aug 08	Compliance	Replaces NR/WI/ELP/27134 Iss 2; Feb 06
---	------------	---

This work instruction details the procedures to be adopted for reporting defects found during inspections of electric track equipment.

NR/L3/ELP/27135	Recording Method for DC Safe Setting Calculations	Compliance	Replaces
	Issue 3; Jun 08	26/08/08	NR/WI/ELP/27135 Iss 2; Apr 06

This work instruction defines the responsibilities of the Area Electrification and Plant (E&P) Engineer for maintaining the up to date records of all previously calculated d.c. section "safe" settings and carrying out all future d.c. section "safe" setting calculations.

NR/L3/ELP/27140	Application of Short Circuits for Conductor Rail Isolations	Compliance	Replaces
	Issue 4; Mar 19	02/03/19	NR/L3/ELP/27140 Iss 3; Sep 18

This Work Instruction specifies the actions necessary for the application of and removal of short circuits required for the protection of conductor rail isolations as required by:-

the D.C. Electrified Lines Instructions (NR/L3/ELP/3091)

• the Liverpool Area DC Lines Operating Instructions (NR/L3/ELP/27051)

NR/L3/ELP/27218	Preparation or Modification of Comprehensive Track Diagrams	Compliance	Replaces
	Issue 3; Aug 08	26/08/08	NR/SP/ELP/27218 lss 2; Apr 06

This standard is to provide a basis for the preparation or modification of comprehensive track diagrams. It shall apply to all comprehensive track diagrams issued as from the date of this document. Each diagram completed to this standard shall be endorsed, "Drawn to NR/SP/ELP/27218". Any diagrams without this endorsement may contain dual standards for an interim period.

NR/L3/ELP/27232	Work Instruction for Defect Reporting Issue 2; Aug 08	Compliance	Replaces
		26/08/08	NR/WI/ELP/27232 lss 1; Dec 05

This instruction details the procedure to be adopted for written reporting of defects found on:

a) Substation plant, remote control and protection equipment using the standard defect report form TPS/P/155/1; and,

b) HV and pilot/supervisory cables and associated equipment using a standard tick box report form TPS/P/154/1.

05/06/21 NR/L3/ELP/27237 Iss 21; Dec 20	NR/L3/ELP/27237 Overhead Line Work Instructions Issue 22; Mar 21 Compliance 05/06/21 NR/L3/ELP/27237 Iss 21; Dec 20
---	---

The OLE work instructions are provided to establish the approved methods for overhead line work.

NR/L3/ELP/27240	Distribution Work Instructions Issue 11; Dec 20	Compliance 06/03/21	<b>Replaces</b> NR/L3/ELP/27240 Iss 10; Sep 20

This document contains Distribution Work Instructions for use by competent persons to carry out maintenance and fault rectification activities.

NR/L3/ELP/27240/	Title	Issue	Issue Date
NR/DIST INDEX	Distribution Equipment Work Instructions Index	11	Dec 2020
NR/DIST PERIODICITY	Distribution Equipment Maintenance Periodicity Matrix	6	Dec 2020
NR/DIST ABBREV.	Distribution Equipment Work Instruction Abbreviations	5	Dec 2020
Inspection and Maintena	ance of 25 kV Buildings		
NR/DIST C01	Inspection and Maintenance of 25 kV a.c. Switching Stations	5	Dec 2020
NR/DIST C01a	Inspection and Maintenance of WI GIS 25 kV a.c. Feeder Station and Track Sectioning Cabin Metal Buildings	3	Mar 2017
NR/DIST C01b	Documentation, Notices and Signage at Traction and HV Non-Traction Distribution Locations	4	Dec 2020
NR/DIST C01d	Inspection and Maintenance of GEC Alsthom Type Harmonic Filter Equipment	3	Mar 2017
NR/DIST C01e	Inspection of 25kV Rafts & Raft Compounds	2	Mar 2017
Inspection and Mainten	ance of HV Cables and Cable Routes		
NR/DIST C02	Maintenance of HV Feeder Cables and Cable Routes (Forming the Traction Distribution System)	5	Sep 2020
Inspection and Mainten	ance of 25 KV a.c. Switchgear		
NR/DIST C03a	Maintenance of K11 25 kV a.c. Switchgear on A.C. Electrified Lines	3	Mar 2017
NR/DIST C03b	Maintenance of GEC Type OX36 Vacuum Switchgear (Structure Mounted Outdoor Switchgear)	3	Mar 2017
NR/DIST C03b(a)	Maintenance of 25kV GEC Type OX SF6 Insulated Vacuum Switchgear Incorporating Sequential Isolators and Associated Equipment	3	Mar 2017
NR/DIST C03c	Maintenance of ABB SACE ESA FLOUR SFE25 Structure Mounted Outdoor Switchgear	3	Mar 2017
NR/DIST C03d	Maintenance of VCB Switchgear	5	Mar 2019
NR/DIST C03f	Maintenance of ABB FSKII Vacuum Switchgear (Structure Mounted Outdoor Switchgear)	1	Mar 2017
NR/DIST C03i	Maintenance of ABB ZX1.5R Switchgear	1	Mar 2016
NR/DIST C03j	Maintenance of Siemens ASG 25 Switchgear.	1	Mar 2017
NR/DIST C03k	Maintenance of Siemens 8DA11 and 8DA12 Switchgear	1	Mar 2019
NR/DIST C03o	Maintenance of Hawker Siddeley VMAG25 Switchgear	2	Mar 2019
NR/DIST C03p	Maintenance of Areva CBR25 Structure Mounted Outdoor Switchgear	1	Jun 2017
NR/DIST C03r	Routine Maintenance of Hawkgas 25 SMOS (Structure Mounted Outdoor Switchgear)	2	Dec 2020
NR/DIST C03s	Routine Maintenance of Areva 25kV WI SF6 Switchgear	1	Jun 2017
NR/DIST C03t	Routine Maintenance of Balfour Beatty TAC1 25kV AIS Switchgear	1	Jun 2017

NR/L3/ELP/27240/	Title	Issue	Issue Date	
NR/DIST C04a	Maintenance of Free Breathing and Sealed Booster Transformers	3	Mar 2017	
NR/DIST C04b	C04b Maintenance of Oil Filled Transformers Except Boosters		Mar 2017	
NR/DIST C04b(a)	R/DIST C04b(a) Routine Maintenance of Oil Filled Transformers in ex AMEC Areas			
NR/DIST C04c	Instructions for Testing and Maintenance of Transformer and Switchgear Insulating Oil	4	Jun 2017	
NR/DIST C04d	Routine Testing of Buchholz Relays	2	Mar 2017	
NR/DIST C04e	Routine Maintenance of Auxiliary Transformers	3	Dec 2020	
NR/DIST C04f	Inspection and maintenance of 25kV Isolating Transformer Return Current Isolating Switches	3	Mar 2017	
Inspection and Mainten	ance of Battery Equipment	1	1	
NR/DIST C05a	Routine Maintenance of Batteries – Sealed and Top Up Type – and Associated Battery Charging Equipment	5	Dec 2020	
NR/DIST C05d	Measurement of Battery Voltage and Impedance, using the BIDDLE C – BITE Battery Condition Tester	3	Mar 2017	
NR/DIST C05h	Precautions to be Taken Before Disconnection of Substation Battery from Charger: Pre-War Construction Country Substations	2	Mar 2017	
Inspection and Mainten	nance of LVAC Distribution Boards			
NR/DIST C06	Maintenance of LV AC Distribution Boards	4	Dec 2020	
		4	000 2020	
•	Ance of Voltage Regulators	2	Max 0047	
NR/DIST C07a	Maintenance of Voltage Regulators And Regulating Transformers	3	Mar 2017	
	ance of SCADA Equipment			
NR/DIST C08a	Inspection and Maintenance of Transmitton and Foxboro SCADA Equipment	3	Mar 2017	
•	ance of Double Pole Disconnectors / Motorised Switches			
NR/DIST C09a	Inspection and Maintenance of South Wales Switchgear Type Rd100 Double Pole Disconnectors	3	Mar 2017	
NR/DIST C09b	Maintenance of Switchgear and Equipment (Bowthorpe) British Type S3M motorised switches	3	Mar 2017	
NR/DIST C09c	Maintenance of Morris Line Equipment Motorised Switches	3	Mar 2017	
Inspection and Mainten	ance of 25 KV Protection Relay Equipment			
NR/DIST C10a	Routine Inspection and Secondary Injection Testing of LFZP141 OPTIMHO Relay using the ORTS 50 test set when Installed with K11 Switchgear	3	Mar 2017	
NR/DIST C10b	Routine Inspection and Secondary Injection Testing of YTG14 Relay using the ORTS 50 Test Set	3	Mar 2017	
NR/DIST C10c	Routine Inspection and Secondary Injection Testing of YTG 14 Relay using ORTS 50 Test Set (West Coast Extension only)	3	Mar 2017	
NR/DIST C10c(a)	Routine Inspection and Secondary Injection Testing of YTG 14 Relay on VCBs using ZFB Test Set	3	Mar 2017	
NR/DIST C10d	Routine Inspection and Secondary Injection Testing of TFH Overload Relay	3	Mar 2017	
NR/DIST C10d(a)	Routine Inspection and Secondary Injection Testing of TFH Overload Relay on OCBs	3	Mar 2017	
NR/DIST C10e	Routine Inspection and Secondary Injection Testing of SA2 Thermal Relay (K11 25 kV only)	3	Mar 2017	
NR/DIST C10f(a)	Routine Inspection and Secondary Injection Testing of SA2 Thermal Relay using ORTS 50 Test Set	3	Mar 2017	
NR/DIST C10f(b)	Routine Inspection and Secondary Injection Testing of SA2 Thermal Relay using ORTS 100 Test Set	3	Mar 2017	
NR/DIST C10g(a)	Routine Inspection and Secondary Injection Testing of CAG19 Relay using ORTS 50 Test Set	3	Mar 2017	
NR/DIST C10g(c)	Routine Inspection and Secondary Injection Testing of CAG19 Instantaneous Overcurrent and Earth Fault Relays on VCBs using ZFB Test Set	3	Mar 2017	
NR/DIST C10h	Routine Inspection and Secondary Injection Testing of FGL Instantaneous Attracted Armature Relay	3	Mar 2017	
NR/DIST C10h(a)	Routine Inspection And Secondary Injection Testing of FGL Instantaneous Attracted Armature Relay on OCBs	3	Mar 2017	
NR/DIST C10j	Routine Inspection and Secondary Injection Testing of DZA and ZFE Protection Relay	3	Mar 2017	
NR/DIST C10j(a)	Method of Applying Zone Reach and Timer Settings to DZA and AKE Protection Relays using BR DZ Test Set	3	Mar 2017	
NR/DIST C10j(b)	Method of Applying Zone Reach and Timer Settings to DZA and AKE Protection Relays on OCBs	3	Mar 2017	
NR/DIST C10k	Routine Inspection and Secondary Injection Testing of K11 Switchgear LFZP 141 OPTIMHO Relay using the ORTS 100 Test Set	3	Mar 2017	
NR/DIST C10I	R/DIST C10I Routine Inspection and Secondary Injection Testing of PBO Overcurrent Relays at Cargo Sub-station Carlisle		Mar 2017	
using the ORTS 100 Test Set           NR/DIST C10m(a)         Routine Inspection and Secondary Injection Testing of LFZP 141 Optimho Relay using ORTS 50 Test Set (For K11 Locations Refer to NR/DIST C10a)		3	Mar 2017	
NR/DIST C10m(b)	Routine Inspection and Secondary Injection Testing of LFZP 141 Optimho Relay using ORTS 100 Test Set (WCML WI GIS Locations Refer to NR/DIST C10n)	3	Mar 2017	

NR/L3/ELP/27240/	Title	Issue	Issue Date
NR/DIST C10n	Routine Inspection and Secondary Injection Testing of LFZP 141 Optimho Relay at WI GIS Switchgear Sites using ORTS 100 Test Set	3	Mar 2017
NR/DIST C10p	Maintenance of Micom P521 Protection Relay	1	Mar 2019
NR/DIST C10q	Maintenance of Micom P438 Protection Relay	1	Mar 2019
NR/DIST C10r	Maintenance of Micom P921 Protection Relay	1	Mar 2019
NR/DIST C11	Routine Inspection and secondary Injection Testing of CDG and HO4 Protection Relays	3	Mar 2017
NR/DIST C12	Secondary Injection Testing of PBO2 Relays using the ORTS 100 Test Set	3	Mar 2017
NR/DIST C13	Maintenance of Micom P120 Protection Relay	1	Mar 2019
NR/DIST C14	Maintenance of Micom P142 Protection Relay	4	Mar 2019
solation and Earthing	of 25 kV Switchgear		
NR/DIST C16a	Isolation and Earthing of 25 kV WI SF6 Switchgear	3	Mar 2017
NR/DIST C16b	The Isolation and Earthing of 25kV a.c. Switchgear Manufactured by Messrs Switchgear and Cowans Type K11 and Cable Connections Thereto	3	Mar 2017
NR/DIST C16c	Isolation and Earthing of 25 kV Switching Stations Incorporating Vacuum Circuit Breakers	4	Mar 2019
NR/DIST C16d	Isolation and Earthing of 25 kV Feeder Stations with Harmonic Filters and Vacuum Circuit Breakers	5	Dec 2020
NR/DIST C16e	Isolating and Earthing Structure Mounted Outdoor Switchgear (SMOS) locations (where working instructions for 25 kV electrified lines NR/SP/ELP/29987 apply)	3	Mar 2017
NR/DIST C16f	Isolation and Earthing of SMOS Location not Adjacent to Overhead Line Equipment, using NR/SP/ELP/21067	3	Mar 2017
NR/DIST C16g	Isolation and Earthing for Feeder Switch Maintenance for A.C. Electrified Lines	3	Mar 2017
NR/DIST C16h	Isolation and Earthing at Hackney Downs No 2 Track Sectioning Cabin	4	Mar 2019
NR/DIST C16i	Isolation and Earthing at Incline Track Sectioning Cabin	4	Mar 2019
NR/DIST C16j	Isolation and Earthing at York Way Track Sectioning Cabin	4	Mar 2019
JR/DIST C16k	Isolation and Earthing of Isolation Transformers at Dollands Moor	3	Mar 2017
NR/DIST C16I			Mar 2017
NR/DIST C16m	Isolation and Earthing at Old Oak Common Feeder Station No 1 Including Cables to North Pole Depot and Interconnector Cables to Old Oak Common Feeder Station No 2 and Acton Lane and their Isolators		Mar 2017
NR/DIST C16n	Isolation and Earthing at DraytonPark A & B Track Sectioning Cabin		Mar 2019
NR/DIST C16p	Isolation and Earthing of 25 kV Siemens 8DA GIS Switchgear	1	Mar 2019
NR/DIST C16q	Isolation and Earthing of 25 kV ABB ZX1.5R GIS Switchgear	1	Mar 2017
NR/DIST C16r	Isolation & Earthing of Siemens ASG25 Air Insulated Vacuum Switchgear	1	Mar 2019
NR/DIST C16s	Isolation and Earthing of Balfour Beatty TAC1 25kV AIS Switchgear at Paisley TSC	1	Jun 2017
NR/DIST C16t	Isolation and Earthing of Autotransformer Feeder Cables installed as part of the Autotransformer System between Welwyn B ATFS and Hitchin SATS	2	Sep 2020
solation and Earthing	of HV equipment		
NR/DIST C17a	Northern City line: Isolation of 11 kV Switchgear, HV Cables and Associated Equipment	3	Mar 2017
NR/DIST C17b	Electrification: use of ASEA Raft Isolation and Earthing Instructions	2	Mar 2017
Condition Assessment	s	•	
NR/DIST C19a	Condition Assessment for 25 kV Distribution Assets	2	Mar 2017
NR/DIST C19b	Condition Assessment for HV & DC Distribution Assets	2	Mar 2017
nspection and Mainter	hance of DC Traction Buildings and Raft Equipment		1
NR/DIST C20a	Routine Inspection and Maintenance of Substations and Associated Buildings on DC Electrified Lines	4	Dec 2020
NR/DIST C20d	Routine Examination of Outdoor Raft Reinforced Concrete Structures	2	Mar 2017
NR/DIST C20d(a)	Routine Maintenance of Outdoor Raft Equipment	2	Mar 2017
	nance of HV Feeders (including oil filled)	1	
NR/DIST C21a	Routine Maintenance and Testing Instructions for the Type 78 Low Oil Pressure Indicator Panel	2	Mar 2017
Festing Procedures		1	
NR/DIST C22a	Pressure Testing Procedure	2	Mar 2017
NR/DIST C22b	Instruction for Vacuum Interrupter Pressure Test for Equipment used on 11kv VCB'S (GEC Type VMX, MXS, Brush Type FV and W&B Type CV)	2	Mar 2017
Inspection and Mainter	nance of HV 3 Phase Switchgear	1	1

NR/L3/ELP/27240/	Title	Issue	Issue Date
NR/DIST C22c(a)	Routine Inspection of the Top Cap Assembly on JB424 OCB Bushings	2	Mar 2017
NR/DIST C22d	Routine Maintenance of 33kV, 750MVA Metalclad Switchgear GEC Type KC         2		Mar 2017
NR/DIST C22e	Routine Maintenance of 33kV Switchgear – Switchgear & Cowan Type K4	2	Mar 2017
NR/DIST C22f	Routine Maintenance of 33kV SF6 Switchgear – South Wales Switchgear Type HAWKGAS 36	2	Mar 2017
NR/DIST C22g	Routine Maintenance of 11kV Switchgear – Whipp & Bourne Type CV	2	Mar 2017
NR/DIST C22h	Routine Maintenance of 11kV Switchgear – GEC Type KA	2	Mar 2017
NR/DIST C22k	Routine Maintenance of 11kV Switchgear Long and Crawford Ltd Type WPD-2 Mark I	2	Mar 2017
NR/DIST C22m	Routine Maintenance of 11kV Oil Circuit Breaker South Wales Switchgear Type C4X	2	Mar 2017
NR/DIST C22n	Instruction for the Routine Maintenance of a Calor EMAG 33kV SF6 – Insulated Vacuum Interrupter Circuit Breaker Type ZV2.	2	Mar 2017
NR/DIST C22p	Routine Maintenance of ABB. 11kV AND 22kV SF6 Circuit Breakers Type "SAFESIX" and Associated Equipment within the Circuit Breaker Cubicle	2	Mar 2017
NR/DIST C22s	Routine Maintenance of Weatherproof Metal Enclosed SF6 Ring Main Unit Ringmaster 2, Yorkshire Switchgear Ltd.	2	Mar 2017
NR/DIST C22t	Routine Maintenance of 33 kV Switchgear – Reyrolle Type L800T	2	Mar 2017
NR/DIST C22u	Routine Inspection, Examination and Overhaul of GEC Type VMX Switchgear	2	Mar 2017
NR/DIST C22v	Routine Maintenance of ABB ZX0 11 kV Gas Insulated Switchgear	1	Mar 2017
NR/DIST C22w	Maintenance of Schneider VISAX 12 kV and 24 kV Switchgear	1	Mar 2019
NR/DIST C22x	Routine Maintenance of ABB ZX1.1 and ZX1.2 Gas Insulated Switchgear	1	Mar 2017
NR/DIST C22y	Routine Maintenance of Areva WSA 33 kV Gas Insulated Switchgear	1	Mar 2017
NR/DIST C22z	Maintenance of Eclipse 12 kV Metalclad Vacuum Switchgear	1	Mar 2019
	Relay Equipment (DC Electrification)	1	
NR/DIST C23a	Routine Testing of Reyrolle Solkor 'A' Feeder Protection Relay	2	Mar 2017
NR/DIST C23b	Routine Testing of Reyrolle Solkor 'B' Feeder Protection Relay	2	Mar 2017
NR/DIST C23c		2	Mar 2017
	Routine testing of GEC MIDOS Type MVAJ13 Tripping and Control Relay		
NR/DIST C23d	Routine Testing of GEC MIDOS Type MBC1 Translay 'S' Differential Feeder Protection Relays with GEC MIDOS         2           Type MRTP01 Pilot Supervision Relays and Type MRTP02 Injection Filters.         2		Mar 2017
NR/DIST C23e	Instruction for Routine Inspection and Secondary Injection Testing of F.G.L. – Instantaneous Attracted Armature Relay	2	Mar 2017
NR/DIST C23f	Routine Testing of GEC MIDOS Type MCGG41 Protection Relay	2	Mar 2017
NR/DIST C23g	Routine Testing of GEC MIDOS Type MCGG11 Protection Relay	2	Mar 2017
Routine Maintenance	of Rectifier Equipment		
NR/DIST C24a	Traction Power Supply Silicon Rectifiers.	2	Mar 2017
NR/DIST C24b	Traction Rectifier Diode Test Procedure	2	Mar 2017
Routine Maintenance	and Testing of DC Switchgear		
NR/DIST C25a	Routine Maintenance of DC High Speed Circuit Breaker – GEC Type 831 Forms A & E	2	Mar 2017
NR/DIST C25b	Routine Maintenance of DC High Speed Circuit Breaker BTH/AEI Type RJR 721 Form A1, A2, A3 and E.	2	Mar 2017
NR/DIST C25c	Routine Maintenance DC, High Speed Circuit Breaker Bertram Thomas, Type HSE.	2	Mar 2017
NR/DIST C25d	Routine Maintenance of DC HSCB Whipp & Bourne Type MM74	2	Mar 2017
NR/DIST C25e	Instruction for Changing the Main Pull Off Springs on a Whipp & Bourne MM 74 High Speed DC Circuit Breaker	2	Mar 2017
NR/DIST C25f	Routine Maintenance of D.C. High Speed Circuit Breaker – GEC Types - RJR 530 Form H, J, K, and L,: RJR 721 Form K and M, : RJR 561 Form C	3	Dec 2020
NR/DIST C25g	Routine Maintenance of GEC RJR 526C D.C. Rectifier High Speed Circuit Breaker	2	Mar 2017
NR/DIST C25h	Routine Maintenance of DC High Speed Circuit Breaker Secheron UR36 ED 71S & UR40 ED 71S	2	Mar 2017
NR/DIST C25k	Procedure for Replacement and Setting of Kinetrol Dampers Fitted to RJR High Speed Circuit Breakers.	2	Mar 2017
NR/DIST C25m	RJR HSCB's: - Drop Out Current Adjustment when Changing a Holding Coil.	2	Mar 2017
NR/DIST C25n	Routine Maintenance of Whipp & Bourne Wall Mounted 200 amp (Shed) Circuit Breaker (Merseyrail)	2	Mar 2017
NR/DIST C25p	Routine Maintenance of GEC Wall Mounted (Shed) Circuit Breaker	2	Mar 2017
NR/DIST C25p	Routine Maintenance of DC High Speed Circuit Breakers Bertram Thomas Type HSE Installed at West End	2	Mar 2017
NR/DIST C25r	Routine Maintenance of DC High Speed Circuit Breakers Bertram Thomas Type HSE Installed at West End           Lane and Bushley Substations           Routine Maintenance of 750V DC Tecnivel Contactor Panels and Associated Equipment Installed in Traction and	2	Mar 2017 Mar 2017
	Rolling Stock Depots		
NR/DIST C25t	Routine Maintenance of 750V DC Disconnect Switches	2	Mar 2017

NR/L3/ELP/27240/	Title	Issue	Issue Date
NR/DIST C25u	Routine Maintenance of Controlled Track Isolators.	2	Mar 2017
NR/DIST C25v	Routine Maintenance of GE Rapid High Speed DC Circuit Breaker Assembly (as Fitted in Siemens DSG and Balfour Beatty DC Switchgear)		
NR/DIST C25x	Routine Maintenance of Hawker Siddeley Lightning NDC Switchgear		Mar 2017
NR/DIST C25y	C25y Routine Maintenance of d.c. Negative Short Circuiting Device 4kA Hawker Siddeley Switchgear NDC Type Bonding Switch		Mar 2017
NR/DIST C25z	Routine Maintenance of d.c. Negative Short Circuiting Device 2.5kA LC Switchgear Type 8800488		Mar 2017
NR/DIST C26a	ST C26a Instruction for Measurement and Adjustment of Drop- out Current for Whipp and Bourne Type MM74 HSCB Falling Voltage Unit		Mar 2017
NR/DIST C26a(a)	Temporary Instruction for Testing Whipp & Bourne MM74 Circuit Breakers	2	Mar 2017
NR/DIST C26b	R/DIST C26b Measurement and Adjustment of "drop out" Current for Bertram Thomas, Type HSE, High Speed Circuit Breakers		Mar 2017
NR/DIST C26c	Measurement and Adjustment of "drop out" Current for Bertram Thomas, Type HSL, High Speed Circuit Breakers	2	Mar 2017
NR/DIST C26d	Measurement and Adjustment of "drop out" Current for BTH/AEI, Type RLR 151 Form A High Speed Circuit Breaker	2	Mar 2017
NR/DIST C26e	Measurement and Adjustment of "drop-out" Current for GEC Type RJR High Speed Circuit Breakers	2	Mar 2017
NR/DIST C26f	Testing and Examination of PCU-P 6006 Protection and Control Units fitted to Scheron High Speed Circuit Breakers	2	Mar 2017
NR/DIST C26h	Routine Testing of Track Circuit Protection Unit	2	Mar 2017
NR/DIST C26j	T.C.R. Monitor/Trip Relays and Associated Low Voltage Alarm Setting up Procedures.	3	Dec 2020
NR/DIST C26k	Guidance on D.C. Frame Leakage Systems (Including Testing)	1	Dec 2020
NR/DIST C26I	Routine Testing of D.C. Frame Leakage Protection - Whipp & Bourne MM74	1	Dec 2020
NR/DIST C26m	Routine Testing of D.C. Frame Leakage Protection - Secheron UR36/UR40	1	Dec 2020
NR/DIST C26n	COIST C26n Routine Testing of D.C. Frame Leakage Protection - Balfour Beatty GE-Rapid		Dec 2020
NR/DIST C260	Routine Testing of D.C. Frame Leakage Protection - Siemens DSG & 8MF94 Second Generation	1	Dec 2020
NR/DIST C26p	Routine Testing of D.C. Frame Leakage Protection - Siemens 8MF94 First Generation	1	Dec 2020
NR/DIST C26q	Routine Testing of D.C. Frame Leakage Protection – Hawker Sidderley Switchgear NDC4	1	Dec 2020
NR/DIST C26r	D.C. Frame Leakage Test Record Sheet	1	Dec 2020
Conductor Rail Heating	g Control Panels		
NR/DIST C27a	Maintenance of Eltherm Conductor Rail Heating Control Cabinets	1	Mar 2017
NR/DIST C27b	Maintenance of LCS Conductor Rail Heating Switch Panels	1	Mar 2017
Routine Inspection and	I Testing of Earth Electrodes / Mats / VLDs / Spark Gaps		
NR/DIST C28a	Routine Inspection and Testing of Earth Electrodes / Earth Mats at Substations and Other Supply Points.	2	Mar 2017
NR/DIST C28b	Maintenance of Non Linear Resistor Modules & Spark Gap (Soule) Devices	1	Mar 2017
Inspection and Testing	of HV Tools and Equipment		
NR/DIST C29a	Inspection and testing of Glass-Fibre Earthing Pole used on 33kv Outdoor Raft Systems	2	Mar 2017
NR/DIST C29b	Testing instruction for Edgcumbe Instruments 15kV High Voltage Indicator Type F0356A and Proving Unit Type F0300A	2	Mar 2017
NR/DIST C29c	Examination of Edgcumbe Instruments Live Line Tester F0257B, Phasing Rods F0259B, and Proving Unit FOP01B/2 for use on 33kV AC Systems	2	Mar 2017
NR/DIST C29d	Maintenance and care of Edgecumbe Instruments 33kV Live Line Tester Type FO257B and Proving Unit Type FOPO1B/2	2	Mar 2017
NR/DIST C29e	Routine Maintenance of Portable Earthing Equipment – P&B Type for Outdoor High Voltage Equipment	2	Mar 2017
Miscellaneous			
NR/DIST C30a	Instruction for the Jointing Procedures of Aluminium, Copper or Plated Copper in any Combination Except Aluminium to Copper.	2	Mar 2017
NR/DIST C30b	Instruction for the Installation or Modification of Interconnection Wiring for Distribution Equipment	2	Mar 2017
NR/DIST C30c	Recovery of Traction Distribution Equipment Following Catastrophic Failure	1	Mar 2017
NR/DIST C31	Reserved		
Traction Distribution E	quipment (on Trial)		
NR/DIST C32a	Routine Maintenance of D.C. Track Feeder Switch (TFS) and TFS Remote Control Panel (RCP); (Contains PowerPoint Briefing)	3	Mar 2020

NR/L3/ELP/27240/	Title	Issue	Issue Date
NR/DIST C33a	Maintenance of Wales and Western Region 25 kV A.C. Distribution Equipment	3	Dec 2020
NR/DIST C33b	Maintenance of Autotransformers	2	Mar 2019
NR/DIST C33c	Maintenance of 25kV autotransformer SMOS substation Auxiliary Equipment Enclosure (AEE) Buildings and Substation Compounds	3	Dec 2020
NR/DIST C33d	Maintenance of AquaSentry Bund Pump	2	Mar 2019
NR/DIST C33e	Maintenance of LV Isolating Transformers	2	Mar 2019
NR/DIST C33f	Isolation and Earthing of Western Route (not Crossrail) SMOS Light Equipment not Adjacent to Overhead Line Equipment, using NR/SP/ELP/21067	2	Mar 2019
NR/DIST C33h	Maintenance of 25kV Track-side Driescher Motor Operated Switch (MOS) and Circuit Main Earth (CME)	2	Mar 2019
NR/DIST C33j	Maintenance of ABB SMOS Light 25kV Switchgear Pallets and Busbars	2	Dec 2020
NR/DIST C33k	Maintenance of TSS Control Cabinet	1	Mar 2019
NR/DIST C33I	Maintenance of RATS Automation and IPC Systems on Wales and Western Region Only	1	Dec 2020
NR/DIST C34a	Isolation of the Ludgate Cellars Substation A.C./D.C. Interface D.C. Contactor Suites	1	Dec 2020
NR/DIST C34b	Isolation of the A.C./D.C. Interface Trackside Slave Contactor (TSC) Panels	1	Dec 2020
NR/DIST C34c	Routine Maintenance of the A.C./D.C. Interface D.C. Contactors at Ludgate Cellars Substation	1	Dec 2020
NR/DIST C34d	IR/DIST C34d Routine Maintenance of the A.C./D.C. Interface Programmable Logic Controller (PLC) at Ludgate Cellars Substation		Dec 2020
NR/DIST C34e	Routine Maintenance of the A.C./D.C. Interface Trackside Slave Contactor (TSC) Panels	1	Dec 2020
NR/DIST C34f	Isolation of the A.C./D.C. Interface Ludgate Cellars Rectifiers R3, R4, R5, R6	1	Dec 2020
NR/DIST C34g	Isolation of D.C. Voltage Monitoring Panels Installed at Ludgate Cellars Substation	1	Dec 2020
NR/DIST C34h	Routine Maintenance of D.C. Voltage Monitoring Panels Installed at Ludgate Cellars Substation	1	Dec 2020

NR/L3/ELP/27241

Fixed Plant Work Instructions Issue 4; Sep 11

**Compliance** 03/09/2011

Replaces NR/L3/ELP/27241 Iss 3; Aug 08

This specification details the particular actions to be undertaken during maintenance activities performed on Network Rail's fixed plant equipment. (Contains NR/BS/LI/445)

Ref	Title	Issue	Issue Date
NR/FP A002	Exam Codes	4	Sep 2011
NR/FP C001	Points Heating - Electric (Contains NR/BS/LI/445)	4	Sep 2011
NR/FP C005	Condition of Points Heating - Electric	4	Sep 2011
NR/FP C020	Signalling Principal Supply Point Switchgear and Control Gear (Contains NR/BS/LI/445)	4	Sep 2011
NR/FP C021A	Bender IRDH265 (RS2) Readings & Test Instructions (Contains NR/BS/LI/445)	4	Sep 2011
NR/FP C022A	Portable Insulation Monitoring Tester – Operating Instructions (Contains NR/BS/LI/445)	4	Sep 2011
NR/FP C040	Fixed Standby Diesel Generators (Contains NR/BS/LI/445)	4	Sep 2011
NR/FP C060	Uninterruptible Power Supplies (10 kVA & above) (Contains NR/BS/LI/445)	4	Sep 2011
NR/FP C100	Functional Supply Points (FSPs) (Contains NR/BS/LI/445)	4	Sep 2011
NR/FP C101	SIGNET Automatic Recloser	4	Sep 2011
NR/FP C140	Non-Traction High Voltage Apparatus & Substations/Compounds	4	Sep 2011
NR/FP C180	Electricity Supply Points, Distribution Cabinets Switchboards & Associated Cables Except Signalling Supplies	4	Sep 2011
NR/FP C181	Periodic Inspection & Testing of Fixed 'Low Voltage' Electrical Installations	4	Sep 2011
NR/FP C200	Banavie Moving Bridge	4	Sep 2011
NR/FP C202	Goole Moving Bridge	4	Sep 2011
NR/FP C203	Selby Moving Bridge	4	Sep 2011
NR/FP C204	Hull River Moving Bridge	4	Sep 2011
NR/FP C205	Keadby Moving Bridge	4	Sep 2011
NR/FP C220	External Fixed Lighting Installations	4	Sep 2011
NR/FP C221	Internal Fixed Lighting Installations	4	Sep 2011
NR/FP C270	Maintenance of Pumping Equipment	4	Sep 2011
NR/FP C300	Unmanned Lineside Building Services	4	Sep 2011
NR/FP C400	Maintenance of Electrical Installation & Transducer Connections for WheelChex Installations	4	Sep 2011
NR/FP C400/F001	WheelChex Electrical Testing Results	1	Sep 2011
NR/FP C400/F002	WheelChex Electrical Inspection Record	1	Sep 2011
NR/FP C500	Shore Supplies	4	Sep 2011

NR/L3/ELP/27250	Conductor Rail Equipment Working Instructions	Compliance	Replaces
	Issue 4; Dec 18	02/03/2019	NR/L3/ELP/27250 Iss 3; Mar 18
			NR/L3/ELP/27424 lss 1; Mar 18

This standard holds the index for the conductor rail work instructions modules which control a range of risks to staff, equipment and trains associated with working on conductor rail equipment.

NR/L3/ELP/27404	Management of Request for Extended DC Feeding	Compliance	<b>Replaces</b>
	Arrangements Issue 1; Dec 09	05/06/10	New at Issue 74

The purpose of this procedure is to define the method to be followed on receipt of a request for extended d.c. feeding.

NR/L3/ELP/27406 Engineering Deliverable Requirements for Electrical F Asset Design Issue 2; Dec 11	Power         Compliance         Replaces           03/03/12         NR/L3/ELP/27406 lss 1; Jun 11
---	--

The purpose of this specification is to provide the requirements for the engineering deliverables required to support the stages of assurance defined in NR/L2/ELP/27311

NR/L3/ELP/27406/	Tiitle	Issue	Date
MOD A	Generic Requirements	2	Dec 2011
MOD B	Contact Systems – OLE	2	Dec 2011
MOD C	Contact Systems – Conductor Rail	1	Dec 2011
MOD D	SCADA	1	Dec 2011
MOD E	Signalling Power Supplies	1	Dec 2011
MOD F	Points Heating	1	Dec 2011
MOD G	Lighting	1	Dec 2011
MOD H	AC Networks (25kV AC)	1	Dec 2011
MOD I	Protection (25kV AC)	1	Dec 2011
MOD J	DC Networks (DC and 3 Phase)	1	Dec 2011
MOD K	Protection (DC and 3 Phase)	1	Dec 2011
MOD L	AC/DC Traction Power Supply Interfaces	1	Dec 2011

NR/L3/ELP/29987	Working on or About 25kV AC Electrified Lines	Compliance	Replaces
	Issue 5; Dec 18	01/06/19	NR/SP/ELP/29987 Iss 4; Sep 15
<b>T</b> I: II ( I I			

This modular standard will produce a consistent approach to working on or about 25 kV electrified lines in relation to the dangers arising from proximity to live equipment. This overarching standard for the modules will provide an introduction to the suite of modules and produce consistent use of terminology in the application of the standard. (*Contains NR/BS/LI/457*)

NR/L3/ELP/29987/	Tiitle	Issue	Issue Date
1	General Requirements (Contains NR/BS/LI/457)	5	01/12/2018
2	Assessment of Electrical Risks	5	01/12/2018
3	Management of Electrical Risks	5	01/12/2018
4	Maintaining the Integrity and Safe Operation of 25 kV A.C. Electrified Lines (Contains NR/BS/LI/457)	5	01/12/2018
5	Particular Actions to be Taken by the Infrastructure Maintainer	5	01/12/2018
6	Planning of Isolations (Contains NR/BS/LI/457)	5	01/12/2018
7	Isolation and Earthing of Overhead Line Equipment (Contains NR/BS/LI/457)	5	01/12/2018
8	Local Isolation and Earthing of Overhead Line Equipment	5	01/12/2018
9	Isolation and Earthing when Constructing or Dismantling Overhead Line Equipment	5	01/12/2018
10	Use of Voltage Testing Devices, Portable Earthing Equipment and Temporary Continuity Jumpers (Contains NR/BS/LI/457)	5	01/12/2018
11	Working On Overhead Line Equipment	5	01/12/2018
12	Management of Local Isolation Instructions for Overhead Line Equipment	5	01/12/2018
Х	Securing of points of disconnection for earthed isolations on new electrification infrastructure (Contains NR/BS/LI/457)	2	01/12/2018
Y	Isolation and Earthing of Sheffield Tram Train D.C. Overhead Electrified Lines.	2	01/12/2018

#### Work Instructions

NR/WI/ELP/27096	Work Instruction for Production of Mean and Peak Current Profiles for 25kV AC Electrification Issue 2; Dec 05	Replaces RT/E/S/27096 lss 1; Dec 04
This instruction sets of	It the methods followed when producing mean and neak current profiles for the 25 $kV$ as	50 Hz overhead line

This instruction sets out the methods followed when producing mean and peak current profiles for the 25 kV ac, 50 Hz overhead line electrification system.

### NR/WI/ELP/27114 Work Instruction for Carrying out Testing on all Electrified Lines Issue 2; Dec 05 Replaces

RT/E/WI/27114 Iss 1; Dec 04

This instruction sets out the requirements for carrying out testing of electrification systems and equipment.

NR/WI/ELP/27116	Standard for Replacement Components to be Used on Electrification Equipment Issue 2; Apr 06	Replaces RT/E/WI/27116 lss 1; Dec 04
This instruction define	s the requirements of replacement components to be used on electrification equipment.	
NR/WI/ELP/27127	Work Instruction for Network Rail/Euro Tunnel Electrical Interface at Folkestone Operating and Maintenance Procedures Issue 2; Dec 05	Replaces RT/E/WI/27127 Iss 1; Dec 04
	at the electrical operating and maintenance procedures for work on the overhead catenar at the interface between Network Rail and Eurotunnel at Folkestone.	ry system, permanent way and
NR/WI/ELP/27171	Issue, Storage, Routine Inspection and Testing of Rubber Gloves Issue 2; Apr 06	<b>Replaces</b> RT/E/WI/27171 Iss 1; Dec 04
This work instruction c	overs the issue, storage, inspection and testing of all rubber insulating gloves used for el	ectrical purposes.
NR/WI/ELP/27173	Application of a BR Standard Short Circuiting Bar in an Emergency Issue 2; Apr 06	Replaces RT/E/WI/27173 lss 1; Dec 04
	ives details of the short circuiting bars provided for use in an emergency to isolate the cu systems between Richmond and Gunnersbury or Wimbledon and East Putney, in certain	
NR/WI/ELP/27231	Work Instruction for the Operation of 11kV Supplies at Slade Green Depot, Ashford IECC and Victoria Station Issue 1; Dec 05	Replaces
This instruction covers	the working arrangements for the above named sites and should be read in conjunction	with the appropriate drawings.
RT/E/WI/00112	Isolation and Earthing Instructions for Cauldwell Depot TSC Issue E1; Sept 04	Replaces
	ly specifically to Cauldwell Depot TSC for the isolation and earthing of Cauldwell Depot <sup>–</sup> E/CL and outgoing feeder cable CL/635.	TSC complete including
RT/E/WI/27130	Local Operation Instruction – Weymouth Station Alternative Track Feeding Arrangements Issue 1; Dec 04	Replaces TPS/O/805
	Guidance Notes (including Codes of Practice)	
NR/GN/ELP/00011	Guidance Note for Uninterruptible Power Supply (UPS) Equipment Issue 3; Oct 05	Replaces RT/E/G/00011 Iss 2; Aug 02
Power Supplies (UPS)	are intended to advise Network Rail staff about the principal considerations regarding th for railway infrastructure. This document is aimed at UPS systems with a rating of 20kV/ nuch of the guidance is applicable to smaller units and other installations.	
NR/GN/ELP/00015	Guidance Note for Signalling Power Supply Design Issue 4; Feb 07	Replaces NR/GN/ELP/00015 lss 3; Oct 05
	ovides advice to Network Rail engineers, principal contractors and designers about the pr y for railway Infrastructure. The principles contained within this guide should be applied to	
NR/GN/ELP/24015		
	Guidance for the Technical Management of Booster Transformer Outages Issue 2; Dec 05	Replaces RT/E/G/24015 Iss 1; Feb 02
These guidance notes	Issue 2; Dec 05 support the Network Rail Company procedure for managing the outages of booster trans sist the Zone Electrification and Plant Engineer in assessing the actions required to be ta	RT/E/G/24015 lss 1; Feb 02 sformers on 25kV ac 50 Hz
These guidance notes electrified lines and as	Issue 2; Dec 05 support the Network Rail Company procedure for managing the outages of booster trans sist the Zone Electrification and Plant Engineer in assessing the actions required to be ta	RT/E/G/24015 Iss 1; Feb 02 sformers on 25kV ac 50 Hz
These guidance notes electrified lines and as transformer outage(s). NR/GN/ELP/27006 This document sets ou	Issue 2; Dec 05 support the Network Rail Company procedure for managing the outages of booster trans sist the Zone Electrification and Plant Engineer in assessing the actions required to be ta	RT/E/G/24015 Iss 1; Feb 02 sformers on 25kV ac 50 Hz aken in the event of booster <b>Replaces</b> RT/E/C/27006 Iss 1; Oct 98 s on dc electrified routes. It is
These guidance notes electrified lines and as transformer outage(s). NR/GN/ELP/27006 This document sets ou	Issue 2; Dec 05 support the Network Rail Company procedure for managing the outages of booster trans sist the Zone Electrification and Plant Engineer in assessing the actions required to be ta <b>Calculation of Protection Settings for DC Track Feeders</b> Issue 2; Apr 06 It approved procedures and data for the calculation of protection settings for track feeder	RT/E/G/24015 Iss 1; Feb 02 sformers on 25kV ac 50 Hz aken in the event of booster <b>Replaces</b> RT/E/C/27006 Iss 1; Oct 98 s on dc electrified routes. It is

NR/GN/ELP/27020	Design and Installation of Steel Conductor Rail and Associated Equipment for DC Electrified Lines Issue 2; Apr 06	Replaces RT/E/C/27020 lss 1; Mar 98	
Network Rail dc electrif	es the best practice for the design and installation of steel conductor rail and associated ied lines including those which are designated 'standard current' and 'high current' This ctric track equipment drawings and NR/SP/ELP/21104 'Design and installation of electri 1)	document is to be read in	
NR/GN/ELP/27022	Design and Installation of Negative Bonding and Associated Equipment on DC Electrified Lines Issue 2; Apr 06	Replaces RT/E/C/27022 Iss 1 Mar 98	
Network Rail dc electrif	s the best practice for the design, manufacture, installation and testing of negative bond ied lines including those which are designated 'standard current' and those designated ' with the electric track equipment drawings and NR/SP/ELP/21104 'Design and installation'	high current'. This document is to	
NR/GN/ELP/27036	Guidance for Electric Cable Installations Associated With Plant and Machinery in B.R. Underground and Other Specified Locations Issue 2; Dec 05	Replaces RT/E/C/27036 lss 1; Dec 04	
	cument is to give guidance to plant and machinery and BES engineers who are respons underground and other specified locations.	sible for the design and installation	
NR/GN/ELP/27043	Protection Standards and Methods of Calculation for 25kV AC Electrified Lines Issue 2; Feb 06	Replaces RT/E/C/27043 lss 1; Dec 04	
RT/E/C/27043 has been	n re-issued as a SAF3 Business Process Document NR/GN/ELP/27043.		
NR/GN/ELP/27138	DC Electrified Track, Electrical Protection Arrangements for Work on or Near Conductor Rails Issue 2; Feb 06	Replaces RT/E/WI/27138 lss 1; Dec 04	
	en re-issued as a SAF3 Business Process Document NR/GN/ELP/27138. This guidance s when working on or near the conductor rail.	e note details the electrical	
NR/GN/ELP/27186	The Installation of Switching Station Slab Foundation Bases Issue 2; Feb 06	Replaces RT/E/S/27186 lss 1; Dec 04	
This guidance note des	cribes the method of installation of concrete slab bases for switching stations.		
NR/GN/ELP/27198	Identification of Bonds on all Electrified Lines Except the Southern Areas of Network Rail Issue 2; Apr 06	Replaces RT/E/S/27198 lss 1; Dec 04	
	all staff patrolling the track who are required to report the location and identity of bond can Reports of damaged and defective bonding must be reported to the E.C.O. by patrolling		
NR/GN/ELP/27233	Characteristics of Railway Electrification Traction Power Supplies Issue 1; Dec 05	Replaces	
This document describe	es the electrification traction power systems forming part of the Network Rail's railway in	frastructure.	
NR/GN/ELP/27244	Guidance for Signalling Power Supplies Issue 1; Aug 06	Replaces	
This document supports its counterpart standard	s NR/SP/ELP/27243: Specification for signalling power supplies. This document provide I.	s guidance on the requirements of	
NR/GN/ELP/27247	Guidance for Electrical Installations on Rail Premises (Including Plugs, Sockets, Trailing Leads and Appliances) Issue 1; Dec 05	Replaces	
This document provides guidance on the requirements to be adopted for electrical installations on railway premises (including plugs, sockets, trailing leads and associated appliances). It should be used in conjunction with the current edition of the BS 7671 (I.E.E. Regulations for Electrical Installations) and any other relevant Regulations and Legislation.			
NR/GN/ELP/27310	Management of Signalling Power Supplies Issue 1; Apr 06	Replaces	
	s guidance on the responsibilities associated with the management of signalling power s gineering function understand their responsibilities within the current organisation.	supplies. The document ensures	
NR/GN/ELP/27312	Impedances of 25kV AC Overhead Lines for Classic System Issue 1; Dec 06	Replaces	
This guidance note con	tains information on the impedances of the 25 kV ac overhead lines and related items, f	or use by electrical design	

This guidance note contains information on the impedances of the 25 kV ac overhead lines and related items, for use by electrical design engineers who calculate line voltage drops or the settings of the feeder protection relays.

NR/GN/ELP/27315

NR/GN/ELP/27319

NR/GN/ELP/27313 Management of Building Services Issue 1; Dec 06

This document provides guidance on the responsibilities associated with the management of building services. The document ensures that members of the engineering function understand their responsibilities within the current organisation.

Management of Power Supplies to Telecomms Equipment Issue 1; Aug 07

that members of the engineering function understand their responsibilities within the current organisation

Fixed Plant Standards Maps Issue 2; Aug 07

#### The purpose of this guidance note is to provide information on the standards which apply to different areas within fixed plant. The guidance is provided in the form of maps for individual topic areas. NR/GN/FI P/27407 Guidance on Taking Possession of Withdrawable DC Circuit Breakers Replaces Issue 1; Mar 11 New at Issue 79 This Guidance Note will provide all areas where DC circuit breakers are used with access to the best practise procedure for taking and clearing possession of withdrawable DC circuit breakers under routine maintenance NR/GN/ELP/27415 Calculation and Analysis of Overhead Contact System Geometry Replaces Issue 1; Dec 15 New at Issue 98 This document describes the basic Overhead Contact System geometry calculations that are required to demonstrate compliance to the Company Standard NR/L2/ELP/21087 Specification of Maintenance of 25kV Overhead Line Electrification Equipment. NR/GN/ELP/27600 Index of Standard Electrical Power Forms Issue 2; Mar 17 Replaces NR/L3/ELP/27600 Iss 1; Sep 10 This standard provides the index and version control for standard electrical power forms. These forms are used to control a range of risks across the electrification and power asset base. In particular, their use will reduce the risks associated with misunderstandings by enabling consistency of data capture and terminology.

RT/E/C/45002	The Installation of Electric Point Heating Issue 4; Jun 2003	<b>Replaces</b> RT/E/C/45002 Iss 3; Oct 01
	- the best presting for the design largest installation and comparing installed	nonconte of noncolo transport al admissioni

This document states the best practice for the design, layout, installation and commissioning requirements of generic types of electric point heating systems.

RT/E/G/27225	Guidance Manual for Stations and Depots – Equipment Maintenance	Replaces
	Issue 1; Jun 05	See below

Replaces: RT/E/S/40002 - 04, 07, 08, 10, 11, 13, 15, 16, 18, 19, 21, 23, 26, 27, 32, 33, 36, 44

This guidance manual describes maintenance practices, including minimum maintenance attention, for station and depot plant and equipment, and is to be read in conjunction with the relevant contract documentation.

	Special Inspection Notic	es	
NR/SIN/186	Special Inspection of Ring Main Units Issue 1; Feb 20	Compliance 03/02/21	Replaces New at Issue 115
The purpose of th	is Special Inspection Notice is to:		

a) Identify Ring Main Unit assets across the Network Rail estate;

b) Record asset details;

c) Update the Ellipse records (or other asset database records, where applicable) of all Ring Main Units; and

d) Identify the assets liable to loss of SF6 gas and manage the risks.

Includes Excel Content **I** Additional video content available, see page 15 for details.

NR/SIN/189	DC Frame Leakage Protection Issue 1; Jun 20	Compliance 06/02/21	Replaces New at Issue 116

The purpose of this Special Inspection Notice (SIN) is to confirm the operational status of DC Frame leakage systems on both first and second generation metal clad DC traction switchboards and to address any deficiencies found.

Replaces

FI P SINs

This document provides guidance on the responsibilities associated with the management of telecomms power supplies. The document ensures

Replaces

Replaces

NR/GN/ELP/27139 lss 1; Jun 07

#### 4.8 ENVIRONMENT

#### Company Standards

NR/CS/ENV/001 Environment Management Standard Issue 1; Apr 06 Replaces This standard sets out the process which Network Rail shall use to manage the environmental risks associated with its operations. Level 1 NR/L1/ENV/100 Environment and Social Performance Policy Issue 1; Sep 17 Compliance Replaces 03/03/19 New at Issue 105 This policy mandates requirements to improve Network Rail's environment and social performance through the mitigation of risks and improved delivery of environment and social management to leave a sustainable legacy for future generations... Level 2 NR/L2/ENV/015 **Environment and Social Minimum Requirements for Projects** Compliance Replaces - Design and Construction Issue 8; Mar 19 31/12/19 NR/L2/ENV/015 Iss 6\*; Jun 18, This standard sets out Network Rail's requirements for the management of environment and social risks and opportunities during design and/or construction activities, as defined in section 4. \* Issue 7 was published June 2018, then withdrawn and Issue 6 reinstated. NR/L2/ENV/115 **Environment and Social Management System Requirements** Compliance Replaces Issue 1; Mar 18 03/03/19 New at Issue 107 This business process provides the framework requirements for Network Rail's business units to implement and maintain an Environment and Social Management System (ESMS), which relates to the management of risks associated with Environment and Social activities. NR/L2/ENV/120 Waste Management Issue 1; Dec 19 Compliance Replaces 07/03/20 See below Replaces: NR/GN/ENV/004 Issue 1, NR/L3/MTC/EN0100 Issue 3, NR/L3/MTC/EN0102 Issue 2 This business process enables Network Rail to: a) manage risks and maximise opportunities around production and management of waste to protect the business and the environment; b) reduce the amount of material we use and minimise the amount of waste we produce; and c) comply with waste management legislation and enable good practice. NR/L2/ENV/121 Managing Environmental and Social Impact of Noise and Compliance Replaces 07/03/20 Vibration Issue 1; Dec 19 See below Replaces: NR/L3/MTC/EN0103 Issue 2, RT/D/P/003 Issue 2, RT/LS/G/00022 Issue 2, RT/LS/G/00023 Issue 2 This business process identifies how to design out noise and vibration impacts in the design process, as well as, how to plan and manage these to minimise noise and vibration risks, as well as statutory nuisance complaints. NR/L2/ENV/122 Biodiversity Compliance Replaces Issue 1; Mar 21 01/01/21 New at Issue 119 This manual defines the requirements for Network Rail and its contractors to meet legislation and other compliance obligations to sustainably manage land and activities for biodiversity. NR/L2/ENV/122/ Module Issue Issue Date 01 Management of Biodiversity 1 Mar 2021 Habitat Management Plan 02 1 Mar 2021 NR/L2/ENV/123 Prevention of Pollution to Land and Water Issue 1; Dec 19 Compliance Replaces 07/03/2020 See below

Replaces: NR/L3/MTC/EN0098 Issue 3, NR/L3/MTC/EN0101 Issue 3, NR/L3/MTC/EN0104 Issue 2

This business process discharges the legal responsibility of Network Rail and its contractors to:

a) manage compliant discharges produced by site activities;

b) prevent damage to the environment from:

1) stored fuels, chemicals and oils (e.g. diesel, petrol, waste oil, mineral oil, etc.) associated with activities on Network Rail land;

2) leaks and spills resulting from Network Rail activities; and

3) leaks and spills resulting from third party activities which impact Network Rail's land and infrastructure.

#### Level 3

NR/L3/ENV/044	Track Maintenance Renewal or Alteration - Used Ballast and	Compliance	Replaces
	Excavation Waste Handling Issue 4; Jun 18	01/09/18	NR/L3/ENV/044 lss 3; Sep 11

This work instruction sets out the process to:

- correctly identify and handle used ballast and other excavated infrastructure waste when disposing of it from rail worksites; and
- comply with the requirements of waste management legislation.

NR/L3/ENV/305	How to Change Utility Supplies Issue 2; Mar 18	Compliance 02/06/18	Replaces NR/L3/CPR/305 lss 1; Dec 11

The purpose of this Network Rail standard is to:

- reduce the likelihood of supply disconnections which would disrupt the operational railway;
- · identify the Network Rail approved supplier for new utility supplies;
- · identify the correct type of metering to minimise Network Rail's utility cost;
- reduce the lead times in developing and implementing new utility connections;
- identify available utility capacity for new utility connections and requirements for increased capacity at other locations;
- improve the accuracy of the asset information held in Network Rail Energy Database (Energylink).

Includes Excel Content

#### Guidance Notes (including Codes of Practice)

RT/E/G/00007 Generic Environmental Management for Light Maintenance Depots Issue 2; Apr 04

Replaces RT/E/G/00007 Iss 1; Apr 01

This guidance note is intended for use by Network Rail and its tenants at Light Maintenance Depots, to provide generic general advice on environmental management. It is not intended to be exhaustive nor does it constitute part of the Depot Access conditions or any other lease condition.

#### 4.9 ERGONOMICS

Specifications (including Procedures)				
NR/SP/ERG/00005	Signalling Centre Desks Issue 1; Apr 07	Compliance 07/04/07	Replaces	

Signalling centre desks are an important component in ensuring that signalling staff can perform their required tasks efficiently and safely. The desk supports access to the VDU-based Signalling Control System (VSCS) and to a variety of telecommunication and information systems. The purpose of this product specification is to ensure that desks for VSCS and for related equipment support safe and efficient signalling operations for the duration of their design life.

RT/E/S/24017	Control Room Design Specification, Process and Guidance Issue 2; Apr 04	Compliance	<b>Replaces</b> RT/E/S/24017 Iss 1; Apr 03

This standard, recognises the industries increased awareness of the implication of ergonomics on the effective, safe and reliable performance delivery. This draws on the ISO Standard, but sets specific requirements appropriate to the railway environment using recent research findings.

Level 2				
NR/L2/ERG/24020	Engineering Assurance Requirements for Ergonomics Within Design and Development Projects Issue 3; Dec 11	<b>Compliance</b> 03/03/12	<b>Replaces</b> NR/SP/ERG/24020 (RT/E/P/24020) Iss 2; Apr 04	

The purpose of this standard is to support the structured application of ergonomics in the development or modification of railway infrastructure and supporting systems.

**Associated Document** 

NR/L2/ERG/24020/	Module	Issue	Issue Date
F003	Project Classification Tables	1	Dec 2011

# 4.10 FIRE SAFETY POLICY

#### 4.10 FIRE SAFETY POLICY

		Levell		
NR/L1/FIR/100	Fire Safety Policy Issue 6; Sep 10		Compliance 04/12/10	Replaces NR/CS/FIR/100 Iss 5; Oct 06

The Company Fire Safety Policy mandates requirements applicable to the control of risks arising from fire to the safety of Network Rail workforce, contractors, customers, assets and business activity

	Level 3				
NR/L3/FIR/101	Fire Safety – Managed Stations Issue 7; Sep 10	<b>Compliance</b> 04/12/10	<b>Replaces</b> NR/GN/FIR/101 Iss 6; Aug 06		
This standard sets the minimum standard required to meet the requirements of Fire Safety Policy NR/L1/FIR/100.					
NR/L3/FIR/102	Fire Safety – Operational Estate Issue 7; Sep 10	Compliance 04/12/10	<b>Replaces</b> RT/GN/FIR/102 Iss 6; Aug 06		
This standard sets the minimum standard required to meet the requirements of Fire Safety Policy NR/L1/FIR/100.					
NR/L3/FIR/103	Fire Safety – Offices and Competency and Training Delivery Centres Issue 5; Sep 10	Compliance 04/12/10	<b>Replaces</b> NR/GN/FIR/103 Iss 4; Aug 06		
This standard sets the	This standard sets the minimum standard required to meet the requirements of Fire Safety Policy NR/L1/FIR/100.				

 NR/L3/FIR/105
 Fire Safety - Property: Business Space, Freight & Compliance
 Replaces

 Miscellaneous Portfolios Issue 4; Sep 10
 04/12/10
 NR/GN/FIR/105 Iss 3; Aug 06

This standard provides guidance to all staff with responsibility for the management of fire safety within the Business Space, Freight & Miscellaneous portfolios ("the Portfolio"). The standard sets out guidance for implementation of the fire safety policy deliverables contained within the Fire Safety Policy NR/L1/FIR/100.

NR/L3/FIR/106	Fire Safety – Maintenance Issue 2; Sep 10	Compliance	Replaces
		04/12/10	NR/GN/FIR/106 Iss 1; Aug 06

This standard sets the minimum standard required within Maintenance to meet the requirements of Fire Safety Policy NR/L1/FIR/100.

NR/L3/FIR/107	Fire Safety – Fire Risk Assessment Issue 3; Sep 10	Compliance	Replaces
		04/12/10	NR/GN/FIR/107 lss 2; Aug 06

This Standard details the procedure to be taken by the Person Responsible for Fire Safety (PRFS) when undertaking fire risk assessments within Network Rail premises.

NR/L3/FIR/108	Fire Safety – Fire Extinguishers Issue 3; Sep 10	Compliance 04/12/10	<b>Replaces</b> NR/GN/FIR/108 lss 2; Aug 06

This standard provides information on fire extinguishers to all staff with the responsibility for the management of fire safety. The document sets out requirements for implementation of the fire safety policy deliverables contained within the NR/L1/FIR/100 Fire Safety Policy.

NR/L3/FIR/109	Fire Safety – Fire Log Book Issue 3; Sep 10	Compliance	Replaces
		04/12/10	NR/GN/FIR/109 les 2. Aug 06

The fire logbook is used to record details of fire safety training, inspections, maintenance and incidents etc. as required by fire safety legislation and regulations.

#### 4.11 INFORMATION MANAGEMENT

Level				
NR/L1/INF/02200	Digital Preservation Policy Issue 1; Sep 20	Compliance 05/12/20	Replaces New at issue 117	

This policy mitigates the risk of damage and loss as a result of hardware or software obsolescence by preserving digital records that are of evidential and historical value to the company thereby making them accessible and authentic on a permanent basis.

NR/L1/INF/02230 Corporate Archive Policy Issue 3; Dec 20	Compliance 06/03/21	<b>Replaces</b> NR/L2/INF/02230 Iss 2; Jun 15
--	------------------------	--

This policy establishes the remit under which the Network Rail Corporate Archive operates, by establishing how records that are to be kept permanently for legal and regulatory reasons will be acquired, catalogued and managed.

NR/L1/INF/02232	Information Security Policy Issue 2; Mar 16	Compliance	Replaces
		07/06/16	NR/L1/INF/02232 lss 1; Dec 09

The purpose of this standard is to set Network Rail's policy and priorities for Information Security. Information Security supports Network Rail's objectives by protecting the information it requires to achieve these. Network Rail has legal and regulatory obligations relating to Information Security

		Level 2		
NR/L2/INF/02018	Management of Infrastructure Records Issue 7; Mar 21		Compliance 05/06/21	<b>Replaces</b> NR/L2/INF/02018 lss 6; Dec 10

This document specifies the records management process for new and altered infrastructure records for which the National Records Group are custodians.

This record management process mitigates the risk of records being lost or unavailable for update.

	NR/L2/INF/02202	Records Management of Health and Safety Files Issue 6; Mar 16	<b>Compliance</b> 05/06/16	<b>Replaces</b> NR/L2/INF/02202 Iss 5; Jun 11
--	-----------------	--	-------------------------------	--

This standard specifies the records management requirements for the management of health and safety (H&S) files. This standard is compliant with the Construction (Design and Management) Regulations 2015 (CDM Regulations).

NR/L2/INF/02203	Controlled Publications - Issue and Receipt Issue 2; Dec 11	Compliance	Replaces
		03/03/12	NR/CS/INF/02203 lss 1; Jun 06

This document mandates the minimum requirement for the management of the process for issuing a publication and any associated updates when acknowledgement of receipt by the recipient is required.

NR/L2/INF/02220	Document and Records Management Issue 1; Mar 09	Compliance Replaces

This Network Rail Standard specifies requirements to fulfil the Document Management Policy and the Records Management Policy

NR/L2/INF/02223	Information Classifications - Security Issue 3; Jun 18	Compliance	Replaces
		07/12/19	NR/L2/INF/02223 Iss 2; Mar 10

This standard specifies how Network Rail is aligned to the 'Government Security Classifications' policy. The classification of Network Rail data and information, and its associated special handling instructions and security controls, help to mitigate the risk of failing to protect the organisation from incidents which might lead to the loss of confidentiality, integrity or availability of data and information.

NR/L2/INF/02237	Electronic Signatures Issue 1; Mar 12	Compliance	Replaces
		01/09/12	New at Issue 83

The intent of this standard is to allow the use of electronic signature solutions within Network Rail that are practical, secure and that balance risk and cost and provides a framework for regulating the use of electronic signatures.

NR/L2/INF/02242	Information Security Manual Issue 4; Dec 16	Compliance	Replaces
		03/06/17	NR/L2/INF/02242 lss 3; Sep 16

The purpose of this manual is to:

 provide up to date information against government guidelines, legislation, information security industry best practise and relevant ISO standards; and

provide guidance to those impacted to help them make the changes necessary to people, process and technology.

Through consistent identification, understanding and assessment of information security risks, Network Rail is able to apply appropriate controls in order to manage information security risk at the appropriate level for the company.

Module	Title	Issue	Issue Date
01	Acceptable use of Information and Information Systems	3	Sep 16
02	Information Access Management	2	Sep 16
03	Password Requirements for System Development and System Architecture	1	Sep 16

support the consistent identification, understanding and assessment of information security risks;

# 4.11 INFORMATION MANAGEMENT

odule	Title		Issue	Issue Date
4	Security N	Ianagement and Backup of Information Systems	1	Dec 16
5	Cloud Cor	nputing Security Principles	1	Dec 16
		Level 3		
R/L3/IN	F/02204	Controlled Publications - Process and Accountabilities         Compliance         Replaces           Issue 3; Dec 11         03/03/12         NR/L2/INF/0	)2204 lss 2	2; Jun 08
his stand	dard provide	es a process to demonstrate that recipients have been issued with, received and acknowledged Con	rolled Pub	lications.
R/L3/INI	F/02221	Document Creation and Approval Issue 1; Mar 09         Compliance 01/10/09         Replaces New at Is		
his Netw	ork Rail Sta	andard is part of a suite of standards published to support the Document Policy and the Records Mar	nagement	Policy
R/L3/IN	F/02222	Metadata for Documents and Records Issue 1; Mar 09         Compliance 01/10/09         Replaces New at Is		
his Netw	/ork Rail sta	ndard specifies the corporate Network Rail core metadata for documents and records.		
R/L3/INI	F/02224	Sharing Framework for Information Issue 2; Mar 19         Compliance 07/12/19         Replaces NR/L3/IN		s 1; Mar 09
		ies the process by which Network Rail shares information with external parties to mitigate the risk of on from Network Rail.	the uncon	trolled releas
R/L3/INI	F/02225	Records Management Issue 1; Mar 09         Compliance 01/10/09         Replaces New at Is		
his Netw	/ork Rail sta	ndard specifies the minimum required process for managing Network Rail corporate records.		
R/L3/INI	F/02226	Corporate Records Retention Schedule Issue 3; Dec 17         Compliance 03/03/18         Replaces		
nplemen retain impler promo to be Proteo	tation of a C records for ment a cons ote the prom compliant w ction Act and	F/0226 Iss 2 Sep 10, NR/L3/INF/0226/Schedules Iss 3; Jun 17 Corporate Records Retention Schedule will allow Network Rail to: no longer than necessary sistent approach across Network Rail npt and auditable disposal of records when they are no longer required <i>ri</i> th legislation and regulation relevant to the business of Network Rail including in relation to persona d its principles – see Network Rail's Data Protection Policy Rail's rights and interests and those of its employees, customers, suppliers and the general public aff		
R/L3/INI	F/02231	Disposal of Records Issue 1; Sep 10         Compliance 03/03/11         Replaces New at Is		
o provide chedule.		approach to the disposal of records no longer required by Network Rail in line with the Corporate R	ecords Re	tention
R/L3/IN	F/02236	Scanning of Documentation Issue 2; Mar 12         Compliance 02/06/12         Replaces NR/L3/IN		s 1; Mar 10
ocument /stems s	tation such a such as CCN dard provide	etwork Rail's records collection remain, as they were created, in hard copy. This is particularly the ca as drawings. These drawings are progressively being scanned to enable the image to be loaded and MS and eB. as a process to enable any future scanning activity to be carried out consistently and according to co	viewed or	electronic
R/L3/INI	F/02245	Working with Information Classifications - SecurityComplianceReplacesIssue 1; Jun 1807/12/2019New at is		
nd prote		It how users apply information security classifications to all of Network Rail data and information, and facts, including those held in IT systems, and the security controls that are to be followed and provid 3.		
		Guidance Notes		

NR/GN/INF/00850	Controlled Publications - Document Control Handbook Issue 4; Mar 11	Replaces
		NR/GN/INF/00850 lss 3; Dec 09

The purpose of this document is to update the Document Control Handbook to include latest information and publish the handbook as a Network Rail "Guidance Note"

	Level 2			
NR/L2/MTC/006	Maintenance and Contents of the National Hazard Directory Issue 6; Dec 08	Compliance 01/03/09	Replaces NR/L2/MTC/006 Iss 5; Jun 08	
This specification provides the minimum content of the National Hazard Directory and stipulates the management arrangements, data maintenance and hazard notification process so that contractors and others can be supplied with current details of hazards at site-specific locations.				
NR/L2/MTC/089	Arrangements for the Exchange of Asset Data and the Continuing Maintenance of Assets Undergoing Change Issue 2; Dec 18	Compliance 01/04/19	Replaces See below	
<b>Replaces:</b> NR/L2/ADG/003 Iss 1, NR/L2/EBM/088 Iss 4, NR/L3/EBM/089, NR/L2/MTC/MG0208 Iss 1 This document provides a process for introducing new assets or affecting existing assets on Network Rail infrastructure through the development and implementation of an asset management plan (AMP). Includes Excel Content				
NR/L2/MTC/02020	Ellipse for Network Rail Work Management Issue 7; Jun 08	Compliance 26/08/08	Replaces NR/SP/INF/02020 Iss 5; Oct 05	
This standard mandates the use of Ellipse and its associated processes and procedures.				
NR/L2/MTC/10662	Process for the Creation of New or Revised Maintenance Regimes Using Reliability Centred Maintenance (RCM) Issue 12; Mar 20	<b>Compliance</b> 06/06/20	<b>Replaces</b> NR/L2/MTC/10662 lss 11; Jun 18 NR/GN/SIG/10670 lss 2; Mar 11	

This standard specifies the minimum requirements for the development and implementation of new or revised maintenance regimes developed using Reliability Centred Maintenance (RCM) analysis techniques to develop scheduled maintenance plans that will provide an acceptable level of operability, with an acceptable level of risk, in an efficient and cost effective manner.

NR/L2/MTC/10662/	Document Title	Issue	Issue Date
01	Training and Mentoring for Reliability Centred Maintenance (RCM)	1	Jun 2018
02	Generic End to End Process	2	Mar 2020
03	Contact Systems End to End Process	2	Mar 2020
04	Signalling End to End Process	2	Mar 2020
05	Track End to End Process	1	Jun 2018

NR/L2/MTC/II0218	Intelligent Infrastructure Remote Condition Monitoring	Compliance	Replaces
	Process Issue 1; Sep 10	04/12/10	New at Issue 77

Historically, a number of Remote Condition Monitoring systems and approaches have been implemented on a local basis resulting in a nonstandard approach to equipment, systems and processes. In December 2009, the Intelligent Infrastructure Remote Condition Monitoring Strategy was signed off. This has been put in place because of a need for a standard approach to Remote Condition Monitoring going forward. In future, all Remote Condition Monitoring implementations will comply with the strategy, and with these associated Standards.

NR/L2/MTC/MG0012	Route Business (Non-Operations) Briefing Process	Compliance	Replaces
	Issue 6; Sep 18	01/12/18	NR/L2/MTC/MG0012 Iss 5; Sep 16

This standard describes the process for the briefing of general, safety and technical information to:

• Staff in Network Rail's Route Businesses within the scope of this document; and

• Maintenance contractors employed in contracts administered in Route Businesses.

The process is designed to achieve a thorough and consistent approach to briefing to mitigate the risk of staff (including contractors) not being made aware of key safety messages and changes to standards and controls.

NR/L2/MTC/MG0042	The Definition and Review of Maintenance Compliance	Compliance	Replaces
	Indicators Issue 5; Sep 18	01/12/18	NR/L2/MTC/MG0042 Iss 4; Mar 10

The purpose of this standard is to explain and mandate the process for defining and reporting the measures associated with Maintenance Compliance Indicators. This is to enable the business to report on issues that are aligned to risk in regard to the management of maintenance delivery and that the measure has been specified and agreed by the relevant Professional Head.

#### NR/L2/MTC/MG0215 Demarcation of Maintenance Boundaries Issue 1; Mar 20 Compliance Replaces

05/12/20 New at Issue 115

The purpose of this document is to reduce the risk of maintenance activities not being undertaken on the railway network as a consequence of unclear responsibility for boundary areas between maintenance entities by providing a process for managing the demarcation of boundaries on the rail network between:

a) Network Rail and third parties;

b) areas controlled by different Section Managers;

c) areas controlled by different Maintenance Engineers;

d) routes; and e) regions

NR/L2/MTC/PL0175	Infrastructure Maintenance Planning Handbook	Compliance	Replaces
	Issue 7; Sep 20	05/12/20	NR/L3/MTC/PL0175 lss 6; Mar 18

This manual with its modules comprises issue 5 of the Infrastructure Maintenance Planning Handbook The handbook establishes consistent national planning rules and guidance for Infrastructure Maintenance.

NR/L2/MTC/PL0175/	Document Title	Issue	Issue Date
01	Handbook – Planning Introduction and Guidance	3	Sep 2020
02	Maintenance Processes for Planning	3	Sep 2020
03	Weekly Section Planning Meeting	3	Sep 2020
04	Daily and Weekly Visualisation Control Room Meetings	2	Mar 2018
05	Planning Line Blockages	2	Mar 2018
06	Guidance on Safety Critical Roles in Possessions or Worksite	2	Mar 2018

This document defines the process for planning and reporting of planned assurance inspections and site surveillance which form part of the Level 1 assurance regime and are carried out to check that formal controls are being implemented correctly and unsafe acts or conditions are identified and corrected in order to deliver compliance and continual improvement for the business function.

	Level 3			
NR/L3/MTC/CP009	COVID-19 Contingency Plan: Safe Working Practices Issue 8; Feb 21	Compliance 15/02/21	Replaces NR/L3/MTC/CP009 Iss 7; Nov 20	
The purpose of this document is to provide instruction for protecting our workforce and implementing consistent safety measures in line with the UK Government's guidelines on protection controls and social distancing measures following the outbreak of COVID-19.				

NR/L3/MTC/EN0099	Protected Sites and Species Management Issue 2; Jun 08	Compliance 26/08/08	Replaces NR/PRC/MTC/EN0099 lss 1; Jul 06

The purpose of this procedure is to define operational requirements to ensure compliance with legislation and to prevent damage to both protected sites and species. This document complements Network Rail's biodiversity action plan that provides practical guidance on good management practices that maintain biodiversity.

NR/L3/MTC/EN0105	Pest Management Issue 2; Jun 08	Compliance 26/08/08	Replaces NR/PRC/MTC/EN0105 Issue 1; Jul 06
		20,00,00	

The purpose of this procedure is to outline the management mechanisms for the types of pests commonly encountered on Network Rail land by the maintenance function.

NR/L3/MTC/EN0225	Environment Management System for Infrastructure	Compliance	Replaces
	Maintenance Issue 1; Jun 12	01/09/12	NR/L3/MTC/EN0123 Issue 2; Jun 08

The purpose of this standard is to outline how to comply with Network Rail's Environment Management System as specified in NR/SP/ ENV/001 Corporate Environment Manual and also meets the requirements of BS EN ISO 14001: 2004 Environmental Management Systems – Requirements with guidance for use.

**Associated Document** 

NR/L3/MTC/EN0225/	Module			Issue	Issue Date
DEP	Environment Management System for Infrastructure Maintenance : Depot Environment Pack			1	Jun 2012
NR/L3/MTC/EP0036	Preventive Maintenance of Operational Plant, 25kV Distribution, ETE and ETM Assets Issue 2; Aug 08	Compliance 26/08/08	Replaces NR/PRC/MTC/El	P0036 Iss	s 1; Dec 05

The purpose of this document is to define the roles and responsibilities in the planning of routine maintenance activities of operational plant, 25kV distribution, Electric Track Equipment (ETE) and Electric Track Maintenance (ETM) assets to fit in with the national planning process and timescales in accordance with NR/SP/MTC/0056 "Specification for: Work and possession planning for the railway infrastructure (meetings management pack)".

NR/PRC/MTC/EP0037 Iss 1; Dec 06

#### NR/L3/MTC/EP0037 Review and Commit Planned Work Issue 2; Aug 08 Compliance Replaces

This procedure describes the process of obtaining the outline work plan from Ellipse, reviewing the outline plan and confirming what tasks are to be carried out during the week under review.

26/08/08

	Do Maintenance Task Issue 2; Aug 08	Compliance	Replaces
NR/L3/WITC/EF0030	Do Maintenance Task Issue 2, Aug 00	Compliance	Replaces
		26/08/08	NR/PRC/MTC/EP0038 Iss 1; Dec 06

The purpose of this document is to describe what must be done by any person carrying out a maintenance task on any of Network Rail's operational electrification and plant assets.

The purpose of this document is to define the process for urgent corrective maintenance of Network Rail electrification & plant assets.

NR/L3/MTC/EP0140	Procedure for Creating a Technical Query Issue 2; Aug 08	Compliance	Replaces
		26/08/08	NR/PRC/MTC/EP0140 lss 1; Jul 06

The purpose of this document is to describe the procedure for managing the creation and response of technical queries.

NR/L3/MTC/EP0141	3 Phase High Voltage Outage Management Issue 2; Aug 08	Compliance	Replaces
		26/08/08	NR/PRC/MTC/EP0141 Issue 1; Apr 07

The purpose of this document is to define the roles and responsibilities in the planning and execution of maintenance activities on 3 phase high voltage electrical equipment to ensure supplies are maintained to the operational railway whilst traction power equipment is removed from service, and to enable Network Rail's contractual obligations to its electricity suppliers to be met.

NR/L3/MTC/EP0143	Inspection and Maintenance of OLE Issue 2; Jun 08	Compliance	Replaces
		26/08/08	NR/PRC/MTC/EP0143 Iss 1; Dec 05

The purpose of this document is to define the roles and responsibilities in the planning of routine inspection and maintenance activities of Overhead Line Equipment assets to fit in with the national planning process and timescales as described in NR/SP/MTC/0056 "Specification for: Work and possession planning for the railway infrastructure (meetings management pack)."

NR/L3/MTC/EP0152	Working on or Adjacent to Conductor Rail Issue 5; Dec 11	Compliance	Replaces
		01/03/14	NR/L3/MTC/EP0152 Iss 4; Mar 10

This standard details the process for planning safe access for Infrastructure Maintenance staff and / or contractors working on or adjacent to conductor rail(s).

NR/L3/MTC/EP0184	The Removal and Reporting of OLE Defects by the OCR	Compliance	Replaces
	Team Issue 1; Jun 08	26/08/08	New at Issue 68

This document details the procedure to be followed to make sure that in any Overhead Conditions Renewals (OCR) work areas, the OCR team have full visibility of all associated high level OLE defects in the Ellipse maintenance job bank and where any defects are removed from the line, that these defects area recorded and formally closed out.

NR/L3/MTC/EP0185	OCR Incident Support for LNW Route E&P Engineers	Compliance	Replaces
	Issue 1; Jun 08	26/08/08	New at issue 68

This document details London North Western Route's strategy to deliver level 3 and 4 incident support by the OCR team to incidents involving OHL equipment

NR/L3/MTC/EP0187	The Collection and Recording of E&P Condition Data	Compliance	Replaces
	Issue 2; Jun 08	26/08/08	NR/L3/MTC/EP0187 Iss 1; Sep 07

This document details the procedure to be followed to ensure that electrification and plant assets undergo condition assessments at the correct frequency and in accordance with the methodology specified in work instructions NR/L3/ELP/27237, NR/L3/ELP/27240 and NR/L3/ELP/27241.

NR/L3/MTC/EP0189	Overhead Condition Renewals (OCR) - Allocation Design	Compliance	Replaces
	Issue 1; Jun 08	26/08/08	New at issue 68

The purpose of this document is to detail the extent of design activities undertaken by the OCR team and the design control procedures employed by the team in association with these activities.

NR/L3/MTC/EP0196	Management and Control of Projects by the OCR Team	Compliance	Replaces
	Issue 1; Jun 08	26/08/08	New at Issue 68

The purpose of this procedure is to detail the systems and processes utilised for the management and control of renewal projects delivered by the Overhead Condition Renewals (OCR) team.

Replaces

#### NR/L3/MTC/EP0232 OCR Team Materials Process Issue 1; Sep 10 Compliance

04/09/10 New at Issue 77

This document details the procedure to be followed to make sure that correct materials are made available for specific worksites

NR/L3/MTC/II0219	Intelligent Infrastructure Remote Condition Monitoring	Compliance	Replaces
	Manual Issue 3; Mar 20	05/09/20	NR/L3/MTC/II0219 lss 2; Dec 18

This document provides a process for installation, use and management of II RCM remote condition monitoring systems of infrastructure assets so they are used in a correct and consistent manner to:

a) enable proactive maintenance of Network Rail assets to be undertaken based on historic performance data so that the performance of the asset continues to meet its specified level; and

b) deliver improved fault finding on failed or failing assets through identifying in specific cases the system or component that has failed, thereby directing the fault staff to this component, resulting in reduced unavailability of the system or equipment.

NR/L3/MTC/II0219/	Module	Issue	Issue Date
01	Design, Configuration, Installation, Commissioning and Calibration of Intelligent Infrastructure Remote Condition Monitoring	3	Mar 2020
02	Management of Alerts and Alarms from Remote Condition Monitoring	3	Mar 2020
03	Maintenance of Assets Fitted with Remote Condition Monitoring	3	Mar 2020

 
 NR/L3/MTC/MG0020
 Management of Amey 3rd Line HABD Support Contract Issue 2; Aug 08
 Compliance 26/08/08
 Replaces

 NR/PRC/MTC/MG0020 Iss 1; Feb 06
 NR/PRC/MTC/MG0020 Iss 1; Feb 06
 NR/PRC/MTC/MG0020 Iss 1; Feb 06
 NR/PRC/MTC/MG0020 Iss 1; Feb 06

This document is to ensure that the Amey 3rd line HABD support contract is reviewed both commercially and technically within the year.

NR/L3/MTC/MG0021	Corrective Maintenance (Faulting) of Operational Telecoms	Compliance	Replaces
	Assets Issue 2; Aug 08	26/08/08	NR/PRC/MTC/MG0021 Iss 1; Oct 05

The purpose of this document is to define the process for corrective maintenance of Network Rail operational telecoms assets. It applies to all maintenance technical disciplines.

NR/L3/MTC/MG0043	Audit Protocol Preparation Within Maintenance Organisation	Compliance	Replaces
	Issue 3; Dec 08	01/03/09	See below

**Replaces:** NR/L3/MTC/MG0043 Iss 2; Jun 08, NR/L3/MTC/MG0044 Iss 2; Jun 08, NR/L3/MTC/MG0045 Iss 2; Jun 08 The procedure establishes arrangements for managing the biennial audits of the Maintenance Delivery Units which are part of Network Rail's National Core Audit Programme.

NR/L3/MTC/MG0063	Procedure for the Requisitioning of Railway Spares	Compliance	Replaces
	Issue 2; Jun 08	02/08/08	NR/PRC/MTC/MG0063 Iss 1; Apr 06

This procedure details the processes to be followed when requisitioning railway spares and consumables via the Exel Integrator system.

NR/L3/MTC/MG0082	Managing Claims Within Maintenance Organisation	Compliance	Replaces
	Issue 2; Jun 08	02/08/08	NR/PRC/MTC/MG0082 lss 1; Jun 06

To ensure when damage to the infrastructure is caused by a third party, the incurred cost of remedial work, plant and materials is recorded and collated so that claims can be processed by Network Rail for re-imbursement. Third party incidents are identified from the Integrated Fault Control (IFC) log.

NR/L3/MTC/MG0164	Exploiting New Technology Issue 2; Jun 08	Compliance	Replaces
		02/08/08	NR/PRC/MTC/MG0164 lss 1; Jun 07

This procedure sets out the process and controls for the introduction of new technology into the Maintenance Function within Network Rail, including sponsorship, research and development.

NR/L3/MTC/MG0173	Monitoring of Spoken Safety Communications	Compliance	<b>Replaces</b>
	Issue 3; Jun 19	07/09/19	NR/L3/MTC/MG0173 lss 2; Mar 18

This document supports the delivery of NR/L2/OPS/037 and provides a process to mitigate risks to Network Rail caused by inadequate communication.

NR/L3/MTC/MG0176 El	Ilipse Management Handbook Issue 6; Sep 20	Compliance 05/12/20	<b>Replaces</b> NR/L3/MTC/MG0176 lss 5; Mar 17
---------------------	--	------------------------	---

Ellipse is Network Rail's primary asset register and Maintenance Work Management system. It is used by the Maintenance function to record details of cyclic tasks, work arising and other work.

NR/L3/MTC/MG0176/	Title (and any applicable Letters of Instruction)	Issue	Issue Date
<del>01</del>	Purpose, Scope, Definitions and Abbreviations	4	<del>Sep 2010</del>
02	Business Rules for the use of Ellipse	5	Mar 2017
03	Ellipse Data Requirements for WAIFs	4	Mar 2017
05	Key Performance Indicator Reports	4	Sep 2020
06	Weekly Compliance Reporting	3	Sep 2010

NR/L3/MTC/MG0176/	Title (and any applicable Letters of Instruction)	Issue	Issue Date
07	KPI Reports - Examples	2	Sep 2010
08	Work Management Reporting Tools	3	Sep 2010
09	Work Management Reporting Tools – Report Examples	3	Sep 2010
10	Assets Out of Use Recording and Reporting	1	Mar 2017
11	Prioritisations, Reprioritisations and Cancellations	1	Mar 2017
	·		* = Withdrawn

NR/L3/MTC/MG0180	Maintenance Compliance Indicator Reporting Issue 3; Sep 18	Compliance	Replaces
		01/12/18	NR/L3/MTC/MG180 2; Jun 09

The purpose of this document is to provide a process for the reporting of the maintenance compliance indicators at all levels throughout the business. Maintenance compliance indicators are defined by each Professional Head [Discipline] to manage areas of significant risk to the business

NR/L3/MTC/MG0183	Maintenance Timesheet process Issue 2; Jun 08	Compliance 26/08/08	<b>Replaces</b> NR/L3/MTC/MG0183 lss 1; Mar 08
		20,00,00	· ·

The purpose of this procedure is to improve the quality and consistency in timesheet reporting provided by frontline Maintenance staff in support of the Productivity Framework. It does this by identifying who is responsible for the various stages during the submission and processing of timesheets and when they need to do this by

NR/L3/MTC/MG0194	Management of Third Party Complaints Issue 4; Dec 18	Compliance	Replaces
		02/03/19	NR/L3/MTC/MG0194 Iss 3; Mar 12

The purpose of this document is to provide a process for Infrastructure Maintenance (IM) to assist in delivering Network Rail's Contacts & Communities Key Performance Indicator relating to managing Service Requests arising from third party enquiries received by the National Helpline.

NR/L3/MTC/MG0197	Power Supply Outage Management Issue 2; Jun 12	Compliance	Replaces
		02/06/12	NR/L3/MTC/MG0197 Iss 1: Sep 11

The purpose of this Network Rail standard is to specify the key activities within the power outage management process.

NR/L3/MTC/MG0210	Management of Maintenance Work Within a Worksite to	Compliance	Replaces
	Prevent a Possession Overrun Issue 3: Jun 19	07/09/19	NR/L3/MTC/MG0210 Iss 2; Sep 10

This document describes the procedure for identifying works which import a level of risk and how this risk is mitigated or controlled to prevent or reduce the impact of a possession overrun.

□ < 1 Additional video available, see page 15 for further information.

NR/L3/MTC/MG0213	Index of Standard Maintenance Forms Issue 17; Mar 21	Compliance	Replaces
		05/06/21	NR/L3/MTC/MG0213 Iss 16; Sep 20

This standard provides the index and version control to the Standard Maintenance Forms

NR/L3/MTC/MG0214	Critical Asset – Repeat Failure Escalation Process	Compliance	Replaces
	Issue 2; Dec 18	02/03/19	NR/L3/MTC/MG0214 Iss 1; Dec 09

This procedure mandates the escalation process for managing the repeat failure of designated critical assets within a Route Delivery Unit.

NR/L3/MTC/MG0217	Infrastructure Maintenance Engineering Management Plan	Compliance	Replaces
	for Projects Issue 1; Dec 10	05/03/11	New at Issue 78

This document specifies how Infrastructure Maintenance comply with NR/L2/INI/02009 Engineering Management for Projects. It shall be read in conjunction with NR/L2/INI/02009

NR/L3/MTC/MG0221	Network Operations Non-Operations Staff Management Self	Compliance	Replaces
	Assurance Procedure Issue 5; Sep 18	01/12/18	NR/L3/MTC/MG0221 Iss 4; Jun 16

To mandate the arrangements and set out the framework of self-assurance in the Network Operations function for non-operations staff.

NR/L3/MTC/MG0224	Infrastructure Maintenance Process for the Management	Compliance	Replaces
	of Fatigue and Control of Working Hours for Employees	03/09/11	NR/L3/ERG/004 Iss 1; Mar 09
	Undertaking Safety Critical Work Issue 1; Jun 11		NR/L3/ERG/07 lss 1; Dec 10

This standard defines the requirements for managing fatigue and working hours for Infrastructure Maintenance employees, and those employed under contract by Infrastructure Maintenance, who undertake safety critical work. Its purpose is to reduce the risks to health and safety that are associated with working patterns, shift work and excessive working hours.

NR/L3/MTC/MG0229	Infrastructure Maintenance Restructure - Cross Boundary	Compliance	Replaces
	Working for S&T Response Issue 2; Sep 10	05/03/11	

The Maintenance function restructure (Phase 2bc) has included a review and optimisation of the national signalling maintenance response organisation. Signalling maintenance response teams shall now be required to respond to failures on areas where they may not be currently familiar.

This standard is principally aimed at Infrastructure Maintenance Delivery Managers, Infrastructure Maintenance Engineers, Signalling & Telecoms Maintenance Engineers (S&TME), Route Control Managers, Incident Controllers, Section Manager [Signalling], Section Supervisor [Signalling], and Signalling Maintenance Response Team Leaders.

NR/L3/MTC/MG0230	Infrastructure Maintenance Restructure – Competency Matrix	Compliance	Replaces
	Issue 2; Dec 10	05/03/11	NR/L3/MTC/TE0230 lss 1*

The procedure requires Line Managers to review the master competency matrix and create a bespoke 'section competency profile' for each of the roles within their section. This shall be based on the requirements of master competency matrix, company standards and business needs. The section competency profile shall be used to denote the required competencies against which each post holder may be assessed.

NR/L3/MTC/MG0231	Infrastructure Maintenance Restructure - Implementing	Compliance	Replaces
	Hosting Issue 2; Sep 10	05/03/11	NR/L3/MTC/TE0230 Iss 1*

This 'How to' guide gives details of the process to be followed to introduce a hosting arrangement between delivery units or specialist suppliers for maintenance and life extension/renewals activities.

\*Not formally Issued

NR/L3/MTC/OTP0233	Rail Grinding Through Obstacles and Lineside Furniture	Compliance	Replaces
	Areas (In Traffic) Issue 1; Dec 20	06/03/21	New at Issue 118

This document sets the process for rail grinding through rail mounted equipment to address compatibility issues between rail mounted equipment installed in accordance with GIRT/7073 Issue 2, figure A.2 and the required grinding envelope specified to achieve NR1 and NRHR1 rail profiles in order to control the risk of striking rail mounted equipment at the lower regions of grinding activity when grinding trains encroach the area available for all infrastructure.

NR/L3/MTC/PL0067	Highways Interface Planning in Infrastructure Maintenance	Compliance	Replaces
	Issue 3; Mar 09	07/03/09	NR/L3/MTC/PL0067 lss 2; Jun 08

This procedure defines the process for complying with highways legislation for maintenance work that occupies or closes publicly maintained highways.

NR/L3/MTC/PL0095	Planning of Overhead Line Condition Renewals	Compliance	Replaces
	Issue 2; Aug 08	26/08/08	NR/L3/MTC/PL0095 Iss 1; Jun 08

The purpose of this document is to standardise the process, roles and responsibilities for the planning of Overhead Line Condition Renewals (OCR) activities on Network Rail Infrastructure.

NR/L3/MTC/PL0151	Works Planning Using PossMan Issue 3; Jun 09	Compliance	Replaces
		05/09/09	NR/L3/MTC/PL0151 lss 2; Aug 08

This standard maintenance procedure describes the national process for planning of work requiring track access on the railway using the PossMan software tool. In this document, 'track access' refers to possessions that affect the running of booked services. PossMan allows Infrastructure Maintenance to plan the work within access and secure the required resources. PossMan gives users accurate possession-related data with the minimum of manual intervention.

NR/L3/MTC/PL0159	Short-term Works Planning in Infrastructure Maintenance	Compliance	Replaces
	Issue 3; Jun 09	05/09/09	NR/L3/MTC/PL0159 lss 2; Aug 08

This standard maintenance procedure describes the national process for short-term planning of maintenance work on the railway infrastructure and details individual responsibilities from the issuing of the Confirmed Period Possession Plan to the completion and closure of the work.

NR/L3/MTC/PL0160	Medium-term Works Planning in Infrastructure Maintenance	Compliance	Replaces
	Issue 3; Jun 09	05/09/09	NR/L3/MTC/PL0160 lss 2; Aug 08

This standard maintenance procedure describes the national process for medium-term planning of maintenance work on the railway infrastructure and details individual responsibilities from the briefing of the Annual Integrated Work Plan to the Infrastructure Maintenance Delivery Unit at QT-38 to the issue of the quarterly plan on or beforeT-26

NR/L3/MTC/PL0211	Planning of Engineering Access & NDS-Supplied Resource	Compliance	Replaces
	for Infrastructure Maintenance Delivery Units Issue 1; Jun 09	05/09/09	NR/L3/TRK/3220 lss 3; Aug 08

This standard defines how Infrastructure Maintenance Delivery Units apply, negotiate, confirm and change requests for the Planning of Engineering Access & NDS-Supplied Resource in accordance with NDS standard NR/L2/NDS/202.

#### NR/I 3/MTC/PI 0215 Communicating with the Public Issue 1: Mar 10 omplianco

NR/L3/MTC/PL0215	Communicat	ing w	ith the	Public	c Issue 1;	Mar 10	<b>Compliance</b> 05/06/10	<b>Replaces</b> New at Issue 75	

This document details the process and requirements for public communication associated with infrastructure work that may cause public enquiries or complaints. Work that can cause a nuisance to the public in the immediate vicinity of the work or access points include: · High Visual Impact e.g. fencing erection, structure erection, depot alterations, vegetation removal

- High Nuisance e.g. noise, light, heavy plant movement •
- High Environmental Impact e.g. vegetation removal, permanent lighting ٠

NR

R/L3/MTC/RCS0216	,	 Replaces NR/L3/MTC/RCS0216 Iss 19; Dec 20

This standard provides the index and version control of risk control sheets that mitigate risks associated with general activities, general hazards, small plant, mobile plant, live working and functional activities (track/signalling etc) within Maintenance.

Each risk control sheet provides a summary of the key hazards and controls identified within a standard work activity risk assessment. Risk control sheets standardise safe working arrangements across Network Rail's Maintenance function. The RCS format is the preferred means to communicate risk controls to work teams

NR/L3/MTC/RCS0216/	Title (and Sections, if applicable)	Issue	Issue Date
DP01	Working on or Near High Voltage Non-Traction Distribution Equipment (Contains PowerPoint Briefing)	4	Mar 2020
DP02	Working on Protection and SCADA Control Systems	3	Sep 2017
DP10	Working on Low Voltage Electrical equipment	5	Mar 2018
DP20	Working on Mechanical Equipment	2	Mar 2012
DP21	Lowering and Raising Hinged Columns	2	Mar 2012
DP30	Working on Gas Systems	2	Mar 2012
GA01	Work On Or Near The Line	4	Mar 2012
GA02	Incident Response	2	Mar 2012
GA03	LOWS - Use of the back pack aerial harness and ZPW or ZFH units. Use of Booster Aerial.	3	Jun 2014
GA04	Work In or Near Public Places	2	Mar 2012
GA05	Lone Working (IWA)	4	Sep 2017
GA06	Assisted Lifting	2	Mar 2012
GA07	Loading/Unloading Wagons and Vehicles	3	Jun 2014
GA08	Ground Penetration and Excavations	3	06/13
GA09	Entry Into Confined Spaces	2	Mar 2012
GA10	Working Over or Near Water	2	Mar 2012
GA11	Working with and Mixing Concrete	2	Mar 2012
GA12	Working on or near batteries	2	Mar 2012
GA13	Young Persons (aged 16-18), New Recruits & New & Expectant Mothers	2	Mar 2012
GA14	Attendant and Manual Operation of Level Crossings (Including Road Traffic Management)	2	Mar 2012
GA15	Operation of Manual/Powered Ground Frames and Manual/Powered Points	2	Mar 2012
GA16	Storage, transport and use of detonators	2	Mar 2012
GA17	Decanting Fuel and Fuelling Small Plant	3	Jul 2013
GA18	Working with on Track Machines	2	Mar 2012
GA19	Working with or near Mobile Plant	2	Mar 2012
GA20	Working Adjacent to DC Electrified Rails Risk Level 1-3	3	Dec 2013
GA21	Working Near Electrical Overhead Line Equipment	3	Jun 2017
GA22	Removal of Discarded Needles and Syringes	2	Mar 2012
GA23	Jet washing of level crossings	2	Mar 2012
GA24	Installation of troughing	2	Mar 2012
GA25	Line Sde Materials and Equipment	5	Jun 2015
GA26	Working on Network Rail Infrastructure between Pelaw and South Hylton (All Disciplines)	1	Mar 2012
GA27	Use of Jafco Concrete Lid Tilter	1	Mar 2012
GH01	Manual Handling	3	Mar 2012
GH02	Underfoot Conditions	3	Mar 2012
GH03	Biological & Chemical Hazards	3	Jun 2014
GH04	Working at Height	8	Jun 2020
GH05	Asbestos	2	Mar 2012
GH06	Working on or near HV/DC Cables/Cable Routes	1	Sep 2017
GHE01	Environmental – Invasive and Injurious Plants	2	Mar 2012
GHE02	Waste Storage and Segregation	3	Mar 2021
GHE03	NOISE - Working near homes / schools / hospitals	3	Mar 2021
GHE04	Working in or near Protected Sites	2	Mar 2012
GHE05	Refuelling	3	Mar 2021
GHE06	Storage of Oil, Lubricants and Chemicals	3	Mar 2021

NR/L3/MTC/RCS0216/	Title (and Sections, if applicable)	Issue	Issue Date
GHE07	Work that may Kill, damage animals and plants	2	Mar 2012
GHE08	Discharge to water	3	Mar 2021
LW01	Live Booster Transformer Oil Sampling	2	Mar 2012
LW02	Work on Signals Near Live OLE: CE45 & CE46	2	Mar 2012
LW03	Work on OLE Near to Live OLE	2	Mar 2012
LW04	Working Under Live OLE: Dumper Mounted RRV Cranes – Lifting Operations	3	Mar 2012
LW05	Working Under Live OLE: Mini Diggers changing Road crossing Panels	2	Mar 2012
LW06	Working Under Live OLE: 360 RRV Excavators	4	Jun 2017
MP01	Use and Control of On Track Plant	4	Jun 2017
MP02	Delivery, Collection and Safe Storage of OTP and Transit from storage Point to ON/OFF Tracking Point	3	Jun 2019
MP03	ON/OFF Cross Tracking Self Propelled OTP, RMMM, Trailers and Attachments	2	Mar 2012
MP04	Load / Unloading Materials and People onto OTP	2	Mar 2012
MP05	Transit of OTP With/Without Machine Controller Present	2	Mar 2012
MP06	Lifting and Thimbling Operations	2	Mar 2012
MP07	Use of OTP with Attachments	2	Mar 2012
MP08	Use of OTP for Excavation	2	Mar 2012
MP09	Use of Mobile Elevated Work Platform - Boom	4	Jun 2014
MP10	Use of Mobile Elevated Work Platform - Scissor	3	Mar 2012
MP11	Use of OTP with Drainage/Jetting Units	2	Mar 2012
MP12	Use of Motorised Trolleys	3	Mar 2012
MP12 MP13	Use of OTP for Flailing Operations	2	Mar 2012
MP13 MP14	Use of OTP Lorry	2	Mar 2012 Mar 2012
MP14 MP15		2	Mar 2012
	Use of OTP for Piling		
MP16	Driving and Operating a Flash Butt Welding Road/Rail machine	3	Mar 2012
MP17	Use of Rastic MK3 Rail Staightener Machine	2	Mar 2012
MP18	Use of Mini Tamper	2	Mar 2012
MP19	Use of Mini Stoneblower	2	Mar 2012
MP20	Use of Rozzi R53/LE Pincer Grab to Lift rails and Sleepers	2	Mar 2012
MP21	Use of Quick Hitch	2	Mar 2012
MP22	Use of Harsco Technologies Rail mover	3	Jun 2014
MP23	Use of Vacuum Lifting Device	2	Mar 2012
MP24	Machine Operator acting as a Machine Controller whe operating OTP	2	Mar 2012
MP25	Use of Rail Croppers for Scrap Rail recovery	2	Mar 2012
MP26	Use of Road Rail Drainage Machine	2	Mar 2012
MP50	Delivery and working Non rail Mounted Mobile Plant and Vehicles at Site of work	2	Mar 2012
MP51	Delivery and Working Non rail Mounted Plant to Depots	2	Mar 2012
MP52	Working of Non Rail Mounted Dumpers	2	Mar 2012
OCR01	Recovery and Running Out of Catenary and Contact Wire, Preparation and Clipping In of Catenary and Contact Wire	3	Mar 2012
OCR02	Inspection of Catenary and Contact wire	2	Mar 2012
OCR03	Supporting of Balance Weights	2	Mar 2012
OCR04	Autotransformer Bridge Drilling, Construction Tasks Using OTP	2	Mar 2012
OCR05	Construction work Within Tunnels using RRV/Wiring Train	2	Mar 2012
OCR06	Autotransformer Conductor Installation Tasks On OLE Using OFF TRACK PLANT	2	Mar 2012
OCR08	Construction Preparation work on OLE Using RRV	2	Mar 2012
OCR09	Construction Work On OLE Using RRV	2	Mar 2012
OCR10	Safe Access for Isolation of OLE	2	Mar 2012
OCR11	Unloading ballast from Sidetipper or Autoballaster	1	Jun 18
DCR12	Switch and Crossing Panel Vehicles (SPVC Tilting Wagons)	1	Jun 18
DCR13	Rail Milling and Grinding Truck	1	Jun 18
OCR14	Continuous Welded Rail (CWR) delivery by Rail Delivery Train (RDT)	1	Jun 18
OCR15	Working with On Track Machines, Tamper, Ballast Regulator, Stoneblower	1	Jun 18
DCR16	Working with On Track Machines, Rail Grinding and Support Teams	1	Jun 18
DCR17	Working with On Track Machines, Rail Grinders	1	Jun 18
DCR18	Continuous Welded Rail (CWR) delivery/recovery by Long Welded Rail Train (LWRT)	1	Jun 18
OLE01	Ground Level Work with OLE Live, Replacement of APC Magnet, ground Level Bonding	2	Mar 2012
OLE02	Working on Red Bonds/Impedance Bonds	2	Mar 2012 Mar 2012
DLE03	Isolation and Earthing of OLE	3	Jun 2012
OLE04	Removal of obstacles from Live OLE (including icicles)	2	Mar 2012

NR/L3/MTC/RCS0216/	Title (and Sections, if applicable)	Issue	Issue Date
OLE05	Taking Heights and Staggers with OLE Live	2	Mar 2012
OLE06	High Level OLE Work	3	Mar 2012
DLE07	Dismantling of OLE and Work Under Tension	3	Mar 2012
DLE08	Running Out of OLE Conductors	2	Mar 2012
DLE09	Vegetation Clearance	3	Mar 2012
OLE10	Rapid Response to Damaged OLE	5	Jun 2020
OLE11	Temporary Bonding	2	Mar 2012
DLE12	OLE Insulator Replacement	2	Mar 2012
OLE13	OLE Balance weight Fault Rectification	2	Mar 2012
OLE14	Use of Pole Mounted Live Line Equipment	6	Jun 2019
OLE15	Use of Stranded Conductor Clamp	1	Mar 2012
OLE16	Use of Powered Tirfor & Dynafor	2	Jun 2014
OLE17	Work associated with the Sunderland Direct Metro System when there are impedance and/or continuity Bonds damaged, missing or disconnected	1	Mar 2012
OLE18	OLE Lifting Activities	2	Oct 2014
OLE19	On/Off Tracking, Travelling and Working under a LOAC	1	Jun 2017
OT01	Inspect Vegetation	2	Mar 2012
OT02	Inspect, Maintain , Repair, Renew Fencing and Other Boundary Measures	2	Mar 2012
DT03	Inspect, maintain Cess path, walking Route, Access Point	2	Mar 2012
DT04	Inspect, maintain, Repair Level crossing	2	Mar 2012
DT05	Inspect, Maintain Drainage Including Rodding and Jetting	2	Mar 2012
DT06	Maintain Vegetation – Mechanised Flailing, Mowing, Mulching, Cutting	3	Mar 2012
ОТ07	Maintain Vegetation – Mechanised Weedspraying	3	Mar 2012
OT08	Maintain Vegetation – Motor Manual Chipping	5	Jun 2018
OT09	Maintain Vegetation – Motor Manual – Brush Cutting/Scrub Clearance	4	Mar 2012
DT10	Maintain Vegetation – Manual Weed Spraying	2	Mar 2012
DT11	Maintain Vegetation – Manual Tree Climbing	3	Mar 2012
OT12	Maintain Vegetation – Motor Manual Stump Grinding	3	Mar 2012
DT13	Maintain Vegetation – Motor Manual Tree Felling	3	Mar 2012
OT14	Maintain Vegetation – Motor Manual Cutting/Pruning	5	Mar 2012
OT15	Maintain Painting, Clearing Graffiti	2	Mar 2012
OT16	Maintain Litter Clearance, Fly Tipping Collection Clearance	2	Mar 2012
OT17	Maintain Vermin Control	2	Mar 2012
OT18	Maintain/Renew Signage	2	Mar 2012
OT19	Scrap removal Manual and Mechanised	2	Mar 2012
OT20	Access Improvement using Tarmac	1	Mar 2012
OT21	Maintain Vegetation – Mechanised BRACKE 16A/ Cutting shredding/chipping	1	Mar 2012
OT22		1	Mar 2012
PR01	Bitumen Boiler Usage	2	Mar 2012
PR02	Carpentry and Joinery	2	Mar 2012
PR03	Demolition of Structure	2	Mar 2012
PR04	Dry Lining	2	Mar 2012
PR05		2	
	Falsework		Mar 2012
PR06	Glazing	2	Mar 2012
PR07	Lead Work	2	Mar 2012
PR08	LPG/Gas Welding Use and Storage	2	Mar 2012
PR09	Painting	2	Mar 2012
PR10	Plumbing	2	Mar 2012
PR11	High Pressure/Steam Washing	2	Mar 2012
PR12	Stonwork/Brickwork/Blockwork	2	Mar 2012
PR13	Drainage/Toilets/septic Tanks	2	Mar 2012
PR14	Access/Egress	2	Mar 2012
PR15	Fixed Scaffolding/Platform	2	Mar 2012
SIG01	Working on Signals (Semaphore & Coloured Light), includes working on Signal Post and Gantry	3	Jul 2013
SIG02	Working on Point Equipment( Powered and Mechanical)	4	Jul 2013
SIG03	Working on Train Detection, Track Circuits and Bonds	2	Mar 2012
SIG04	Working on Train Protection Equipment	2	Mar 2012
SIG05	Working on Electrical apparatus (relay Rooms, REBs, IECCs and location cases	2	Mar 2012
SIG06	Working in Signal boxes	2	Mar 2012

### MTC Level 3

NR/L3/MTC/RCS0216/	Title (and Sections, if applicable)	Issue	Issue Date
SIG07	Working on Oil Lamps	2	Mar 2012
SIG08	Working on Ground Frames	2	Mar 2012
SIG09	Working on Level Crossings	2	Mar 2012
SIG10	Working on Signal wire Runs, Rodding, Treadles and Plungers	3	Jul 2013
SIG11	Working on Control and Interface Systems	2	Mar 2012
SIG12	Working on Hot Axle Box Detectors	2	Mar 2012
SIG13	Repairing and Jointing Cables	2	Mar 2012
SIG14	Working on CCTV Equipment	2	Mar 2012
SIG15	Working on Lineside Services, Cable Routes and Troughing	3	Jul 2013
SIG16	Working on Miscellaneous Signalling Equipment	2	Mar 2012
SP01	Use of Abrasive Wheels and Angle Grinders	3	Jun 2014
SP02	Use of Chainsaws	3	Mar 2012
SP03	Use of Cartridge Tools	2	Mar 2012
SP04	Use of Hand Held Power Tools	2	Mar 2012
SP05	Use of Cable Avoidance Tool (CAT)	2	Mar 2012
SP06	Use of Cobra TT / Hilti TE905 Tamping Hammers	3	Mar 2012
SP07	Use of Iron Men	2	Mar 2012
SP08	Use of Manual Trolleys / Rail Skate / Scooter	2	Mar 2012
SP09	Use of Impact Wrench	2	Mar 2012
SP10	Use of Rail & Non-Rail Disc Cutters	4	Jun 2014
SP 11	Use of Jacks	2	Mar 2012
SP12	Use of Portable and Welding Generators	2	Mar 2012
SP12 SP13	Use of Permaguip / Geismar THR542 Stressing Equipment	3	Mar 2012
SP13 SP14	Use of Rail Grinders	3	
			Sep 2018
SP15	Use of Rail / Sleeper Drill	2	Mar 2012
SP16	Use of Site Lights	3	Mar 2012
SP17	Use of Rail Mounted Coachscrewing Machines	2	Mar 2012
SP18	Use of Rail Mounted Clipping Machines	3	Mar 2012
SP19	Use of Hydraulic Crimping Equipment	2	Mar 2012
SP20	Use of Weld Trimmer	2	Mar 2012
SP21	Use of Brush Cutter / Strimmer / Hedge Trimmer / Mechanised Pole Saw	5	Sep 2020
SP22	Use of Electrode Ovens	2	Mar 2012
SP23	Use of Cold Bolt Expansion Equipment	2	Mar 2012
SP24	Use of Huck Gun	2	Mar 2012
SP25	Use of Hydraulic Power Packs	2	Mar 2012
SP27	Use of Trolley Mounted Gas Cylinder Frames	2	Mar 2012
SP28	Use of Weld Alignment Devices	2	Mar 2012
SP29	Use of Power Liner	1	Mar 2012
SP30	Use of Leaf Blower	1	Jun 2014
SP31	Safe Use of Bitumen Boilers when Working on Longitudinal Timbers	1	Dec 2020
TA01	Working On or Near Electrical Overhead Line Equipment under NR/L3/ELP/25000 for Trial Areas	1	Sep 2019
TEL01	Cable Routes	3	Jul 2013
TEL02	Copper, Fibre Optical Cables	2	Mar 2012
TEL03	PETS	2	Mar 2012
TEL04	Radio Systems	2	Mar 2012
TEL05	Concentrators/Power Systems	2	Mar 2012
TEL06	Cable Distribution Frames and Location cases	2	Mar 2012
TEL07	Earth and Screening Systems	2	Mar 2012
TEL08	Control Systems	2	Mar 2012
TEL09	Lineside, non linesidephones, Plug Points and Tunnel Emergency Communication Systems (Pinch Wires)	2	Mar 2012
TEL10	Digital Transmission systems	2	Mar 2012
TEL11	Equipment Rooms, REBs and FTN Sites	2	Mar 2012
TEL12	Station Information & Security Systems (SISS) and DOO Systems	2	Mar 2012
TEL13	Working in Attics and Roof Spaces	2	Mar 2012
TEL14	Climbing/Working up masts, Aerials or Poles	2	Mar 2012
TEL15	Staple gun	2	Mar 2012
TEL16	Water pumps	2	Mar 2012
TEL17	Grease Filled Joints	2	Mar 2012 Mar 2012

NR/L3/MTC/RCS0216/	Title (and Sections, if applicable)	Issue	Issue Date
ТК00	Generic Track Risks	2	Mar 2012
TK01	Track Patrol – Foot and Mechanical	2	Mar 2012
TK02	Track Inspections – Includes Longitudinal Timber and Flood	2	Mar 2012
TK10	Unloading Ballast – Manually, from Train or OTP	2	Mar 2012
TK11	Working with Ballast - Regulate, Glue, Shoulder Clean, Contaminate, & Wet Beds	3	Mar 2012
TK12	Use of Automatic Ballast Sampler	1	Mar 2012
TK20	Fix/Fit/Remove Guage Stop Ends, restraint Plates and Tie and Stretcher Bars	3	Jun 2014
TK30	Ultrasonic Testing	3	Jun 2014
TK31	Magnetic Particle/Liquid Penetrant Testing	2	Mar 2012
TK40	Working with Rail- Jointed, Check and CWR	4	Mar 2021
TK41	Adjust Rail Expansion Gap and Switch	2	Mar 2012
TK42	Stressing CWR and stress monitoring (Not CWR)	2	Mar 2012
TK43	Pull Through and Plug Timber	2	Mar 2012
TK44	Stone Blowing Hand Held	2	Mar 2012
TK45	Rail Mounted Lubricators and Cold Bolt hole Expansion	2	Mar 2012
TK46	Track Geometry marking - Paint	2	Mar 2012
TK48	Cold Bolt Hole Expansion	1	Mar 2012
TK49	Remove Frozen Pandrol Clips	4	Sep 2020
TK50	Working with Switches and Crossings	4	Jun 2014
TK51	S&C Cast Crossing Crack Monitoring	2	Mar 2012
TK52	Renew Crossing, Half Set of Switches and Check Rails	2	Mar 2012
TK53	Change Bearers Timber and Concrete	2	Mar 2012
TK54	Change Sleepers Timber and Concrete	3	Mar 2012
TK55	Switch Diamond – White Paint	3	Jun 2014
TK61	Alumino Thermic Welding	4	Mar 2021
TK62	Electric Arc Welding	3	Sep 2019
TK63	Erection, Dismantling and Use of Welding Tents/Umbrella and Support clamp	2	Mar 2012
TK64	Oxygen Fuel Gas Cutting and Heating	3	Sep 2019
TK65	Unkeying Rails Using a Hammer	1	Sep 2020

#### NR/L3/MTC/SE0089 New Starters Mentoring (Passport Scheme) Issue 2; Jun 08

2; Jun 08 **Compliance** 26/08/08

Replaces NR/PRC/MTC/SE0089 lss 1; May 06

The purpose of this procedure is to ensure that the Maintenance function:

fully understands the implications of new employees' perception of risk.

• understands and manages the needs of new employees.

· correctly incorporates new employees into the workforce, allowing them the time and variety of work to increase their experience levels.

• identifies inability within a new or transferred member of staff to comply with the requirements of company and Railway Group requirements in an environment which exposes them to the minimum of risk.

NR/L3/MTC/SE0090	Health & Safety Notice Boards Issue 3; Jun 10	<b>Compliance</b> 04/09/10	Replaces NR/L3/MTC/SE0090 lss 2; Jun 08
------------------	---	----------------------------	--

This document details the minimum requirements for Health & Safety Notice Boards and offers a standardised approach to the content of Health and Safety Notice Boards. The document aims to provide a consistency of approach to the presentation of Health and Safety information to Network Rail Maintenance staff

NR/L3/MTC/SE0091	Worksafe Review Procedure Issue 2; Jun 08	Compliance	Replaces
		26/08/08	NR/PRC/MTC/SE0091 Iss 1; Jun 06

This document is to provide maintenance staff, either directly employed by Network Rail or via a third party, with a mechanism to deal with the review of situations where staff had felt that they or others may have been in serious or imminent danger and have used the Network Rail worksafe procedure NR/SP/OHS/00112.

NR/L3/MTC/SE0115	Confined Spaces – Working and Entry Procedure	Compliance	Replaces
	Issue 2; Jun 08	26/08/08	NR/PRC/MTC/SE0115 Iss 1; Feb 06

This procedure defines the actions and controls to be applied before entering any Confined Space, to ensure the work can be carried out safely and without risk of injury or death.

NR/L3/MTC/SE0116	Work Activity Risk Management Issue 2; Jun 08	Compliance	Replaces
		26/08/08	NR/L3/MTC/SE0116 Iss 1; Dec 07

This procedure describes the process by which the Maintenance function will:

assess new risks for routine and non-routine work activities carried out in Maintenance

document and make available the findings from those risk assessments to Maintenance employees

• ensure the principles described in NR/SP/OHS/00102 are applied when carrying out Risk Assessments for new tasks in Maintenance

NR/L3/MTC/SE0120	Supply and Maintenance of Personal Protective Equipment	Compliance	Replaces
	Issue 2; Jun 08	26/08/08	NR/PRC/MTC/SE0120 lss 1; Dec 06
The nurnese of this de	cument is to describe how Network Rail complies with the Personal	Protoctivo Equipm	ont (PPE) at Work Pogulations

The purpose of this document is to describe how Network Rail complies with the Personal Protective Equipment (PPE) at Work Regulations, 1992. The procedure enables managers to ensure that suitable PPE is provided where staff may be exposed to a risk to their health or safety while at work.

NR/L3/MTC/SE0195	Hand Arm Vibration Management Issue 3; Mar 10	Compliance	Replaces
		01/12/08	NR/L3/MTC/SE0195 lss 2; Dec 08

This standards details the process by which Infrastructure Maintenance:

• Assess the risks to Infrastructure Maintenance function employees performing tasks with hand held tools and machines which have the potential to cause Hand Arm Vibration Syndrome (HAVS) or carpal tunnel syndrome;

• Identify Infrastructure Maintenance employees affected into the prescribed level of necessary health surveillance;

• Comply with the requirements described in NR/L2/OHS/00113 are applied when carrying out health surveillance with Infrastructure Maintenance.

NR/L3/MTC/SE0206	Introduction and Management of Lookout Operated Warning	Compliance	Replaces
	System (LOWS) Equipment Issue 1; Mar 09	06/06/09	New at Issue 71

The purpose of this procedure is to detail the arrangements to manage the safe, consistent introduction and management of Lookout Operated Warning Sytems (LOWS) equipment into operational use on Network Rail infrastructure by Maintenance Delivery Units and other Network Rail delivery functions.

NR/L3/MTC/SE0207	Use of Lookout Operated Warning System (LOWS)	Compliance	Replaces
	Equipment Issue 1; Mar 09	06/06/09	New at Issue 71

The purpose of this work instruction is to detail the consistent set up and operation of Lookout Operated Warning System (LOWS) equipment in use on the infrastructure

NR/L3/MTC/SE0212	Management of Contractors Issue 2; Mar 12	Compliance 02/06/12	Replaces NR/L3/MTC/SE0212 lss 1; Sep 09
------------------	---	------------------------	--

The purpose of this standard is to describe the controls to be applied in the safety management of Contractors undertaking work for the Network Operations (Maintenance) function in order to manage the imported safety risk.

NR/L3/MTC/SE0220	Planning and Delivering Safe Working at Height	Compliance	Replaces
	Issue 2; Sep 20	06/03/21	NR/L3/MTC/SE0220 lss 1; Dec 10

This standard provides a process for how to plan and risk assess maintenance and works delivery activities which require work at height to comply with The Work at Height Regulations 2005 and control the risk of a person or object falling.

NR/L3/MTC/SG0019 Failure Escalation of Servo Type Hot Axle Bearing Detector	Compliance	Replaces
(HABD) Equipment Issue 2; Aug 08	26/08/08	NR/PRC/MTC/SG0019 lss 1; Feb 06

This document covers the failure escalation process for failures of HABD equipment on Network Rail infrastructure.

NR/L3/MTC/TE0066	Inspection and Surveillance of Telecoms Activities	Compliance	Replaces
	Issue 2: Aug 08	26/08/08	NR/PRC/MTC/TE0066 lss 1; Oct 06

The purpose of this document is to define the process, roles and responsibilities for the inspection and surveillance of operational telecoms activities as laid out in company standard NR/SP/TEL/30033.

#### Guidance Notes

#### NR/GN/MTC/00011 Stock Rail Bolt Torque Application Issue 1; Aug 05

This guidance note concentrates primarily on stock rail bolts specifically. The principles for effective torque application can also however be adopted for some other switch and crossing bolts.

NR/GN/MTC/089 Guidance for the Exchange of Asset Data and the Continuing Maintenance of Replaces Assets Undergoing Change Issue 1; Sep 20 New at Issue 117

This guidance document provides support to the process for introducing new assets or affecting existing assets on Network Rail infrastructure through the development and implementation of NR/L2/MTC/089 asset management plan (AMP).

#### NR/GN/MTC/MG0226 Infrastructure Maintenance Restructure - Guidance on the Track and Off Track Replaces Organisation Issue 2; Sep 10

This guidance note is principally aimed at Track Maintenance Engineers, Section Managers and the Section Supervisors who assist them. However, it should also be a useful reference document for Planners, Administrators, and other front line employees and contractors. The purpose of this document is to:

1. Explain how the new organisation (Maintenance Restructure Phase 2bc) is designed to operate.

NR/GN/MTC/MG0227 Infrastructure Maintenance Restructure - Guidance on the Electrification &

2. Communicate how productivity is measured and detail ways in which it can be maximised

Plant Organisation Issue 2; Sep 10 This guidance note is principally aimed at Electrification and Plant Engineers, Section Managers and the Section Supervisors who assist them.

However, it should also be a useful reference document for Planners, Administrators, and other front line employees and contractors. The purpose of this document is to:

1. Explain how the new organisation (Maintenance Restructure Phase 2bc) is designed to operate.

2. Communicate how productivity is measured and detail ways in which it can be maximised

NR/GN/MTC/MG0228	Infrastructure Maintenance Restructure - Guidance on the Signalling	Replaces	
	Organisation Issue 2; Sep 10		

This guidance note is principally aimed at Signalling & Telecommunication Maintenance Engineers, Section Managers and the Section Supervisors who assist them. However, it should also be a useful reference document for Planners, Planner/Administrators, Administrators, and other front line employees and contractors.

The purpose of this document is to:

1. Explain how the new organisation (Maintenance Restructure Phase 2bc) is designed to operate.

2. Communicate how productivity is measured and detail ways in which it can be maximised

Special Inspection Notices				
NR/SIN/184	Control and Documentation of Maintenance Boundaries	Compliance	Replaces	
	(Track) Issue 1; Jan 19	15/09/20	New at Issue 111	

The purpose of this Special Inspection Notice (SIN) is to establish and agree a single point for track maintenance boundaries. To achieve this gaps and overlaps will be corrected and demarcation signs will be installed then logged into the Ellipse system. The SIN will\_also put into place mitigating action to address any gaps or overlaps mitigating immediate risk.

Includes Excel document. Additional video available, see page 15 for further information

Page 89

Replaces

Replaces

# 4.13 INTEGRATED RISK

#### 4.13 INTEGRATED RISK

	Level 1		
NR/L1/RSK/001	Network Rail Risk Policy Issue 3; Sep 19	<b>Compliance</b> 07/12/19	<b>Replaces</b> NR/L1/RSK/001 lss 2; Mar 18

This document outlines the mandated requirements for the management of risk (threat and opportunity) within Network Rail. It provides an overview of the risk management processes and procedures in place and what is required to satisfy corporate governance requirements. This policy is in place as part of the Enterprise Risk Management Framework (ERMF).

The ERMF has been developed to support the successful delivery of Network Rail's business objectives and regulatory obligations.

	Level 2		
NR/L2/RSK/001	Enterprise Risk Management Issue 3; Sep 19	Compliance 07/12/19	<b>Replaces</b> NR/L2/RSK/001 lss 2; Sep 18

This standard sets out a principle-based approach for the management of Enterprise Risks in Network Rail to enable:

a) the effective and consistent management of all risks to strategic objectives;

b) risks to be managed in accordance with NR/L1/RSK/001 and Board approved corporate risk appetite statements;

c) the identification, prioritisation and management of interrelated enterprise risks to support successful delivery of the Company's strategic objectives;

d) strategic objectives to be managed in accordance with the UK Corporate Governance Code and governance requirements under licence condition 15 of the Network Licence; and

e) clarity on risks which Network Rail have responsibility to manage as part of a wider set of industry risk mitigation activity.

#### 4.14 INVESTMENT PROJECTS

	Standard Functiona	al Procedures		
NR/PRC/MPI/CP0037	Use of Work Activity Risk Assessment in a Safe S Work (P&E). Issue 1; Jul 06	System of Compliane 09/06	ce Replaces New; Issue 1 not released.	
	Procedure describes how work activities are assessed rol measures from Work Activity Risk Assessments (W			
NR/PRC/MPI/ST0029	Signalling Scheme Plan Number Controls Issue 2	; Apr 06 Complian	ce Replaces New; Issue 1 not released.	
	gned to provide a clear guide to the process for allocat terations or otherwise impact on the functionality of sig			
NR/PRC/MPI/TK0022	Critical Rail Temperature (CRT) Management Plan Issue 1; Dec 05	n Compliane	ce Replaces	
	becument is to define procedures that are to be followed MP&I track Renewals. This procedure does not have p	precedence over the require		
NR/L1/INI/P3M/100	Project, Programme and Portfolio Management ( Framework Policy Issue 1; Sep 17	P3M) Complian 31/03/18	ce Replaces New at Issue 105	
Network Rail delivers in excess of £2.5bn of CAPEX investment into use on the operation railway every year; this investment is delivered through projects and programmes initiated through our internal Long Term Planning process undertaken by the Systems Operator or directly remitted by an external Client/Funder. Clarity of requirements, control and transparency in delivery, and the capability to provide assurance to our stakeholders that funding is being effectively managed provides confidence that the benefits, outcomes, and outputs remitted will be delivered. Network Rail achieves this level of control through the project, programme and portfolio management (P3M) framework, implementation of which will reduce the reputational and financial risk related to the delivery of complex projects.				
	Level 2	2		
NR/L2/INI/0300	Integrated Engineering Lifecycle for Projects (IEI Issue 1; Mar 19	-CP) Complian 07/09/19	ce Replaces New at Issue 111	
	eering Lifecycle for Projects (IELCP) ties together the p een GRIP and the individual engineering discipline act Content		es, and acts as the integration, assurance	

NR/L2/INI/CP0061	Access Through Land Belonging to an Outside Party	Compliance	Replaces
	Issue 1; Mar 09	06/06/09	New at Issue 71

This Standard is applicable to all Infrastructure Investment disciplines and should be adhered to when an outside party has been identified as having an interest in the delivery of any project. The standard identifies how the delivery team will manage outside interests, what is required from the delivery team during the life cycle of the project and finally where and when the standard must be used.

NR/L2/INI/CP0070	Principal Contractor Licensing Scheme Issue 5; Jun 17	Compliance 02/09/17	<b>Replaces</b> NR/L2/INI/CP0070 lss 4; Jun 14
		02/03/17	NIX/LZ/INI/OF 0070 135 4, JUIT 14

The implementation of this standard enables Network Rail to:

• verify that organisations/internal duty holders have the capability to discharge Principal Contractor (PC) duties when undertaking construction work where Network Rail is the client; and

• provide ongoing assurance that the organisations/internal duty holders capabilities are maintained or improved.

NR/L2/INI/CP0075	Entry into Operational Service Issue 2; Dec 19	Compliance	Replaces
		07/03/2020	NR/L2/INI/CP0075 lss 1; Mar 11

This purpose of this standard is to describe how Network Rail, as Infrastructure Manager, undertakes Entry Into Operational Service (EIS) of new or altered Railway Infrastructure. This is achieved by the demonstration that the assets provided, whether new, temporary or legacy assets, are suitable, sufficient and correctly configured to provide for the safe functional operational requirements of the Railway Infrastructure. This mitigates risks associated with the EIS of new or changed assets.

Includes Excel Content

NR/L2/INI/EDT/CP0091	Specification for Computer Aided Design	Compliance	<b>Replaces</b>
	Issue 4; Dec 18	02/03/19	NR/L2/INI/EDT/CP0091
			lss 3; Dec 17

The purpose of this standard is to specify requirements relating to the production of Computer Aided Design (CAD) files for models and drawings representing railway infrastructure and property.

NR/L2/INI/P3M/101	Governance for Railway Investment Projects (GRIP) – Projects (formerly NR/L1/INI/PM/GRIP/100) Issue 5; Sep 17	Compliance 31/03/18	Replaces NR/L1/INI/PM/GRIP/100 lss 4 NR/L3/INI/PG115/PS/001 lss 3	
	ay Investment Projects" (GRIP) describes how Network Rail manage forms part of the project, programme and portfolio (P3M) framework			
NR/L2/INI/P3M/102	Investment Decision Framework and Programme Delivery Lifecycle Issue 3; Mar 19	Compliance 07/12/19	<b>Replaces</b> NR/L1/INI/PM/GRIP/102 Iss 2	
<ul> <li>Investment Decision</li> </ul>	2 key process frameworks: on Framework, and ery Lifecycle, which replaces the previous GRIP for Programmes lifed	cycle for the develop	oment and delivery of infrastructure	
NR/L2/INI/P3M/104	Network Rail Requirements (formerly NR/L1/INI/CP0095) Issue 2; Sep 17	Compliance 31/03/18	Replaces NR/L1/INI/CP0095 Iss 1	
	andard is to further Network Rail's commitment to embedding consist t and programme outcomes, but to reduce costs, and to meet client e			
NR/L2/INI/P3M/105	Assurance of Project, Programme and Portfolio Delivery Issue 2; Mar 19	Compliance 01/06/19	Replaces NR/L2/INI/P3M/105 lss 1; Dec 17	
programme and portfo	andard is to describe the Network Rail assurance activities undertake lio (P3M) framework and identify who is accountable for carrying out sight and confidence in the progress of its infrastructure portfolio (rel	the activities. The a	assurance activities provide	
NR/L2/INI/P3M/106	Risk Management for Project, Programme and Portfolio Delivery Issue 1; Dec 19	Compliance 07/03/20	Replaces New at Issue 114	
a) the effective and co b) an understanding of	a principle-based approach for the management of project, program nsistent management of P3M Risk; f delivery confidence; and naged in accordance with NR/L1/RSK/001.	me and portfolio (P	3M) risks in Network Rail to enable:	
NR/L2/P3M/107	Contingency Management for Capital Delivery Projects, Programmes, and Portfolios Issue 1; Dec 20	Compliance 06/03/21	Replaces New at Issue 118	
This standard describes the contingency management process for Capital Delivery projects, programmes, and portfolios. Its purpose is to enable: a) the effective and consistent management of contingency across Capital Delivery; b) a continuous link between risk and contingency throughout the delivery lifecycle; and c) the learning of lessons from significant instances of contingency utilisation. Contains 6 videos				
NR/L2/P3M/201	Project Acceleration in a Controlled Environment (PACE) Issue 1; Mar 21	Compliance 06/03/21	Replaces New at Issue 119	
Project Acceleration in a Controlled Environment (PACE) describes how Network Rail manages and controls investment projects on the rail network.Network Rail has developed this approach to managing projects in order to minimise and mitigate the risks associated with project development and delivery. The approach is based on best practice within comparable industries that undertake major investment projects. Implementation of this standard will reduce the reputational and financial risk related to the delivery of complex projects.				

#### Level 3

NR/L3/INI/CI0029	Project Procedure for Land Negotiations (Temporary and	Compliance	Replaces
	Permanent) Issue 2; Jun 08	26/08/08	NR/PRC/MPI/CI0029 Iss 1; Sep 05

The objective of the revised approach is to provide a consistent, cost effective and transparent approach to dealing with property negotiations. This SPP sets out the procedures to be adopted in negotiations on future land deals, recognising that, wherever possible, it will be Network Rail's preference to agree reasonable terms through negotiation.

NR/L3/INI/CP0036 The Provision of Welfare Facilities Issue 4; Aug 08	Compliance 26/08/08	<b>Replaces</b> NR/L3/INI/CP0036 lss 3; Mar 08
--	------------------------	---

The purpose and intent of this document is to ensure all personnel working on P&E sites are provided with welfare facilities that are clean, comprehensively maintained and fit for purpose.

NR/L3/INI/CP0063	Piling Adjacent to the Running Line Issue 1; Mar 10	Compliance 05/06/10	Replaces New at Issue 75
		00/00/10	Now at 15500 75

This document will define the minimum standards which must be adopted for all piling works to be undertaken adjacent to an operational railway. It is also intended to assist the designers and operational teams of both Network Rail and outside party constructors/developers to understand, at an early stage, the constraints which may be imposed on the design solution selected.

NR/L3/INI/CP0064	Delivering Works Within Possessions Issue 5; Jun 17	Compliance	Replaces
		02/12/17	NR/L3/INI/CP0064 Iss 4; Sep 14

Network Rail is fully committed to reducing the number of possession overruns and their impact on both the travelling public and operational railway. The processes and controls contained within NR/L3/INI/CP0064 are key to achieving this.

NR/L3/INI/CP0074         Project Advice Note (PAN) Process Issue 1; Sep 10         Compliance 04/12/10         Replaces           New at Issue 77
--

The purpose of this standard is to provide a mechanism by which formal advice and instructions may be communicated rapidly in a consistent way within a Programme, an engineering discipline or an engineering team within a Programme.

#### Associated Document

NR/L3/INI/CP0074/F0	D030         PAN (Project Advice Note) Register Issue 29; Mar 20		Replaces NR/L3/INI/CP0074/F0030 Iss 28
NR/L3/INI/CP0077	Signalling Pre-Commissioning Verification Requirements	Compliance	Replaces

04/06/11

New at Issue 79

This standard describes the requirements for undertaking pre-commissioning verification prior to commencing a major signalling commissioning. The standard identifies documentation required to be produced prior to commissioning, details responsibilities for production and associated timescales which are clearly linked to points in time prior to the commissioning date in order that workload can be prioritised in a timely manner. This standard is required to be read in conjunction with NR/L3/INI/CP0064 and specifies additional requirements regarding Delivering Work within Possessions.

NR/L3/INI/P3M/106	Risk Management for Project, Programme and Portfolio	Compliance	Replaces
	Delivery Issue 1; Dec 19	31/03/18	New at Issue 114

This standard sets out a principle-based approach for the management of project, programme and portfolio (P3M) risks in Network Rail to enable: a) the effective and consistent management of P3M Risk;

b) an understanding of delivery confidence; and

c) P3M risks to be managed in accordance with NR/L1/RSK/001.

Issue 1; Mar 11

NR/L3/INI/P3M/120	Governance for Railway Investment Projects (GRIP) –	Compliance	Replaces
	Starting a Project Issue 1; Sep 17	31/03/18	New at Issue 105

The overall purpose of this standard is to record the activities to be undertaken when supporting development on behalf of a Sponsor. This is in accordance with the Clienting Principles.

NR/L3/INI/P3M/121	Governance for Railway Investment Projects (GRIP) –	Compliance	Replaces
	Initiating a Project Issue 1; Sep 17	31/03/18	New at Issue 105

The purpose of this standard is to mandate that all projects define core project management activities for the management of the project and assessment of its overall success.

NR/L3/INI/P3M/122	Governance for Railway Investment Projects (GRIP) -	Compliance	Replaces
	Leading a Project Issue 1; Sep 17	31/03/18	New at Issue 105

This standard describes how Network Rail sponsors capital investment in the railway infrastructure across all lifecycle stages.

NR/L3/INI/P3M/123	Governance for Railway Investment Projects (GRIP) -	Compliance	Replaces
	Controlling a Stage Issue 1; Sep 17	31/03/18	New at Issue 105

The purpose of this standard is to define and mandate the processes for controlling individual project stages from initial concept to close out.

4.14 INVESTM	ENT PROJECTS		INI (MPI), P3N Level 3	
NR/L3/INI/P3M/124	Governance for Railway Investment Projects (GRIP) - Managing a Stage Boundary Issue 1; Sep 17	Compliance 31/03/18	<b>Replaces</b> New at Issue 105	
	andard is to: nt at which acceptance for the project product is confirmed; or oject has nothing more to contribute by continuing.			
NR/L3/INI/P3M/125	Governance for Railway Investment Projects (GRIP) - Closing a Project Issue 1; Sep 17	Compliance 31/03/18	Replaces New at Issue 105	
<ul> <li>recognise that objectives have be</li> </ul>	nt at which acceptance for the project product is confirmed; ectives set out in the original Project Initiation Documentation (PID) h	ave been achieved	l/approved changes to these	

confirm that the project has nothing more to contribute by continuation.

NR/L3/INI/P3M/126 Network Rail Requirements Manual Issue 1; Sep 17 Compliance 31/03/18 Replaces New at Issue 105	NR/L3/INI/P3M/126	Network Rail Requirements Manual Issue 1; Sep 17			
--	-------------------	--	--	--	--

This manual and its associated modules provide details on how the requirements principles set out in NR/L2/INI/P3M/104 are to be implemented.

NR/L3/INI/P3M/126/	Module	Issue	Issue Date
01	The Network Rail Requirements Framework	1	Sep 17
02	Requirements Development and Management	1	Sep 17
03	Project Delivery Standard Specification (PDSS)	1	Sep 17

NR/L3/INI/P3M/127	Peer Reviews of Project and Programme Delivery Issue 2; Mar 19	<b>Compliance</b> 01/06/19	Replaces NR/L3/INI/P3M/127 Iss 1

The purpose of this standard is to describe where Peer Reviews fit into Network Rail's assurance activities as described in NR/L2/INI/P3M/105. The assurance activities provide Network Rail with an oversight and confidence in the progress of its infrastructure portfolio.

NR/L3/INI/P3M/128	Project, Programme and Portfolio Management (P3M),	Compliance	Replaces
	Commercial and Engineering Functions Assurance	01/06/19	NR/L3/INI/P3M/128 lss 1
	Issue 2: Mar 19		

The purpose of this standard is to describe the Network Rail assurance activities undertaken in relation to the project, programme and portfolio framework (P3M), and to identify who is accountable for carrying out the activities. The assurance activities provide Network Rail with oversight and confidence in the progress of its infrastructure portfolio and that the correct governance is being adhered to. This standard further supports and defines the controls, processes, responsibilities and accountabilities defined NR/L2/INI/P3M/105, which include the "Lines of Defence" model, see appendix A, for the assurance of activity undertaken in accordance with the P3M framework (NR/L1/INI/P3M/100).

NR/L3/INI/P3M/129	Planning and Scheduling Manual Issue 1; Jun 18	Compliance	Replaces
		01/09/18	NR/L3/INI/PG115/BIS/002 Iss 2

This manual provides guidance and mandated requirements for planning and scheduling. The modules with this manual define and mandate the schedule requirements to develop and maintain quality project schedules.

NR/L3/INI/P3M/129/	Module		Issue	Issue Date
01	Schedule Adherence		1	Jun 2018
NR/L3/INI/P3M/130	Controls Manual Issue 1: Mar 18	Compliance	Replaces	

Replaces: NR/L3/INI/PG115/PS/015 Iss 2, NR/L3/INI/PG115/PS/016 Iss 2, NR/L3/INI/PG115/PS/017 Iss 1 The purpose of this manual and its modules is to define and mandate the processes for controlling individual project stages from initial concept to close out. It supports NR/L3/INI/P3M/123 which is included in the P3M Framework, NR/L2/INI/P3M/101.

01/09/18

See below

NR/L3/INI/P3M/130/	Module	Issue	Issue Date
01	Earned Value Management	1	Mar 18

	NR/L3/INI/P3M/131	Document Management Manual Issue 2; Dec 18	Compliance	<b>Replaces</b> NR/L3/INI/P3M/131 lss 1; Mar 18
--	-------------------	--	------------	--

This manual specifies the Document management procedures. This manual and its modules define how documentation of all kinds should be managed from conception to close out.

NR/L3/INI/P3M/131/	Module	Issue	Issue Date
01	Document Management Procedure	1	Mar 18
02	Document Referencing	1	Dec 18

#### 4.14 INVESTMENT PROJECTS

#### NR/L3/INI/P3M/132 Portfolio Integration Manual Issue 1; Mar 18

Compliance	Replaces
01/09/18	New at Issue 107

This manual specifies the Consolidated Planning and the Prioritisation Processes. This manual and its modules provides visibility of planned requirements for key resources to inform the future resourcing needs of the business and provides a prioritisation process to identify the methods to be followed in order to identify the key projects to take place.

NR/L3/INI/P3M/132/	Module	Issue	Issue Date
01	Consolidated Planning	1	Mar 18
02	Prioritisation Process	1	Mar 18

# NR/L3/INI/P3M/133 Consolidated Assurance of Project, Programme and Portfolio Compliance Replaces Delivery Issue 1; Mar 19 01/06/19 New at Issue 111

The purpose of this standard is to describe the Network Rail assurance process and activities undertaken in relation to the Consolidated Assurance process which sits within the P3M assurance framework. It will identify who is accountable for carrying out the activities. The assurance activities provide Network Rail with oversight and confidence in the progress of its infrastructure portfolio and that the correct governance is being adhered to. This standard further supports and defines the controls, processes, responsibilities and accountabilities defined NR/L2/INI/P3M/105, which include the "Lines of Defence" model, see appendix A, for the assurance of activity undertaken in accordance with the P3M framework (NR/L1/INI/P3M/100).

NR/L3/INI/P3M/134	Quantitive Cost Risk Assessment (QCRA) for Project,	Compliance	Replaces
	Programme and Portfolio Delivery Issue 1; Dec 19	07/03/2020	New at Issue 114

The purpose of this standard is to describe the requirements for conducting a Quantitative Cost Risk Assessment (QCRA). The purpose of a QCRA is to assess the combined effect of identified risks using computerised statistical modelling techniques to understand overall delivery confidence against cost to inform management response.

NR/L3/INI/P3M/135	Quantitive Schedule Risk Assessment (QSRA) for Project,	Compliance	Replaces
	Programme and Portfolio Delivery Issue 1; Dec 19	07/03/2020	New at Issue 114

The purpose of this standard is to describe the requirements for conducting a Quantitative Schedule Risk Assessment (QSRA). The purpose of a QSRA is to assess the combined effect of identified risks using computerised statistical modelling techniques to understand overall delivery confidence against schedule to inform management response.

NR/L3/INI/TK0040	Reporting of Track Unit Rates (part of the Network Rail Cost	Compliance	Replaces
	Analysis Framework) Issue 2; Jun 08	26/08/08	NR/PRC/MPI/TK0040 Iss 1; May 06

Unit costs and output measurements are required for:

- Monitoring and reviewing efficiency
- Providing cost data for developing the Business Plan.

Measuring contractor performance

• Benchmarking contractors and Business Units

#### Guidanc<u>e Notes</u>

 
 NR/GN/INI/001
 Guidance on the Management of Door to Door Work and Travel Time Issue 1; Dec 08
 Compliance n/a
 Replaces

Excessive work and travel time can import risk to the infrastructure and the workforce. This Guidance Note identifies Network Rail's minimum expectations with regards to employers discharging their duty of care under the Health & Safety at Work Act 1974 relating to the management of work and travel time.

NR/GN/INI/0301	Integrated Engineering Lifecycle for Projects Guidance	Compliance	Replaces
	Manual Issue 1; Mar 19	n/a	New at Issue 111

The Integrated Engineering Lifecycle for Projects (IELCP) ties together the projects engineering activities, and acts as the integration, assurance and control layer between GRIP and the individual engineering discipline activities.

It applies an integrated systems approach for project engineering activities and processes to:

- help increase consistency across all engineering projects;
- · check the right engineering activities are completed at the right time; and
- manage and reduce the associated

NR/GN/INI/0301/	Module	Issue	Issue Date
01	Integrated Engineering Lifecycle for Projects Phase A Supporting Information	1	Mar 19
02	Integrated Engineering Lifecycle for Projects Phase B Supporting Information	1	Mar 19
03	Integrated Engineering Lifecycle for Projects Phase C Supporting Information	1	Mar 19
04	Integrated Engineering Lifecycle for Projects Phase D Supporting Information	1	Mar 19
05	Integrated Engineering Lifecycle for Projects Phase E Supporting Information	1	Mar 19
06	Integrated Engineering Lifecycle for Projects Phase F Supporting Information	1	Mar 19
07	Integrated Engineering Lifecycle for Projects Phase A-F Diagrams	1	Mar 19
08	Integrated Engineering Lifecycle for Projects Phase Gate Guidance	1	Mar 19

# 4.14 INVESTMENT PROJECTS

NR/GN/INI/P3M/150	Sponsor's Handbook Issue 1; Mar 18	Compliance	Replaces
		n/a	New at Issue 107

This guidance note describes how Network Rail sponsors capital investment in the railway infrastructure across all lifecycle stages. It should be read in conjunction with NR/L3/INI/P3M/122.

This guidance note has been developed to mitigate the risk of investment being made or used inappropriately at any stage in the lifecycle. The aim is to protect tax payers or other party's capital investment which is being managed by Network Rail.

	Level 1			
NR/L1/XNG/100	Level Crossing Asset Policy Issue 2; Mar 20	Compliance 06/06/20	Replaces NR/L1/XNG/100 Is	ss 1; Jun 16
The Level Cross	his document is to specify the asset management policy for the w ing asset management policy seeks to optimise the performance, a stages from concept to disposal to deliver minimum whole life co	risk and cost of ownership		g estate acros
NR/L1/XNG/100	Module		Issue	Issue Date
01	Workbank Planning		1	Sep 2017
02	Level Crossing Technology Strategy		2	Mar 2020
06	Level Crossing Asset Data and Information		2	Mar 2020
	Level 2			
NR/L2/XNG/001	Provision and Risk Management of Level Crossings Issue 3; Dec 20	Compliance 06/03/21	Replaces NR/L2/OPS/100 Is	s 2; Jun 08
	ets out the process requirements that enable Network Rail to mainder health & safety legislation.	nage the safety and conver	nience of its level cros	ssings and full
NR/L2/XNG/200	Supplementary Audible Warning Device (SAWD) for Fo and Bridleway Level Crossing Systems Protected by a Whistle Board Issue 1; Dec 16		<b>Replaces</b> New at Issue 102	
	his product specification is to define the requirements of a supple rossing systems protected by a whistle board.	mentary Audible Warning D	Device (SAWD) for for	otpath and
NR/L2/XNG/300	Supplementary Audible Warning Device (SAWD) Rout Business Process Issue 1; Jun 17	e Compliance 02/09/17	<b>Replaces</b> New at Issue 104	
the maintenance	his standard is to support the wider roll out and installation of Sup arrangements that have been agreed for this product. anagement of the risk associated with footpath and bridleway leve		<b>o</b> ( )	, ,
NR/L2/XNG/310	Product Specification for an Obstacle Detection Syste Level Crossings Issue 1; Sep 18	m at Compliance 01/12/18	Replaces New at Issue 109	
(MCB-OD) level	n defines the requirements of an Obstacle Detection System for u crossings and any similar crossing type that might be introduced be used at level crossings, in particular MCB-OD with minimum o quired.	ater. It allows the procuren	nent of an Obstacle D	etection
NR/L2/XNG/300	20 Level Crossings Design Handbook Issue 1; Jun 19	Compliance 07/09/19	<b>Replaces</b> New at Issue 112	
a) safe developr b) safe interface c) client's specif	s out requirements to enable design of level crossing systems and nent and design of new and altered level crossing systems impact s between the level crossing and its users (both on the railway an ed requirements being met by systems and designs that are fit for ccel Content	ing on Network Rail contro d those wishing to cross it)		

NR/L2/XNG/30020	Module	Issue	Issue Date
G22	Efficient Delivery Guidance for Overlay Miniature Stop Light Level Crossings *	1	Jun 2019

\* Includes Excel Content

	Level 3		
NR/L3/XNG/207	Level Crossing Manager Competence Framework Issue 1; Sep 20	<b>Compliance</b> 05/09/20	<b>Replaces</b> New at Issue 117 NR/L3/OPS/045/2.07 Iss 1

This standard details the competency assessment process used to assess the competencies required by Level Crossing Managers (LCMs) to undertake safety critical risk assessments of level crossings.

# 4.15 LEVEL CROSSINGS

NR/L3/XNG/308	Risk Assessing Level Crossings Issue 1; Sep 20	Compliance 05/09/20	<b>Replaces</b> New at Issue 117 NR/L3/OPS/045/3.08 Iss 1
This standard provide	es a process for risk assessing level crossing assets. It contribu	ites to the control of the f	ollowing high-level risks:

a) Level Crossings: vehicle, person or animal on the line at risk of collision; and
 b) Level Crossings – non-collision (with train) incident.

NR/L3/XNG/309	Level Crossing Administration Issue 1; Sep 20	Compliance 05/09/20	<b>Replaces</b> New at Issue 117 NR/L3/OPS/045/3.09 Iss 1

This standard provides a framework to allow Network Rail to respond to planning consultations and provides a process for maintenance of level crossing files as required by NR/L2/OPS/100. This procedure also provides a remit for Road Rail Partnership Groups (RRPGs).

	Guidance Notes	
NR/GN/XNG/30048	Index of Level Crossing Bowties Issue 1; Sep 19	Replaces

This document provides the index and version control to the Level Crossings Bowties. Bowties are diagrams that are used to visualise how risks are managed.

NR/GN/XNG/30048	Module	Issue	Issue Date
01	Level Crossing Bow Tie – Animal, vehicle, object or person on the line at risk of collision	1	Sep 2019
02	Level Crossing Bow Tie - Incident on or near Level Crossing not involving a railway vehicle	1	Sep 2019

#### **Special Inspection Notices**

NR/SIN/158 Level Crossing Pedestal Trunion Bolts Issue 1; Nov 16	<b>Compliance</b> 09/12/17	Replaces New at Issue 102
--	----------------------------	------------------------------

The purpose of this Special Inspection Notice (SIN) is to inspect and replace all pedestal trunnion bolts fitted to BR985 hydraulic barrier packs.

This Special Inspection Notice (SIN) is issued to obtain confirmation that all Supplementary Audible Warning Devices (SAWDs) installed at level crossings meet the site selection criteria set out in NR/L2/SIG/30038 and have faulting and maintenance contracts in place with the manufacturer.

NR/SIN/165	Special Inspection of AOCL/AOCL+B and ABCL Level	Compliance	Replaces
	Crossings Including Power Supplies Issue 1; Sep 17	16/03/18	New at Issue 105

The purpose of this Special Inspection Notice (SIN) is to:

a) Review the power supply arrangements in place at all types of automatic locally monitored level crossings.

b) Evaluate the practicality of remote condition monitoring of the power supply system, and key sub-systems whose failure can have the same effect as loss of power supply, at all locally monitored level crossings, so that prompt action can be taken to manage the failure.

NR/SIN/166	Inspection of Howells Re-Engineered Level Crossing Power Packs Issue 1; May 17	<b>Compliance</b> 22/10/17	Replaces New at Issue 104

The purpose of this Special Inspection Notice (SIN) is to:

• Inspect all top trunnion coupling arrangements on Howells Re-Engineered BR985 level crossing power packs; and

• to take action to eliminate the risk of binding on the external damping assembly.

Includes Excel Content

This Special Inspection Notice (SIN) mandates the process to:

• assess the risk of automatic level crossings which present with excessive warning time, thus manifesting as extended level crossing closure times for the user; and

· develop a plan of action to manage these risks.

# 4.15 LEVEL CROSSINGS

#### **NR/SIN/173**

Management of Risk at User Worked Level Crossings Compliance Equipped with Power Gate Openers (POGOs) or with Barriers 31/7/18 and Miniature Stop Lights (MSLs) Issue 1; Apr 18

Replaces New at Issue 108 XNG SINs

This Special Inspection Notice (SIN) has been issued to confirm:

• there are no further installations of POGO or commissioning into service of any previously installed POGOs until reliability issues with the product have been addressed;

POGOs are only operational at sites where users fully understand how to operate crossing equipment and can safely traverse the crossing, until known issues with signage and site layout are rectified;

• the signage and instructions at crossings where POGO remains operational are clear and give no cause for confusion.

( Includes Excel Content Appendix B);

NR/SIN/173/	Title	Issue	Issue Date
Appendix C	RAIB Urgent Safety Advice 03/2017 Signs at Level Crossings	1	Apr 2018
Appendix D	Network Rail's Response to the RAIB's POGO USA	1	Apr 2018
Appendix E	POGO Certificate of Acceptance Suspension PA05/05508	1	Apr 2018
Appendix F	POGO Update February 2018 FAQ	1	Apr 2018

#### **NR/SIN/180** Level Crossing Train Detection Configuration Issue 1; Mar 18 Compliance Replaces 31/03/19 New at Issue 108

The purpose of this Special Inspection Notice (SIN) is to identify and assess the configuration of train detection at level crossings to manage the risk of conflict between road and rail vehicles.

Includes Excel Content

NR/SIN/188	Removal of Howells BR985 (Mk2) Re-Engineered Hydraulic	Compliance	Replaces
	Level Crossing Barrier Packs Issue 1; Mar 19	27/09/19	New at Issue 112

The purpose of this Special Inspection Notice (SIN) is to instruct the removal of Howells BR985 (Mk2) re-engineered hydraulic level crossing barrier packs (Cat No. R086/027184) from Network Rail managed infrastructure and install a replacement using SPX BR985 (Mk2) hydraulic level crossing barrier packs (Cat No. 086/027218 or R086/027218)

## 4.16 NATIONAL DELIVERY SERVICE / NATIONAL SUPPLY CHAIN 4.16.1 NATIONAL DELIVERY SERVICE

#### 4.16.1 NATIONAL DELIVERY SERVICE

	Level 2		
NR/L2/NDS/205	Rail Delivery and Recovery Systems Overview Issue 2; Dec 10	<b>Compliance</b> 04/12/10	<b>Replaces</b> NR/L2/NDS/205 lss 2; Sep 10
and collection requir This Company Stand		anning timescales. anning delivery and collection	on of rail by Network Rail rail delivery

Level 3				
NR/L3/NDS/006	NDS Process for the Management of Fatigue and Working	Compliance	Replaces	
	Hours for Employees Undertaking Safety Critical Work	03/12/11	NR/L2/ERG/006 lss 1; Jun 10	
	Issue 1; Sep 11			

This standard defines the requirements for managing fatigue and working hours for National Delivery Service (NDS) employees, and those employed under contract by NDS, who undertake safety critical work. Its purpose is to reduce the risks to health and safety that are associated with working patterns, shift work and excessive working hours.

NR/L3/NDS/305	Rail Delivery and Recovery Issue 2; Dec 10	Compliance 04/12/10	Replaces
		04/12/10	NR/L3/NDS/305 lss 1; Sep 10

The purpose of this Company Standard is to detail to Network Rail staff and applicable support service contractors the responsibilities of delivery and collection requirements associated with Network Rail rail delivery systems planning timescales. This Company Standard will also standardise the methodology associated with planning the delivery and collection of rail by Network Rail rail delivery systems. It will mandate planning time scales and responsibilities in the process for the planning of delivery and collection of rail with the Network Rail rail delivery systems.

	· · · · · ·	Replaces New at Issue 76
--	-------------	-----------------------------

This procedure defines the process for planning, conducting and reporting planned health, safety and environmental general inspections in the National Delivery Service (NDS) department to check that formal controls are being implemented and unsafe acts or conditions are identified. The aim is also to check the management system is effective and to identify changes to be made that will improve and develop the business

### 4.16 NATIONAL DELIVERY SERVICE / NATIONAL SUPPLY CHAIN 4.16.2 SUPPLY CHAIN OPERATIONS

#### 4.16.2 SUPPLY CHAIN OPERATIONS

NR/L2/SCO/203	Loading and Securing of Infrastructure Traffic Issue 4; Mar 19	Compliance 01/06/19	<b>Replaces</b> NR/L2/NDS/203 Iss 3; Mar 12

Level 2

Network Rail produce loading patterns for infrastructure traffic loaded by Network Rail contractors, suppliers and their sub-contractors and carried by any freight operating company with a relevant Railway Safety Certificate, contracted to Network Rail for that purpose. These are published in the Loading Manual for Infrastructure Traffic Employees.

Loading patterns for the safe loading and securing of infrastructure traffic are one aspect of the overall requirements for safe train operation.

NR/L2/SCO/302	Supplier Qualification Requirements Issue 1; Jun 20	Compliance	Replaces
		05/09/20	New at Issue 116

This document seeks to mitigate the risks that Supplier Assurance Providers import when assuring suppliers who wish to work on Network Rail Managed Infrastructure by setting out the management system and processes required for Supplier Assurance Providers who assure suppliers of products and services.

NR/L2/SCO/302/	Title	Issue	Issue Date
01	Core Requirements	1	Jun 2020
02	CDM Requirements	1	Jun 2020
03	Sentinel Scheme Requirements	1	Jun 2020
04	Rail Interface (Safe Work) Planning Requirements	1	Jun 2020
05	On Track Plant (OTP) Requirements	1	Jun 2020

NR/L2/SCO/306	Disposal of Redundant Assets Issue 4; Sep 19	Compliance 07/12/19	<b>Replaces</b> NR/L2/SCO/306 Iss 3; Jun 18

This document process sets out the rules governing the Disposal of Redundant Assets. It enables Network Rail to do this efficiently and effectively to meet its safety, regulatory, financial and HM Treasury obligations.

	Level 3		
NR/L3/SCO/204	Switches and Crossings Recycling Process	Compliance	Replaces
	Issue 1; Dec 20	05/12/20	New at Issue 118

This standard provides the requirements for the processing of serviceable switches, crossings and other ancillaries. This standard provides the controls that reduce the risk associated by recycling S&C units, this creates serviceable S&C units from recovered items that would have otherwise been scrapped.

This standard controls the recycling methods and processes used at a Network Rail Switch and Crossing (S&C) Recycling Facility.

NR/L3/SCO/204/	Title	Issue	Issue Date
01	Serviceable S&C Operations Process	1	Dec 2020
02	Sale Order Process	1	Dec 2020
03	S&C Rail Adjustment Pressing Process	1	Dec 2020

NR/L3/SCO/306	Route Services - Disposal of Redundant Assets	Compliance	Replaces
	Issue 1; Sep 19	07/12/19	New at Issue 113

This document sets out the rules which Route Services apply when undertaking the Disposal of Redundant Assets. It enables Network Rail to do this efficiently and effectively to meet its safety, regulatory, financial and HM Treasury obligations.

NR/L3/SCO/308	Loading Manual for Infrastructure Traffic Issue 3; Mar 19	Compliance	Replaces
		01/06/19	NR/L3/SCO/308 lss 2: Dec 17

This standard enables Network Rail to meet the requirements of GO/RT3056, by detailing the minimum requirements for the safe loading and load examination of Network Rail Infrastructure Traffic's on rail vehicles. This standard mitigates the following high-level safety risks:

• Risk to Network Rail managed infrastructure from incorrectly loaded infrastructure traffic.

• Risk to staff undertaking loading activities from inadequately defined safe systems of work.

NR/L3/SCO/311 Supply Chain Operations, T&RS and OTM Engineering and	Compliance	<b>Replaces</b>
Management Manual Issue 4; Mar 19	01/06/19	NR/L3/SCO/311 Iss 3; Jun 18

This manual provides requirements and procedures to enable Supply Chain Operations (SCO) to comply with ROGS, with the requirements of NR/L1/RMVP/0001 and NR/L2/RMVP/0090 (where specified) and enables the implementation of an ISO 55001 compliant Asset Management System (AMS) within SCO.

NR/L3/SCO/311/	Title	Issue	Issue Date
Management Function			
01	Entity in Charge of Maintenance	2	Mar 2019
02	Risk, Competence and Asset Management System	2	Mar 2019

## 4.16 NATIONAL DELIVERY SERVICE / NATIONAL SUPPLY CHAIN 4.16.2 NATIONAL SUPPLY CHAIN

NR/L3/SCO/311/	Title	Issue	Issue Date
03	Technical Asset Management Meeting	2	Mar 2019
04	Engineering Change	2	Mar 2019
05	Contractual Arrangements	2	Mar 2019
06	Safety Performance Monitoring	2	Mar 2019
Maintenance Dev	elopment		
07	Maintenance Document Control, Review and Revision	1	June 2018
Maintenance Man	agement		
08	Removal and Release of Trains to Traffic	2	Mar 2019
09	Deferral of Maintenance or Repair	2	Mar 2019
10	Post-Accident and Incident	2	Mar 2019
11	Level 1 Inspection	1	June 2018
12	Maintenance Programme	1	June 2018
Maintenance Deli	very		
13	Planning and Supervision of Maintenance	2	Mar 2019
14	Maintenance Recording	1	June 2018
15	Tools and Equipment	1	June 2018
16	Handling and Storage of Safety Related Components	2	Mar 2019
17	Asset Configuration Management	1	June 2018
18	Reporting of Corrective Maintenance and Repairs	1	June 2018
Operations			
19	Operational Requirements for SCO Fleet	1	June 2018

#### NR/L3/SCO/313

On-Track Machines (OTMs) Driver and Operations Standards Manual Issue 9 Dec 20

Compliance 06/03/21

Replaces NR/L3/SCO/313 Iss 8; Sep 19

This standard provides a central reference point of:

a) Safety Management System (Transport Undertaking) and the supporting safety procedures to support the Mainline Certificate; and b) information, operational and procedural requirements for the operation of OTMs.

NR/L3/SCO/313/	Title	Issue	Issue Date
SP-1.01	Professional OTM Driver Policy	2	Jun 2019
SP-1.02	Recruitment and Selection of OTM Driver Operators	2	Jun 2018
SP-1.03	Medical Standards for OTM Driver Operators	2	Jun 2018
SP-1.03/AA	Employee List of Visual Correction Measures	2	Jun 2018
SP-1.04	Training Needs Analysis for OTM Driver Operators	2	Sep 2019
SP-1.04/AA	Training Needs Analysis Flowchart	2	Sep 2019
SP-1.06	Initial OTM Driver Training	2	Sep 2019
SP-1.07	Transfer of OTM Drivers	2	Jun 2019
SP-1.08	OTM Driver Competence Standards	4	Dec 2020
SP-1.09	OTM Driver Development Plan	3	Mar 2019
SP-1.10	OTM Driver Route Knowledge	2	Dec 2018
SP-1.10/FA1	Route Risk Assessment	2	Dec 2018
SP-1.11	OTM Type Knowledge	2	Sep 2020
SP-1.12	OTM Driver Licence Certificate	2	Mar 2019
SP-2.01	Cab Access	2	Jun 2019
SP-2.01/AA	Cab Access: Cab Pass Types	2	Jun 2019
SP-2.01/AC	Cab Access: Information to Driving Compartment Visitors	2	Jun 2019
SP-2.01/AD	Cab Access: Information Brief for Other FOC/OTM Drivers	2	Jun 2019
SP-2.02	Urgent Safety Related Operating Advice	1	Dec 2015
SP-2.04	OTM Driver Personal Electronic Devices Protocol	2	Dec 2018
SP-2.04/AA	OTM Driver Mobile Communications and Personal Electronic Devices Brief	2	Dec 2018
SP-2.04/AB	OTM Driver Mobile Communications and Personal Electronic Devices Brief Acknowledgement form	2	Dec 2018
SP-2.04/AC	Non-OTM Crew / Safety Critical Staff or Manager, Mobile Communications and Personal Electronic Devices Brief	2	Dec 2018
SP-2.05	Defective OTM On-train Equipment	5	Sep 2020
SP-2.05/AA	Defective OTM On-train Equipment – List of OTM Equipment and Actions To Be Taken	6	Dec 2020
SP-2.05/AB	Defective High Output Core Vehicles: On-train Equipment - List of Equipment and Actions To Be Taken	1	Sep 2020
SP-2.06	Safety of The Line Investigations	2	Dec 2020
SP-3.01	OTM Speed Management	1	Dec 2015
SP-3.01/AC	OTM Speed Management – Approved Radar Speed Checking Equipment	1	Dec 2015
SP-3.02	On Train Data Recorder (OTDR) Operating Requirements	2	Mar 2019
SP-3.03	Managing Fatigue In Safety Critical Workers	2	Sep 2020

### 4.16 NATIONAL DELIVERY SERVICE / NATIONAL SUPPLY CHAIN 4.16.2 NATIONAL SUPPLY CHAIN

NR/L3/SCO/313/	Title	Issue	Issue Date
SP-3.04	Managing OTM Incidents	2	Sep 2020
SP-3.04/AA	Managing OTM Incidents: NR Guidance Table	2	Sep 2020
SP-3.05	Chain of Care	2	Jun 2018
SP-3.06	General OTM Driver Operators Management Instructions	3	Jun 2019
SP-4.05	Operation of Vehicles Fitted With Wheelskates	2	Sep 2020
SP-4.11	Protection Arrangements for Working on OTMs	2	Sep 2020

 NR/L3/SCO/314
 Engineering Assurance for T&RS, OTM and OTP Projects
 Compliance
 Replaces

 Issue 1; Dec 18
 02/03/19
 New at Issue 110

This standard defines the minimum project engineering assurance arrangements for all Supply Chain Operations (SCO) capital programmes for the enhancement and renewal of Traction & Rolling Stock (T&RS), On-Track Machines (OTMs) and On Track Plant (OTP). This standard defines the best practices and processes that should be used so that project engineering assurance is correctly managed. **Associated Documents** 

# NR/L3/SCO/314TitleIssue DateT01Technical Review1Dec 2018T02Technical Change Proposal1Dec 2018

NR/L3/SCO/320 Supplier Quality Assurance (SQA) Issue 2; Sep 20 Com 05/12	InplianceReplaces2/20NR/L3/SCO/320 lss 1; Sep 18
--	--

This document describes the framework for completion of Supplier Quality Assurance (SQA) activities to reduce the risk and likelihood of product failure potentially attributed to safety incidents or train delay posed by the introduction of poor quality material and product lines, provided from External Suppliers/Manufactures managed by Supply Chain Operations (SCO), Route Service (RS), into the Network Rail managed infrastructure.

#### Network Rail Standards

#### 4.17.1 OPERATIONS & CUSTOMER SERVICES

	Level 2		
NR/L2/OCS/009	Network Capability Management Procedure Issue 1; Mar 10	<b>Compliance</b> 06/03/10	Replaces New at Issue 75
This standard sets ou	t requirements for the management of Network Canability so as to r	meet the company's	s regulatory and commercial

This standard sets out requirements for the management of Network Capability, so as to meet the company's regulatory and commercial obligations to its stakeholders. It defines procedures for making changes to the capability of the network and highlights that physical changes to the network shall not be made unless the correct procedure(s), including Network Change, where applicable, have been followed and completed. It also requires that the published capability of the network is amended concurrently with the completion of any physical change.

NR/L2/OCS/042 Railway Operational Code Implementation Review Process Issue 3; Mar 11	n, Variation and Compliance 05/03/11	Replaces NR/L2/OCS/042 Iss 2; Dec 08
---	--------------------------------------	---

This specification describes the sections of the Railway Operational Code, how reviews will be conducted and the arrangements and processes for dealing with variations.

NR/L2/OCS/060	Customer requirements for the Provision of Train Running	Compliance	Replaces
	Information on Stations Issue 1: Dec 08	01/12/08	New at Issue 70

This standard provides customers at the railway station with a consistency as to the provision of information screens. The standard describes the type of screen (in terms of the content shown) and the location of each type of screen. This is provided for each type of station based on the station size standard A - F classification and applies to new and enhancement systems, as well as renewals where sufficient funding is available.

NR/L2/OCS/070	Major Infrastructure Changes – the Provision of Staff Briefing	Compliance	Replaces
	Material to Train Operators Issue 4; Mar 11	05/03/11	NR/SP/OPS/070 Iss 3; Jun 06

To define the process by which Network Rail ensures that suitable and sufficient briefing materials are supplied to Train Operators to ensure a safe transition following significant infrastructure changes. Infrastructure Projects shall have adequate procedures in place to ensure compliance with the requirements of this procedure. This will normally be covered by the 'Guide to Railway Investment Projects'.

NR/L2/OCS/098	Management of Short-term Network Change Issue 2; Jun 09	Compliance	Replaces
		06/06/09	NR/L2/OCS/098 lss 1; Dec 07

This document advises local managers of a change in procedure covering network capability whereby a reduced level of maintenance can be applied to sections of route commensurate with a reduced capability or temporary cessation of traffic. This arrangement shall be formalised through a revised Maintenance Regime Agreement and shall be conditional upon the satisfactory conclusion of Network Change consultation, including the arrangements for re-instatement.

#### 4.17.2 OPERATIONS PRINCIPLES & STANDARDS

# Company Standards RT/LS/P/200 Network Rail Security Manual Issue 2; Apr 05 Replaces RT/LS/P/020 Iss E1; Aug 04 The purpopse of this standard is to mandate the use of the Network Rail security manual and to describe the processes that shall be used to control the issue, use and amendment of the content. Replaces

 RT/LS/P/250
 Emergency Response Manual Issue 2; Apr 05
 Replaces

 RT/LS/P/250 Iss 1; Aug 04
 RT/LS/P/250 Iss 1; Aug 04

This purpose of this standard is to mandate the use of the Network Rail Emergency Response Manual and to describe the processes that shall be used to control the issue, use and amendment of the content.

	Level 1		
NR/L1/OPS/010	Signals Passed at Danger (SPAD) and Signal Reversions Affecting Trains Issue 13; Sep 19	<b>Compliance</b> 07/12/19	<b>Replaces</b> NR/L1/OPS/010 lss 12; Mar 10
structured process for	andard is, in accordance with the requirements applicable to an Infra the immediate actions required in dealing with SPADs or Movement PAD incident and subsequent management of SPAD issues within N	Authority's passed	without authority, gathering
NR/L1/OPS/290	Network Rail Business Continuity Management Issue 1; Jun 17	Compliance 02/09/17	Replaces New at Issue 104
of the Business Contin	s the mandated requirements for the management of Business Cont uuity Management (BCM) processes and procedures in place and wi icy is in place as part of the Business Continuity Management Fram	hat is required to sa	
	Level 2		
NR/L2/OPS/015	Working of Passenger Trains Over Non-Passenger Lines Issue 2; Sep 19	Compliance 07/12/19	<b>Replaces</b> NR/L2/OPS/015 lss 1; Dec 08
The purpose of this Co trains over non-passer	ompany Standard is to detail the arrangements to be put in place by nger lines.	Network Rail Route	s for safe working of passenger
NR/L2/OPS/021	Weather – Managing the Operational Risks Issue 8; Jun 19	Compliance 07/09/19	<b>Replaces</b> NR/L2/OCS/021 lss 7; Sep 17
<ul> <li>prepares, mana</li> </ul>	er with NR/L3/OPS/021 mandates how Network Rail: ges and responds to operational risks arising from adverse and extra tigates and manages seasonal weather related activities.	eme weather events	3;
NR/L2/OPS/031	Assessing and Assuring the Impact of Operational Risks Relating to Changes to the Train Plan Issue 10; Sep 19	Compliance 07/03/20	Replaces NR/L2/OCS/031 Iss 9; Sep 14
	s a framework whereby Network Rail can identify, assess, evaluate a ervice, prior to the publication of the Working Timetable (WTT).	and assure operatio	nal risks associated with prospective
NR/L2/OPS/033	Recording Spoken Safety Critical Communications between Possession Management and Engineering Trains / On-Track Plant Drivers when Working in Possessions and Worksites Issue 3; Jun 19	Compliance 07/03/20	<b>Replaces</b> NR/L2/OPS/033 Iss 2; Mar 09
The purpose of this bu engineering trains and	isiness process is to implement a procedure which mitigates the risk on track plant.	s associated with ve	erbally controlling the movement of
NR/L2/OPS/034	Management of Rule Book Change Issue 2; Jun 17	Compliance 02/09/17	<b>Replaces</b> NR/L2/OPS/034 lss 1; Dec 09
•	provides a framework for Network Rail to review proposed changes Traffic Operations Management Standards Committee.	s and additions to th	e GE/RT8000 Rule Book prior to
NR/L2/OPS/035	Dissemination of Urgent Operating Advice Issue 4; Aug 08	Compliance 26/08/08	Replaces NR/L2/OPS/035 Iss 3; Apr 07
This documents how N	Network Rail shall initiate or receive urgent operating advices and ho	ow these shall be dis	stributed.

# 4.17 OPERATIONS & CUSTOMER SERVICES / PRINCIPALS & STANDARDS

OPS Level 2

NR/L2/OPS/037	Management of Spoken Safety Communication Issue 2; Dec 07	Compliance 01/12/07	<b>Replaces</b> RT/LS/P/037 Iss 1; Oct 01	
This document details	Network Rail's arrangements for the management of spoken safety	communications.		
NR/L2/OPS/060	The Management of Heat Related Emergency Restrictions of Speed Resulting from High Air Temperatures Issue 3; Mar 10	<b>Compliance</b> 06/03/10	Replaces NR/L2/OPS/060 lss 2; Aug 08	
forecast of Hot Weath	ocument is to set the procedure for the management of heat related l er. The purpose of the standard is to maintain operational safety yet the procedure supports NR/CS/OPS/021.			
NR/L2/OPS/095	High Risk Sites for Wrong Side Track Circuit Failures in Leaf Areas and for Low Rail Adhesion Issue 6; Jun 19	<b>Compliance</b> 07/09/19	<b>Replaces</b> NR/L2/OCS/095 lss 5; Sep 15	
	s to identify, risk rank and create a removal plan for any location whic wrong side track circuit failures (WSTCFs) under leaf fall contamination Content		as a high risk site in respect of	
NR/L2/OPS/101	Temporary Vehicular Level Crossings and Temporary Increased use of Existing Level Crossings Issue 3; Mar 10	Compliance 06/03/10	<b>Replaces</b> NR/L2/OPS/101 Iss 2; Jun 08	
	andard is to set out the protection requirements and safety precautio mporary special use of existing private vehicular crossings. It sets ou arrangements.			
NR/L2/OPS/104	Planning and Control of Steam Locomotive Operation Issue 1; Oct 07	<b>Compliance</b> 06/10/07	Replaces RT/D/S/009 Iss 3 RT/D/C/087 Iss 1	
This standard has bee Infrastructure.	en created to enable Network Rail functions to correctly plan for stear	m locomotive/train c	pperation on Network Rail Managed	
NR/L2/OPS/110	Requirements for the Weekly Operating Notice, Periodical Operating Notice and Local Operating Instructions (incl. Sectional Appendix) Issue 3; Dec 16	Compliance 04/03/17	<b>Replaces</b> NR/L2/OPS/110 Iss 2; Jun 08	
	ates requirements for the production of information related to enginee ocal Operating Instructions.	ering work, alteration	ns to track and signalling	
NR/L2/OPS/202	Principles, Timescales and Functional Responsibilities for Engineering Work, Access and Heavy Resource Planning Issue 7; Jun 17	Compliance 02/09/17	<b>Replaces</b> NR/L2/NDS/202 Iss 6; Mar 12	
undertake inspection,	s defines the business planning process that enables engineering ac maintenance, renewal and enhancement of the network in complian and business risks associated with arrangements for engineering ac	ce with the Network		
NR/L2/OPS/250	Network Rail National Emergency Plan Issue 7; Mar 19	Compliance 02/03/19	<b>Replaces</b> NR/L2/OCS/250 lss 6; Mar 16	
This document describes the arrangements in place to provide an effective response to accidents, incidents and other emergencies on or affecting Network Rail controlled infrastructure across Great Britain. It describes the responsibilities of Network Rail, and it also outlines the responsibilities of passenger / freight operating companies and other interfacing organisations in relation to this plan. It is intended to implement the requirements of the Railway Group and Network Rail Company Standards and other applicable codes and legislation.				
NR/L2/OPS/253	Specification for Rail Operating Centres Issue 1; Mar 20	Compliance 06/06/20	Replaces New at Issue 115	
The purpose of the specification is to bring together the technical requirements of the building, with the operational requirements of the Route and the personal needs of the individuals, which allow the ROC to operate effectively. So that the ROC can respond to different levels of occupation by signalling, control and electrical control teams, and to the introduction of new technology.				
NR/L2/OPS/254	Manual for the Principles of Operational Simulation Issue 1; Dec 17	Compliance 03/03/18	<b>Replaces</b> New at issue 106	
ongoing competence.	s states the principal requirements for operational simulation to test the document provides a framework that matches levels of simulation sciencity on the level of simulation required to provide competent states the states of the second states of the states of the second states of	on to the delivery of	operational competence outcomes.	

01

Issue Date

Dec 2017

# 4.17 OPERATIONS & CUSTOMER SERVICES / PRINCIPALS & STANDARDS

OPS Level 3

NR/L2/OPS/290         Business Continuity Management Issue 1; Mar 18         Compliance 01/09/18         Replaces           New at issue 107	NR/L2/OPS/290	Business Continuity Management Issue 1; Mar 18	· · · · · · · · · · · · · · · · · · ·		
---	---------------	--	---------------------------------------	--	--

This standard is aligned to BS ISO 22301:2012 and BS EN ISO 22313:2014, and sets out a principles-based approach for effective BCM to enable:

• The effective and consistent identification of organisational priorities, asset criticality, and the risks they face;

Appropriate strategies and plans to be developed to manage disruption and restoration of services within the organisation's risk appetite;
 The effective governance and assurance of BCM, and consideration of BCM in the wider management and strategy decisions of Network Rail

NR/L2/OPS/291	Railway Crime Risk Management Issue 1; Dec 19	<b>Compliance</b> 07/03/2020	Replaces NR/L2/OCS/050 Iss 1*

This specification sets out the high-level requirements for Network Rail's management, monitoring, risk assessment and mitigation / reduction of railway crime activity. It is set within the context of the wider management of railway crime and so contains frequent references to railway crime matters.

\* Withdrawn Dec 2018

		Level 3		
NR/L3/OPS/002	Driving Cab Passes Issue 8; Mar 19		Compliance 02/03/19	<b>Replaces</b> NR/L3/OPS/002 lss 7; Sep 18

This document allows Network Rail employees and its contract employees to conduct safe and efficient inspections of Network Rail managed infrastructure from the driving cab of a train.

It also enables Network Rail to meet its cab access control obligations under Department for Transport security instructions and the obligations towards train operator duty holders who are responsible for the safety critical driving cab environment.

Includes Excel Content

NR/L3/OPS/009	Track Circuit Operating Device (TCOD) Identification of	Compliance	<b>Replaces</b>
	Locations for Use Issue 4; Dec 19	07/03/2020	NR/L3/OPS/009 Iss 3; Aug 08

This standard specifies requirements to determine where a Track Operating Device -T-COD) may be used in order to comply with the Rule Book. It contains instructions for the use and application of Remote-Controlled Tracker Circuit Operating Devices (RC T-COD).

NR/L3/OPS/021	Weather Management Index Issue 5; Sep 20	Compliance	Replaces
		05/12/2020	NR/L3/OPS/021 Iss 4; Mar 20

This manual is an index of the weather management modules which manage the risk associated with adverse, extreme and seasonal weather conditions and forecasts.

(Contains NR/BS/LI/453, NR/BS/LI/454)

NR/L3/OPS/021/	Title	Issue	Issue Date
01	Autumn Management	1	Jun 2019
02	Summer Management	1	Sep 2020
03	Winter Management	1	Dec 2019
05	High Winds	1	Dec 2019
07	Tree Management for Adverse and Extreme Weather	1	Mar 2020
08	Earthworks (Contains NR/BS/LI/453)	1	Jun 2019
09	Management of Structures During Adverse and Extreme Weather	1	Jun 2019
10	Joint Seasons Management Groups	1	Sep 2019
11	Seasonal Calendars	1	Sep 2020
12	Flooding - Management of Drainage	1	Sep 2020
13	Extreme Weather Response Process (Contains NR/BS/LI/454)	1	Dec 2019

NR/L3/OPS/045

National Operating Procedures Index Issue 16; Feb 21

Compliance 01/05/21

Replaces NR/L3/OPS/045 15; Jan 21

This standard provides an index of the National Operating Procedures (NOPs) manual which contains a mandatory and unified suite of procedures for all Network Rail with operational responsibilities. (Contains NR/BS/LI/455)

NR/L3/OPS/045	Title	Issue	Issue Date
Section 1	Location Management & Self-Assurance		
1.01	Quarterly Health, Safety & Welfare Inspections of Staffed Operational Locations	1	Sep 2017
1.02	Self-Assurance	2	Jun 2018
1.03	Personal Use of Technology, IT and Domestic Radios in Operational Locations	1	Sep 2019
1.04	Checks of Train Register / Occurrence Books	1	Dec 2019
1.06	National Operations Quality Assurance Review (Assistance for Regions)	1	Oct 2020
Section 2	People, Training & Competence		
2.01	Quality Assurance in Occupational Competence	3	Dec 2019
2.02	Controller Competence Assessment Process	3	Dec 2019
2.03	Electrical Control Operator Competence and Assessment Framework	3	Jun 2018

# 4.17 OPERATIONS & CUSTOMER SERVICES / PRINCIPALS & STANDARDS

#### OPS Level 3

NR/L3/OPS/045	Title	Issue	Issue Date
2.04	Operational Competence Management	1	Dec 2019
2.05	Train Dispatch Competence – Assessment Process	2	Jun 2018
2.06	Competence Standard and Assessment Framework for Operating Signalling Equipment	3	Sep 2020
2.08	Competency Framework to Carry Out the Role of Level Crossing Keeper	1	Dec 2019
2.11	Safety Critical Work (includes PowerPoint Briefing)	2	Dec 2020
2.12	Operational Development Day and Safety Briefings	2	Sep 2020
2.13	Control of Excessive Working Hours for Persons Undertaking Safety Critical Work	3	Oct 2020
2.14	Additional Monitoring of Employees and Support Procedure	1	Sep 2017
2.15	Mandatory and Additional Visits to Employees at Operating Locations	2	Jun 2018
2.16	Monitoring the Quality of Spoken Communications	3	Nov 2020
2.17	Signalling Location Training Plans	1	Sep 2017
2.18	Manual Signalling Level Force Management (includes Excel content)	2	Sep 2018
2.19	Customer Service Assistance Competence Assessment Process	1	Jun 2018
2.20	Station Management Training and Competence	1	Feb 2021
Section 3	System Operations		
3.01	Level Crossings – Keeping a Record of Telephone Calls	1	Sep 2017
3.02	Preparation and Distribution of Local Instructions	2	Jun 2018
3.03	Preparation and Distribution of Blocked to Electric Trains (BTET) Instructions	1	Sep 2017
3.04	Signalling and Permanent Way Alterations Preparation of Supplementary Signalling Notices	1	Sep 2017
3.05	Radio Communication Failures	2	Oct 2020
3.06	Dynamic Risk Assessment Process	2	Nov 2020
3.07	Signalling System Failures, Lineside Safety Equipment Failures, Track Defects and Receiving and Responding to RT3185 Forms	2	Jun 2018
3.10	Isolations, Loss of Power or Damage to Third Rail Equipment	1	Sep 2017
3.11	Electrical Isolations AC (OLE)	2	Jun 2018
3.12	Wrong Routing Incidents	1	Sep 2017
3.13	Assistance for Disabled, Stranded and Failed Trains (Railway Operational Code)	1	Sep 2017
3.14	Station Stopping Incidents	1	Sep 2017
3.15	Defective On-Train Equipment	2	Sep 2019
3.16	Train Door Incidents	1	Sep 2017
3.17	Weather Arrangements (Contains NR/BS/LI/455) (includes Excel content)	3	Jun 2020
3.18	Operation and Control of Heritage Trains	1	Sep 2017
3.19	Speed Restrictions	2	Jun 2018
3.20	New / Late Change To Planned Possessions & Communications Protocol	1	Sep 2017
3.21	Asset Monitoring Systems Wheel Impact Load Detector (WILD) and Hot Axle Box Detector (HABD)	1	Sep 2017
3.22	Response to Remote Condition Monitoring Alarms	1	Sep 2017
3.23	Train Service Management	1	Sep 2017
3.24	RIS-3350-TOM – Urgent Operating Advice and RIS-8250-RST – Safety Related Defect Reports	1	Sep 2017
3.25	Additional Track Access (VSTP)	2	Jun 2018
3.26	Management of Freight Services During Disruption	1	Sep 2017
3.27	Briefing of Immediately Transferable Lessons From Serious Operational Incidents	1	Sep 2017
3.28	Monitoring of Radio Electronic Token Block (RETB)	1	Sep 2017
3.29	Ground Frame Local Instructions	1	Sep 2017
3.30	Detailed Assessment for Determining Suitability of Single Lines for Modified Working and Authorising the Use of Modified Working <i>(includes Excel content)</i>	2	Jun 2018
3.31	Permissive Platform Working (includes Excel content)	1	Sep 2017
3.32	Temporary Block Working (TBW) & Emergency Special Working (ESW)	2	Dec 2019
3.33	Authorising Trains to Coast with Pantographs Lowered	1	Sep 2017
3.34	Bridge Strikes from Road Vehicles and Waterborne Vessels	1	Sep 2017
3.35	Managing the Files and Investigation of Signals Passed at Danger (SPAD) Events	1	Sep 2017
3.36	Signals Passed at Danger (SPAD) or Signals Passed at RED (SPAR)	1	Sep 2017
3.37	Operational Workload Assessment (includes Excel content)	1	Jun 2019
3.40	Emergency Operation of Signalling Locations	1	Jan 2021
Section 4	Incident Management & Security		
4.01	Evacuation and Security Management of Signalling Locations, Controls, Stations and Trains	3	Mar 2019
4.02	Preparation and Distribution of Emergency Plans	2	Jun 2018
4.03	Emergency Arrangements	1	Sep 2017
4.04	Incident Management – Initial Advice and Guidance	1	Sep 2017
4.05	Management of Infrastructure Incidents	1	Sep 2017
4.06	Station Overcrowding and Special Events	1	Sep 2017
4.07	Taking Samples of Railhead Contamination	2	Dec 2019
4.08	Reporting of Dangerous Goods Events	1	Sep 2017

## 4.17 OPERATIONS & CUSTOMER SERVICES / PRINCIPALS & STANDARDS

NR/L3/OPS/045	Title	Issue	Issue Date
4.09	Fires	1	Sep 2017
4.10	Emergency Services Personnel On or Near the Line	2	Jun 2018
4.11	Reporting and Risk Assessing Railway Crime	2	Dec 2019
4.12	Gas Escapes and Gas Emergencies	1	Sep 2017
4.13	Air Traffic Incidents	1	Sep 2017
4.14	Control of Environmental Incident Procedures	2	Dec 2017
4.15	Managing Stranded Passengers and Train Evacuation (includes PowerPoint Briefing)	3	Dec 2020
4.16	Person Struck by Train and Fatality Management	3	Nov 2020
4.17	Security and Storage of Detonators	1	Sep 2017
4.18	Management of Station Security and Crime	2	Jun 2018
4.19	Station Security and Event Plans	3	Mar 2019
Section 5	Station Operations		
5.01	Planned General Inspections and Management of Faults and Defects	1	Sep 2017
5.02	Management of Escalators, Lifts and Other Station Equipment	1	Sep 2017
5.03	Management of Station Vehicles and Other Plant	1	Sep 2017
5.04	Management of Station Works	1	Sep 2017
5.05	Management of Access and Restricted Areas	1	Sep 2017
5.06	Management of the Operational Railway Interface	1	Sep 2017
5.07	Management of Filming, Photography, Exhibition Sites, Promotions and Charities	1	Sep 2017
5.08	Management of Retail Activities	1	Sep 2017
5.09	Management of Station Safety Briefing	1	Sep 2017
5.10	Management of Environmental Arrangements	1	Sep 2017
5.11	Management of Adverse Weather at Stations	1	Sep 2017
5.12	Management of Risk and Change	1	Sep 2017

#### NR/L3/OPS/084 Line Clear Arrangements Following Engineering Works in Axle Counter Areas - Line Clear Verification Process Compliance 06/06/20 Replaces Issue 5; Mar 20 NR/L3/OPS/084 Iss 4; Sep 18

The purpose of this work instruction is to manage the risk of vehicles being left on track following engineering possession subject to the Line Clear Verification (LCV) process being completed.

NR/L3/OPS/111	Weekly Operating Notice - Format and Content Issue 4; Dec 16	Compliance	Replaces
		04/03/17	NR/L3/OCS/111 Iss 3; Mar 11

To mandate how Network Rail shall manage the format, content and production of the Weekly Operating Notice (WON) to give consistency.

NR/L3/OPS/251	Unmanned Aircraft System (Drone / UAS) Operations	Compliance	Replaces
	Issue 3; Sep 19	07/09/19	NR/L2/OPS/251 lss 2; Mar 19

This work instruction sets out:

a) the operating arrangements for in-house trained Drone Pilots, Framework Drone Pilots and Drone Pilots operating on behalf of lineside neighbours

b) mitigates the risk of uncontrolled operation of Small Unmanned Aircraft (SUA / Drones) being operated near, on or over Network Rail infrastructure, as these may result in:

· damage to overhead lines and electrical wires;

- distractions for train drivers; and
- system failure resulting in injury or derailment.

(Contains NR/BS/LI/462)

NR/L3/OPS/255	Mitigation of Point Run Throughs Within Engineering	Compliance	Replaces
	Worksites – Points Stop Equipment (PSE) Process	05/06/21	New at Issue 119
	Issue 1; Mar 21		

The purpose of this standard is to contribute to the safe management and control of engineering train / On-track machines (OTM) / On-track plant (OTP) movements over or near trailing points within the worksite to mitigate point run throughs. *Includes PowerPoint documents* 

NR/L3/OPS/303	Possession of the Line for Engineering Work Delivery	Compliance	<b>Replaces</b>
	Requirements Issue 4; Jun 17	02/09/17	NR/L3/NDS/303 Iss 3; Jun 10

The purpose of this work instruction is (in conjunction with GE/RT8000/T3 Possession of the line for engineering work and associated Handbooks), to inform Network Rail staff and applicable support services contractors the responsibilities and delivery requirements associated with taking a possession of the line for engineering work. The work instruction reduces the potential for conflict between possessions and the operational railway during engineering work.

Includes Excel Content

## 4.17 OPERATIONS & CUSTOMER SERVICES / PRINCIPALS & STANDARDS

OPS Guidance

	Guidance Notes	
NR/OPS/DEV/009	COVID-19 Network Rail: Good Practice Guide for Working at Operational Locations (Signal Boxes, Electrical Control Rooms, Controls) during COVID 19 Issue 1; Jun 20	Replaces New at Issue 116
COVID 19 guidance de	ocument for Network Rail Staff	
NR/GN/OPS/005	Control and Testing with Rolling Stock Using Special Operating Instructions Issue 2; Jun 09	Replaces RT/LS/C/005 lss 1; Aug 02

This document provides guidance for controlling, so far as is reasonably practicable, the hazards and risks arising from the testing using rolling stock without taking an absolute possession of the line in accordance with the Rule Book Module T3.

Replaces

Replaces

### 4.18 RAIL MOUNTED VEHICLE & PLANT

#### **Specifications (including Procedures)**

#### RT/E/S/40017 Core Maintenance Specification for Powered Scrubber/ Sweeper

Issue 1; Feb 1996

This is a generalised maintenance specification for powered scrubbers/sweepers.

### Product Specifications

### RT/E/PS/00016 Lineside Hot Axle Bearing Detectors Issue 1; Oct 02

This product specification states the technical requirements for hot axle bearing detector systems to be installed on Network Rail's operational infrastructure. Their purpose is to observe the rolling stock and identify and provide warning of an overheating axle bearing.

#### Level 1

NR/L1/RMVP/0001	Plant and Traction and Rolling Stock Policy Issue 5; Jun 19	<b>Compliance</b> 07/09/19	<b>Replaces</b> NR/L1/RMVP/0001 Iss 4; Sep 17

The implementation of this policy supports the management of Network Rail Plant and Traction and Rolling Stock (T&RS) assets to mitigate the following:

- non-compliance with legislation and regulatory requirements;
- operational safety risks on Network Rail managed infrastructure; and
- operational commercial risks caused by non-availability or failure.

#### Level 2

NR/L2/RMVP/0001         Acquisition of Railbound Vehicles and On Track Plant Issue 4; Sep 19         Compliance 07/12/19         Replaces           NR/L2/RMVP/0001 Iss 3; Jun 17	· · · · · · · · · · · · · · · · · · ·	
---	---------------------------------------	--

This Standard defines the minimum requirements for all technical and engineering activities related to the safe acquisition of Railbound Vehicles and On Track Plant assets within the Plant and Traction and Rolling Stock (T&RS) portfolio. The implementation of this standard helps to mitigate the following risks:

- ordering of vehicles, supply of safety critical products and services as defined in NR/L1/RMVP/0001 that are not fit for purpose;
- inability to get NoBo/DeBo/AB/PAB approval of new vehicles or vehicle upgrades; and
- that vehicles do not meet end user's requirements.

NR/L2/RMVP/0002	Operation and Use of Railbound Vehicles and On-track Plant	Compliance	Replaces
	Issue 3; Sep 19	07/12/19	NR/L2/RMVP/0002 lss 2; Jun 17

This Standard defines the minimum requirements for all technical and engineering activities related to the operation and use of Railbound Vehicles and On Track Plant (OTP) assets within the Plant and Traction and Rolling Stock (T&RS) portfolio. The implementation of this standard helps to mitigate the following risks:

a) dangerous use of Network Rail (NR) owned or hired in vehicles due to

- incorrect work planning;
- operation by non-competent staff;
- poor asset condition;
- misuse of equipment

b) operation of rail vehicles without the correct documentation in place; and

c) lack of accident management process in place for rail vehicle accidents.

NR/L2/RMVP/0003	Assurance, Performance & Monitoring of Railbound Vehicles	Compliance	Replaces
	and On Track Plant Issue 2; Sep 19	07/12/19	NR/L2/RVE/0003 lss 1; Dec 10

This Standard defines the minimum requirements for all technical and engineering activities related to the provision of Assurance and Performance Monitoring for Railbound Vehicles and On Track Plant (OTP) assets within the Plant and Traction and Rolling Stock (T&RS) portfolio.

The implementation of this standard will control risk associated with the use of vehicles, supply of safety critical products and provision of services as defined in NR/L1/RMVP/0001 that are not fit for purpose.

Note: NR/L2/RMVP/00022 Issue 2, (aka NR/PS/ELP/00022) is no longer mandatory, as of July 2012

NR/L2/RMVP/0090	Management of Maintenance and Change for Railbound	Compliance	Replaces
	Vehicles and On Track Plant Issue 4; Sep 19	07/12/19	NR/L2/RMVP/0090 Iss 3; Jun 12

This Standard defines the minimum requirements for all technical and engineering activities related to the management of maintenance and associated changes to assets or processes for Railbound Vehicles and On Track Plant (OTP) assets within the Plant and Traction and Rolling Stock (T&RS) portfolio.

The implementation of this Standard will mitigate the following:

a) The deployment of vehicles, safety critical products and services that are not fit for use; and

b) The risk to Network Rail (NR) staff, including agents acting on their behalf, contractors and the public through poorly controlled changes to assets or associated processes.

NR/L2/RMVP/0131	Design and Installation of Fuelling, Lubrication Oil and	Compliance	Replaces
	Coolant Storage and Delivery Systems Issue 1; Dec 09	06/03/10	New at Issue 74

This standard defines the technical requirement for the Design and Installation of Fuelling, Lub oil and Coolant Storage and Delivery Systems to ensure the equipment achieves its intended design life and maintains the required levels of availability and reliability.

NR/L2/RMVP/0139	Design and Installation of Traversers Issue 1; Dec 09	Compliance	Replaces
	5	06/03/10	New at Issue 74

This standard defines the technical requirements for the Design and Installation of Traversers to ensure the equipment achieves its intended design life and maintains the required levels of availability and reliability.

NR/L2/RMVP/0140	Design and Installation of Turntables Issue 1; Dec 09	Compliance	Replaces
		06/03/10	Now at Issue 74

This standard defines the technical requirements for the Design and installation of Turntables to ensure the equipment achieves its intended design life and maintains the required levels of availability and reliability.

NR/L2/RMVP/0142	Refurbishment of Underfloor Wheel Lathes Issue 1; Dec 09	Compliance	Replaces
		06/03/10	New at Issue 74

This standard defines the technical requirements for undertaking refurbishment of fixed underfloor wheel lathes to ensure the equipment achieves its intended design life and maintains the required levels of availability and reliability.

NR/L2/RMVP/0172	Management of the Control and Calibration of Inspection,	Compliance	Replaces
	Measuring and Test Equipment Issue 2; Sep 11	03/12/11	NR/L2/RMVP/0172 lss 1; Mar 11

This standard provides for the control and calibration of inspection, measuring and test equipment (IMTE) and specific tools. Examples of IMTE and specific tools are:

- Track level gauges
- Signalling measuring instruments
- Electrification & Plant height and stagger gauges
- Torque wrenches

NR/L2/RMVP/0200	Infrastructure Plant Manual Issue 10; Dec 18	Compliance	Replaces
		02/03/19	NR/PLANT/0200 Iss 9; Jun 17

This manual details requirements and guidance when using plant for the installation, renewal and maintenance of Network Rail's Managed Infrastructure.

Includes Excel Content

NR/L2/RMVP/0200/	Module Title	Issue	Issue Date
P100	Reporting and Investigation of Plant Related Events	3	Dec 2018
P101	Monitoring Plant Activities	3	Dec 2018
P102	Hand Arm Vibration Management	3	Dec 2018
P300	Plant Approval and Design	4	Dec 2018
P301	Road Rail Access Points	3	Dec 2018
P500	Competence and Fitness	3	Dec 2018
P501	Systems of Work	4	Dec 2018
P503	Lifting Operations	4	Dec 2018
P505	Safe Working With Plant	3	Dec 2018
P506	On-Track Machines	3	Dec 2018
P508	Mobile Elevating Work Platforms (MEWPS)	3	Dec 2018
P509	Trailers and Attachments	3	Dec 2018
P511	Vegetation Management	3	Dec 2018
P513	Mobile Plant (Non-Rail Mounted) and Road Vehicles	3	Dec 2018
P514	Hand-Controlled Trolleys	4	Dec 2018
P515	Portable and Transportable Plant	3	Dec 2018
P521	On-Track Plant Operations Scheme	3	Dec 2018
P700	Plant Maintenance	3	Dec 2018

#### NR/L2/RMVP/1332 Wheelsets and Axle Bearings Manual Issue 5; Sep 19 Compliance Replaces 07/12/19 NR/L2/RMVP/1332 Iss 4; Jun 17 The implementation of this standard helps to mitigate the following risks: a) non-compliance with current legislation and regulatory requirements; and b) operational safety risks on Network Rail managed infrastructure: • The dangerous use of Network Rail owned or hired in equipment containing wheelsets due to: o incorrect work planning o operation by non-competent staff o poor asset condition o misuse of equipment · operation of rail equipment containing wheelsets without the correct documentation in place; and lack of accident management process in place for Equipment containing wheelsets accidents. Compliance NR/L2/RMVP/01327 Maintenance Facilities for Rail Vehicles Issue 2; Dec 20 Replaces NR/L2/RVE/01327 Iss 1: Jun 08 06/03/21 This standard defines the minimum requirements for facilities owned, hired or leased by Network Rail, used for the servicing and maintenance of rail vehicles where Network Rail has engineering responsibility. NR/L2/RMVP/27035 Depot Protection Systems Issue 2; Sep 20 Compliance Replaces 05/12/20 RT/E/C/27035 lss 1; Dec 04 The purpose of this standard is to set out the minimum requirements for the design and installation of Depot Protection Systems (DPS). DPS is designed to protect staff and equipment by the safe and controlled movement of rail vehicles within a rail vehicle depot. The correct implementation of this standard provides a framework for compliance with legislation and industry standards. NR/L2/RMVP/27176 **Controlled Emission Toilet Servicing Installation** Compliance Replaces Issue 3; Sep 20 05/12/20 NR/SP/ELP/27176 Iss 2; Feb 06 This Standard defines the minimum requirements for technical and engineering activities related to the installation and use of Controlled Emission Toilet (CET) servicing facility. NR/L2/RMVP/27178 Examination of Pressure Vessels Issue 3; Sep 19 Compliance Replaces NR/SP/ELP/27178 Iss 2: Dec 05 07/12/19 This standard describes the minimum requirements for the maintenance of pressure vessels fitted within mobile and installed pressure systems and to meet the obligations of NR/L1/RMVP/0001. The management of pressure vessels and associated works, including maintenance, must be in accordance with the latest Pressure Systems Safety Regulations (PSSR). By the implementation of this standard, it will assist to mitigate the following risks: dangerous use of Network Rail owned or hired in equipment containing pressure vessels due to: o incorrect work planning o operation by non-competent staff o poor asset condition o misuse of equipment • operation of rail equipment containing pressure vessels without the correct documentation in place; and lack of accident management process in place for equipment containing pressure vessels. NR/L2/RMVP/27701 Replaces Management of Industrial Rail Vehicles Issue 1; Jun 17 Compliance 31/01/18 New at Issue 104 The implementation of this standard helps to mitigate the following risks: non-compliance with current legislation and regulatory requirements; and · operational safety risks on Network Rail managed infrastructure. NR/L2/RVE/0130 **Design and Installation of Carriage Washing Machines** Compliance Replaces 01/03/09 RT/E/C/27031 Iss 1; Dec 04 Issue 1: Dec 08 This standard defines the technical requirements for carriage washing machines and shall be referenced when compiling project remits and technical workscopes for renewal and enhancement schemes. NR/L2/RVE/0132 Design and Installation of Cranes Issue 1; Dec 08 Compliance Replaces 01/03/09 New at Issue 70 This specification defines the technical requirements to be considered when procuring new fixed cranes. This document shall be referenced when producing project remits and technical workscopes for the installation of cranes. It all also defines the information to be supplied to crane manufacturers when undertaking the procurement. NR/L2/RVE/0133 **Design and Installation of Underfloor Wheel Lathes** Compliance Replaces Issue 1; Dec 08 01/03/09 New at Issue 70 This specification lays down the technical requirements for the design and installation of underfloor wheel lathes used for the reprofiling of wheelsets whether attached to the rolling stock or individually. The standard shall be referenced whilst compiling project remits and technical workscopes for underfloor wheel lathe projects

NR/L2/RVE/0134	Shunting Vehicles for use with Underfloor Wheel Lathe	Compliance	Replaces
	Facilities Issue 1; Dec 08	01/03/09	New at Issue 70

This standard defines the technical requirements for battery operated shunting vehicles whether they be permanently mounted on the rail or road/ rail vehicles. The shunting vehicles are to be used solely for the haulage of rolling stock over fixed underfloor wheel lathes and are a replacement for capstan winch systems that have been used historically.

This standard details the technical requirements for mobile wheel reprofiling machines and shall be referenced when compiling project remits and technical workscopes for the procurement of mobile wheel lathes. Mobile wheel lathes will be used as an alternative resource for tyre turning at Light Maintenance Depots whilst fixed underfloor wheel lathes are undergoing major overhaul or renewal.

NR/L2/RVE/0136	Vehicle Lifting Jacks Issue 1; Dec 08	Compliance	Replaces
		01/03/09	New at Issue 70

To define the technical requirements for electrically operated screw driven lifting jacks used to lift rail vehicles. This standard shall be referenced whilst compiling project remits and technical workscopes for the procurement of new rail vehicle lifting jacks.

NR/L2/RVE/1350	Control of Rail Vehicle Testing Issue 1; Dec 08	Compliance 01/09/08	Replaces New at Issue 70	

This standard defines the requirement for the planning and control of risks during on-track testing involving any vehicle from Network Rail fleet of rail vehicles, or any rail vehicle on behalf of other Railway Undertakings excluding routine testing which does not require a physical change to the vehicle, or is deemed part of the normal operational or maintenance regime of the vehicle.

	Level 3		
NR/L3/RMVP/0201	Calibration Work Instruction Manual Issue 2; Sep 11	Compliance 03/12/11	<b>Replaces</b> NR/L3/MTC/ME0201 lss 1; Mar 11

This standard provides the index and version control of Calibration Work Instructions for the internal calibration and comparison checking of Inspection, Measuring and Test Equipment (IMTE).

NR/L3/MTC/ME201/	Title	Issue	Issue Date
CAL087	Calibration of Statimeter Dynamometers	1	Jun 08
CAL090	Calibration of Magnetic Strength & Polarity Meter Co/Man/130	1	Jun 08
CAL210	Calibration and Test Section of Calibration of Optical Height and Stagger Gauges	1	Jun 08
CAL223	Calibration of Megger BM8/2 Insulation Tester	1	Jun 08
CAL224	Calibration of Metrohm 9A Insulation and Continuity Testers	1	Jun 08
CAL225	Calibration of Megger CBT2 RCD Tester	1	Jun 08
CAL226	Calibration of Torque Wrench	1	Jun 08
CAL227	Calibration of OHLE Structure to Rail Bond Tester	1	Jun 08
CAL228	Calibration of Megger Pat 2 Portable Appliance Tester	1	Jun 08
CAL230	Calibration of Edgcumbe 11kv Live Conductor Tester	1	Jun 08
CAL231	Calibration of Robin Digital RCD Tester	1	Jun 08
CAL232	Calibration of Clare High Current Ohmmeter	1	Jun 08
CAL233	Calibration of Megger WM4/3 and Series 3 Insulation and Continuity Tester	1	Jun 08
CAL234	Calibration of Megger ET3 and ET3/2 Earth Testers	1	Jun 08
CAL235	Calibration of W&G Digital Level Meter Type Pmp20	1	Jun 08
CAL236	Calibration of DC Ammeter/Mv Range 0 – 3000A / 75mv	1	Jun 08
CAL237	Calibration on Megger Circuit Testing OHM Meter 0 – 3/30 OHMS	1	Jun 08
CAL238	Calibration of Edgcumbe 33kv Live Conductor Tester	1	Jun 08
CAL239	Calibration of Secondary Current Injection Test Set - Instruments Only	1	Jun 08
CAL241	Calibration of Megger BM14 - 2.5kv/5kv Insulation Tester	1	Jun 08
CAL242	Calibration of Beckman Digital Capacitance Meter	1	Jun 08
CAL243	Calibration of Eurotherm Millivolt Source	1	Jun 08
CAL244	Calibration of Comark Digital Thermometers	1	Jun 08
CAL245	Calibration of Kane-May Digital Thermometers	1	Jun 08
CAL246	Calibration of Metrohm Digital Insulation and Continuity Tester	1	Jun 08
CAL247	Calibration of Biccotest 40KV D.C. Test Set	1	Jun 08
CAL248	Calibration of Temperature Test Sets	1	Jun 08
CAL249	Calibration of GEC Precision D.C. Voltmeter 0 – 1500V	1	Jun 08
CAL250	Calibration of Megger BM7 – 500 Insulation and Continuity Tester	1	Jun 08
CAL251	Calibration of Megger BM6 Insulation and Continuity Tester	1	Jun 08
CAL252	Calibration of Kane-May 3003 Digital Thermometers	1	Jun 08
CAL253	Calibration of Weir 6 Inch D.C. Voltmeter 0 – 50V	1	Jun 08
CAL254	Calibration of Weir 6 Inch D.C. Ammeter - Mv Meter Range 200A - 150mv	1	Jun 08

NR/L3/MTC/ME201/	Title	Issue	Issue Date
CAL255	Calibration of Weir 6 Inch D.C. Ammeter with Internal Shunt 0 –150A -100mv Movement	1	Jun 08
CAL256	Calibration of Elliott D.C. Portable Ammeter 1000A-75mv and Shunt	1	Jun 08
CAL257	Calibration of Hatfield L.M.S. Type 1008A	1	Jun 08
CAL258	Calibration of Megger MJ4-2 Insulation and Continuity Tester	1	Jun 08
CAL259	Calibration of Megger Series 4 Insulation and Continuity Tester	1	Jun 08
CAL260	Calibration of Kane-May 451 Digital Thermometers	1	Jun 08
CAL261	Calibration of Kent Moore Four Probe Digital Thermometer	1	Jun 08
CAL262	Calibration of Norbar Torque Wrench	1	Jun 08
CAL263	Calibration of GTRM 25kv Overhead Live Line Tester	1	Jun 08
CAL264	Calibration of Ferranti Rail Type Multirange Clip-On Ammeter 0 to 500 A.A.C.	1	Jun 08
CAL265	Calibration of Optical Height and Stagger Gauge	1	Jun 08
CAL266	Calibration of Amprobe A.C. Clampmeter	1	Jun 08
CAL267	Calibration of D.C. Ammeter - Mv Range 0–5000A - 83–3mv	1	Jun 08
CAL268	Calibration of Megger D201 Ducter Digital Ohm Meter (20 Ohm)	1	Jun 08
CAL269	Calibration of Kane-May Dependatherm Analogue Thermometer Type MRC - 2	1	Jun 08
CAL270	Calibration of B.E.H.A. Digital Thermometer	1	Jun 08
CAL271	Calibration of Metertech Digital Capacitance Meter	1	Jun 08
CAL272	Calibration of Weir 6 Inch Analogue D.C. Ammeter 0 – 10 Amp	1	Jun 08
CAL273	Calibration of Shunts	1	Jun 08
CAL274	Calibration of Megger D007 Analogue Ducter Ohm Mete	1	Jun 08
CAL275	Calibration of Kane-May 3000 Digital Thermometer	1	Jun 08
CAL276	Calibration of Ferranti Panel Mounted Meter 0 – 100ma - 50Hz	1	Jun 08
CAL277	Calibration of Ferranti Panel Mounted Meter 0 – 10 - 40kv 50 Hz - Fitted to Glove Test Set	1	Jun 08
CAL278	Calibration of R.S. Digital Thermometers	1	Jun 08
CAL279	Calibration of Megger D201 Ducter Digital OHM Meter - 0 – 60 Ohms	1	Jun 08
CAL281	Calibration of Kane-May 450S Digital Thermometers	1	Jun 08
CAL282	Calibration of Vixen Digital Thermometers	1	Jun 08
CAL283	Calibration of BM100 Series Insulation and Continuity Testers	1	Jun 08
CAL284	Calibration of Levell TM3A - TM3B A.C. Microvoltmeter	1	Jun 08
CAL285	Calibration of Megger PAT 2-2 Portable Appliance Tester	1	Jun 08
CAL286	Calibration of Megger BM200 Series Insulation and Continuity Tester.d	1	Jun 08
CAL287	Calibration of Megger PAT 101 Portable Appliance Tester	1	Jun 08
CAL288	Calibration of Metrohm 16D Series Digital Insulation and Continuity Testers	1	Jun 08
CAL289	Calibration of Megger WM5-WM6 Insulation and Continuity Tester	1	Jun 08
CAL290	Calibration of Robin 3131 Insulation and Continuity Tester	1	Jun 08
CAL291	Calibration of Megger PAT 32 Portable Appliance Tester	1	Jun 08
CAL292	Calibration of Metrohm PAT D210 - 2 or Metrotest mpAT - 30 Portable Appliance Tester	1	Jun 08
CAL293	Calibration of Megger BM400 Series Insulation and Continuity Tester	1	Jun 08
CAL294	Calibration of Robin 3228K Digital Thermometer	1	Jun 08
CAL295	Calibration of Megger DET5 - 2D Earth Tester	1	Jun 08
CAL297	Calibration of Rhopoint Milliohmmeter Model M210	1	Jun 08
CAL298	Calibration of Megger BMD3 Insulation and Continuity Tester	1	Jun 08
CAL299	Calibration of Megger BM80 Series Digital Insulation and Continuity Testers	1	Jun 08
CAL300	Calibration of Megger MJ10 Insulation and Continuity Tester	1	Jun 08
CAL301	Calibration of 0 – 1 Inch and 0 – 25mm External Micrometers	1	Jun 08
CAL302	Calibration of Robin Kmp Series Digital PSC Loop Tester	1	Jun 08
CAL304	Calibration of Metrohm Digital P-E Loop Testers	1	Jun 08
CAL305	Calibration of Metrohm Analogue P-E Loop Tester	1	Jun 08
CAL306	Calibration of RS Digital Pocket Thermometer	1	Jun 08
CAL307	Calibration of Robin 3131 Insulation & Continuity Tester	1	Jun 08
CAL308	Calibration of Megger LT7 Digital Loop Tester	1	Jun 08
CAL309	Calibration of Track Circuit Shunt Resistor Box 0 – 11 Ohm	1	Jun 08
CAL311	Calibration of a Conductor Rail Test Lamp	1	Jun 08
NR/L3/RMVP/0201/	Title	Issue	Issue Date
CAL211	Calibration of Laser Height and Stagger Gauges	1	Sep 11
CAL400	Calibration of Track Welder Nibbed Straight Edges	1	Mar 11
CAL401	Calibration of Electrode Drying Ovens	1	Mar 11
CAL402	Calibration of AC Electromagnets and Permanent Magnets	1	Mar 11
CAL403	Calibration of Engineers Squares	1	Mar 11

NR/L3/RMVP/1006

NR/L3/RMVP/0201/	Title	Issue	Issue Date
CAL404	Calibration of Metric Feeler Gauges	1	Mar 11
CAL405	Calibration of Rail Depth Gauges	1	Mar 11
CAL406	Calibration of Starrett Taper Gauges	1	Mar 11
CAL407	Calibration of Lawton Tools Combination Gauge and TW(GB) Ltd Cut-Out/200mm Edges	1	Mar 11
CAL408	Calibration of Weld Inspection Gauges	1	Mar 11
CAL409	Calibration of Rail Depth Gauge Validation Blocks	1	Mar 11
CAL410	Calibration of Rail Head Repair Depth Gauges	1	Mar 11
CAL411	Calibration of Thermit Preheaters (Propane, Acetylene)	1	Sep 11
CAL501	Calibration of Oxy-Fuel Gas Equipment	2	Sep 11
CAL601	Calibration of CB87 Ultrasonic Calibration Block	1	Sep 11
CAL602	Calibration of CB91 Ultrasonic Calibration Block	1	Sep 11
CAL603	Calibration of STD2 Ultrasonic Reference Rail	1	Sep 11
CAL604	Calibration of STD3 Ultrasonic Calibration Block	1	Sep 11
CAL605	Calibration of Ultrasonic Flaw Detectors	1	Sep 11
CAL606	Calibration of Ultrasonic Transducers	1	Sep 11
CAL608	Calibration of Sperry RSU-RTS Pump Gauge	1	Sep 11
CAL609	Visual Inspection of Ultrasonic Calibration Blocks	1	Sep 11
CAL610	Functional Check of Hand Held GPS Receiver	1	Sep 11
CAL611	Calibration of Ultrasonic Thickness Meters	1	Sep 11

 Stock Issue 2; Jun 18
 01/09/18
 NR/L3/RVE/1006 Iss 1; Dec 07

 This procedure supports the Network Rail corporate assurance framework requirements specified in NR/L2/ASR/036 and NR/L2/RVE/0003. It is based on the guidance and principles of BS EN ISO 19011.

Compliance

Replaces

Technical Audit Procedure for Plant and Traction and Rolling

NR/L3/RMVP/40028	Core Maintenance for Traversers Issue 2; Sep 18	Compliance 01/12/18	<b>Replaces</b> RT/E/S/40028 lss 1; Feb 1996
		01/12/10	1(1)2/00201001,1001000

This work instruction describes the minimum requirements for quarterly, twice yearly and annual maintenance routines for traversers. It supports the control; planned, preventative and reactive maintenance – inspect equipment in line with the maintenance plan and repair/replace defective parts or renew equipment. It helps to mitigate the risk; failure of fixed depot plant.

NR/L3/RMVP/40031	Core Maintenance for Wheel/Bogie Drops Issue 2; Sep 18	Compliance	<b>Replaces</b> RT/E/S/40031 lss 1: Feb 1996
		0.7.127.10	

This work instruction describes minimum requirements for the quarterly, twice yearly and annual maintenance routines for wheel/bogie drops. It supports the control: planned, preventative and reactive maintenance – inspect equipment in line with the maintenance plan and repair/replace defective parts or renew equipment. It helps to mitigate the risk of failure of fixed depot plant.

NR/L3/RMVP/40035	Rail Vehicle Welding Issue 1; Mar 19	Compliance	Replaces
		01/06/19	New at Issue 111

This document defines the minimum requirements to manage and conduct welding activities on rail vehicles to maintain the required safety, quality and suitability of the weld. Also, through these controls the required certifications are set out so that welding on rail vehicles is carried out with the correct competency level. With this document, the associated risks to weld failures on rail vehicles are reduced.

Guidance Notes (including Codes of Practice)				
NR/GN/RMVP/0200	Infrastructure Plant Manual Guidance Issue 1; Dec 18	Compliance NA	Replaces New at Issue 110	

This guidance note supports the NR/L2/RMVP/0200 modules when using plant for the installation, renewal and maintenance of Network Rail's managed infrastructure.

NR/GN/RMVP/27078	Routine Inspection and Maintenance of Diesel and Electrically	Compliance	Replaces
	Driven Air Compressor Installations Issue 4; Sep 19	NA	NR/L3/ELP/27078 lss 3; Aug 08

It is intended that the application of this Guidance Note by a technically competent individual will enable them to author appropriate Level 3 maintenance documentation to allow the on-going routine maintenance of diesel or electrically driven compressed air installations associated with signalling supplies.

NR/GN/RMVP/27235	Guidance for the Specification, Design and Maintenance of	Compliance	Replaces
	Hydraulic Fluid Power Systems Issue 2, Sep 19	NA	NR/GN/ELP/27235 lss 1; Dec 05
			NR/SP/ELP/27234 lss 1: Dec 05

This guidance note provides guidance in relation to the specification, design and maintenance of hydraulic fluid power systems. It will provide a consistent approach and defines requirements of a hydraulic system over and above the requirements of BS EN ISO 4413

### NR/GN/RMVP/27700 Plant Product Introduction Process Issue 1; Jun 17

The purpose of this guidance note is to:

- provide best practice for capturing and delivering the required function and purpose of plant products;
- indicate where to find the relevant standards, controls and processes required for compliant and effective introduction of plant products; and

Compliance

NA

Replaces

New at Issue 104

• provide reference to additional information sources that might support the development of further best practice.

NR/GN/RMVP/27702 Pla	ant Product Acceptance Process Issue 2; Mar 18	Compliance NA	<b>Replaces</b> NR/GN/RMVP/27702 Iss 1; Jun 17
----------------------	--	------------------	---

The implementation of this standard helps to:

a) provide a systematic, structured and robust assessment of risks associated with hazards during product acceptance of rail borne plant in line with the common safety method (CSM-RA) on risk evaluation and assessment. Where an alternative risk assessment approach is employed, this should adopt the principles of CSM-RA;

b) confirm the safety requirements necessary to mitigate risks to an acceptable level i.e. as low as reasonably practicable (ALARP) or so far as is reasonably practicable (SFAIRP), have been determined, complied with and safety measures put in place; place, thereby reducing the risk of in-service incidents/accidents.

# 4.19 SAFETY & COMPLIANCE

4.19.1 Accident Investigation

### 4.19.1 Accident Investigation

NR/L3/INV/3001

Level 3

Compliance 31/03/21

Replaces See below

Replaces: NR/L3/INV/3001 lss 5; NR/L2/INV/002 lss 13; NR/SP/RSC/01702 lss 1

Reporting and Investigation Manual Issue 6; Dec 20

This manual provides a structured, comprehensive and consistent process for deciding the level of investigation for all Network Rail led investigations.

NR/L3/INV/3001/	Title	Issue	Issue Date
900	Leading an Investigation	1	Dec 2020
901	Management of Recommendations and Local Actions	1	Dec 2020
902	Reporting of Accidents, Incidents and Occupational Health	1	Dec 2020
903	Risk Ranking Events Including Operational Close Calls, Their Reporting and Level 1 Investigations	1	Dec 2020
904	Reporting of and Responding to Enforcement Actions	1	Dec 2020
905	Actions in Response to CIRAS Reports Procedure	1	Dec 2020

### 4.19 SAFETY & COMPLIANCE 4.19.2 Assurance, 4.19.3 Health & Safety Systems

### 4.19.2 Assurance

	Level 2		
NR/L2/ASR/036	Network Rail Assurance Framework Issue 5; Dec 17	Compliance 03/03/18	<b>Replaces</b> NR/SP/ASR/036 Issue 4; Apr 07
<ul> <li>This specification describes the framework through which:</li> <li>it is confirmed that the risk controls defined in company standards and control documents are well designed and implemented as p</li> <li>the outputs from these assurance activities are analysed and reviewed;</li> <li>action is taken to improve risk controls and the assurance activities.</li> </ul>			ed and implemented as planned;

### 4.19.3 Health & Safety Systems

Company Standards				
RT/LS/P/034	Safety Procedure Manuals Issue 3; Jun 05	<b>Replaces</b> RT/LS/P/034 Iss 2; Nov 05		
This standard establishes the framework and control processes for, and mandates the use of, safety procedure manuals.				

Level 1				
NR/L1/HSS/00126	Prevention Through Engineering and Design (PtED) Polic Issue 1; Dec 16	y Compliance 04/12/17	Replaces New at Issue 102	
This policy commits Network Rail to establish and continually improve the means of engineering or designing, the elimination or reduction of hazards and risks in areas of: a) safety; b) health and wellbeing; c) sustainability d) environmental protection e) security; and f) inclusion.				

	Level 2		
NR/L2/HSS/020	Safety Validation of Organisational Change Issue 10; Sep 15	Compliance 05/12/15	<b>Replaces</b> NR/L2/HSS/020 lss 9; Mar 09
This document is to provide assurance that proposals for organisational change and any consequential changes to Network Pail's Health &			

This document is to provide assurance that proposals for organisational change and any consequential changes to Network Rail's Health & Safety Management System are reviewed.

Replaces

### 4.19.4 Occupational Health & Safety

NR/CS/OHS/002 Policy	on Working Safely Issue 1; Feb 07	Compliance 07/04/07	Replaces

The purpose of this standard is to set out Network Rail's policy and related implementation arrangements to ensure that employees and contractors work safely.

### NR/CS/OHS/005 Personal Security Issue 1; Aug 06

The purpose of this standard is to set out Network Rail's policy and related implementation arrangements to control risks to the personal security of employees whilst at work.

	Specifications (includin	g Procedures)		
NR/SP/OHS/00114	Specialist Risk Assessment - Hand Arm Vibration Issue 1; Aug 06	Compliance 07/04/07	Replaces	
This document details the process by which Network Rail will undertake specialist risk assessments for hand-arm vibration in support of NR/SP/OHS/00102, "Work activity risk assessment"; and ensure risk assessment is undertaken in compliance with the Control of vibration at work regulations 05 for hand-arm vibration.				
NR/SP/OHS/00122	Specialist Risk Assessment - Workplace Noise Issue 1; Aug 06	Compliance 07/04/07	Replaces	
<ul> <li>This document details the process by which Network Rail will:-</li> <li>undertake specialist risk assessments for workplace noise in support of NR/SP/OHS/00102, "Work activity risk assessment"; and</li> <li>ensure risk assessment is undertaken in compliance with the Control of noise at work regulations 05.</li> </ul>				
Level 1				

NR/L1/OHS/051	Drugs and Alcohol Policy Issue 6; Dec 15	<b>Compliance</b> 05/03/16	<b>Replaces</b> NR/L1/OHS/051 lss 5; Sep 11		
Drugs and alcohol affect people's ability to work safely, which is a risk to individuals as well as to the organisation.					

Implementation of this policy contributes to controlling the risk of Network Rail employees and contractors working while under the influence of drugs and alcohol.

It also helps achieve compliance with the requirements of the Transport and Works Act 1992, Network Rail's Health and Safety Management System, and Railway Group Standard GE/RT8070, Drugs and Alcohol.

NR/L1/OHS/210	Management of Occupational Road Risk Policy	Compliance	Replaces
	Issue 1; Mar 17	01/07/17	New at Issue 103

The implementation of this policy contributes to:

- achieving a high standard of safety and risk management for Network Rail's road vehicle fleet and authorised drivers;
- providing information to employees, contractors and suppliers on what actions are needed to reduce or remove road risk on business journeys;
- the avoidance of unnecessary journeys made by road; and
- Network Rail's goal of making sure that everyone gets home safely every day.

#### Level 2

#### NR/L2/OHS/003 Fatigue Risk Ma

Fatigue Risk Management Issue 9; Dec 19

Compliance 29/10/2022

Replaces NR/L2/OHS/003 Iss 8; Jun 19

The purpose of this manual is to reduce the risk of fatigue related incidents and ill health within Network Rail and its supply chain to as low as reasonably practicable (ALARP). This process also demonstrates the means by which Network Rail complies with UK Health and Safety legislation in relation to fatigue risk.

Title	Issue	Issue Date
Fatigue Risk Index Principles	1	Jun 2018
Roster Design and Working Patterns	1	Mar 2019
Exceedance Management	1	June 2019
Fatigue Assessment and Fatigue Management Plans	1	Dec 2019
Working Hours and On Call	1	Dec 2019
	Fatigue Risk Index Principles Roster Design and Working Patterns Exceedance Management Fatigue Assessment and Fatigue Management Plans	Fatigue Risk Index Principles     1       Roster Design and Working Patterns     1       Exceedance Management     1       Fatigue Assessment and Fatigue Management Plans     1

NR/L2/OHS/005	"High Street" Environment & Conditions for Work Outside	Compliance	Replaces
	Network Rail Managed Infrastructure Issue 7: Sep 10	04/12/10	RT/LS/P/005 lss 5: Apr 05*

The purpose of this standard is to specify the requirements for the segregation of work activities on, or adjacent to, Network Rail Managed Infrastructure (NRMI) from railway operations. This allows work to take place without the necessity to apply the specific control measures associated with the operational railway (i.e. in a "High Street" environment), but in doing so requires other controls and a controlled environment.

Price: C

\* (Iss 6 withdrawn, unpublished)

NR/L2/OHS/019 Safety of People Working on or Near the Line Issue 10; Dec 20	ComplianceReplaces06/03/21NR/L2/OHS/019 Iss 9; Mar	17
--	--	----

The purpose of the standard is to control the risks to personnel from site risks, activity risks and train movements by requiring effective planning of work activities "on or near the line", or which could affect the area termed "on or near the line". *Contains PowerPoint* 

NR/L2/OHS/019/	Title	Issue	Issue Date
01	Planning and Working During Incident Response	1	Mar 2017
02	Planning and Working in a Possession	1	Mar 2017
03	Planning and Working Using Protection Arrangements	1	Mar 2017
04	Planning and Working Using Warning Arrangements	1	Mar 2017
05	Management of Runaway Risk	1	Dec 2020

NR/L2/OHS/020	Track Visitor Permits Issue 5; Aug 08	Compliance	Replaces
		01/12/08	RT/LS/S/020 Iss 4; Feb 05

To set out the revised arrangements for the issue and control of Track Visitor Permits (TVPs) issued in accordance with Network Rail Company Specification NR/SP/CTM/021 for people without Personal Track Safety (PTS) certification.

NR/L2/OHS/021	Personal Protective Equipment and Workwear Issue 3; Jun 09	Compliance	Replaces
		06/06/09	NR/L2/OHS/021 lss 2; Jun 08

The Standard specifies the minimum levels of requirement for Personal Protective Equipment and work wear that is to be worn when working on Network Rail Controlled Infrastructure

NR/L2/OHS/022	Working Safely at Height Issue 2; Mar 20	Compliance 06/06/20	Replaces NR/L2/OHS/022 lss 1; Sep 10
		00/00/20	NIVL2/0113/022 188 1, 3ep 10

This business process enables employees who design, plan, manage and carry out work at heights to do so safely, and within the requirements of legislation.

It adopts a risk-based approach to working at height activities in line with the principles of the legislation and industry best practice. Under this approach measures taken to protect the safety of persons are proportionate to the risks involved.

NR/L2/OHS/032	Training, Competence and Assessment in Accident and	Compliance	Replaces
	Incident Investigation Issue 2; Dec 20	31/03/21	NR/SP/CTM/032 lss 1; Jun 07

This business process confirms that personnel who undertake accident and incident investigations and / or act as a Designated Competent Person (DCP) are competent to perform the work.

NR/L2/OHS/0044	Planning and Managing Construction Work Issue 5; Dec 16	Compliance 26/01/17	Replaces NR/L3/INI/CP0044 Iss 4: Jun 10
		20/01/17	NIVES/INI/CF 0044 155 4, Juli 10

The implementation of this standard:

a) allows for the right information to reach the right people at the right time for them to do their job safely;

b) contributes to the safe management and control of work and tasks at a site of work;

c) provides a consistent layout, content and information headings for Construction Phase Plans, Work Package Plans and Task Briefing Sheets

NR/L2/OHS/0047	Managing Health and Safety in Construction (Application of the Construction (Design and Management) Regulations to Network Rail) Issue 7; Jun 19	<b>Compliance</b> 07/09/19	<b>Replaces</b> NR/L2/INI/CP0047 Iss 6; Jun 15	
This business process sets out the requirements and principles to be implemented by Network Rail to enable compliance with the legal requirements of the Construction (Design and Management) Regulations 2015 (CDM Regulations).				
NR/L2/OHS/050	Sentinel Scheme Rules Issue 4; Mar 11	Compliance 04/06/11	<b>Replaces</b> RT/LS/P/050 lss 3; Jun 05	
To specify the rules and procedures for the management of the Sentinel Scheme. To specify the roles and responsibilities of the companies and individuals who manage the Scheme, work within the Scheme or hold competences within the scope of the Scheme (Contains NR/BS/LI/326)				
NR/L2/OHS/052	Traumatic Incident Management Issue 1; Jun 16	Compliance 03/09/16	Replaces New at Issue 100	
b. manage the risk of	ned to: and consistent process for how Network Rail supports employees for trauma related mental ill health in the workplace; and traumatic incidents at work on the mental wellbeing of employees.	ollowing traumatic ir	cidents in the workplace;	
NR/L2/OHS/053	Assessing the Risk of Stress in the Workplace Issue 1; Jun 16	Compliance 03/09/16	Replaces New at Issue 100	
This standard is designed to: a. provide an effective and consistent process for how Network Rail manages the risk of stress in the workplace; and b. control and manage the risk of stress in the workplace to protect the health and wellbeing of employees.				
NR/L2/OHS/069	Lineside Facilities For Safety Issue 3; Dec 20	Compliance 05/06/21	Replaces RT/CE/S/069 lss 2; Feb 05	
This specification sets the safety requirements for the provision of facilities providing safe access onto, along and across the track for persons whose duties require them to be on or near the line or lineside.				
NR/L2/OHS/00102	Work Activity Risk Assessments Issue 5; Jun 17	Compliance 02/09/17	Replaces NR/SP/OHS/00102 lss 4; Aug 06	
<ul> <li>The standard describes the process by which Network Rail:</li> <li>conducts suitable and sufficient assessments of risk as required by Management of Health and Safety at Work Regulations 1999;</li> <li>assesses risks associated with the work activities carried out by Network Rail employees; and</li> <li>document and makes available the findings of work activity risk assessments.</li> </ul>				
NR/L2/OHS/00103	Specialist Risk Assessment COSHH Issue 3; Mar 09	<b>Compliance</b> 06/06/09	<b>Replaces</b> NR/SP/OHS/00103 Iss 2; Jun 05	
This Level 2 standard	specifies requirements for Network Rail employees working with or	exposed to Substan	ces Hazardous to Health.	
NR/L2/OHS/00106	Management of Manual Handling Risk Issue 3; Jun 18	Compliance 01/09/2018	<b>Replaces</b> NR/SP/OHS/00106 Iss 2; Jun 05	
<ul> <li>meet the requirem</li> </ul>	s allows Network Rail to: nents of the Manual Handling Operations Regulations 1992 (as amer e the risk of injury from manual handling operations across its range		eavy engineering	
NR/L2/OHS/00107	Management Procedure - Display Screen Equipment Issue 3; Jun 10	Compliance 05/06/10	<b>Replaces</b> NR/SP/OHS/00107 Iss 2; Jun 05	
This management procedure describes the process for implementing the requirements of the Health & Safety (Display Screen Equipment) Regulations 1992 as amended by the Health & Safety (Miscellaneous Amendments) Regulations 2002, and reducing the risk to the health of our employees.				
NR/L2/OHS/00110	First Aid at Work Issue 6; Sep 17	Compliance 03/03/18	<b>Replaces</b> NR/L2/OHS/00110 lss 5; Mar 10	
The Health and Safety and facilities while the Includes Excel C		ith access to suitabl	e and sufficient first aid equipment	

Compliance Replaces 05/09/20 NR/L2/OHS/00112 Iss 2; Dec 09

This business process:

a) enables work groups / employees to feel confident that if they have genuine concerns about the safety of a task or a system of work, their concerns will be given serious consideration and they will not face recriminations.

b) allows for work to stop if there is a potential or imminent risk of an accident or incident arising;

c) can be applied for example, by a work group / employee if they are asked to undertake a task without the required training, equipment or personal protective equipment, or if there are no adequate risk controls

NR/L2/OHS/00113	Health Surveillance and Management of Diagnoses for Hand-	Compliance	Replaces
	Arm Vibration Syndrome Issue 5; Mar 16	04/06/16	NR/L2/OHS/00113 Iss 4; Mar 10

The implementation of this standard will help to mitigate the risk of hand-arm vibration (HAV) to employees who use hand-held vibrating tools in the workplace.

This standard complies with the requirements of the Control of Vibration at Work Regulations 2005 ('the Regulations'). Implementation of the process will enable Network Rail to comply with its legal obligations under the Regulations.

NR/L2/OHS/00117	Specialist Risk Assessment – New and Expectant Mothers	Compliance	Replaces
	Issue 2; Mar 10	05/06/10	NR/SP/OHS/00117 Iss 1; Jun 06

This procedure defines the process for identifying hazards and assessing risks at work that may affect the health and safety of new and expectant mothers and their child (ren). Working conditions normally considered acceptable may no longer be so during pregnancy and while breastfeeding. This procedure is in response to the requirements of Regulation 16 of the Management of Health and Safety at Work Regulations 1999. Implementation of the standard will enable Network Rail to comply with its legal obligations under the regulations and meet its duty of care for new and expectant mothers.

NR/L2/OHS/00120 Testing for Drugs and Alcohol Issue 5; Dec 15 Compl 05/03/1	•
--	---

**Replaces:** NR/L2/OHS/00118 Iss 4; Sep 11, NR/L2/OHS/00119 Iss 4; Sep 11, NR/L2/OHS/00120 Iss 4; Sep 11 Drugs and alcohol affect people's ability to work safely, which is a risk to individuals and to Network Rail. The implementation of this standard contributes to controlling the risk of individuals being unfit for duty due to drugs and alcohol.

NR/L2/OHS/00123	Health Screening and Health Surveillance for Noise Induced	Compliance	Replaces
	Hearing Loss Issue 1; Mar 08	01/03/09	

The document describes the system of health screening and health surveillance for employees and prospective employees of Network Rail whose health may be at risk due to exposure to noise at work.

NR/L2/OHS/00124	Competence Specific Medical Fitness Requirements and	Compliance	Replaces
	Occupational Health Provider Requirements for Medical	04/03/17	See below
	Assessments Issue 3; Dec 16		

Replaces: NR/L2/OHS/018 Iss 5; Sep 11, NR/L2/OHS/00124 Iss 2; Dec 09

The implementation of this standard contributes to:

· Controlling the risk of employees being appointed to roles they are not medically fit for;

- · Reducing the risk of employees' health impacting on their work; and
- · Supporting suppliers in providing safe, appropriate and effective services.

NR/L2/OHS/157	Health Surveillance for Silica and Asbestos and the Management of Diagnosed Occupational Respiratory	<b>Compliance</b> 03/06/17	Replaces New at Issue 103
	Conditions Issue 1; Mar 17		

The purpose of this standard is to mitigate the health risks associated with exposure to respiratory hazards through inhalation; specifically those health risks associated with silica and asbestos.

It can be applied to other respiratory hazards, such as, but not limited to, welding fumes.

NR/L2/OHS/501	Trackworker Protection and Warning Systems Issue 2; Dec 20	Compliance	Replaces
		06/03/21	NR/SP/OHS/501 lss 1: Aug 05

The purpose of this manual is to provide a framework within which the minimum standards for track worker protection and warning systems are contained.

NR/L2/OHS/501	Title	Issue	Issue Date
Mod P1	Track Circuit Operating Device (TCOD)	1	Dec 2020
Mod W1	Semi-Automatic Track Warning System (SATWS)	1	Dec 2020
Mod W2	Automatic Track Warning System (ATWS)	1	Dec 2020
Mod W3	Lookout Operated Warning System (LOWS)	1	Dec 2020

#### NR/L3/OHS/019-IP Planning and Delivering Safe Work - Implementation Compliance Replaces Principles for Infrastructure Projects Issue 1; Jun 18 24/09/18 New at Issue 108 This work instruction sets out the arrangements for all Infrastructure Projects functions and its supply chain to implement the Planning and Delivering Safe Work process. It reduces the risk of incidents and accidents by: increasing clarity associated with responsibilities; enhancing the planning process by involving those delivering the work; reducing the number of uncontrolled or late changes to the plan. NR/L3/OHS/0046 The Reporting, Investigation and Recording of Safety and Compliance Replaces Sustainable Development Events and Close Calls within 01/09/18 NR/L3/INI/CP0046 Iss 2; Jun 11 Infrastructure Projects Issue 3; Jun 18 This work instruction outlines the process to be followed to achieve compliance with NR/L2/INV/002, the reporting and investigation manual and associated modules by Contractors delivering projects on behalf of Network Rail Infrastructure Projects. This work instruction further explains the place of Life Savings Rules and Fair Culture investigation within the overarching process and clarifies the expectations Network Rail has of its Contractors in their management and close out of Close Calls. NR/L3/OHS/00125 Specialist Risk Assessment - COSHH for Functions other Compliance Replaces than Maintenance, Operations and Customer Services and 06/06/09 New at Issue 71 the National Delivery Service (NDS) Issue 1; Mar 09 This Network Rail standard facilitates a consistent approach to the requirements contained within the Control of Substances Hazardous to Health Regulations 2002 (COSHH) and NR/L2/OHS/00103 Occupational Health and Safety Manual – Specialist Risk Assessment – Hazardous Substances/products, across all Network Rail sites. NR/L3/OHS/MTC/0150 Specialist Risk Assessment - COSHH for Infrastructure Compliance Replaces NR/L2/MTC/SE0150 Maintenance Issue 3; Mar 09 07/03/09 Iss 2: Jun 08 This procedure defines the process for the management of hazardous substances/products within Network Rail Maintenance using the sypol COSHH management system. The use of this COSHH compliance software helps ensure compliance with the Control of Substances Hazardous to Health (COSHH) Regulations 2002. NR/L3/OHS/NDS/301 Specialist Risk Assessment - COSHH For NDS Compliance Replaces Issue 1; Mar 09 06/06/09 New at Issue 71 This company standard defines the process for the management of hazardous substances and products within the National Delivery Service (NDS) utilising the Sypol COSHH Management System. Guidance Notes

NR/GN/OHS/00150 Infection Control Guidance Issue 3; Mar 09

This guidance provides information on the identification, assessment and control of potential risk of infections at work and those that employees may bring into the workplace. In addition, it details the support available to staff who are accidentally exposed to blood borne infections through needle stick injury or body splash incidents. The application of this guidance assists Network Rail to meet its legal compliance, as well as demonstrating its commitment to the health, safety and welfare of its employees.

Replaces

NR/GN/OHS/00150 lss 2; Aug 06

### Specifications (including Procedures)

	Specifications (including Procedures)		
NR/SP/SIG/02023	Requirements for TASS Infrastructure – System Design Issue 2; Dec 05	<b>Replaces</b> RT/E/S/02023 lss 1; Dec 03	
This specification defines the design requirements for the Tilt Authorisation and Speed Supervision (TASS) system developed to deliver the principal requirements of Railway Group standards GE/RT8012 "Controlling the speed of tilting trains through curves" and GE/RT8019 "Tilting trains: controlling tilt systems to maintain clearances'.			
NR/SP/SIG/02024	Requirements for TASS Infrastructure – Installation, Test and Maintenance Issue 2; Dec 05	Replaces RT/E/S/0204 Iss 1; Dec 03	
and Speed Supervisio	nes the installation, test and maintenance requirements for the track-based equipment as on (TASS) system developed to deliver the principal requirements of Railway Group stand through curves" and GE/RT8019 "Tilting trains: controlling tilt systems to maintain clearar	dards GE/RT8012 "Controlling the	
NR/SP/SIG/10040	IECC Applications Manual Contents Issue 8; Dec 06	<b>Replaces</b> RT/E/S/10040 lss 7; Dec 04	
signalling schemes en	norises the use of the Integrated Electronic Control Centre (IECC) applications manual fo nploying IECC equipment on Network Rail infrastructure. It lists all the documents contain rent and approved for use. It also provides a history of the upgrades to the IECC since Ap	ned within the IECC Applications	
NR/SP/SIG/11130	Requirements for the Provision of SPAD Alarms at Signalling Control Centres Issue 2; Oct 06	<b>Replaces</b> RT/E/S/11130 lss 1; Dec 02	
	nes the operational and technical requirements for the provision of SPAD alarms at signa ent approach that reflects best practice and to ensure that human factors considerations		
NR/SP/SIG/19253	Westinghouse Signals Style 63 Point Machine (Sigwen 002)ComplianceIssue 3; Jun 0702/06/07	<b>Replaces</b> RT/E/C/19253 lss 2; Feb 99	
that need to be adopted	Network Rail's suppliers who manufacture, repair or service Westinghouse Signals style ed/amended before the equipment is released for re-use on Network Rail's infrastructure r or servicing standards.		
NR/SP/SIG/50002	Methodology for the Demonstration of Compliance with Single Rail Reed Track Circuits on the AC Railway Issue 2; Feb 07	<b>Replaces</b> NR/GN/SIG/5002 Iss 1; Feb 03	
The purpose of this do on Network Rail contro (Contains NR/BS/LI/4.		ail track circuits on the ac railway	
NR/SP/SIG/50003	Methodology for the Demonstration of Electrical Compatibility with Double Rail Reed Track Circuits on the DC Railway Issue 2; Feb 07	Replaces NR/GN/SIG/5003 Iss 1; Feb 03	
	ocument is to provide a methodology to demonstrate electrical compatibility with "RT" typ ay on Network Rail controlled infrastructure.	e double rail reed track circuits on	
NR/SP/SIG/50004	Methodology for the Demonstration of Electrical Compatibility with DC (AC- immune) Track Circuits Issue 2; Apr 06	Replaces RT/E/C/5004 lss 1; Apr 03	
The purpose of this do Network Rail controlle	ocument is to provide a methodology to demonstrate compatibility with ac immune dc trac d infrastructure.	ck circuits on the ac railway on	
NR/SP/SIG/50006	Methodology for the Demonstration of Compatibility with 50Hz Double Rail Track Circuits Issue 1; Apr 06	Replaces	
	ocument is to provide a methodology for the demonstration of electromagnetic compatibil ts installed on Network Rail controlled infrastructure.	ity of rolling stock with 50 Hz	
NR/SP/SIG/50012	Methodology for the Demonstration of Compatibility with TPWS Trackside Equipment Issue 2; Apr 06	Replaces RT/E/C/50012 lss 1; Feb 03	
	ocument is to provide a methodology to demonstrate compatibility with Train Protection a on the AC and DC railways on Network Rail controlled infrastructure.	nd Warning System (TPWS)	
RT/D/S/006	Retro-reflective Temporary Speed Equipment Issue 1; Mar 96	Replaces	
This aposition dofu	nes the appearance of temporary speed restriction retro-reflective equipment, the minimu	im technical requirements to	

This specification defines the appearance of temporary speed restriction retro-reflective equipment, the minimum technical requirements to achieve safety and safe interworking, and positioning of equipment clear of trains.

RT/E/P/10024	Signaller's Operating Guide for the use of the IECC Signalling Workstation Issue 4; Aug 04	Replaces RT/E/P/10024 Iss 3; Aug 03	
This document is the	signaller's operating guide for the Integrated Electronic Control Centre (IECC).		
RT/E/P/10025	IECC Timetable Processor Edit Facilities User Guide Issue 3; Dec 01	Replaces RT/E/P/10025 lss 2; Feb 99	
This procedure provid	es instructions for the use of the IECC Timetable Processor User Edit Facilities.		
RT/E/S/02026	Requirements for the Provision and Management of TASS Infrastructure Data Issue 1; Jun 05	Replaces	
set out the method by	es information to those engaged in preparing, maintaining and managing TASS infrastruct which TASS infrastructure data needs to be structured in order to meet the requirements illed in the three documents referenced in section 3.		
RT/E/S/10029	Operation and Maintenance of Non-intrusive Earth Leakage Test Adapter for Reed FDM Systems Produced to Specification EDS 01/96 MOD State 3 Issue 1; Aug 98	Replaces	
multimeter to be adap	is the user and maintenance requirements for the non-intrusive FDM earth leakage adapt ted to allow it to measure the cable resistance to earth of the FDM system. Existing instru- azard of generating an interfering signal through its power supply and can therefore not b	uments for measuring the	
RT/E/S/10060	Vital Signalling Timer Issue 1; Feb 99	Replaces	
This document has be	en prepared to define the performance requirements for a "Vital signalling timer" unit for	use in signalling circuitry.	
RT/E/S/10062	Requirement Specification for Performance of Long Range Colour Light Signals Issue 1; Aug 99	Replaces	
This specification is fo	r the performance requirements of long range colour light signals.		
RT/E/S/10067	VDU Based Signalling Control System Issue 2; Aug 03	<b>Replaces</b> RT/E/S/10067 Iss 1; May 97	
The purpose of this re signalling applications Contains TI 176, TI 177		based signalling control system for	
RT/E/S/10073	Barrier Boom Light Units for Level Crossings Issue 1; Feb 98	Replaces	
This performance spe	cification states the requirements for light units used on level crossing barrier booms.		
RT/E/S/10081	Preventative and Corrective Maintenance of Lever Frames Issue 1; Dec 97	Replaces	
It is particularly conce	ntifies the requirements for those managing and undertaking signalling maintenance activ rned with the preventative and corrective maintenance activities applicable to mechanica able to perform their intended functions.		
RT/E/S/10083	Preventative and Corrective Maintenance of Mechanical Signalling Wire Runs and Rodding Issue 1; Dec 97	Replaces	
It is particularly conce	ntifies the requirements for those managing and undertaking signalling maintenance activ rned with the preventative and corrective maintenance activities applicable to mechanica available to perform their intended functions.		
RT/E/S/10110	Requirement Specification for Performance of Position Light Signals Issue 1; Aug 99	Replaces	
This specification is fo	or the performance requirements of position light signals.		
RT/E/S/10127	Equipment Specification for the Filament Lamp (Type SL35) for use in the Long Range Colour Light Signal Issue 1; Apr 99	Replaces	
This document specifies the requirements for SL35 filament lamps used with the Long Range Colour Light Signals.			
RT/E/S/10131	Requirement Specification for "Signals On" Controls for SSI Schemes Issue 2; Aug 03	Replaces RT/E/S/10131 Iss 1; Apr 99	
The purpose of this sp State Interlocking (SS	pecification is to define the requirements for "Signals On" controls for use with Railtrack ir I).	nfrastructure equipped with Solid	

RT/E/S/10133	TPWS Signalling Interface Design Requirements Issue 3; Apr 04	<b>Replaces</b> RT/E/S/10133 Iss 2; Oct 00	
This specification details the requirements for the design of the signalling interface associated with the fitment of the Train Protection and Warning System (TPWS) to Network Rail infrastructure.			
RT/E/S/10134	TPWS – Track Sub-system Equipment Issue 3; Apr 04	<b>Replaces</b> RT/E/S/10134 Iss 2; Oct 00	
This specification defir	nes the detailed requirements for the track sub-system equipment associated with TPWS	З.	
RT/E/S/10137	TPWS – Selection of Signals and Other Locations for Provision of Track Sub- system Issue 3; Apr 04	Replaces RT/E/S/10137 Iss 2; Oct 00	
•	cribes the process for assessing the requirement to provide Train Protection & Warning ons and buffer stops as defined in the Railway Safety Regulations 99.	System (TPWS) equipment at	
RT/E/S/10138	TPWS – Transmitter Loop Requirements and Positioning Issue 3; Apr 04	Replaces RT/E/S/10138 lss 2; Oct 00	
	nes the criteria for the positioning of Train Protection and Warning System (TPWS) trans d Sensor Systems (OSS).	smitter loops and determination of	
RT/E/S/10178	TPWS in Areas Where the Control of Train Movements is by RETB Signalling Issue 1; Apr 04	Replaces	
	dates the requirements for installing Train Protection and Warning System (TPWS) in ar ectronic Token Block (RETB).	reas where the control of movement	
RT/E/S/11752	Train Detection Issue 2; Aug 01	<b>Replaces</b> RT/E/S/11752 lss 1; Dec 00 RT/E/S/10002	
This specification give	s the necessary requirements for train detection systems to satisfy the mandatory requir	ements laid down in GK/RT0011.	
RT/E/S/17004	Requirement Specification for a SSI Technician's Terminal Issue 1; Feb 99	Replaces	
This document specifies a Technician's Terminal (TT) for the Solid State Interlocking system. The system specified may be used as a replacement terminal for existing SSI schemes (currently using a TT built to the specification BR1960A) or for installation in new schemes.			
RT/E/S/17005	SSI Long Line Link Telecommunications Issue 1; Aug 99	Replaces	
This specification states Network Rail's functional requirements for telecommunications systems for use with solid state interlocking long line link incorporating long distance terminal modules.			
RT/E/S/17503	IECC Internal Subsystems Communications Requirements Issue 1; Jun 99	Replaces	
This specification mandates the internal subsystems communications requirements for all new and existing IECC schemes.			
RT/E/S/17504	IECC Operating Specification for Signalling Control and Indications Purposes Issue 3; Dec 03	<b>Replaces</b> RT/E/S/17504 lss 2; Dec 01	
This operating specification defines the mandatory requirements for signalling control and indications equipment based on the use of colour visual display units (VDUs), and which forms a subsystem of the Integrated Electronic Control Centre (IECC). It does not define the requirements for the PC SPAD Monitor (PSM), which are defined elsewhere.			
RT/SRS/2001	Requirement for Powered Point Operating Equipment Issue 2; Dec 01	<b>Replaces</b> RT/SRS/01 Iss 1; Aug 00	

This company specification details the functional, physical, interface, performance and safety requirements for point operating equipment.

RT/E/PS/00002

### NR/PS/SIG/00018 ERSE Mk.4 Product Specification Issue 1; Oct 06

This product specification gives the requirements for a device that detects electrical noise from a train whilst it occupies a specific section of track, and then applies a shunt or disconnection to the track circuit containing that section of track.

Product Specifications

#### NR/PS/SIG/19802 Train Actuated Disconnector (TAD) Issue 1; Aug 06

This product specification gives the requirements for a device that detects electrical noise from a train whilst it occupies a specific section of track, and then applies a shunt or disconnection to the track circuit containing that section of track.

NR/SPEC/1003	Overlay Miniature Stop Light Equipment Specification Issue 1; Jun 15	Compliance 05/09/15	Replaces New at Issue 96	

This document specifies the product acceptance criteria for the Overlay Miniature Stop Light system for use at user worked, footpath and bridleway level crossings. the design of signalling works applicable to the infrastructure;

This line specification details the design, functional, physical, interface, performance and safety requirements for an adjustable tie bar used on rail clamp point locks.

RT/E/PS/00005	Railway Signalling Cable Issue 1; Apr 00	Replaces
		GS/ES0872 lss 2; Sep 93

This document specifies the manufacturing requirements for railway signalling cables detailed in the scope of this Specification.

Adjustable Tie Bar for Rail Clamp Point Lock Issue 1; Dec 99

RT/E/PS/00009	Message Handling and Data Transmission Requirements Between Processor Based Systems Issue 2; May 04	<b>Replaces</b> RT/E/PS/00009 lss 1; May 01
To oppose that Nation		envelopete prodicetore et mitte produ

To ensure that Network Rail's electronic signalling and telecommunications systems can be expected to communicate and interact with each other, a common protocol and message classification needs to be specified. This document builds on past experience and best practice to ensure future compatibility.

RT/E/PS/00011	Train Protection and Warning System (TPWS) – Failure Indication Unit	Replaces
	Issue 1; Apr 01	

This specification has been prepared to define the requirements for a Train Protection and Warning System (TPWS) failure indication unit that is to be provided for the reporting of failed TPWS trackside sub-systems within mechanically signalled areas.

RT/E/PS/00012	Specification for the Preparation and Implementation of Train Describer	Replaces
	System Parameter Tables Issue 1; Aug 01	

This product specification defines the necessary features and information required by a train describer database to ensure a standard format throughout Network Rail's infrastructure.

 RT/E/PS/00032
 TPWS Self Powered Overspeed Sensor (SPOSS) Battery Procurement
 Replaces

 Specification Issue 1; Dec 03
 Replaces

This product specification states the requirements for the design, manufacture and testing of a battery suitable for use in a Train Protection and Warning System (TPWS) Self Powered Overspeed Sensor System (SPOSS).

RT/E/PS/00801	Requirement Specification for TDM Systems Issue 3; Apr 05	Replaces RT/E/PS/00801 lss 2; Feb 05

The aim of this specification is to define the requirements for a basic bit to bit Time Division Multiplex (TDM) transmission system suitable for use in a variety of signalling applications on Network Rail.

RT/E/PS/11755	DC Track Circuits Issue 1; Dec 00	Replaces
This line specification	states the minimum requirements for DC track circuits. It in	ncludes life-cycle requirements from design, safety and

RT/E/PS/11756	HVI Track Circuits Issue 2; Aug 01	Replaces RT/E/PS/11756 lss 1; Dec 00

This company specification states the minimum requirements for Alstom High Voltage Impulse (HVI) track circuits. It includes lifecycle requirements from design, safety and environmental through to installation, testing and maintenance.

### **RT/E/PS/11757** AC Phase-sensitive Track Circuits Issue 1; Dec 00

environmental through to installation, testing and maintenance.

This line specification states the minimum requirements for AC phase sensitive track circuits. It includes lifecycle requirements from design, safety and environmental to installation, testing and maintenance.

Replaces

Replaces

Replaces

Replaces

RT/E/PS/11762

RT/E/PS/11760 Westinghouse Signals FS2600 Track Circuits Issue 1; Dec 00

design, safety and environmental to installation, testing and maintenance.

This Product Specification gives details of best practice in respect of Westinghouse Signals FS2600 track circuits in order to achieve the requirements of RT/E/S/11752.

Track Circuit Assister Interference Detectors Issue 1; Dec 00

RT/E/PS/11763	Reed Type RT Track Circuits Issue 1; Dec 00		Replaces		
This line specification	states the minimum requirements for Alstom Reed Type RT tra	ack circuits. It includes life	•		
safety and environme	ntal to installation, testing and maintenance.				
RT/E/PS/11764	Track Circuit Interrupters Issue 1; Dec 00		Replaces		
•	states the minimum requirements for track circuit interrupters. allation, testing and maintenance.	It includes lifecycle requi	irements from design, safety and		
RT/E/PS/11765	Impedance Bonds Issue 1; Dec 00		Replaces		
•	states the minimum requirements for impedance bonds. It incl allation, testing and maintenance.	udes lifecycle requireme	nts from design, safety and		
RT/E/S/10015	Rail Clamp Point Lock Performance Specification for the Independent Contacts Issue 1; Feb 98	e Microswitch with	Replaces		
This standard defines	the performance requirements for microswitches with indepen	dent contacts used in rai	I point clamp lock detection circuitr		
RT/E/S/10031	Miniature Stop Light Unit Issue 1; Mar 97		Replaces		
This document has be	een prepared to define the detailed requirements for a "Miniatu	re stop light" unit for use	on a level crossing.		
RT/E/S/10041	Requirement Specification for an IECC System Monitor Issue 1; Dec 99	Terminal	Replaces		
This document specifies the requirements for an IECC System Monitor (ISM) Terminal. This terminal is a replacement for the Lynwood J500 which is now obsolete and no longer available for purchase.					
RT/E/S/10059	Non-intrusive Earth Leakage Test Adapter for Reed FDN Issue 1; Aug 98	I Systems	Replaces		
This standard specifies the requirements for the non-intrusive FDM earth leakage adapter. The adapter allows a standard multi-meter to be adapted to allow it to measure the cable resistance to earth of the FDM system. Existing instruments for measuring the resistance pose the hazard of generating an interfering signal through its power supply and can therefore not be used on a live system.					
RT/E/S/10065	Requirement Specification for a Barrier Operation Relay Issue 1; Feb 99	for L.C. Barriers	Replaces		
This specification ide	ntifies the requirements for a barrier operation relay (24V dc wo	orking) for controlling leve	el crossing barriers.		
RT/E/S/21136	Track Circuit Operating Device Issue 2; Oct 99		<b>Replaces</b> RT/E/S/21136 Iss 1; Apr 99		
This specification stat	tes the performance requirements for track circuit operating de	vices.			
	Level 1				
<b>NR/L1/SIG/30040</b> NR/L1/RSE/30040	<b>EMC Strategy for Network Rail</b> Issue 1; Aug 08 EMC Strategy for Network Rail	Compliance 01/12/08	<b>Replaces</b> New at Issue 69		
statement.	roject is to address Network Rail's legal obligations under the E		gh level EMC compliance		

NR/L1/SIG/50	0021	Signalling As	set Policy	Issue 3; I	Dec 16				<b>omp</b> 1/04/	liance 19	•	<b>Replac</b> NR/L1/	0021	lss 2; \$	Sep 16	3
							 -									

The purpose of this document is to specify the asset management policy for Control, Command and Signalling (CCS) systems for CP6 and beyond.

SIG Level 1

Replaces

Replaces This line specification states the minimum requirements for track circuit assister interference detectors. It includes lifecycle requirements from

NR/L1/SIG/50021	Module	Issue	Issue Date
01	Workbank Planning	1	Jun 2016
02	Technology	2	Dec 2016
03	Maintenance	1	Jun 2016
04	Environmental and Social Performance	1	Jun 2016

### Level 2 NR/L2/SIG/10013 Investigation of Signalling Equipment Issue 3; Sep 11 Compliance 03/09/11 Replaces NR/L2/SIG/10013 Iss 2; Aug 08

This standard defines the requirements for authorising the technical investigation of signalling equipment on Network Rail infrastructure or property, undertaking the investigation, and distributing Investigation Reports.

NR/L2/SIG/10016	Requirements for an Asset Maintenance Process Issue 4; Sep 11	<b>Compliance</b> 03/09/11	Replaces NR/L2/SIG/10016 lss 3; Aug 08				
To define the requirements for an asset maintenance process for Network Rail's infrastructure assets to consistently operate within required safety, business and technical parameters.							
NR/L2/SIG/10027	Surveillance of Signal Engineering Activities Issue 4; Dec 1	5 <b>Compliance</b> 05/03/16	<b>Replaces</b> NR/L2/SIG/10027 Iss 3; Sep 11				
<ul><li> provides assurance</li><li> confirms that worke</li></ul>	for surveillance of signal engineering activities: e on staff competency when working on signalling assets; a on signalling assets is being completed correctly; to support IRSE licensing processes. Content						
NR/L2/SIG/10028	Inspection of Signal Engineering Maintenance Assests Issue 7; Dec 15	Compliance 05/03/16	<b>Replaces</b> NR/L2/SIG/10028 lss 6; Sep 11				
<ul> <li>The business process for inspection of signalling assets:</li> <li>provides assurance that assets are being maintained to the correct standard;</li> <li>verifies the asset condition is as expected for the current maintenance regime and the age of installation;</li> <li>provides verification of ellipse data against the asset information specification for a sample of the asset inspected.</li> </ul>							
NR/L2/SIG/10047	Management of Safety Related Reports for Signalling and Telecoms Failures Issue 16; Jun 17	Compliance 02/09/17	<b>Replaces</b> NR/L2/SIG/10047 Iss 15; Jun 12				
This process enables the management of safety related failures of signalling & telecoms equipment and services on Network Rail Managed Infrastructure.							
NR/L2/SIG/10157	Signal Sighting Assessment Process Issue 4; Mar 21	Compliance 05/06/21	<b>Replaces</b> NR/L2/SIG/10157 lss 3; Mar 17				
This business process describes the process to assess signal sighting of proposed or applied signalling assets to be read and understood by train drivers and staff influencing train movements.							
NR/L2/SIG/10158	Specification for Signal Sighting Assessment Issue 2; Mar	17 <b>Compliance</b> 05/06/21	<b>Replaces</b> NR/L2/SIG/10158 lss 1; Mar 17				
This specification details the requirements to be applied when assessing signal sighting of proposed or applied signalling assets to be read and understood by train drivers and staff influencing train movements.							

NR/L2/SIG/10158	Module	Issue	Issue Date
01	Guidance on the Production, Checking and Approval of Signal Assessment Records	1	Mar 2021
02	Guidance on Completing Supplementary Readable Time Assessment	1	Mar 2021
03	Specification of Signal Sighting Competency	1	Mar 2021

NR/L2/SIG/10160	Specification for Application of the IRSE Licensing Scheme	Compliance	Replaces
	Issue 3; Dec 20	05/06/21	NR/L2/SIG/10160 Iss 2; Sep 11

This standard sets out the requirement for application of the IRSE licensing scheme.

NR/L2/SIG/10173	TPWS – Track Sub-system Installation Requirements	Compliance	Replaces
	Issue 4; Aug 08	26/08/08	RT/E/S/10173 lss 3; Apr 04

This specification has been prepared to define the detailed requirements for installation of the track sub-system equipment associated with the Train Protection and Warning System (TPWS).

NR/L2/SIG/11010	Management of Signalling and Communication Systems	Compliance	<b>Replaces</b>
	Issue 3; Sep 11	03/09/11	NR/L2/SIG/11010 Iss 2; Aug 08

The purpose of this standard determines that the managerial responsibility for train control and communications systems is not divided in any way which increases risk.

NR/L2/SIG/11107	Silver Migration Issue 4; Mar 12	Compliance	Replaces		
		03/03/12	NR/L2/SIG/11107 lss 3; Dec 11		

Silver Migration can lead to wrong side failures. This standard specifies:

- The required inspection regime
- Remedial actions to be taken

Competence for staff undertaking inspections

The high risk conditions are also described.

	Compliance 26/08/08	<b>Replaces</b> RT/E/P/11120 Iss 9; Feb 05
--	------------------------	---

This standard details the process for managing the production of information that is specific to signal engineering and needs to be published quickly to facilitate safe working and good practice.

NR/L2/SIG/11129	Life Management of Signalling Relays, Searchlight and	Compliance	Replaces
	Banner Signals Issue 6; Sep 11	30/09/14	NR/L2/SIG/11129 Iss 5; Aug 08

This standard details the requirement to control the risks presented by failures of signalling relays and electromechanical searchlight and banner signal mechanisms. The aim of life management, as it relates to signalling relays, searchlight and banner signals performing safety critical or safety related functions, is to check that equipment continues to operate within its specified parameters. Relay replacement /servicing shall be considered as part of the renewals programme as it is a life extension activity. However, some applications will require periodic maintenance servicing of particular relays to demonstrate safety.

NR/L2/SIG/11201	Signalling Design Handbook Issue 13; Mar 21	Compliance	Replaces
		05/06/21	NR/L2/SIG/11201 lss 12; Dec 20

This standard, details mandatory requirements and mandates standards for the production of signalling design detail to support:

• safe development and design of new and altered signalling systems impacting on Network Rail controlled infrastructure;

• safe interfaces between all parties and systems;

· design details are prepared and presented clearly, accurately, consistently and unambiguously, and

• client's specified requirements are met and the design is fit for purpose

NR/L2/SIG/11201/	Title	Issue	Issue Date
Protocol	Signalling – Design Policy	1	Jun 2018
Mod A1-1	Competency	1	Jun 2018
Mod A1-2	Signalling Design- Overview	2	Mar 2021
Mod A1-3	Signalling Design Specifications	1	Jun 2018
Mod A2-1	Design Media	1	Jun 2018
Mod A2-2	Drawing Techniques	1	Jun 2018
Mod A2-3	Design Drawing Control	1	Jun 2018
Mod A2-4	Configuration Control (Including Title Blocks & Indexing)	1	Jun 2018
Mod A2-5	Source Records- Ordering & Return	1	Jun 2018
Mod A2-6	Source Records 'Update	1	Jun 2018
Mod A2-7	Source Records 'As Built' Technical Review	2	Mar 2021
Mod A2-8	Design Presentation & Conventions	1	Jun 2018
Mod A2-9	Functionally Equivalent Design	1	Jun 2018
Mod A2-10	Signalling Design Production Process	1	Jun 2018
Mod A2-11	Certification & Verification Process	1	Jun 2018
Mod A2-12	Overlapping & Parallel Design	1	Jun 2018
Mod A2-13	Signalling Stageworks & Partially Commissioned Design Work	1	Jun 2018
Mod A2-14	Design Logs	1	Jun 2018
Mod A2-16	Dependability (Including RAMS)	1	Jun 2018
Mod A2-17	Risk Assessments & Safety System	1	Jun 2018
Mod A2-19	Assessment of Signalling Systems before Signalling Design Alterations	1	Jun 2018
Mod A2-20	Correlation of Signalling Records	1	Jun 2018
Mod A2-21	Design Modifications	1	Jun 2018
Mod A2-23	Recovery of Redundant Assets	1	Jun 2018
Mod A2-24	Data Systems	1	Jun 2018
Mod A2-25	SSI Systems	1	Jun 2018
Mod A2-26	IECC Data Systems	1	Jun 2018
Mod A2-27	Intelligent Infrastructure	1	Jun 2018

NR/L2/SIG/11201/	Title	Issue	Issue Date
Mod A3-1	Operating Requirements Review	1	Jun 2018
Mod A3-2	Project Requirements for Signalling Schemes	1	Jun 2018
Mod A3-3	Signalling Scheme Plans	2	Mar 2021
Mod A3-4	Equipment Identity Grids	1	Jun 2018
Mod A3-5	Signal Spacing Parameters	1	Jun 2018
Mod A3-6	Aspect Sequence charts	1	Jun 2018
Mod A3-7	Signal Sighting	1	Jun 2018
Mod A3-10	Signalling Scheme Plans Best Practice	1	Jun 2018
Mod A4-2	Signalling Plan & Signal Box Notes (including GFs and Level Crossings)	1	Jun 2018
Mod A4-3	Location Area Plan & Cable Route Plan	1	Jun 2018
Mod A4-4	Bonding Plans	2	Mar 2021
Mod A4-5	Switch and Crossing (S&C) Plans	1	Jun 2018
Mod A4-6	Cable Plans & Power Schematic Plans	1	Jun 2018
Mod A4-7	Mechanical Locking & Mechanical Engineering Detail	1	Jun 2018
Mod A4-8	Signal Box, Interlocking & Lineside Location Circuits	1	Jun 2018
Mod A4-9	Electronic Systems	1	Jun 2018
Mod A4-10	Operation and Maintenance Details	1	Jun 2018
Mod A4-11	Wheel Detection Point Position Record	1	Mar 2021
Mod A5-1	Symbols for Plans and Sketches used in Signalling Applications	2	Dec 2020
Mod A5-2	Symbols for Signalling Circuit Diagrams	1	Jun 2018
Mod A5-3	Signalling Design Control tables	1	Jun 2018
Mod A5-3/Appendix A	Conventions, General Notes, Dollar Notes and Signallers Route Lists	1	Jun 2018
Mod A5-3/Appendix B	RRI Signal and aspect control tables	1	Jun 2018
Mod A5-3/Appendix C	RRI point and ground frame control tables	1	Jun 2018
Mod A5-3/Appendix D	Control tables for level crossings	1	Jun 2018
Mod A5-3/Appendix E	Control tables for train warning and protection systems	1	Jun 2018
Mod A5-3/Appendix F	Control Tables For Staff Protection Systems (TOWS)	1	Jun 2018
Mod A5-3/Appendix G	Control Tables For Block Systems & Electro-mechanical	1	Jun 2018
Mod A5-3/Appendix H	SSI Control Tables	1	Jun 2018
Mod A5-3/Appendix J	SIMIS – W Control Tables	1	Jun 2018
Mod A5-3/Appendix K	Signalling Control Tables – MCB-OD Level Crossings	1	Jun 2018
Mod A5-4	Definitions	1	Jun 2018
Mod A5-5	Signalling Control Centres	1	Jun 2018
Mod A5-6	CAD Cell Library	1	Jun 2018
Mod A3-0	Circuits - General Introduction	5	Jun 2018
Mod B1 Mod B2		5	Jun 2018
	Safety Hazards Circuits - General	7	Jun 2018
Mod B3			
Mod B4	Circuits – Fusing & Looping of Signalling Circuits	5	Jun 2018
Mod B5	Circuits – Electromagnetic Compatibility of Electronic Equipment	5	Jun 2018
Mod B6	Circuits – Insulation and Earthing for Occupational Safety	5	Jun 2018
Mod B7	Interlockings – General	7	Jun 2018
Mod B8	Interlockings – Lever Frame Interlocking Guidelines	5	Jun 2018
Mod B9	Interlockings – Free-Wired Route Setting Interlocking Guidelines	5	Jun 2018
Mod B10	Interlockings – Geographical Relay Interlocking Guidelines	5	Jun 2018
Mod B11	Interlockings – Electronic Interlocking Guidelines	5	Jun 2018
Mod B12	Transmission Systems - (Cable terminations & Cable routes)	5	Jun 2018
Mod B13	Points - General	5	Jun 2018
Mod B17	Signals – General	5	Jun 2018
Mod B19	Signals – Relay Circuits	5	Jun 2018
Mod B20	Guidance for the Application of Temporary Speed Restriction (TSR) and Emergency Speed Restriction (ESR) Designs	1	Mar 2021
Mod X01	Level Crossings - General	1	Sep 2011
Mod X02	Level Crossings - Common Design Requirements	2	Jun 2012
Mod X10	Level Crossings - Automatic Half Barriers (AHB)	1	Sep 2011
Mod X11	Level Crossings - Automatic Barrier Crossing Locally Monitored (ABCL)	2	Jun 2012
Mod X12	Level Crossings - Automatic Open Crossing Locally Monitored (AOCL)	2	Jun 2012
Mod X13	Level Crossings - Automatic Open Crossing Locally Monitored Plus Barriers (AOCL + B)	1	Sep 2011
Mod X14	Level Crossings - Open Crossing With Additional Flashing Lights	1	Sep 2011
Mod X20	Level Crossings - Manned Gated Crossings (MG)	1	Sep 2011

NR/L2/SIG/11201/	Title	Issue	Issue Date
Mod X21	Level Crossings - Manually Controlled Barriers With Obstacle Detector (MCB-OD)	3	Jun 2012
Mod X22	Level Crossings - Manually Controlled Barriers (MCB)	2	Jun 2012
Mod X23	Level Crossings - Manually Controlled Barriers With Closed Circuit Television (MCB- CCTV)	1	Sep 2011
Mod X24	Level Crossings - On Call Barriers (MCB-OC)	2	Jun 2012
Mod X25	Level Crossings - Wicket Gate Magnetic Locks	1	Sep 2011
Mod X30	Level Crossings - Traincrew Operated Gates (TOG)	1	Sep 2011
Mod X31	Level Crossings - Traincrew Operated Barriers (TOB)	1	Sep 2011
Mod X39	System Application Specification for Overlay Miniature Stop Light Level Crossings	2	Mar 2021
Mod X40	Level Crossings - Miniature Stop Lights (MSL)	3	Mar 2021
Mod X41	Level Crossings - User Worked Barriers	1	Sep 2011
Mod X42	Level Crossings - Power Operated Gate Openers (POGO)	2	Mar 2021
Mod X99	Level Crossings - History Of Level Crossing Protection	1	Sep 2011

NR/L2/SIG/11213	Signalling Cable Equivalent Sizes Issue 2; Sep 11	· · · · · · ·	Replaces RT/E/C/11213 lss 1; Aug 00

This standard authorises the use of cables to NR/L2/SIG/00005 or GS/ES0872 as alternatives to BR 872 and older imperial sized cables which are shown on the design record. This is in order to eliminate the need to specially order obsolete types of cable where there is an equivalent in the current NR/L2/SIG/00005 range.

NR/L2/SIG/11400	HPSS Handbook Issue 7; Mar 19	Compliance	Replaces
		01/06/19	NR/L2/SIG/11400 lss 6; Jun 12

This manual provides instruction and guidance on the application of HPSS on Network Rail Infrastructure.

NR/L2/SIG/11400/	Module	Issue	Issue Date
ER/R/1/0037	HPSS Corrective Maintenance Procedures: HPSA Point Machine Plain Lead Switches: UIC54 & RT60	12	Mar 2019
ER/R/1/0111	HPSS Corrective Maintenance Procedures: Powerlink Backdrive Plain Lead Switches: UIC54 & RT60	7	Apr 2012
ER/R/1/0169	HPSS Power Pack: Design Guide	5	Nov 2012
ER/R/1/0183	HPSS Spares Catalogue	2	Oct 2012
ER/R/1/0224	High Performance Switch System (HPSS) Comprising High Performance Switch Actuator and Powerlink Backdrive	2	Mar 2019
HPSS/IBP	New HPSS Documentation: Introductory Briefing Pack	1	Jun 2009

### NR/L2/SIG/11655 Management of Cable & Wire Insulation Issue 3; Dec 11 Compliance 03/12/11 Replaces NR/L2/SIG/11655 Iss 2; Aug 08

The safety integrity of the signalling system is at risk if cable/wire insulation is allowed to degrade. This standard specifies:

- The requirements for inspections
- The precautions to be taken during inspections
- · Constraints to be placed on work where degradation is detected, and
- Action to be taken to remove degraded wiring/installations.

When the insulation degrades, the inner conductor can become exposed and come into contact with other exposed wires and terminals. The risks are that:

- Contacts are bypassed in a circuit
- Circuits are falsely energised
- Electrical shock, especially when carrying out hand tracing.

NR/L2/SIG/11704	Signalling Requirements for the Application Design &	Compliance	Replaces
	Management of Points Issue 5; Dec 19	07/03/2020	NR/L2/SIG/11704 lss 4; Mar 19

This business process defines the signalling requirements to manage risk associated with application design and management of points used on Network Rail controlled infrastructure.

NR/L2/SIG/11711	Digital Railway Ready Signalling Issue 2; Mar 18	Compliance	Replaces
		31/05/18	RT/F/C/11711 Iss 1: Jun 03

The purpose of this document is to provide a specification for a Digital Railway Ready or 'ETCS Ready' signalling renewal. This will enable any signalling works undertaken in advance of a future Digital Railway deployment to be upgraded with minimum disruption and cost to the existing signalling, allowing a staged approach to future ETCS/TMS deployment to be adopted. Therefore the ETCS trackside might not be fully operational or installed at the time a re-signalled area is commissioned into service.

This document mandates the application of the Aster and Aster21 application manuals and provides instruction and guidance on the application of Aster and Aster21 track circuits.

NR/L2/SIG/11766	Title	Issue	Issue Date
A010	The Aster Type 'U' Jointless Track Circuits for Non-Electrified Lines		Jan 1980
A020	Aster21 Track Circuit Application Manual	4	Jun 2016
A040	Modifications to EBI Track 200 TI21 Tuning Unit and ETU T1/T2 Connections and Trackside Wiring Recommendations	3	Jan 2012
D010	Aster21 Training Brief	1	Apr 2016

#### NR/L2/SIG/11774 Clamp Lock Handbook Issue 4; Sep 20

Compliance 05/12/20

Replaces NR/L2/SIG/11774 Iss 3; Jun 12

This standard mandates the application of the Clamp Lock Handbook. It provides instruction and guidance on the application of the clamp lock on Network Rail Infrastructure.

NR/L2/SIG/11774	Title	Issue	Issue Date
SR0001GA	Clamp Lock Pointcare (aka NR/L2/SIG/11774/A113)	1	Jun 2012
SR0001GB	Clamp Lock Installation Pre-Inspection (aka NR/L2/SIG/11774/A114)	1	Jun 2012
SR0001IA	Clamp Lock General Information (aka NR/L2/SIG/11774/A110)	1	Jun 2012
SR0001IB	Clamp Lock Run-Throughs (aka NR/L2/SIG/11774/A111)	1	Jun 2012
SR0001IC	Clamp Lock Associated Equipment (aka NR/L2/SIG/11774/A112)	1	Jun 2012
SR0001SA	Clamp Lock Equipment Catalogue (aka NR/L2/SIG/11774/A116)	1	Jun 2012
SR0001SB	Clamp Lock Torque Specifications (aka NR/L2/SIG/11774/A117)	1	Jun 2012
SR0001SC	Clamp Lock Special Tools & Gauges (aka NR/L2/SIG/11774/A119)	1	Jun 2012
SR0001SD	Clamp Lock Standard Tools (aka NR/L2/SIG/11774/A118)	1	Jun 2012
SR0001SE	Clamp Lock Handbook Reference Documentation (aka NR/L2/SIG/11774/A120)	1	Jun 2012
SR0001TA	Clamp Lock Fault Finding (aka NR/L2/SIG/11774/A115)	1	Jun 2012
SRA0101RA	Clamp Lock NR60 In-Bearer Installation (aka NR/L2/SIG/11774/B110)	1	Jun 2012
SRA0201RA	Clamp Lock Rail Clamp Point Lock Installation (aka NR/L2/SIG/11774/C110)	1	Jun 2012
SRA0202RA	Clamp Lock NR60 Mk3 In-Bearer Clamp Lock Installation (aka NR/L2/SIG/11774/B120)	2	Sep 2020
SRA0301RA	Clamp Lock UIC54B Installation (aka NR/L2/SIG/11774/D110)	1	Jun 2012
SRA0401RA	Clamp Lock switch Diamond Installation (NR/L2/SIG/11774/E110)	1	Jun 2012

 
 NR/L2/SIG/13251
 Signalling Infrastructure Condition Assessment (SICA) Handbook Issue 3; Aug 08
 Compliance 26/08/08
 Replaces RT/E/P/13251 Iss 2; Feb 05

The purpose of this specification is to define the arrangements for the management of signalling infrastructure condition assessments, undertaking SICA assessments and using the SICA model.

Associated Document

SICA UM SICA3 User Manual 1 Jun 2004	NR/L2/SIG/13251/	Module	Issue	Issue Date
	SICA UM	SICA3 User Manual	1	Jun 2004

|--|

This manual provides a framework for consistent production of suitable and sufficient risk assessments for the Signalling system. It sets out the procedures and the specification of tools that Network Rail uses to comply with published standards requiring signalling risk assessment.

NR/L2/SIG/14201/	Title	Issue	Issue Date
Mod01	Prevention and Mitigation of Overruns - Procedure for Risk Assessment of Signals	2	Dec 2020
Mod02	Prevention and Mitigation of Overruns - Preliminary Assessment Specification	2	Dec 2020
Mod03	Prevention and Mitigation of Overruns - Junction Screening Tool Specification	1	Sep 2018
Mod04	Prevention and Mitigation of Overruns - Signal Overrun Risk Assessment Tool Specification	3	Dec 2020
Mod05	Prevention and Mitigation of Overruns - Signal Overrun Risk Assessment Tool – Level Crossing Specification	3	Dec 2020
Mod06	Layout Risk Workshop Specification	1	Sep 2018
Mod07	Competence Requirements	2	Dec 2020
Mod08	SORA Data Management	1	Dec 2020

### NR/L2/SIG/17002

SSI Applications Manual Contents Issue 26; Sep 18

Compliance 01/12/18

Replaces NR/L2/SIG/17002 lss 25; Sep 15

The SSI Applications Manual provides requirements and guidance, to support Solid State Interlocking (SSI) installation onto Network Rail's signalling infrastructure.

Number	Title	Issue	Issue Date
SSI8003-10	Interlocking:		
Chapter A	Table of Contents	9	Mar 2012

Number	Title	Issue	Issue Date
Chapter B	Introductory Information	4	Mar 2012
Chapter C	Data Format, I/L ID, Identity Files, Etc.	4	Mar 2012
Chapter D	Data Files Source Language	3	Mar 2012
Chapter E	IPT, PFM and PRR Files	9	Mar 2012
Chapter F	FOP and MAP Files	7	Mar 2012
Chapter G	OPT File	9	Mar 2012
Chapter H	Timing Constraints, Failures and Related Documentation	5	Aug 2004
SSI8003-20	Panel Processor:		
Chapter A	Table of Contents	6	Apr 2008
Chapter B	Introductory Information	6	Apr 2008
Chapter C	Data Files and Related Documentation	7	Mar 2012
SSI8003-30	Diagnostic	4	Sep 2015
SSI8003-40	Simulator:		
Chapter A	Table of Contents	2	Feb 2002
Chapter B	Introduction and TFM and Interlocking Simulation	2	Feb 2002
Chapter C	Train Simulation	2	Feb 2002
SSI8003-51	Communications With Other Interlockings:		
Chapter A	Table of Contents	9	Jun 2011
Chapter B	Introduction and Simpler Boundaries	6	Dec 2010
Chapter C	Route Locking Across Boundaries	11	Sep 2015
Chapter D	Communications with other Interlockings: Boundaries Through Crossovers, SSI/RRI Boundaries, and Relay Interfaces Between SSIs	9	Sep 18
Chapter E	Special and More Complex Features	5	Apr 2008
SSI8003-52	Timing Constraints on Interlocking Data Complexity	8	Sep 2015
SSI8003-53	Interfacing with IECC/ARS	6	Sep 2018
SSI8003-54	Data/Compiler/Program Compatibility	8	Sep 2018
SSI8003-55	Data Style	2	Aug 1999
SSI8003-56	Signal Group Replacement Control	3	Sep 2015
SSI8003-61	TISP and TORR	5	Sep 2015
SSI8003-62	Automatic and Distant Signals	7	Sep 2015
SSI8003-63	Route Class Selection and Overlap Releasing	10	Dec 2010
SSI8003-64	Ground Frames and Shunter's Releases	6	Mar 2012
SSI8003-65	Swinging Overlaps:		
Chapter A	Table of Contents	8	Mar 2012
Chapter B	Principles and Examples 1 & 2	7	Mar 2012
Chapter C	Examples 3 & 4	7	Sep 2015
Chapter D	Alternative Methods, Preferred and Non- Permitted Overlaps and Alternative Execution Clauses	7	Dec 2010
Chapter E	Additional Methods	6	Sep 2015
SSI8003-66	Restoration of Points	9	Sep 2015
SSI8003-67	Searchlight Signals and Banner Repeating Signals	6	Sep 2015
SSI8003-68	Preset Shunts:		
Chapter A	Table of Contents	6	Oct 2005
Chapter B	Principles and Data Preparation	7	Sep 2018
Chapter C	More Complex Data Example	9	Sep 2018
SSI8003-69	Junction Signalling:		· · · · · · · · · · · · · · · · · · ·
Chapter A	Table of Contents	6	Jun 2011
Chapter B	Principles and Data Preparation	7	Sep 2015
Chapter C	More Complex Data Example	4	Aug 2004
SSI8003-71	Divided Sets of Points	2	Feb 2002
SSI8003-72	Co-Acting Signals	4	Sep 2015
SSI8003-73	Opposing Locking Omitted	2	Feb 2002
SSI8003-74	Lockout Devices	4	Apr 2008
SSI8003-75	Track Circuit Interrupters and Wide-to-gauge Trap Points	2	Feb 2002
SSI8003-76	AWS & SPAD Inductors	7	Sep 2018
SSI8003-77	Bi-directional Signalling with Automatic or Semiautomatic Signals	6	Sep 2015
SSI8003-78	Consecutive Double Yellow Aspect Sequences	2	Feb 2002
SSI8003-79	Special Signal Controls	7	Sep 2018
SSI8003-80	One Train System Without Staff	1	Aug 2004
SSI8003-81	TPWS	8	Sep 2018
SSI8003-82	Sequential Proving of Track Circuits	1	Feb 2002
3310003-02			
SSI8003-82	Permissive Controls	4	Jun 2012

Number	Title	Issue	Issue Date
SSI8003-85	Robust Train Protection	3	Sep 2015
SSI8003-91	Interlocking and Panel Processor Data Syntax Specs	2	Feb 2002
SSI8003-92	Obsolescent Data	1	Feb 2001
SSI8150	SSI Software Record:		
Chapter A	Table of Contents	8	Dec 2009
Chapter B	Main Document	7	Sep 2015
Chapter C	Appendix 1	8	Sep 2015
Chapter D	Appendices 2 to 5	7	Sep 2015
Chapter E	Appendices 6, 7 & 9	11	Jun 2012
SSI8151	Retrospective and Other Amendments	3	Sep 2015
SSI8500	Design of SSI Schemes:		000 2010
Chapter A	Table of Contents	12	Mar 2012
Chapter B	Scope of Document	7	Sep 2015
Chapter C	SSI General Description	8	Sep 2015
Chapter D	Signalling Schemes	16	Sep 2015
•		6	
Chapter E	Power Supplies		Sep 2015
Chapter F	Signaller's Console	5	Mar 2012
Chapter G	Cabling and Connections	12	Sep 2015
Chapter H	Accommodation and Locations	6	Sep 2015
Chapter I	Equipment Procurement and Specifications	7	Sep 2015
Chapter J	Documentation	5	Feb 2002
SSI8503	Earthing and Bonding of Solid State Interlocking Equipment	4	Mar 2011
SSI8505	SSI Data Procedures:	_	
Chapter A	Table of Contents	6	Sep 2015
Chapter B	General Information	6	Sep 2015
Chapter C	Data Production	4	Feb 2002
Chapter D	Installation	6	Sep 2015
Chapter E	Maintenance	1	Feb 2002
Chapter F	Record Keeping	2	Sep 2015
Chapter G	EPROM and Memory Module Programming	1	Feb 2002
SSI8506	MkII Paged Technician's Terminal Installation Manual	2	Sep 2015
SSI8507	Relay Interfaced SSI	3	Dec 2011
SSI8508	SSI Technician's Terminal Logger Recorder User Guide	4	Dec 2009
SSI8509	SSI Graphical Replay User's Guide	6	Dec 2009
SSIDIS018	Electro-Hydraulic Trainstops	3	Jun 2005
SSIDIS101	Non Panel Interfaces	3	Nov 2010
SSIDIS105	Override Emergency Route Setting	6	Dec 2001
SSIDIS106	TFM Mk 111 Flashing Yellow Lamp Proving	8	Jul 2002
SSIDIS108	SSI Application of Bombardier Fibre Optic Colour Light Signal, Full Size Fibre Optic Alpha Numeric Route Indicator and Fibre Optic Junction Route Indicator	4	Sep 2002
SSIDIS109	TPWS Method 3 and Flashing Aspects	5	Dec 2002
SSIDIS112	Axle Counter Data	21	Jan 2013
SSIDIS114	Aspect Restriction Following Axle Counter Restoration	27	Sep 2018
SSIDIS121	Relay Interfaced Signal Temporary Nomenclature for MCS	2	Jan 2004
SSIDIS126	Axle Country Preparatory Reset and Restoration Data	4	Dec 2005
SSIDIS129	Crossing Stopping/Non-stopping switch Data & Non provision of Power On Input (MSL Crossings only)	8	Mar 2012
SSIDIS123	Sequential Calling of Point Ends with the Same Number	3	Sep 2005
SSIDIS136	Flashing Aspects - Proving Double Yellow	2	Dec 2006
SSIDIS130	Directional Interlocking	3	Mar 2007
SSIDIS138	Over-run Detection	10	Aug 2001
SSIDIS138	MCB Level Crossing Controls	4	Jan 2008
SSIDIS145	MCB-OD Typical Circuit Extracts	2	Apr 2007
Appendix B			
SSIDIS145/ Appendix C	MCB/CCTV Stopping/Non-Stopping Controls	2	Jan 2013
SSIDIS146	Two and Three Aspect LED Banner Repeaters	10	Sep 2018
SSIDIS148	Operation of E.P Points Using SSI TFMs	2	Mar 2008
SSIDIS149	PoSA Signals	11	Sep 18
SSIDIS150	SSI Data Link Test Point Provision	3	Sep 10
SSIDIS150	Directional Interlocking Cross Boundary Relay Interface and Internal Datalink	2	Nov 2009
SSIDIS161	Swinging Overlap across a Boundary - Crossover with Separately Numbered Point Ends	2	Nov 2009
		16	11101 2003

Number	Title	Issue	Issue Date
SSIDIS166	Separate Permissive and Non Permissive Shunt Routes	2	Feb 2010
SSIDIS171	Directional Interlocking: 3 Position Switch	4	Sep 2018
SSIDIS171 Appendix A	Directional Interlocking: 3 Position Switch: Working Across a Relay Interface	3	Sep 2018
SSIDIS172	Sequential Operation of Point Ends	2	Jan 2013
SSIDIS176	Swinging Overlaps Where Hinge Points May Be Subject to Conflicting Calls in Quick Succession	2	Feb 2013
SSIDIS177	MCB-OD Level Crossing Interface	6	Sep 2018
SSIDIS177 – Appendix A	Appendix A – MCB-OD Interface to SSI	4	Jun 2014
SSIDIS178	Splitting Distant and Flashing Aspect Signals: Data Correction	2	Mar 2014
SSIDIS180	Problem with Obsolescent Horizontal Boundary Data	1	Jun 2013
SSIDIS183	Implementation of Overrun Detection and Management for IECC	1	Sep 2013
SSIDIS184	TPWS Zero	1	July 2013
SSIDIS188	Swinging Overlaps: Defensive Data	8	Sep 2018
SSIDIS190	Ground Frame with Route Setting Release	5	Sep 2018
SSIDIS192	Alstom Modular Signalling Relay-Interfaced Signals	3	Sep 2018
SSIDIS193	Over-Run Protection	1	Dec 2014
SSIDIS200	Slots and Route Releases	3	Sep 2018
SSIDIS206	Simplified Swinging Overlap Data	1	Sep 2018

NR/L2/SIG/19608	Level Crossing Asset Inspection and Implementation of	Compliance	Replaces
	Minimum Action Codes Issue 7; May 14	06/09/14	NR/L2/SIG/19608 lss 6; Jun 11

This document provides Level Crossing Managers (LCMs) and Delivery Unit staff, see RACI in clause 4, with acceptable means of compliance for the inspection of level crossing assets.

NR/L2/SIG/19609	Requirements for Colour Light Junction Signalling	Compliance	Replaces
	Issue 1; Oct 07	01/01/08	BP 5400 lss 1; Dec 13

With changes in driving techniques and the need for more intensive use of the network, the rules for signalling junctions have changed and developed. With the object of "one railway, one way" this standard lays down the principles to be followed and states how GK/RT0031 and GK/RT0032 should be interpreted in the light of various national derogations.

NR/L2/SIG/19803	Signalling Scope of Work for Switch and Crossing Renewal	Compliance	Replaces
	Projects Issue 2; Aug 08	26/08/08	NR/SP/SIG/19803 lss 1; Dec 06

This Level 2 document provides clarity of what signalling should be included within the track budget for S&C work and ensures a consistent approach.

NR/L2/SIG/19807	Prioritisation of Signal Engineering Equipment Defects	Compliance	Replaces
	Issue 3; Jun 10	04/09/10	NR/L2/SIG/19807 Iss 2; Aug 07

This Level 2 document provides uniform guidance for prioritising signal engineering defects (i.e. work arising from signalling maintenance activities or asset inspection where the task cannot be undertaken at the time it was indentified.)

Equipment Issue 2; Sep 16 04/03/17 NR/SP/SIG/19809 Iss E1; Apr 07		Business Process for Selection of Point Operating Equipment Issue 2; Sep 16	Compliance 04/03/17	Replaces NR/SP/SIG/19809 Iss E1; Apr 07
---	--	--	------------------------	--

This document enables Routes to select the Point Operating Equipment (POE) to meet the company's safety, reliability and performance objectives in line with whole life costs.

NR/L2/SIG/19812	Cross Track Cable Management Issue 2; Dec 20	Compliance 06/03/21	<b>Replaces</b> NR/SP/SIG/19812 lss 1; Feb 07

Cable management is essential to the safe and reliable operation of the railway. This specification sets out the installation requirements for cross track cables to control risks to the public and rail infrastructure while protecting and maintaining the required access to the cable assets. It defines requirements for both ground level and overhead cables crossing the track.

NR/L2/SIG/19820	Signalling and Level Crossing Product Specifications	Compliance	Replaces
	Issue 6; Dec 20	06/03/2021	See below

Replaces: NR/L2/SIG/19820 Iss 5; Mar 20, RT/E/S/10062 Iss1; Aug 99, BR 0967

This manual contains Signalling product specifications that define Network Rail customer requirements. Product specifications provide the following benefits:

a) Signalling products are developed and manufactured to Network Rail requirements;

b) improved asset compatibility and reliability through the setting of customer requirements to follow the process set out in NR/L2/RSE/0005;

c) helps manufacturers to understand Network Rail's requirements and gain product acceptance.

NR/L2/SIG/19820/	Title	Issue	Issue Date
B01	Electronic Vital Signalling Timer	1	Sep 2019
C01	Electronic Treadle	2	Mar 2020
E01	Combined Alphanumeric Route Indicator	1	Jun 2018
E02	Dispatcher Indicator Unit	1	Dec 2018
E03	Colour Light Signals	1	Dec 2020
F01	Signalling Voltage Conditioner	1	Sep 2019
H01	Automated Route Setting System	1	Mar 2020
J01	Digital Video Recorders for Use at Level Crossings	1	Mar 2019
J02	Magnetic Lock and Automatic Closer	1	Sep 2019
K01	Specifying Environmental Requirements and Tests for Signalling Equipment	1	Dec 2020

NR/L2/SIG/30004 CAD Cell

CAD Cell Library Issue 2; Jun 10

Compliance Replaces 05/06/10 NR/L2/SIG

NR/L2/SIG/30004 Iss 1; Dec 07

This document, in support of Company standard NR/SP/SIG/11201, "Signalling design: production", defines the symbols, nomenclature and presentation for use on all CAD signalling circuit diagrams to ensure that the correct information is always conveyed without ambiguity. It specifies the characteristics of the cells and the process for requesting additions and changes to the library.

NR/L2/SIG/30009 Signalling Principles Handbook Issue 19; D	20 <b>Compliance</b> 06/03/21	<b>Replaces</b> NR/L2/SIG/30009 Iss 18; Dec 19
--	-------------------------------	---

This document mandates the application of the sections of the Signalling Principles Handbook which is intended to provide instruction and guidance to signalling designers, testers and operators on the application of signalling principles on Network Rail Infrastructure. (*Contains TI 175*)

NR/L2/SIG/30009/	Title	Issue	Issue Date
A060	Command and Control System; Control System and Interlocking Platforms; Common Principles	1	Dec 2020
A100	Command and Control System; Control System and Interlocking Platforms; Definitions	1	Dec 2020
A200	Command and Control System; Control System and Interlocking Platforms; Legacy Arrangements	1	Dec 2020
C320	Interface between Running Lines and Sidings or Depots	1	Sep 2018
C410	Application fo Tail Light Cameras	1	Mar 2010
D120	Identification of Primary and Slotted Signals	1	Dec 2007
D220	Signal Spacing	1	Dec 2009
D225	Former SR Two Thirds Rule	1	Dec 2008
D310	Control of Signals (Contains TI 175)	3	Jun 2017
D410	Trapping Protection	1	Sep 2009
E060	Command and Control System; Control System and Interlocking Platforms; Setting and Locking of Routes	1	Dec 2020
E063	Approach Locking, Route Cancellation and Route Releasing	2	Dec 2020
E120	Replacement Facilities	1	Dec 2008
E420	Overrun Detection and Management	3	Mar 2019
E421	Application of Overrun Management	2	Dec 2019
E430	Provision of Derailment Detectors	1	Dec 2007
E450	Overlap	2	Sep 2018
E610	Signalling Principles Handbook - Restoration of Trapping Protection	1	Sep 2009
E710	Provision of Flank Protection	1	Sep 2019
E810	Reasonable Opportunity Assessment for Signalling Alterations	3	Dec 2019
-140	Aspect and Indication Proving	1	Sep 2009
-210	Application of Banner Signals	2	Jun 2012
4060	Command and Control System; Control System and Interlocking Platforms; Train Protection and Automatic Warning Systems	1	Dec 2020
2060	Command and Control System; Control System and Interlocking Platforms; Interlocking of Points and Other Movable Infrastructure	1	Dec 2020
2110	Staff Protection Systems	1	Sep 2009
2115	Train Activated Warning Systems	1	Dec 2011
2210	National Deviations and Variations	2	Jun 2016
GKRT0039	Semaphore And Mechanical Signalling (Former Railway Group Standard GK/RT0039)	1	Sep 2014
GKRT0041	Track Circuit Block (Former Railway Group Standard GK/RT0041)	1	Sep 2014
GKRT0042	Absolute Block (Former Railway Group Standard GK/RT0042)	1	Sep 2014
GKRT0051	Single Line Control (Former Railway Group Standard GK/RT0051)	2	Sep 2014
GKRT0054	Radio Electronic Token Block (Former Railway Group Standard GK/RT0054)	2	Mar 2015
GKRT0060	Interlocking Principles (Former Railway Group Standard GK/RT0060)	3	Dec 2020
GKRT0061	Shunters Releases, Ground Frames, Switch Panels and Gate Boxes (Former Railway Group Standard GK/RT0061)	1	Sep 2014
GERT8071	Control Facilities for use during Lineside Signalling Failures	1	Mar 2015

#### NR/L2/SIG/30010 Tracklink 2/HSD2000 Platform Identification Beacon System (PIBS) For Selective Door Operation (SDO) Issue 1; Dec 09 Compliance 06/03/10 Replaces

The purpose of this standard is to define Network Rail's role in the operation of the Platform Identification Beacon System (PIBS) that works in conjunction with the "base SDO system" on Class 377 Electric Multiple Units, which, in turn, is based on Global Positioning System (GPS) technology.

NR/L2/SIG/30014	Signalling Works Testing Handbook Issue 17; Dec 20	Compliance	Replaces
		056/06/21	NR/L2/SIG/30014 Iss 16; Mar 20

This document mandates the application of the sections of the Signalling Works Testing Handbook.

It provides instruction and guidance to testers on the procedures and process controls so that new signalling installations, and alterations to existing installations, are independently tested in a manner that confirms:

Compliance with the project Concept Design and Engineering Details, and fitness for purpose before the signalling system is offered for entry into service.

The Signalling Works Testing Handbook has been created to collate together all the documents describing the procedures and process controls for signal works testing.

Module	Title	Issue	Issue Date
A100	Selection of Standards for Signalling Testing	01	Sep 2011
A110	Signalling Works Testing	05	Dec 2019
A210	Design and Testing Processes for Minor or Repetitive Alterations	03	Sep 2014
A310	Signalling Testing Processes for Modular S&C Schemes	01	Sep 2014
B110	Signalling Works Testing IRSE Licensing Requirements	02	Dec 2011
B210	Appointment of Signalling Works Testing Certificate of Competency Authorisers	02	Dec 2011
B310	Signalling Works Testing Training and Competence Modules	03	Jun 2012
B410	Signalling Works Testing Staff Competence Assessment	02	Jun 2012
B510	Project Specific Appointment of Signalling Testers In Charge	03	Sep 2014
C110	Testing Strategy	02	Jun 2012
C120	Test Plans	04	Dec 2019
C210	Acceptance of Testing Planning Documentation	03	Dec 2019
C310	Check Marking and Recording on Test Copies	04	Sep 2014
C410	Error Reporting	03	Jun 2012
C510	Handover for Signalling Works Testing	02	Dec 2019
D110	Signalling Works Test Specification and Certificate Requirements	06	Dec 2019
D115/DT1-01	Defined Inspection Check - Check for Correct Type	02	Dec 2020
D115/DT1-02	Defined Inspection Check - Check for No Damage	03	Dec 2020
D115/DT1-03	Defined Inspection Check - Check for Correct Position	02	Dec 2020
D115/DT1-04	Defined Inspection Check - Check for Correct Labelling	02	Dec 2020
D115/DT1-05	Defined Inspection Check - Check for Correct Installation	01	Dec 2020
D115/DT1-11	Defined Inspection Check - Check for Correct Commissioning Copies	01	Mar 2011
D115/DT2-01	Defined Technical Verification Test - Wire Count	03	Dec 2020
D115/DT2-11	Defined Technical Verification Test - SSI Plug Coupler Verification	01	Mar 2011
D115/DT2-15	Defined Technical Verification Test - Changeover Preparation Check	01	Jun 2012
D115/DT2-21	Defined Technical Verification Test - Recovery Identification Check	02	Jun 2012
D115/DT2-22	Defined Technical Verification Test - Wiring Recoveries	03	Sep 2014
D115/DT2-31	Defined Technical Verification Test - Fouling Point Identification and Clearance Point Measurement	01	Dec 2020
D115/DT3-01	Defined Function Test - Power Supply Tests	03	Dec 2020
D115/DT3-11	Defined Function Test - Relay Circuitry Set to Work Test	01	Mar 2011
D115/DT3-12	Defined Function Test - Circuit Function Test	04	Mar 2018
D115/DT3-13	Defined Function Test - Strap and Function Test	04	Mar 2018
D115/DT3-14	Defined Function Test - Test for Timers Adjusted and Sealed	01	Mar 2011
D115/DT3-21	Defined Function Test - SSI TFM Exercise Test	01	Mar 2011
D115/DT3-22	Defined Function Test - WTS Input / Output Module Exercise Test	01	Dec 2020
D115/DT3-51	Defined Function Test - Point Local Function Tests	03	Dec 2020
D115/DT3-52	Defined Function Test - Point Current and Motor Timer Cut-Off Tests	03	Dec 2020
D115/DT4-01	Defined Correspondence Test - Point Control, Detection and Correspondence Tests	03	Dec 2020
D115/DT5-01	Defined Changeover Technique - Testing Led Changeover	03	Mar 2018
D115/DT5-02	Defined Changeover Technique - Construction Led Changeover	03	Mar 2018
D120/HS5-50	Axle Counter Detection Point Handover Specification	01	Dec 2020
D120/HS6-01	Point End Inspection and Mechanical Set Up Handover Specification	01	Dec 2020
D120/TS3-01	Cable Signalling Works Test Specification	05	Dec 2020
D120/TS4-01	Equipment Housing Signalling Works Test Specification	03	Dec 2020
D120/TS5-01	DC Track Circuit Test Specification	03	Jun 2012
D120/TS5-05	Diode Track Circuit Signalling Works Test Specification	03	Sep 2014
D120/TS5-11	EBI Track 200 TI21 Track Circuit Signalling Works Test Specification	04	Dec 2019

Module	Title	Issue	Issue Date
D120/TS5-21	AC Double Rail Track Circuit Signalling Works Test Specification	03	Sep 2014
D120/TS5-22	AC Single Rail Track Circuit Signalling Works Test Specification	03	Sep 2014
D120/TS5-23	AC VT1 (SP) Track Circuit Signalling Works Test Specification	03	Sep 2014
D120/TS5-31	FS2600 Track Circuit Signalling Works Test Specification	03	Sep 2014
D120/TS5-41	HVI Track Circuit Signalling Works Test Specification	03	Sep 2014
D120/TS5-55	Thales AzLM Axle Counter Evaluator (ACE) Signalling Works Test Specification	01	Dec 2020
D120/TS5-62	Thales AzLM Axle Counter Data Link Test Specification	02	Dec 2020
D120/TS5-65	Frauscher RSR123 Wheel Sensor Signalling Works Test Specification	01	Sep 2014
D120/TS5-66	Frauscher FAdC Axle Counter Evaluator System Signalling Works Test Specification	02	Dec 2020
D120/TS5-81	GETS Treadle System Test Specification	01	Dec 2016
D120/TS5-85	Thales AzLM Axle Counter Detection Point Test Specification	01	Dec 2020
D120/TS5-91	Physical Dimensions Track Circuit Test Specification	05	Dec 2020
D120/TS5-95	Mechanical Treadle Signalling Works Test Specification	02	Sep 2014
D120/TS5-99	Generic Axle Counter Physical Dimensions Signalling Works Test Specification	02	Dec 2020
D120/TS6-01	Point End Inspection and Mechanical Set Up Handover Specification	01	Sep 2014
D120/TS6-11	Mechanically Operated Point End Signalling Works Test Specification	04	Dec 2020
D120/TS6-21	Point Machine Signalling Works Test Specification	03	Dec 2020
D120/TS6-31	Rail Clamp Point Lock (RCPL) Test Specification	05	Dec 2020
D120/TS6-35	In Bearer Clamp Lock (IBCL) Test Specification	04	Dec 2020
D120/TS6-61	HPSS Signalling Works Testing Specification	01	Mar 2018
D120/TS7-01	Filament or LED Type Signal Signalling Works Test Specification	03	Dec 2020
D120/TS7-11	Semaphore Signal Signalling Works Test Specification	03	Dec 2020
D120/TS7-51	Signage Signalling Works Test Specification	03	Dec 2020
D120/TS8-01	AWS Signalling Works Test Specification	06	Dec 2020
D120/TS8-11	TPWS (Standard Fitment) Signalling Works Test Specification	06	Dec 2020
D120/TS8-21	ATP Beacon / Loop (GWML) Test Specification	01	Dec 2012
D120/TS8-25	ATP Loop (Chilterns) Test Specification	01	Dec 2012
D120/TS8-31	TASS Balise Test Specification	01	Jun 2012
D120/TS9-01	Operator's Control / Indication Panel	02	Mar 2018
D120/TS10-01	Mechanical Signal Box Test Specification and Checklist	03	Dec 2016
D120/TS10-10	Block Systems Test Specification	01	Mar 2012
D120/TS11-01	Control Tables and Principles Testing Test Specification	02	Sep 2014
D120/TS12-01	SSI Central Interlocking Test Specification	01	Jun 2012
D120/TS12-02	SSI Data Link Test Specification	01	Jun 2012
D120/TS12-04	SSI Technician's Terminal Test Specification	01	Jun 2012
D120/TS12-05	SSI to VDU based SCS Integration Test Specification	01	Dec 2012
D120/TS12-06	Design Workstation Testing of SSI Data Signalling Works Test Specification	01	Dec 2020
D120/TS12-52	Signalling Fibre Optic Circuit Static End To End Signalling Works Test Specification	01	Dec 2020
D120/TS13-01	Train Describer (TD) Test Specification	01	Dec 2012
D120/TS13-11	Reed FDM System Test Specification           TDM Remote Control System Test Specification	01	Jun 2012
D120/TS13-21		01	Dec 2012
D120/TS13-51 D120/TS13-61	Panel Multiplexer (PMUX) System Test Specification CCTV System Test Specification	01	Dec 2012
			Jun 2012
D120/TS13-71 D120/TS13-81	Hot Axle Box Detector (HABD) System Test Specification           Frauscher Axle Counter R2 Diagnostics System Signalling Works Test Specification	01	Dec 2012 Dec 2020
D120/TS14-01 D120/TS14-02	Automatic Half Barrier Crossing (AHBC) Test Specification           Automatic Barrier Crossing Locally Monitored (ABCL) Test Specification	02	Sep 2010 Sep 2010
D120/TS14-02 D120/TS14-03	Automatic Den Crossing Locally Monitored (AOCL) Test Specification	02	Sep 2010
D120/TS14-03	Miniature Stop Light Crossing (MSL) Test Specification	02	Sep 2010
D120/TS14-04 D120/TS14-05	Miniature Stop Light Crossing (MSL) lest Specification Manually Controlled Barriers (MCB) Test Specification	02	Sep 2010 Sep 2010
		02	
D120/TS14-21 D120/TS14-42	Test a Manually Controlled Barrier Crossing (MCB-OD) [4 Barrier]         Vamos OMSL Signalling Works Testing Specification	02	Dec 2016 Dec 2019
D120/TS14-42 D120/TS14-81	Test an Obstacle Detector RADAR	03	Dec 2019
D120/TS14-81	Test an Obstacle Detector LIDAR	03	Dec 2019
D120/TS14-82	Level Crossing Appello Sounders	04	Mar 2018
D120/TS14-83	Staff Protection Device / System	01	Dec 2011
D120/TS15-01 D120/TS15-10	Operator's Control Unit	01	Dec 2011
D120/TS15-10 D120/TS16-01	Scheme Plan Verification Test Specification	01	Dec 2011 Dec 2012
D120/TS10-01	Integration Testing - Relay Through Circuit Test Specification	01	Mar 2018
D120/TS17-01	Integration Testing - SSI Module Test Specification	02	Dec 2012
D120/TS17-02	Integration Testing - WTS Module Test Specification	01	Dec 2012
2120/1017-01		01	Dec 2020

Module	Title	Issue	Issue Date
D120/TS17-61	Integration Testing – Supplementary Tests Test Specification	01	Dec 2012
D120/TS19-01	Disconnection and Recovery of Redundant Trackside Equipment Test Specification	01	Dec 2019
E110	Signalling Works Testing Glossary	02	Jun 2012
F110	The Verification and Validation of Relay Based Interlockings	02	Sep 2014
F120	The Verification and Validation of Western Region E10,000 Relay Interlockings	01	Sep 2014
F210	The Verification and Validation of Electronic Interlockings	01	Sep 2014
G110	Signalling Non-Conceptual Works and Emergency Testing	01	Sep 2011
G130/A&R01	Temporary Alteration to Point Detection	01	Sep 2011
G130/A&R02	Temporary Alteration to Track Circuit Bonding	01	Sep 2011
G130/A&R03	Temporary Single Railing of 50Hz AC Double Rail Track Circuits	01	Sep 2011
G130/A&R04	Temporary Alteration to Signal Proving	01	Sep 2011
G130/A&R05	Temporary Alteration to Ground Frame Proving	01	Sep 2011
G130/AP51	Install a TPWS Filter Module	01	Sep 2011
G130/EL51	Install a Track Circuit Relay Counter	01	Sep 2011
G130/EL52	Install a Varistor Surge Protector	01	Sep 2011
G130/EL53	Convert PIN Code 202 (Style QS1) Relay and Plugboard to PIN Code 201 (Style QS2) Relay and Plugboard	01	Jun 2012
G130/SG51	Fitment of LED DCIs	01	Sep 2011
G130/SG52	Fitment of LED MSLs	01	Sep 2011
G130/SG53	Fitment of LED Level Crossing Road Traffic Lights	01	Sep 2011
G130/SS51	Install a New or Replacement SSI LDT Filter	01	Sep 2011

NR/L2/SIG/30015 Specification for Station, Footpath, Bridleway, and User	<b>Compliance</b>	<b>Replaces</b>	
Worked Level Crossings Issue 1; Mar 10	05/06/10	New at Issue 75	

This specification provides the preferred layouts for renewal of crossings as defined in the Scope, and is applicable to new crossings or those assets that are to be renewed during maintenance works. The standard guides the installer/maintainer on how to position equipment based on regulation and the latest human factors research.

NR/L2/SIG/30017	Requirements for Level Crossings Issue 2; Sep 11	Compliance 03/09/11	<b>Replaces</b> NR/L2/SIG/30017 lss 1; Sep 09

This document mandates the requirements for the design, construction, inspection, maintenance, operation and decommissioning of level crossings.

NR/L2/SIG/30017/	Module	Issue	Issue Date
Module D	Telephone Systems at Level Crossings	1	Sep 09
Module F	Track and Electrification Systems at Level Crossings	1	Sep 09
Module G	Level Crossing Geometry and Surfaces	1	Sep 09
Module H	Lighting and CCTV Systems at Level Crossings	1	Sep 09
Module J	Construction, Testing and Commissioning of Level Crossings	1	Sep 09
Module K	Operation, Maintenance and Inspection of Level Crossings	1	Sep 09
Module L	Change of Legal Status and Decommissioning of Level Crossings Following Closure	1	Sep 09

NR/L2/SIG/30019	Process for Closing or Downgrading Public Level Crossings	Compliance	Replaces
	Issue 1; Sep 10	04/09/10	New at Issue 77

The purpose of yjis standard is to define the process for public level crossing closure or downgrade through provision of all relevant information and formal consultation of interested parties. This will enable the provision of an accurate remit for the renewal, closure or reclassification of public level crossings.

NR/L2/SIG/30021	Alterations to Authorised Line Speeds Issue 2; Sep 11	Compliance	Replaces
		03/03/11	NR/L2/SIG/30021 lss 1; Aug 08

The purpose of this standard is to set out the process requirements prior to making alterations to Authorised Line Speeds. The aim is to provide a consistent means of managing such changes so that the risk to passengers, the workforce and public is reduced so far as is reasonably practicable. It also defines the documentation to be produced and retained of the considerations made and decisions taken in the process.

NR/L2/SIG/30027	Product Specification - Plug Couplers for Connection of	Compliance	Replaces
	Cables to Lineside Signalling Equipment Issue 2; Dec 10	04/12/10	NR/L2/SIG/30027 Iss 1; Sep 09

This specification has been created to identify a standardised family of accepted plug coupler products that can be selected for use on future signalling schemes.

4.20 SIGNAL E	ENGINEERING		SIG Level 2
NR/L2/SIG/30035	Signalling and Level Crossing Scheme Approval Process Issue 4; Sep 19	<b>Compliance</b> 07/12/19	<b>Replaces</b> NR/L2/SIG/30035 Iss 3; Jun 12 NR/L2/SIG/30003 Iss 1; Jun 11
•	e delivers signalling and level crossing schemes that are consistent i ion of this business process gives a level of assurance that the signa purpose.	•	
NR/L2/SIG/30036	Intelligent Infrastructure Management - Data Logging Specification Issue 1; Jun 09	Compliance	<b>Replaces</b> RT/E/P/11305 lss 1; Feb 03 RT/E/S/11304 lss 1; Feb 03

This standard for data logging, which replaces both NR/SP/SIG/11304 and NR/SP/SIG/11305, addresses existing Non-Compliances pending standards change, and includes the required interface for the Network Rail Data Management System

NR/L2/SIG/30038	Supplementary Audible Warning Devices (AWDs) at Footpath	Compliance	Replaces
	and Bridleway Level Crossings Protected by a Whistle Board	03/09/16	New at Issue 100
	Issue 1; Jun 16		

This document defines the application constraints and describes the operating characteristics for a Supplementary Audible Warning Device (AWD) for use at footpath and bridleway level crossings protected by a whistle board. It enables the identification of sites suitable for the installation of a supplementary AWD where it can provide a safety benefit.

NR/L2/SIG/30050	Signalling Power Circuit Principles Issue 1; Dec 08	Compliance	Replaces
		06/06/09	New at Issue 70

This standard states the requirements on designers, suppliers, installers and testers of functional signalling power supply circuits and equipment. Additionally it identifies the need for the designer of the functional circuits to agree load requirements and protection arrangements with the designer of the distribution system.

NR/L2/SIG/30060	Product Specification for AzLM Axle Counter Cable	Compliance	Replaces
	Issue 3; Mar 12	02/06/12	NR/L2/SIG/30060 Iss 2; Sep 11

The aim of this standard is to clearly define to cable manufacturers the construction and performance requirements for AzLM Axle Counter cable. Manufacturers should therefore submit evidence intended to demonstrate compliance with this standard when seeking Network Rail Product Acceptance. It also provides background information to Signalling Designers, Signalling Installers and Signalling Maintainers.

NR/L2/SIG/30070	Signalling of Modular Switch and Crossing Renewals	Compliance	Replaces
	Issue 1; Jun 09	06/06/09	New at Issue 72

This standard details the signalling processes to be followed when planning and implementing a switch and crossing renewal using the prefabricated, modular techniques.

NR/L2/SIG/30080         Axle Counter System – Operational and safety principles         Compliance         Replaces           Issue 1; Sep 09         05/12/09         NR/SP/SIG/10
---

This standard details the operational rules and safety principles for axle counter systems including the methods of reset following failure, provisions for engineering work and for trains which may fail to count correctly. The standard includes details of the core functionality to enable signallers to fulfil their responsibilities and identifies the core procedural steps to be enforced by the systems.

NR/L2/SIG/30081	Axle Counter System Design Principles & Generic	Compliance	Replaces
	Application Rules Issue 1; Sep 09	05/12/09	See below

**Replaces**: NR/SP/SIG/10129 Iss 2; Apr 06, NR/GN/SIG11900 Iss 1; Apr 06, NR/GN/SIG11901 Iss 1; Apr 06 This standard details Network Rail's generic application rules for axle counter systems and the fundamental design principles to be adopted. This standard relates to the physical attributes that the system should have and technical application of various systems.

This Level 2 standard introduces Modular Signalling and mandates use of module NR/L2/SIG/30097/001 Modular Signalling Handbook when developing and implementing a Modular Signalling Scheme.

L2/SIG/30097/	Title	Issue	Issue Date
АррА	Appendix A: System Architecture	3	Apr 2014
АррВ	Appendices B and B1: System Components	3	Apr 2014
АррС	Appendix C: System Functionality	3	Apr 2014
AppD	Appendix D: Non-functional Requirements	3	Apr 2014
AppD1	Appendix D1: Ergonomic Requirements	2	Jun 2012
AppE	Appendix E: Maintenance	3	Apr 2014
AppF	Appendix F: Statement of Application & Compliance	2	Apr 2014
AppG	Appendix G: Governance and Procurement	2	Jun 2012
АррН	Appendix H: GRIP Stages 1 and 3 - Feasibility Assessment and Requirements Analysis	3	Apr 2014
AppH1	Appendix H1: Implementation and Commissioning Planning	3	Apr 2014

L2/SIG/30097/	Title	Issue	Issue Date
AppH2	Appendix H2: Implementation and Commissioning Outline Designs	3	Apr 2014
АррН3	Appendix H3: Scheme Design Guidance	3	Apr 2014
AppH4	Appendix H4: Signal Overrun Risk Assessment	3	Apr 2014
AppH5	Appendix H5: Equipment and Drawing Identification	2	Jun 2012
Appl	Appendix I: GRIP Stage 4 - Preliminary Scheme Design	3	Apr 2014
AppJ	Appendix J: GRIP Stage 5 - Signalling Detailed Design	3	Apr 2014
АррК	Appendix K: Verification and Validation (Testing)	2	Jun 2012
AppL	Appendix L: GRIP Stage 6 - Installation and Commissioning	2	Jun 2012
АррМ	Appendix M: Hand Back to Operations & Maintenance (GRIP Stage 7 & 8)	2	Jun 2012
AppN	Appendix N: Non-signalling Designs	2	Jun 2012
АррО	Appendix O: Assurance	2	Jun 2012

Replaces NR/L3/SIG/SG0190 Iss 2; Sep 11

The purpose of this Handbook is to consolidate processes and requirements relating to the maintenance and overhaul of mechanical signalling equipment into one place. These processes and requirements are currently contained in various standards and some requirements have yet to published in an appropriate document.

Compliance

01/12/12

Includes Excel Content

Module	Title	Issue	Issue Date
005	Mechanical Locking: Process & Management	1	Jun 2012
010	Mechanical Locking: Lever Frame Overhaul – 10 Yearly Periodic Activity	1	Jun 2012
011	Mechanical Locking: Electrical Locking Equipment Overhaul - 7 Yearly Activity	1	Jun 2012
091	Mechanical Locking: Replace an Annette's Key	1	Jun 2012
092	Mechanical Locking: Replace an Annette's Lock	1	Jun 2012
093	Mechanical Locking: Replace a Token Keys	1	Jun 2012
094	Mechanical Locking: Replace a Token Lock	1	Jun 2012

NR/L2/SIG/31000	Provision of Off-Grid Power Supply for Signalling and Level	Compliance	Replaces
	Crossings Issue 1; Dec 20	06/03/21	New at Issue 118

This standard describes the off-grid power supply system design process and requirements providing a standard level of functionality across Network Rail for level crossings and other remote rail infrastructure locations.

NR/L2/SIG/50010 Methodology for the Demonstration of Electrical Compatibility with Train Detection System in use on Non- Electrified Lines Issue 2; Aug 08	<b>Compliance</b> 26/08/08	<b>Replaces</b> NR/L2/SIG/50010 Iss 1; Dec 07
--	----------------------------	---

The methodologies provided in these documents apply to rolling stock manufacturers and infrastructure maintenance project managers, who are providing the EMC safety case with respective parts of Network Rail controlled infrastructure as part of the acceptance process.

NR/L2/SIG/50019	Control of the Issue of S & T Keys from Unipart Rail	Compliance	Replaces
	Issue 4; Mar 12	03/03/12	NR/L2/SIG/50019 lss 3; Sep 10

To explain the agreed process between Network Rail and Unipart Rail for control of S&T key issue. To control the issue of S&T keys allowing access to operational signalling and telecoms equipment so that only competent people can access sites and minimise risk to the operational railway.

NR/L2/SIG/50030	Management of ERTMS National Identities Issue 1; Mar 20	Compliance 06/06/20	Replaces New at Issue 115
		00/00/20	

Interoperable European Rail Traffic Management System (ERTMS) equipment is primarily used for ERTMS applications, however, it can also be used for other national applications utilising Packet 44. All systems using the equipment need to be able to identify the equipment uniquely.

NR/L2/SIGELP/27408	Product Specification for Signalling Power Distribution	Compliance	Replaces
	Cables Issue 3; Mar 17	03/06/17	NR/L2/ELP/27408 Iss 2; Jun 15

This specification defines cable construction and performance requirements for signalling power distribution cables to be used in railway signalling systems.

NR/L2/SIGELP/27409	Product Specification for Functional Supply Points (FSP)	Compliance	<b>Replaces</b>
	Issue 2; Jun 15	06/06/15	NR/L2/ELP/27409 lss 1; Dec 11

This specification details the product manufacturers requirements for Class I and Class II functional supply point (FSP) switchgear assemblies and FSP assemblies for use within railway infrastructure signalling power distribution systems.

IR/L2/SIGELP/27410	Specification for Class II Based Signalling Power Distribution	<b>Compliance</b>	<b>Replaces</b>
	Systems Issue 2; Jun 15	06/06/15	NR/L2/ELP/27410 Iss 1; Dec 11

This document specifies the requirements for the design, installation and testing of Class II based signalling power distribution systems on Network rail managed infrastructure. This specification also includes requirements for introducing Class II equipment into legacy signalling power distribution systems to provide fault protection.

NR/L2/SIGELP/27416	Alterations to Signalling Power Systems Issue 1; Mar 17	Compliance	Replaces
		02/06/17	Now of Joour 00

This standard defines the functional and electrical requirements to be applied when undertaking alterations to existing Signalling Power Systems (SPSs).

NR/L2/SIGELP/27417	Signalling Power Distribution Diagrams Issue 1; Dec 15	Compliance	Replaces
		05/03/16	New at Issue 98

This standard sets out the detailed requirements for the provision, management and maintenance of signalling power supply network drawings and associated documentation, to enable safe isolations for any purpose, including:

- Stage work;
- Entry into service;
- Operational planning;
- Maintenance;

ľ

- Fault finding;
   Signalling passage ion planning
- Signalling possession planning;Emergency shutdown works;
- Recoveries.

NR/L2/SIGELP/27417	Title	Issue	Issue Date	Price
MOD A	Requirements for Technical Content of Each Type of Schematic	1	Dec 2015	D
MOD B	Guidance on Arrangement and Presentation of Drawings	1	Dec 2015	В
MOD C	CAD Cell Symbol Library – EP Low Voltage Operational Equipment	1	Dec 2015	С

#### NR/L2/SIGELP/27418 Design, Installation and Testing of Earthing in Signalling Power Systems Issue 1; Sep 15 Compliance 05/09/15 Replaces

This specification details the design, installation, construction, testing and commissioning requirements for safety earthing systems to limit touch voltage potentials on exposed conductive parts forming part of signalling power systems, to meet the requirements of BS EN 50122-1.

NR/L2/SIGELP/27418	Title	Issue	Issue Date
MOD A	Earth Electrode Installation Process	1	Sep 2015
MOD B	Earth Mat Installation Process	1	Sep 2015
MOD C	Template Earthing Construction Drawings	1	Sep 2015
MOD D	Earthing Testing Methods	1	Sep 2015
MOD E	RDU Scanner Selection	1	Sep 2015

NR/L2/SIGELP/27419	Product Specification for Distribution Interface Transformer	Compliance	Replaces
	Assemblies (DITA) for Signalling Power Distribution Systems	06/06/15	New at Issue 96
	Issue 1: Jun 15		

This specification defines the requirements for the design, installation, integration and testing of distribution interface transformer assemblies (DITA) into Network Rail managed infrastructure.

NR/L2/SIGELP/27421	Product Specification - Flexible Conduits for Class II Based	Compliance	Replaces
	Signalling Power Distribution Systems Issue 1; Jun 15	06/06/15	New at Issue 96

This specification defines the requirements for flexible insulating conduits to be used in Class II based signalling power distribution systems.

NR/L2/SIGELP/27422	Product Specification - Cable Glands for use in Class II Based	Compliance	Replaces
	Signalling Power Distribution Systems Issue 1; Jun 15	06/06/15	New at Issue 96

This specification defines the requirements for glands suitable for flexible insulating conduits to be used in Class II based signalling power distribution systems.

NR/L2/SIGELP/27423	Product Specification for Connectors and Joints for	Compliance	Replaces
	Signalling Power Cables Issue 1; Sep 15	05/09/15	New at Issue 97

This specification details the performance, construction and test requirements for connectors and joints suitable for connecting armoured and unarmoured power cables, used in signalling power distribution systems.

NR/L2/SIGELP/27501	Temporary Insulating Covers for Network Rail Signalling	Compliance	Replaces
	Location Cases Issue 1; Dec 16	04/03/17	New at Issue 102

The standard defines the requirements for an electrically insulating temporary insulating cover for Network Rail signalling location cases which will assist in promoting electrical safety to align with the Electricity at Work Regulations 1989, specifically by preventing persons touching the external metalwork of a location case which may have an unsafe touch potential under certain circumstances.

NR/L2/SIGELP/27725	Insulation Monitoring and Fault Location Systems for Use on	Compliance	Replaces
	Signalling Power Systems Issue 1; Mar 17	03/06/17	New at Issue 103

This standard defines Network Rail's requirements for Insulation Monitoring Devices/Systems (IMDs) and Insulation Fault Location Systems (IFLSs).

NR/L2/SIGELP/30007	Product Specification for Power Transformers for Signalling	Compliance	Replaces
	Systems Issue 3; Jun 15	31/12/15	NR/L2/SIG/30007 Iss 2; Dec 11

This specification defines the requirements for signalling functional supply point (FSP) isolating transformers and any intermediate transformers used to power signalling loads. The primary function of this specification is to clearly define to manufacturers the minimum performance requirements that need to be achieved for product acceptance to be considered. The secondary function of this specification is to provide background information to Electrical power designers, Signalling designers, Signalling installers and Signalling maintainers.

NR/L2/SIGELP/50000	Safe Working and Maintenance on or near Signalling Power	Compliance	Replaces
	Distribution Equipment above 175 Volts Issue 3; Mar 17	03/06/17	See below

Replaces: NR/GN/ELP/27318 Iss 1; Apr 07, NR/L2/SIGELP/50000 Iss 2; Dec 16

This standard describes the minimum requirements for working on or near signalling power distribution equipment above 175 Volts on Network Rail managed Infrastructure, which includes:

- Safe working practices.
- Maintenance and testing requirements.
- Active fault and defect management.

This standard describes the means of compliance with the requirements of the Electricity at Work Regulations 1989 when working on or near signalling power supplies. This has been written in accordance with HSE publication HSG85 – Electricity at Work Safe Working Practices (3rd Edition).

NR/L2/SIGELP/50000	Title	Issue	Issue Date
MOD A	Inspection and Maintenance Periodicities (including risk based maintenance criteria) for Signalling Power Distribution Equipment above 175 Volts	1	Dec 2016

	Level 3		
NR/L3/SIG/10046	SINCS (Signalling) For Network Rail Fault Management Issue 1; Mar 11	Compliance 29/05/11	<b>Replaces</b> NR/GN/SIG/18301 lss 2; Aug 08 NR/L3/SIG/SG0165 lss 2; Aug 07

To provide a consistent method of data entry to SINCS. Records should be

Accurate

AuditableCross referenced to other documentation.

Complete and that it addresses both immediate and underlying deficiencies.

This supports Railway Group Standard GE/RT8106 - Management of Safety Related Control, Command and Signalling (CCS) System Failures

This Handbook covers personal safety issues and the essential features of S&T equipment. The handbook also includes information not covered by the Rule Book which is necessary for any S&T staff involved in lineside or technical work.

NR/L3/SIG/10661	Signalling Maintenance Task Intervals Issue 20; Dec 20	Compliance	Replaces
		05/06/04	ND/1 2/010/10001 los 10, Mar 20

The purpose of this document is to set the safety and performance intervals applicable for carrying out signalling maintenance tasks and tests. The intervals shown are intended to maintain the designed safety and reliability by detecting and correcting deficiencies to signalling infrastructure before there is deterioration or failure.

NR/L3/SIG/10663	Signal Maintenance Specifications Issue 12; Dec 20	Compliance	Replaces
		05/06/21	NR/L3/SIG/10663 lss 11; Mar 20

This document contains the index to the Signal Maintenance Specifications (NR/SMS) for signalling equipment on Network Rail Managed Infrastructure (NRMI).

NR/SMS/Part	Title	Issue	Issue Date
A	General	13	Dec 2020
В	Tests	15	Dec 2020
С	Tasks	17	Dec 2020

NR/SMS/Part	Title	Issue	Issue Date
D	Annual Level Crossing Tests	13	Dec 2020
E	Assets not Owned by Signalling	10	Dec 2020
L	Local Instructions	8	Dec 2020
R	Maintenance Record Cards	12	Dec 2020
Т	Telecom Assets	7	Mar 2020
Z	Reference Values	14	Dec 2020
Appendix	Appendices	9	Dec 2020

NR/L3/SIG/10665	Reliability Centred Maintenance of Signalling Equipment	Compliance	Replaces
	Issue 19; Dec 20	05/06/21	NR/L3/SIG/10665 Iss 18; Mar 20

This document contains the prerequisites, allowing Reliability-Centred Maintenance to be implemented on signalling equipment as an alternative to the default maintenance regime.

NR/L3/SIG/11231	Signalling Maintenance Testing Handbook Issue 15; Dec 20	Compliance	Replaces
		05/06/21	NR/L3/SIG/11231 Iss 14; Mar 20

The SMTH provides a maintenance testing regime for the replacement or installation of signalling equipment that does not affect the application logic of the system, or the controls of the system that have previously been tested to signal works testing specifications

Section	Title	Issue	Date
Part 01	Reference Documents & Definitions	6	Mar 2020
Part 02	SMT Process	9	Dec 2020
Part 03	Defined Checks & Tests	9	Dec 2020
Part 04	Test Plans	14	Dec 2020
Part M04	Missing Test Plans	11	Dec 2020
Part 05	Failure Investigation	15	Dec 2020
Part 06	Telecom Test Plans	5	Mar 2020
Part 07	Pre Planned Testing	8	Dec 2020

NR/L3/SIG/11303	Signalling Installation Issue 8; Mar 19	Compliance	Replaces
		01/06/19	NR/L3/SIG/113

NR/L3/SIG/11303 Iss 7; Dec 16

This standard requires that any installation of signalling equipment on Network Rail Managed Infrastructure provides:

An operationally safe installation of new or altered systems and equipment, with safe interfaces between systems;

- That safe methods of work are adopted, with safe interfaces between all parties involved or affected;
- A correct and consistent interpretation of design detail; •

A neat and tidy appearance;

Compliance with the client's specified requirements, so that the installation is dependable, fit for purpose and free from defect;

- Adequate testability, and
- Safe and easy maintenance.

Reference	Title	Issue	Issue Date
1B05	Safety: Introduction	2	Sep 2010
1D05	Electrical Wiring: Installation Diagrams and Symbols	2	Sep 2010
1D10	Electrical Wiring: Wires and Cables	2	Sep 2010
1D15	Electrical Wiring: Wiring Up and Termination	2	Sep 2010
1D20	Electrical Wiring: Alterations to an existing installation	2	Sep 2010
1D25	Electrical Wiring: Stagework Techniques	2	Sep 2010
1H05	Tools and Techniques: Wire Connections and Crimping	2	Sep 2010
1H10	Tools and Techniques: Stripping Wires and Cables	2	Sep 2010
1H15	Tools and Techniques: Soldering	2	Sep 2010
1H20	Tools and Techniques: Wire Wrapping	2	Sep 2010
1H25	Tools and Techniques: Torque Wrenches	2	Sep 2010
1M01	Labelling: Safety Signs	2	Sep 2010
1M05	Labelling: Wires and Cables	2	Sep 2010
1M10	Labelling: Internal Equipment	2	Sep 2010
1M20	Labelling Balises for TASS	2	Sep 2010
1Q05	Fixings: Nuts, Bolts, Screws, Washers, etc.	2	Sep 2010
1U10	Pre-commissioning Work: Setting up and Quality Checks	2	Sep 2010
1X05	General Advice: Good Housekeeping Practice	2	Sep 2010
1X10	General Advice: Common Pitfalls	2	Sep 2010
2A10	Cabling: Jointing and Termination	2	Sep 2010
2C05	Relays: Basic Principles	3	Mar 2011
2C10	Relays: Plugboard Configuration	2	Sep 2010
2E05	Equipment Rooms: Equipment and Wiring Practice	2	Sep 2010
2F05	Signal Boxes and Ground Frames: Electrical Equipment	2	Sep 2010

Reference	Title	Issue	Issue Date
2F10	Signal Boxes: Lever Locks and Contacts	2	Sep 2010
2G05	Locations: Construction	5	Dec 2016
2G10	Locations: Fitting Out	2	Sep 2010
2J01	Power and Earthing: Electrical Safety	2	Sep 2010
2J05	Power and Earthing: Power Supplies	2	Sep 2010
2K05	Batteries: Primary Cells	2	Sep 2010
2K10	Batteries: Secondary Cells	2	Sep 2010
2M05	Signals: General	2	Sep 2010
2M10	Signals: Signals Not in Use	3	Dec 2016
2M15	Signals: Signs and Boards	2	Sep 2010
2P01	Track Circuits: Definitions	2	Sep 2010
2P05	Track Circuits: General	2	Sep 2010
2P10	Track Circuits: Rail Terminations	2	Sep 2010
2P15	Track Circuits: Bonding	2	Sep 2010
2P20	Track Circuits: DC	2	Sep 2010
2P25	Track Circuits: DC High Sensitivity	2	Sep 2010
2P30	Track Circuits: Jointless Track Circuits	2	Sep 2010
2P35	Track Circuits: Aster 'U' and SF15 Types	2	Sep 2010
2P40	Track Circuits: EBI Track 200 TI21 Types	2	Sep 2010
2P45	Track Circuits: Reed (Jointed) Type	2	Sep 2010
2P60	Track Circuits: Westinghouse Quick Release Type	2	Sep 2010
2Q05	Train Detection: Treadles: Silec Type	2	Sep 2010
2S05	Points: General	2	Sep 2010
2S10	Points: Electric Point Machines	2	Sep 2010
2S20	Points: Detection	2	Sep 2010
2S25	Points: Train Operated Point Systems	1	Mar 2011
2U05	Train Warning and Protection Systems: Automatic Warning System (AWS)	3	Dec 2010
2U15	Train Warning and Protection Systems: Train Stops	2	Sep 2010
2W05	Electronic Equipment: General	2	Sep 2010
2W10	Electronic Equipment: SSI and IECC Systems	3	Sep 2010
2X05	Level Crossings: Road Traffic Signals	2	Sep 2010
2X10	Level Crossings: Lifting Barrier Machines (BR 843 Mks 1 & 2)	2	Sep 2010
2X15	Level Crossings: CCTV	2	Sep 2010
2X20	Installation of M82-FGBM and M82-GBM Magnetic Lock and Adapt-A-Gate Closer for Wicket Gates	1	Mar 2019
2X25	Pre-installation Survey (Protection Caging)	1*	Mar 2019
2X30	Installation of Newgate Level Crossing Barrier Protection Caging	1	Mar 2019
2Y05	Balises: TASS Balise	2	Sep 2010

\* Available in Excel format only.

NR/L3/SIG/11761	Handbook for EBI Track 200 Audio Frequency Track Circuit	Compliance	Replaces
	Issue 5; Dec 17	03/03/18	NR/L3/SIG/11761 lss 4; Dec 15

This Level 3 standard mandates the application of the sections of EBI Track 200 Handbook which is intended to provide instruction and guidance to signalling designers, installers, maintainers and trainers on the application of EBI Track 200 on Network Rail Infrastructure in order to achieve the requirements of NR/SP/SIG/11752.

Module	Title	Issue.	Issue Date
L0_A010	Network Rail EBI Track 200 Application Manual	3	Dec 17
L1_B010	EBI Track 200 TI21 Audio Frequency Track Circuit - Technical Manual	5	Jan 15
L1_B020	EBI Track 200 TI21 Audio Frequency Track Circuit - Single Rail Application	4	Mar 14
L2_C010	EBI Track 200/300/400 Application Note : Points and Crossings	8	Dec 14
L2_C020	EBI Track 200/300/400 Track Circuits Guidance Notes for Traction Bonding	4	Jun 15
L3-D010	EBI Track 200, 300 & 400 Track Circuits - Operation with Concrete Slab Track with Steel reinforcing or Iron Lined Tunnels	1	Sep 08
L3-D020	Summary of Fusing and Surge Arrestor Arrangements	5	Aug 12
L3-D040	ETX00 Check Rail Design Note with Application Rules for Tuned Zone Lengths	2	21-Sep-15*
L3-D060	ET200 Traction Bonding Impact on Parallel TC's Hazard Review and Rules	2	21-Sep-15*
Tools			
L3-D110	TI21 Test Meter (TTM) Operating Instructions	4	Oct 03
L3-D140	ET200 / TI21 Audio Frequency Track Circuit - Tuning Unit, End Termination Unit and Surge Protected End Termination Unit Test Rig	2	Sep 13
L3-D150	TI21 Sleeper Insulation Tester (SIT) Operating Instructions	2	Oct 02

Module	Title	Issue.	Issue Date
Condition Mor	itoring		
L3_D210	EBI Track 200 - Track Circuit Condition Monitoring (Guide to using the CM interface)	1	Mar 10
L3_D220	PC Application User's Manual : Customer Version	2	Nov 11
Reliability			
L3_D310	EBI Track 200 TI21 Use of Compensating Capacitors	1	Oct 12
L3_D320	Modifications to EBI Track 200 TI21 Tuning Unit and ETU T1/T2 Connections and Trackside Wiring Recommendations	3	Jan 12
E010	Reliability Centred Maintenance of Signalling Equipment (ROSE) – NR/ROSE/Test/253 EBITRACK 200 TI21	1	Sep 11
F010	EBI Track 200 Lesson Plans for Single Rail and Double Rail Applications	1	-
G010	EBI Track 200 Audio Frequency Track Circuit	16 or later	-
G020	EBI Track 200 TI21 Track Circuit Cases	1	Oct 09
G030	Application of "Gain of 9 restriction" to TI21 track circuits on LT&S Resignalling Project containing not more than one impedance bond where a buried earth wire is provided for earth bonding.	1	Dec 11

\* Published in standards and controls framework 2-Dec-17

NR/L3/SIG/11767	Handbook for EBI Track 400 Audio Frequency Track Circuit	Compliance	Replaces
	Issue 1; Mar 18	02/06/18	New at Issue 107

This document mandates the application of the sections of the EBI Track 400 Handbook which is intended to provide instruction and guidance to signalling designers, installers, maintainers and trainers on the application of EBI Track 400 on Network Rail Infrastructure in order to achieve the requirements of NR/L2/SIG/11752.

NR/L3/SIG/11767/	Title	Issue.	Issue Date
A010	Network Rail EBI Track 400 Application Manual	Issue 1	Mar 2018
B010	EBI Track 400 Coded Track Circuit - Technical Manual for Open Line Applications	Issue 1	Oct 2014
B020	EBI Track 400 Coded Track Circuit - Technical Manual Supplement for Station Areas	Issue 1	Oct 2014
B030	EBI Track 400 Audio Frequency Track Circuit - Addendum to the Open Line Manual - Single Rail Application	Issue 1	Nov 2014
C010	EBI Track 400/300/400 Application Note : Points and Crossings	Issue 1	Dec 2014
C020	EBI Track 400/300/400 Track Circuits Guidance Notes for Traction Bonding	Issue 1	Jun 2015
C030	EBI Track 400 Infrastructure Compatibility - Review of the Compatibility of EBI Track 400 with Network Rail Infrastructure	Issue 1	Feb 14
D010	EBI Track 200, 300 & 400 Track Circuits - Operation with Concrete Slab Track with Steel reinforcing or Iron Lined Tunnels	Issue 1	Aug 2008
D020	EBI Track200 - Summary of Fusing and Surge Arrestor Arrangements	Issue 1	Aug 2012
D030	EBI Track 400 - Earth Leakage Testing of 48VDC Supplies	Issue 1	Oct 2014
D040	ETX00 Check Rail Design Note with Application Rules for Tuned Zone lengths	Issue 1	Sep 2015
D060	ET200 Traction Bonding Impact on Parallel TC's Hazard Review and Rules	Issue 1	Feb 2017
D110	TI21 Test Meter (TTM) Operating Instructions	Issue 1	Oct 2003
D120	TI21 Test Meter (MTM) Operating Instructions	Issue 1	Oct 2003
D130	Bombardier MTM & TTM Additional Operating Instructions	Issue 1	Mar 2018
D140	ET200 / TI21 Audio Frequency Track Circuit - Tuning Unit, End Termination Unit and Surge Protected End Termination Unit Test Rig	Issue 1	Sep 2013
D210	EBI Track 400 - Track Circuit Condition Monitoring (Guide to using the CM interface)	Issue 1	Mar 2010
D220	PC Application User's Manual : Customer Version	Issue 1	Nov 2011

NR/L3/SIG/19102	Advanced SSI Go/No-Go Tester Specification Issue 1; Aug 08	Compliance	Replaces
		01/12/08	New at Issue 69

This document is the Network Rail Specification for a second-generation SSI (Solid State Interlocking) Go/No-Go Tester.

NR/L3/SIG/19272	Signalling Equipment Workshop Engineering Notice	Compliance	Replaces
	(SIGWEN021) Signalling Relays Issue 5; Jun 11	04/06/11	NR/L3/SIG/19272 lss 4; Dec 10

This standard has been prepared to advise manufacturers, repair and service agents about problems affecting railway signalling relays used on Network Rail's Signalling Infrastructure. The methods and processes used to satisfy the requirements of this standard should be detailed within the manufacturers and/or service agents documented procedures, as applicable.

NR/L3/SIG/19808	Hy-Drive Supplementary Point Drive System Issue 4; Mar 20	Compliance	Replaces
		06/06/20	NR/L3/SIG/19808 lss 3; Aug 14

This work instruction supports the installation and maintenance of the Hy-Drive Supplementary Point Drive System. It is intended to control the risk of incorrect componentry and setup being applied in Hy-Drive systems. It is a reference document to support staff working with the system.

NR/L3/SIG/19810 Signal Engineering Involvement in Civil Engineering Work Issue 2; Aug 08	Compliance 26/08/08	<b>Replaces</b> NR/WI/SIG/19810 lss E1; Feb 07
---	---------------------	---

This standard is to check that signal engineering resources are coordinated in support of civil and permanent way engineering work for maintenance and minor renewals.

This document contains the hazard index system and the MCF (Monitored common failures) of safety related failures of signalling equipment and services, owned by Network Rail or provided by third parties for railway operational purposes.

This standard specifies the minimum support levels to be provided under contract for the principal categories of signalling equipment. The service levels are defined for the required support tasks to ensure consistency across all signalling support contracts.

This document describes the processes that shall be used to capture and update electrical characteristic data related to signalling products for the signalling functional power loads database. This procedure supports Network Rail standard NR/L2/SIG/30050 and applies to all signalling electrical products that have product approval certification or have been submitted for approval.

NR/L3/SIG/30071	Specification For Point Interface Location Issue 1; Jun 09	Compliance	Replaces
		06/06/09	New at Issue 72

The Point Interface Location is a concept to enable a new point operating equipment to be connected to the existing control location with minimal alteration to the existing circuitry and power supplies.

This specification describes:-

- the interfaces required for the new point operating equipment,
- the interfaces required for connection to the existing control circuitry (and how those interfaces may be configured) and
- the facilities provided for maintenance.

NR/L3/SIG/30082	Axle Counter System Handbook Issue 2; Dec 10	Compliance	Replaces
		05/03/11	NR/L3/SIG/30082 lss 1; Mar 10

This handbook defines requirements and provides guidance to those involved with axle counter systems for use on Network Rail infrastructure. It has been produced following lessons learnt from a number of applications.

NR/L3/SIG/30082/	Title	Issue	Issue Date
002	Axle Counter Installation, Testing and Commissioning Requirements	1	Mar 2010
003	Axle Counter Software / Data Rules	1	Dec 2010
004	Product Specification for Axle Counter Equipment	1	Mar 2010
010	Design and Application Rules - Thales Axle Counter Systems	1	Dec 2010

NR/L3/SIG/31655	Inspection of Cable & Wire Degradation Issue 1; Dec 11	Compliance 03/12/11	Replaces NR/L3/SIG/SG0059 lss 2; Aug 08
		00/12/11	111 ( L0/010/000000 100 L, / lug 00

This standard describes how an inspection of signalling cabling and wiring is to be undertaken to identify signs of degradation When the insulation degrades, the inner conductor may become exposed and come into contact with other exposed wires and terminals. The risks are that:

Contacts are bypassed in a circuit

Introduction of connections between different circuits The other risk being to staff is of electrical

NR/L3/SIG/MG0110	Imposition and Removal of Emergency and Temporary Speed	Compliance	Replaces
	Restrictions Issue 3; Jun 12	01/09/12	NR/L3/SIG/MG0110 Iss 2; Aug 08

This procedure details the process for the imposition and subsequent removal of emergency and temporary speed restrictions by maintenance staff on Network Rail infrastructure.

NR/L3/SIG/SG0053	Preventative Maintenance of Signalling Assets	Compliance	<b>Replaces</b>
	Issue 3; Sep 11	03/09/11	NR/L3/SIG/SG0053 Iss 2; Aug 08

This procedure details the roles and responsibilities in the planning of all routine preventative maintenance activities on signalling assets to fit in with the national planning process and timescales as detailed in NR/PRC/MTC/PL0056.

NR/L3/SIG/SG0054 Corrective Maintenance of Signalling Assets Issue 3; Aug 08	Compliance 26/08/08	Replaces NR/PRC/MTC/SG0054 lss 2; Apr 07
--	------------------------	---

The purpose of this document is to define the process for corrective maintenance of Network Rail signalling assets.

NR/L3/SIG/SG0057	Management of Signal Relay Reservicing Issue 2; Aug 08	Compliance	Replaces
		26/08/08	NR/PRC/MTC/SG0057 Iss 1; Jun 07

This procedure details the responsibilities for establishing and maintaining a signal relay reservicing database along with a relay reservicing programme.

NR/L3/SIG/SG0058	Management of Defective Cables Issue 2; Sep 11	Compliance	Replaces
	, <b>,</b> ,	03/09/11	NR/L3/SIG/SG0058 lss 1: Sep 08

The purpose of this procedure is to define the specific responsibilities of maintenance staff for the diversion of working circuits following identification of one or more faulty cable cores, and the associated testing and monitoring of cables.

NR/L3/SIG/SG0065	Management of Disconnections that Affect Signalling	Compliance	Replaces
	Equipment Issue 2; Aug 08	26/08/08	NR/PRC/MTC/SG0065 ss 1; Jun 07

This procedure details the roles and responsibilities for the disconnection of signalling equipment for preventative or corrective maintenance, minor renewals, or safety that will or may affect the normal running of trains.

NR/L3/SIG/SG0079	Signalling Responsibilities for S&C Maintenance	Compliance	Replaces
	Issue 3; Jun 10	04/09/10	NR/L3/SIG/SG0079 lss 2; Aug 08

This document defines the additional signalling procedures for S&C inspection and maintenance over and above that detailed in NR/L3/SIG/ SG0053 (preventative maintenance of signalling assets) and NR/L3/SIG/SG0054 (corrective maintenance of signalling assets).

NR/L3/SIG/SG0093	Signalling Equipment Affected by Emergency and Temporary	Compliance	Replaces
	Speed Restrictions Issue 2; Aug 08	26/08/08	NR/PRC/MTC/SG009 Iss 1; Jun 07

This procedure details the process for situations where the imposition of an emergency or temporary speed restriction will result in existing signalling warning equipment (e.g. automatic warning systems or automatic train protection) giving contrary or misleading indications to the driver of an approaching train to that of the warning system associated with the speed restriction.

NR/L3/SIG/SG0108	Signalling Maintenance Vehicle Stock Check and	Compliance	Replaces
	Replenishment Issue 2; Aug 08	26/08/08	NR/PRC/MTC/SG0108 Iss 1

This document details the process for routinely checking signalling maintenance rapid response vehicles of all types for minimum spares holding, and that stock shortages are replenished from local minor stocking points.

NR/L3/SIG/SG0111	Design of Emergency and Temporary Speed Restrictions	Compliance	Replaces
	Issue 3; Sep 11	03/09/11	NR/L3/SIG/SG0111 Iss 2; Aug 08

This procedure identifies the process and allocates responsibilities for the design of both emergency and temporary speed restriction that are requested by maintenance.

NR/L3/SIG/SG0138	Management of Signalling Wrong Side Failures	Compliance	Replaces
	Issue 2; Aug 08	26/08/08	NR/PRC/MTC/SG0138 Iss 1; Apr 07

This document details the process to ensure that the investigation, escalation, rectification, and recording of signalling wrong side failures is undertaken by maintenance according to Network Rail company specifications NR/SP/SIG/10047 and NR/SP/SIG/11231.

NR/L3/SIG/SG0139	Management of Right On Arrival and Repeat Signal Failures	Compliance	Replaces
	Issue 2; Aug 08	26/08/08	NR/PRC/MTC/SG0139 Iss 1; Apr 07

This document details the process to ensure that right on arrival and repeated failures are investigated sufficiently to ensure the fundamental cause of the failure is found and rectified.

Management of Signalling Defects Issue 2; Aug 08	Compliance 26/08/08	<b>Replaces</b> NR/PRC/MTC/SG0154 Iss 1; Apr 07
	20/00/00	
	Management of Signalling Defects Issue 2; Aug 08	

This document details the process to ensure signalling defects that have been found during preventative or corrective maintenance and cannot be corrected at the time of their discovery are entered on the Ellipse system and are managed to conclusion according to the engineering standard NR/SP/SIG/19807.

· · · · · · · · · · · · · · · · · · ·	Compliance 26/08/08	Replaces NR/PRC/MTC/SG0155 Iss 1; Jun 07
---------------------------------------	------------------------	---

This document details the procedure for the isolation of axle counter equipment from the interlocking for preventative or corrective maintenance activities along with the re-set and restoration of the equipment back to the interlocking.

NR/L3/SIG/SG0162	Management of Signalling Maintenance Diagrams	Compliance	Replaces
	Issue 2; Aug 08	26/08/08	NR/PRC/MTC/SG0162 lss 1; Jun 07

The purpose of this procedure is to define the methods of control of maintenance diagrams within signalling maintenance. Such controls shall ensure that the correct issue of diagrams are maintained at the work sites, that amendments are carried out in a controlled manner, and that obsolete diagrams are removed to avoid inadvertent use.

NR/L3/SIG/SG0163	Management of Data from Logging Systems & Event	Compliance	Replaces
	Recorders Issue 3; Sep 11	03/09/11	NR/L3/SIG/SG0163 lss 2; Aug 08

This document details the process of retrieving, checking and storing data from signalling logging systems connected to or part of interlockings, control systems or control centres. It also covers the process of retrieving, checking and storing data from signalling event recorders that are permanently or temporarily connected to signalling equipment.

NR/L3/SIG/SG0166	Management of Operational Signalling Equipment Involved	Compliance	Replaces
	in Wrong Side Failures and Incidents Issue 2; Aug 08	26/08/08	NR/PRC/MTC/SG0166 Iss 1; Aug 07

This document details the process for the Network Rail signal maintenance function managing operational signalling equipment that has or has been suspected of causing a wrong side failure or major incident and is required to undergo an independent specialist or technical investigation to find the fundamental or root cause of the reason for the equipment failing or causing a failure.

NR/L3/SIGELP/27420	Target Earth Calculation Methodology for Signalling Power	Compliance	Replaces
	Systems Issue 1; Jun 15	06/06/15	New at Issue 96

This standard sets out a method for calculating the maximum target earth value at signalling apparatus housings and power supply sources to afford protection against electric shock in the event of first earth fault in Class I and Class II signalling power distribution systems using IT electrical systems.

NR/L3/SIGELP/27425	Equivalent Cable Sizes for Signalling Power Distribution	Compliance	Replaces
	Cables Issue 1; Sep 16	09/01/17	New at Issue 101

This standard authorises, subject to constraints specified, the replacement of signalling power supply cables complying with BR 880, BR 872 or RT/E/PS/00005 with cables complying with NR/L2/SIGELP/27408. This standard is intended to facilitate replacement of cables without resorting to design, subject to exclusions, in order to improve the availability and safety of signalling power supply systems.

NR/L3/SIGELP/27427	Identification and Colours for Signalling Power Distribution	Compliance	Replaces
	Cables Issue 1; Sep 16	09/01/17	New at Issue 101

This standard specifies the cable identification requirements for signalling power supply distribution cables. This reduces the risk of cables being mis-identified during installation, isolations and incorrect connections leading to potential mal operation of signalling systems.

NR/L3/SIGELP/50001	Signalling Power Distribution Equipment above 175 Volts	Compliance	Replaces
	Issue 3; Mar 17	07/12/18	NR/L3/SIGELP/50001 lss 3; Mar 17

This manual contains the work instructions which are to used when maintaining, fault finding and repairing signalling power distribution equipment above 175 V.

NR/SPS/	Title	Issue	Issue Date
A001	Maintenance Periodicities	1	Dec 2017
A002	Use of Joints and Terminations for Aluminium Signalling Power Distribution Cables	1	Dec 2017
G001	Guidance for the use of Editable PDF Forms	1	Dec 2017
M001	FSP and Cabling Maintenance (Signalling Power Distribution Equipment above 175 V AC)	3	Dec 2017
M002	Defect Management for Signalling Power Distribution Equipment above 175 V AC	4	Dec 2017
M003	Insulation Resistance Monitor Management and Maintenance	3	Dec 2017
M005	Interrupter Cables Management and Maintenance	2	Dec 2016
M006	Maintenance of Auto Reconfiguration Equipment	1	Dec 2016
M007	Inspection of Temporary Protective Measures at Location Cases	1	Dec 2016
M010	Distribution Interface Transformer Assembly (DITA) Maintenance	1	Dec 2017
T001	Earth Electrode Testing	2	Dec 2016
T002	Cable Insulation Resistance Test	2	Dec 2016
T003	Conductor and CPC Continuity Tests	2	Dec 2016
T004	Insulation Resistance Monitor Equipment Test	2	Dec 2016
T006	Transformer Insulation Resistance Test	3	Dec 2017
T007	Earth Loop Impedance Test (TN & TT systems)	1	Dec 2016

NR/L3/SIGELP/50002 Safe Working Practices When Working on or Near Signalling Compliance **Power Distribution Equipment Above 175 Volts** 03/06/17

Replaces New at Issue 102

Issue 1; Dec 16

The purpose of this standard is to define the safe working practices to be employed when working on or near signalling power distribution equipment above 175 V.

Includes Excel Content

Associated Document

NR/L3/SIGELP/50002/	Title	Issue	Issue Date
BRIEFING	Briefing	1	Dec 2016

4.20 SIGNAL E	NGINEERING		SI Guidanc
NR/L3/SIGELP/50003	Safe Working Practices When Working on or Near Signal Equipment Issue 1; Mar 18	lling Compliance 02/06/18	Replaces New at Issue 107
safety requirements for	guidance on the potential electrical safety risks that exist whe different work activities. By reviewing the risks of a particular pre-planned so that the necessary safeguards are in place for	work activity and applying	g the safety requirements in this
	Work Instruction		
NR/WI/SIG/00111	Points General – Supplementary Drives – Mechanical Issue 2; Apr 06	<b>Compliance</b> 31/07/07	Replaces
	ditional information to supplement and support the information nent of mechanically operated supplementary (back) drives.	given in RT/E/C/11772, r	regarding best practice for the
	Guidance Notes (including Code	s of Practice)	
NR/GN/SIG/02022	Requirements for TASS Infrastructure – System Descript	ion Issue 2; Dec 05	<b>Replaces</b> RT/E/C/02022 Iss 1; Dec 03
	scribes the Tilt Authorisation And Speed Supervision (TASS) s ds GE/RT8012 "Controlling the speed of tilting trains through o ".		
NR/GN/SIG/02025	Guidance for Consideration of TASS Balises During Rail Activities Issue 2; Dec 05	way Engineering	<b>Replaces</b> RT/E/G/02025 Iss 1; Dec 03
This guidance note giv should take in respect	es advice to those engaged in various engineering activities or of it.	n the treatment of the TAS	SS system and the precautions the
NR/GN/SIG/17901	SSI Configuration Guide Issue 4; Jun 12		Replaces RT/E/C/17901 Iss 3; Oct 99
This document is a gui Associated Document	de to the permitted configurations of SSI hardware, as in use t	by Network Rail.	
NR/GN/SIG/17901/	Module		Issue Issue Da
A	Appendix		1 Jun 12
NR/GN/SIG/17902	SSI Program and Data Problems Issue 5; Mar 09		<b>Replaces</b> RT/E/C/17902 Iss 4; Dec 04
	escribes installed program and site specific data problems that etwork Rail. The guidance includes a description of the proble		
NR/GN/SIG/17903	SSI Hardware Problems Issue 4; Mar 11		Replaces RT/E/C/17903 lss 3; Dec 04
technical investigation,	mmarises significant SSI hardware problems that have been i and the resultant changes made. It supersedes RT/E/C/17903 asoning behind a particular change to SSI equipment or its ap	3 Issue 3. This information	
NR/GN/SIG/19002	WRSL - Style 63 Point Machine (SIGTAN 002) Issue 3; Jun	n 07	<b>Replaces</b> RT/E/C/19002 Iss 2; Aug 98

This SIGTAN has been prepared to provide advice on significant problems associated with Westinghouse Signals style 63 point machines.

#### NR/GN/SIG/19012 SIGTAN012 Cables and Wiring Used for Signalling Systems Issue 4; Aug 08

This Guidance Note provides information relating to cables and wiring insulation, both degradation that has been encountered on Network Rail Signalling Infrastructure and testing methods. It also contains relevant technical information and the historical background. Some notes on inspection techniques, alterations to affected wiring and some miscellaneous cable problems are included in the appendices. The purpose of insulation testing is to detect the deterioration or failure of the insulation of wires, cables and other circuit components. Testing may be by continuous monitoring or by regular testing depending on the required level of integrity.

NR/GN/SIG/19020	Signalling Relays (SIGTAN020) Issue 7; Sep 11	Replaces
		NR/L3/SIG/19020 Iss 6; Jun 11

This document has been prepared to summarise problems affecting railway signalling relays used on Network Rail's Signalling Infrastructure.

RT/E/C/19012 Iss 3; Feb 01

Replaces

Replaces

Replaces

RT/E/C/19047 Iss 2; Dec 02

### NR/GN/SIG/19047 SIGTAN047 Points (General) Issue 3 Aug 08

This code of practice summarises a range of general issues relating to points on Network Rail's signalling infrastructure

NR/GN/SIG/19053	IECC Technicians Manual Issue 2; Dec 08	Replaces
		NR/GN/SIG/19053 lss 1; Dec 05

This Manual authorises the use of the IECC Technicians Manual for signalling schemes employing Integrated Electronic Control Centre equipment on Network Rail infrastructure, and lists all documents therein to provide a record of which constituent documents are current and approved for use.

### NR/GN/SIG/19054 SSI Technicians Manual (Parts A, B & C) Issue 2; Dec 09 Replaces NR/GN/SIG/19054 Iss 1; Dec 05

This document is to provide an updated version of the SSI guidance provided to maintainers, and to eliminate temporary standards such as TIs and NBs where possible.

NR/GN/SIG/19054/	Title	Issue	Issue Date
1	Part 1 Introduction	2	Dec 2009
2	Part 2 System Description	2	Dec 2009
3	Part 3 General Information	2	Dec 2009
4	Part 4 Multi-Processor Module (MPM)	2	Dec 2009
5	Part 5 Panel Processor Module (PPM)	2	Dec 2009
6	Part 6 Signal Module (SM)	2	Dec 2009
7	Part 7 Points Module (PM)	2	Dec 2009
8	Part 8 Data Link Module (DLM)	2	Dec 2009
9	Part 9 Long Distance Terminal (LDT)	2	Dec 2009
10	Part 10 Technicians Terminal (TT)	2	Dec 2009
11	Part 11 SSI Data Link Testing	2	Dec 2009
12	Part 12 Guide to SSI Earthing and Bonding	2	Dec 2009

NR/GN/SIG/19101	Good Practice Guide - Acic Track Circuit Leaf Fall Detection Unit	Replaces
	Issue 1; Aug 05	

A new standard: to provide guidance on the provision and use of the ACIC track circuit leaf fall detection unit.

### NR/GN/SIG/19800 Bedford - Bletchley: Control and use of VHLC Local Panels Issue 1; Feb 06

This document describes the control and operating principles of the Vital Harmon Logic Controller (VHLC) Local Control Panels (LCPs).

### NR/GN/SIG/19801 Sittingbourne - Sheerness: Control and use of VHLC Local Control Panels Replaces Issue 1; Feb 06

This document describes the control and operating principles of the Vital Harmon Logic Controller (VHLC) Local Control Panels (LCPs).

	NR/GN/SIG/50011	Methodology for the Demonstration of Compatibility with Axle Counters Issue 2; Mar 20	<b>Replaces</b> NR/SP/SIG/50011 lss 1; Apr 06
--	-----------------	--	--

This Guidance Note aids safe and reliable rolling stock introduction by:

a) defining how interference from electric traction systems can enter axle counter systems; and

b) providing a methodology for demonstration of compatibility.

NR/GN/SIG/50013	Methodology for the Demonstration of Compatibility with Route Relay and Solid State Interlockings Issue 2; Sep 19	Replaces RT/E/C/50013 lss 1; Feb 03

By describing how interference from electric tractions systems can enter RRI and SSI interlocking systems and providing a methodology for demonstration of compatibility, this Guidance Note aids safe and reliable rolling stock introduction.

NR/GN/SIG/50014 Methodology for the Demonstration of Compatibility with Lineside Equipment Issue 2; Aug 08 RT/E/G/50014 Iss 1; Feb 03

The purpose of this document is to provide a methodology to demonstrate compatibility with lineside equipment installed on the ac and dc electrified railway on Network Rail controlled infrastructure.

NR/GN/SIG/50015	Methodology for the Demonstration of Electrical Compatibility with Reed FDM Systems on the AC and DC Railways Issue 3; Sep 20	<b>Replaces</b> NR/SP/SIG/50015 lss 2; Feb 07

This Guidance Note aids safe and reliable rolling stock introduction by:

a) defining how interference from electric traction systems can enter reed FDM systems; and

b) providing a methodology for demonstration of compatibility

stocks should be examined and any unsuitable circuit controllers withdrawn and not used. This document provides advice on identifying these unsuitable circuit controllers and also addresses the method for carrying out fine adjustment during installation, when this is made necessary by

RT/E/C/19014	SIGTAN014 Mechanical Handbook Issue 1; Mar 97	Replaces
This SIGTAN contains	a draft copy of the mechanical handbook and is intended as a guidance document or	ly.

An investigation (Technical Investigation Report 96508) revealed various Westinghouse M3 point machine problems. This document provides

Investigations (Technical Investigation Reports 96051 and 98070) into two separate incidents, where signals were stuck in the "off" position due to jammed signal machines have revealed that on both occasions, some onsite repairs had been carried out and replacement components had been incorrectly fitted. This document has been prepared to discuss the problems associated with carrying out on-site repairs and recommends that all repairs (other than those considered to be associated with first line maintenance) and re-servicing are carried out in a controlled workshop environment by staff who have received specialised craft training.

Issue 1: Jun 02

RT/E/C/11724

This code of practice contains information which represents current best practice for supplementary point drives and detection developed under British Rail.

Signalling Works Test Specifications and Historical Test Value Data

This code of practice defines best practice for the support of, and safe working area around lineside apparatus housings in order to minimise the risks associated with work on lineside signalling equipment and satisfy Railway Group Standard GK/RT0208, Installation of Signalling and

RT/E/C/17904	Risk Analysis of Signalling Relays Issue 1; Aug 04	Replaces

This code of practice defines a process to assess the risks presented by failure of specific applications of signalling control relays. By applying the process it is possible to determine which relays (if any) may be exempt from routine replacement for a specific interlocking design.

Operational Telecommunications Equipment, and Line Specification RT/E/S/11303, Requirements for Signalling Installation.

### This code of practice has been produced in support of GK/RT 0209 and company specification RT/E/S/11221. The contents are designed as examples of test specification content that might be employed to ensure that suitable and sufficient testing has been carried out to infrastructure products during the process of signalling works testing.

#### RT/E/C/11772 Supplementary Point Drives and Detection Issue 1; Apr 01

RT/E/C/11821 Siting Requirements for Lineside Apparatus Housings Issue 1; Aug 00

### RT/E/C/19008 SIGTAN008 Sangamo/Schlumberger Time Switches Used at Level Crossings Replaces RT/E/C/19008 lss 1; Jun 95 Issue 2; Oct 00 An investigation (Technical Investigation Report 94507) into the setting of Sangamo time switches highlighted the lack of information available to staff relating to the use of these devices. Also, a separate investigation (Technical Investigation Report 94535) into an incident at a level crossing identified the slow running timer switches, provide advice on their subsequent replacement and to inform staff of the correct application of these devices. RT/E/C/19010 SIGTAN010 Circuit Controllers Used with BR843 Level Crossing Lifting Replaces Barriers Issue 1: Jun 96 In 95, Opal Engineering were commissioned to investigate the reliability of circuit controllers used with the BR 843 Standard Mk1 and Mk2 lifting barriers. The study reported that some re-serviced circuit controllers were not supplied pre-set for installation and recommended that existing individual site conditions. RT/E/C/19015 SIGTAN015 Relay Plugboard Problems Issue 1; Feb 98 Replaces As a result of an investigation (Technical Investigation report 96626), into the contamination of relay plugboards, this document has been prepared to give advice on dealing with such contamination. Advice on recognition, contributory factors and preventative measures is also provided. RT/E/C/19016 SIGTAN016 Westinghouse M3 Point Machine Issue 1; Feb 98 Replaces advice on examining the locking of the main shaft bearing and includes the temporary measures necessary until the point machine can be replaced. RT/E/C/19019 SIGTAN019 Westinghouse Signal Machines Issue 2; Apr 99 Replaces RT/E/C/19019 Iss 1; Apr 98 RT/E/C/19023 SIGTAN023 Signal Post Replacement Switches Issue 1; Jun 00 Replaces This document has been prepared to provide advice on significant problems associated with the signal post replacement Switch. RT/E/C/19024 SIGTAN024 Signalling Control Panels Issue 1; Apr 99 Replaces This document has been prepared to provide advice on problems affecting equipment/components associated with signalling control panels.

SIG

Replaces

Replaces

RT/E/C/19025

RT/E/C/19030

of Network Rail's signalling infrastructure. RT/E/C/19026 SIGTAN026 Track Circuit Equipment Issue 1; Dec 99 Replaces This document has been prepared to provide advice on problems affecting track circuit equipment that forms part of the railway infrastructure

SIGTAN025 Electric Lever Locks and Circuit Controllers Issue 2; Feb 01

signalling control system.

This code of practice summarises technical information and advice on problems relating to electric lever locks and circuit controllers that form part

This document has been prepared to provide advice on earth testing of bus-bars.

#### RT/E/C/19032 SIGTAN032 Alignment of Colour Light Signals Issue 1; Oct 00

SIGTAN030 Earth Testing of Bus-bars Issue 1; Oct 00

This code of practice details the methods to be used for checking and adjusting the beam alignment of colour light signals, so as to achieve compliance with Network Rail group standard GK/RT0037 "Signal sighting", Issue 3.

RT/E/C/19036	SIGTAN036 Test and Measurement Meters Issue 1; Feb 01	Replaces
This document has be	en prepared to provide advice on significant problems associated wit	th the use of certain models of Fluke® digital
multimeters.		

RT/E/C/19039 SIGTAN039 Signals (General) Issue 1; Feb 01 Replaces This document summarises a range of general issues relating to signals on Network Rail's signalling infrastructure.

RT/E/C/19040	SIGTAN040 Train Protection Systems Issue 2; Aug 01	Replaces
This code of practice	summarises a range of general issues relating to train protection systems	s on Network Rail's signalling infrastructure.

RT/E/C/19041 SIGTAN041 Battery Cells Issue 1; Feb 01

This document summarises a range of general issues relating to cells on Network Rail's signalling infrastructure

#### RT/E/C/19044 SIGTAN044 Level Crossings Issue 1; Feb 01

This code of practice summarises a range of general issues relating to level crossings on Network Rail's signalling infrastructure

DT/E/C/4004E	CICTANOAE Dewer Supplies Jacus 1. Eab 01
RT/E/C/19045	SIGTAN045 Power Supplies Issue 1; Feb 01

This code of practice summarises a range of general issues relating to power supplies on Network Rail's signalling infrastructure

#### RT/E/C/19046 SIGTAN046 Treadles Issue 1; Feb 01

This code of practice summarises a range of general issues relating to treadles on Network Rail's signalling infrastructure

#### RT/E/C/19048 SIGTAN048 TPWS Trackside Equipment Issue 1; Apr 03

This Code of Practice provides a record of best practice general information relating to the trackside sub-system of the Train Protection and Warning System (TPWS) used on Network Rail signalling infrastructure, together with relevant technical information

RT/E/C/19050 SIGTAN050 Western Region Type Barrier Machine Hydraulic Ram – Ram Pin Replaces Failure Issue 1; Dec 02

This document has been prepared to provide advice on a potential failure mode of level crossing barrier machines manufactured by the former Western Region. The pins that connect the hydraulic ram to the rear strut of the barrier machine side arms and the bottom fulcrum bracket may not be compliant with the design specification.

RT/E/C/19051 SIGTAN051 GEC FDM Reed Equipment Issue 1; Dec 02

The aim of this code of practice is to describe the nature of certain in-service problems that have arisen with GEC reed equipment, the symptoms manifested, show how they can be avoided and where possible, what remedial action can be taken if these problems are experienced. It also describes best practice for jointing the transmission line cable used on reed systems.

Page 155

Replaces

Replaces

Replaces

Replaces

Replaces

RT/E/C/19025 Iss 1 Apr 99

Replaces

Replaces

Replaces

RT/E/C/19254

RT/E/C/19262

RT/E/C/50008

RT/E/C/19052 SIGTAN052 TPWS in Radio Electronic Token Block (RETB) - Faulting Guidance Replaces Issue 1: Apr 04

This code of practice provides details of the faulting procedures, or cross-references to other faulting information necessary to locate anomalies in the operation of the Trackside Radio Control Unit and its associated subsystems, such that a fault can be determined down to the level of a Line Replaceable Unit.

For further information regarding the Train Protection and Warning System/Radio Electronic Token Block system see RT/E/S/10178.

### This document advises Network Rail's suppliers who manufacture, repair or service the GEC-GS types HW 1000 and HW 00 point machines of additional/revised processes to be applied before the equipment is released to the customer. This information is supplementary to manufacturing, repair or servicing standards.

RT/E/C/19257 SIGWEN006 Smiths Industries Clamp Lock Power Pack Issue 1; Aug 95 Replaces

This document advises Network Rail's suppliers who manufacture, repair or service the Smiths Industries clamp lock power pack of additional/ revised processes to be applied before the equipment is released to the customer. This information is supplementary to manufacturing, repair or servicing standards.

RT/E/C/19258 SIGWEN007 BR843 Level Crossing Lifting Barriers Issue 1; Jun 96

SIGWEN003 GEC-GS HW Point Machine Issue 4; Dec 02

This document advises Network Rail's suppliers who manufacture, repair or service BR843 level crossing lifting barriers, including composite components, of additional/revised processes that need to be applied adopted before the equipment is released to the customer. This information is supplementary to manufacturing, repair or servicing standards.

RT/E/C/19259 SIGWEN008 Westinghouse Signal Machines Issue 1; Apr 98 Replaces

This document advises Network Rail's suppliers who repair or service Westinghouse signal machines of processes that need to be adopted/ amended before the equipment is released for re-use on Network Rail's infrastructure. This information is supplementary to repair or servicing standards.

SIGWEN011 BR817 Hydraulic Clamp Lock Power Packs Issue 2; Dec 02

This document advises Network Rail's suppliers who repair or service hydraulic clamp lock power packs to BR817 of processes that need to be adopted/amended before the equipment is released for re-use on Network Rail's infrastructure. This information is supplementary to manufacture, repair or servicing standards.

RT/E/C/19265 SIGWEN014 Labelling of Signalling Equipment Issue 1; Jun 03 This document advises servicing agents who repair or service signalling equipment of the labelling requirements that should be applied before the equipment is released for re-use onto Network Rail's Infrastructure.

RT/E/C/19269 SIGWEN018 GEC FDM Reed Equipment Issue 1; Dec 02 The aim of this document is to identify to servicing agents specific additional servicing requirements that are required on GEC FDM reed receiver amplifiers.

RT/E/C/50005 Methodology for the Demonstration of Compatibility with 50Hz Single Rail Track Circuits Issue 1; Feb 03 The purpose of this document is to provide a methodology for the demonstration of electromagnetic compatibility of rolling stock with 50Hz

single rail track circuits installed on Network Rail controlled infrastructure. It is based upon previously accepted safety assessments which were undertaken for traction and rolling stock thereby allowing them to operate over 50Hz single rail track circuits.

RT/E/C/50007 Methodology for the Demonstration of Compatibility with HVI Track Circuits Replaces Issue 1: Feb 03

Methodology for the Demonstration of Compatibility with

permissible levels of electrical interference due to traction current, and axle-to-axle voltages.

The purpose of this document is to provide a methodology to demonstrate compatibility of trains with HVI track circuits on the ac and dc railways on Network Rail controlled infrastructure.

TI 21 Track Circuits Issue 1; Feb 03
The purpose of this procedure is to provide a method for calculating the safe permissible maximum levels of electrical interference that may be generated by electric trains designed to be used on tracks employing TI 21 track circuits. The procedure lists all of the infrastructure aspects to
be taken into account, characteristics of the TI 21 track circuits and possible failure modes. Worked examples are given for calculating maximum

Page 156

RT/E/C/19254 Iss 3; Apr 98

Replaces

Replaces

Replaces

Replaces

Replaces

Replaces

RT/E/C/50009	Methodology for the Demonstration of Compatibility with FA2 Circuits on the DC Railway Issue 1; Feb 03	2600 Track	Replaces
The purpose of this doo electrified railway.	cument is to provide a methodology to demonstrate compatibility w	ith FS2600 track circ	uits on Network Rail 750Vdc
RT/E/C/50018	Methodology for the Determination of Interaction with Neight Issue 1; Feb 03	oouring Railways	Replaces
	le of practice is to provide a methodology to demonstrate compatib h the infrastructure of neighbouring railways & vice versa.	oility of traction and re	olling stock operating on Network
RT/E/G/00013	Guidance For Consideration of TPWS During Railway Engine Issue 1; Jun 02	ering Activities	Replaces
This guidance note give of TPWS.	es advice to those engaged in various activities on the treatment of	TPWS and the prec	autions they should take in respect
RT/E/G/00028	General Guidelines on Train Protection and the Provision of S Issue 1; Dec 03	Signalling	Replaces
These guidelines form a detailed set of methodologies to cover this concept. The development of a significant number of signalling schemes are presently at that critical position, where much signalling would be built without these provisions, unless they are adopted for projects being developed and designed now. These principles are already being applied to the west coast main line upgrade and speed enhancement projects.			
	Special Inspection Notices		
NR/SIN/126	Risk Based Campaign for the Installation of Tubular Stretcher Bars Issue 4; Sep 17	Compliance 30/04/18	<b>Replaces</b> NR/SIN/126 lss 3; Jul 17
This SIN covers the installation of the new tubular stretcher bar in existing switches as part of a programme to reduce risk.			
NR/SIN/161	Permanent Speed Restrictions Fitted with TPWS Issue 1; Feb 17	Compliance 20/02/18	Replaces New at Issue 103
The purpose of this Special Inspection Notice (SIN) is to identify and assess the effectiveness of infrastructure controls provided to manage the risk of overspeed at Permanent Speed Restrictions. Includes Excel Content			
NR/SIN/162	Inspection of Dorman Classic and CLS LITE LED Signals Issue 2; Nov 18	Compliance 31/10/22	Replaces NR/SIN/162 lss 1; Jul 17
The purpose of this Special Inspection Notice (SIN) is to inspect E-clips and vertical tilt adjustment clamp assemblies to inspect/replace missing E-clips on Unipart Dorman Classic LED and CLS LITE Signals and to rectify any issues arising from the inspection.			
		<b>•</b> "	
NR/SIN/169	VT1 Type Relays Inspection Issue 3; Jun 20	Compliance 31/12/21	<b>Replaces</b> NR/SIN/169 Iss 2; Jan 19
The purpose of this Spe a) inspect the vane from b) inspect all the slipper	ecial Inspection Notice (SIN) is to: nt-stop assemblies of all VT1 style relays; r stop and vane stop-plates; te stabiliser unit manufactured by NRS; eemed to be defective.		

This Special Inspection Notice (SIN) has been issued to identify the number of plain line signals requiring steady state Signalling Overrun Risk Assessment (SORA) and the type of assessment required.
Includes Excel Content

NR/SIN/192	Dorman Phantom Aspect Mitigation Issue 1; Aug 20	Compliance	Replaces
		31/07/21	New at Issue 117

The purpose of this Special Inspection Notice (SIN) is to check that all Unipart Dorman signals that have a high safety and performance risk of displaying a phantom aspect from reflected light (from any source of sufficient luminosity) are aligned in accordance guidance provided in NB 179.

## 4.21 SYSTEM ENGINEERING

## 4.21.1 Engineering Programme Management

## 4.21 SYSTEM ENGINEERING

## 4.21.1 Engineering Programme Management

	Level 1		
NR/L1/AMG/1010	Policy on Working Safely in the Vicinity of Buried Services Issue 1; Dec 08	Compliance 01/03/09	<b>Replaces</b> New at issue 70
To set out Network Ra of buried services.	ail's policy and related implementation arrangements for employees	and contractors to I	be able to work safely in the vicinity
	Level 2		
NR/L2/AMG/1020	Buried Services Data Provision Issue 1; Dec 08	<b>Compliance</b> 01/03/09	<b>Replaces</b> NR/L2/AMG/028 lss 4; Jun 08 NR/L3/AMG/00114
This standard defines	a consistent method for obtaining buried services search information	on before work is sta	arted on site.
NR/L2/AMG/1030	Working Safely in the Vicinity of Buried Services Issue 1; Dec 08	Compliance 01/03/09	<b>Replaces</b> See below
	JS/011, NR/L3/INI/CP024, NR/L3/INI/CP0026, NR/L3/MTC/SE0113 es the process for a consistent method of planning a safe system of	work and how to wo	ork safely with these assets when o
NR/L2/AMG/1040	Buried Services Data Feedback Issue 1; Dec 08	Compliance 01/03/09	<b>Replaces</b> New at issue 70
This standard identific Network Rail infrastru	es the process for the supply of as-built buried services drawings/pla icture.	ans following comple	etion of ground disturbance work or
NR/L2/AMG/02106	The Provision of Track Category and Traffic Data - Procedure (Formerly – Management of the Effects of Changing Traffic Flows on Maintenance) Issue 4; Jun 08		<b>Replaces</b> NR/L2/BUS/02106 Iss 3; Dec 07
	es the process for identifying, evaluating and providing information a is enables informed decisions to be made about asset stewardship, 805)		
NR/L2/HAM/02201	Management of Risk Arising from Deferred Renewals Issue 5; Jun 16	<b>Compliance</b> 03/09/16	<b>Replaces</b> NR/L2/HAM/02201 Iss 4; Mar 1:
This standard sets ou	It the process to mitigate the risks arising from a re-scheduled priori	tised renewal or an i	incomplete delivery of the scope of

This standard sets out the process to mitigate the risks arising from a re-scheduled prioritised renewal or an incomplete delivery of the scope of a renewal.

	Level 3		
NR/L3/AMG/02107	Provision of Track Category and Traffic Data - Work	Compliance	Replaces
	Instruction Issue 3; Jun 08	01/12/07	NR/L3/BUS/02107 Iss 2; Dec 07

This standard defines the process for identifying, evaluating and providing information about track category, planned traffic flows and short-term changes to traffic. This enables informed decisions to be made about asset stewardship, inspection, maintenance and renewal.

### 4.21 SYSTEM ENGINEERING 4.21.3 Railway System Engineering

### 4.21.3 Railway System Engineering

	ECTORE		
NR/L2/RSE/0005	Product Design for Reliability Issue 5; Dec 20	Compliance 05/12/20	<b>Replaces</b> NR/L2/RSE/0005 lss 4; Mar 20

l aval 2

This business process integrates proven tools and methodologies into a supplier's existing design processes to create documented, traceable, controlled evidence of reliability, availability and maintainability. It helps enable compliance with BS EN 50126 before product acceptance (PA) is granted by Network Rail and addresses train delay risk resulting from asset reliability.

NR/L2/RSE/070	Engineering Verification Issue 2; Dec 11	Compliance 03/03/12	<b>Replaces</b> NR/L3/EBM/070 lss 1 NR/L3/EBM/071 lss 1	

Engineering Verification is a part of Network Rail's assurance process for confirming that infrastructure assets are fit for purpose.

NR/L2/RSE/100	Network Rail Assurance Panel Processes Issue 5; Jun 19	Compliance 07/09/19	Replaces NR/L2/RSE/100 lss 4: Dec 17
		01/03/13	NIN/LZ/NOL/100 133 4, DCC 17

Network Rail Assurance Panel (NRAP) governs a number of Network Rail processes on behalf of Network Rail's Executive through the STE Business Performance Management Group (STE BPMG).

These processes help Network Rail comply with its statutory responsibilities and Health and Safety Management System when a change is introduced that could change the risk profile of Network Rail Infrastructure.

This module sets out how NRAP carries out these responsibilities and delegates authority to bodies and individuals within Network Rail.

NR/L2/RSE/100/	Module	Issue	Issue Date
01	Network Rail Assurance Panel	2	Dec 2015
02	Application of the Common Safety Method for Risk Evaluation and Assessment	3	Dec 2015
03	The Application of the Interoperability Regulations for Insfrastructure Projects	2	Dec 2015
04	Introduction of New or Modified Vehicles	2	Dec 2015
05	Product Acceptance and Change to Network Rail Operational Infrastructure	3	Dec 2017
07	System Review Panels	3	Jun 2019

### NR/L2/RSE/02009 Engineering Management for Projects Issue 7; Mar 21

Compliance 04/09/21

NR/L2/INI/02009 Iss 6; Sep 15

Replaces

This standard aligns engineering management practices with elements of legislative instruments, including the Construction (Design and Management) Regulations 2015, Common Safety Method for Risk Evaluation and Assessment Regulation (EU) and The Railways (Interoperability) Regulations 2011, where work is undertaken on the Network Rail Infrastructure.

NR/L2/RSE/02009/	Module	Issue	Issue Date
01	Assessment for Project Engineering Roles	2	Mar 21
02	The Management and Review of Engineering Deliverables	2	Mar 21

	NR/L2/RSE/30041	Electromagnetic Compatibility (EMC) Assurance Process Issue 2; Jun 12	Compliance 01/09/12	<b>Replaces</b> NR/L2/RSE/30041 Iss 1; Sep 08
--	-----------------	--	------------------------	--

This standard specifies how Network Rail manages the risks of asset failure associated with known uncontrolled electromagnetic phenomena. It supports the Network Rail policy requirements as specified in NR/L1/RSE/30040, Electromagnetic Compatibility (EMC) Strategy for Network Rail, and its legal obligations under the EMC Regulations (2006).

## 4.22 TELECOMS ENGINEERING

	Company Standards	i.	
NR/CS/TEL/30101	Telecoms Assurance and Compliance Issue 1; Feb 06		Replaces
	rd sets out the process which Network Rail shall use to ensure of ervice and that staff working on the assets are competent to do s		assets with regulations and the
	Specifications		
NR/SP/TEL/30024	Fault Priority and Response Times for Operational Telecommunications Services Issue 4; Dec 06	Compliance 03/03/07	<b>Replaces</b> RT/E/S/30024 Iss 3; Jun 05
	s the fault priority and associated response and target corrective ational Telecommunications Services.	e action times which sha	ll be applied as a minimum
NR/SP/TEL/30032	Positioning and Labelling of Lineside Telephones Issue 3	; Apr 06	<b>Replaces</b> RT/E/S/30032 Iss 2; Aug 03
Telephones, are to be	nes how the requirements of the Railway Group Standard GE/R applied to Network Rail controlled infrastructure. It revises the e osition of telephones installed since April 02 into compliance and	emergency issue of RT/E	S/30032 to include retrospective
NR/SP/TEL/30035	Telecoms Network Terminating Points Issue 2; Dec 05		<b>Replaces</b> RT/E/S/30035 lss 1; Jun 03
	nes the boundaries between different parts of the telecoms netw ticular, it provides clear direction when failures arise as to what rking normally.		
NR/SP/TEL/50016	Methodology for the Demonstration of Compatibility with Issue 3; Apr 06	Telecoms Systems	<b>Replaces</b> NR/GN/TEL/50016 lss 2; Dec 05
	ocument is to provide a methodology to demonstrate electro-ma ns on the ac and dc electrified railway on Network Rail controlle		operational telecommunications
RT/E/S/11189	Testing Telephones at Level Crossings Issue 3; Jun 05		<b>Replaces</b> RT/E/S/11189 Iss 2; Aug 01
This instruction details level crossing telepho	s the tests and inspection required for the commissioning of new ne system.	v and altered level crossi	ng installations equipped with a
	Product Specification	S	
NR/PS/TEL/00014	Telecommunications Optical Fibre Cable Issue 4; Apr 06		<b>Replaces</b> RT/E/PS/00014 Iss 3; Jun 03
This document is for u	use in procuring polyethylene sheathed ZHLS sheathed optical f	ibre trunk telecommunic	ations cables.
NR/PS/TEL/00015	Unit Twin Copper Telecommunications Cable Issue 3; Apr	06	<b>Replaces</b> RT/E/PS/00015 lss 2; Jun 03
This document is for u	use in procurement contracts for polyethylene sheathed and ZHI	LS sheathed external co	oper telecommunications cables.
NR/PS/TEL/00025	Synchronous Digital Hierarchy Multiplexing Equipment la	ssue 2; Apr 06	<b>Replaces</b> RT/E/PS/00025 lss 1; Feb 02
	tion states the minimum requirements for synchronous digital hi ystems providing services for operational railway and business	, , ,	ipment forming part of
NR/PS/TEL/00026	Primary PCM Multiplex Equipment Issue 2; Apr 06		<b>Replaces</b> RT/E/PS/00026 lss 1; Feb 02
	tion states the minimum requirements for primary PCM multiple operational railway and business applications.	x equipment forming par	t of telecommunications systems
NR/PS/TEL/00027	Digital Subscriber Line Transmission Equipment Issue 2;	Apr 06	<b>Replaces</b> RT/E/PS/00027 lss 1; Feb 02

This product specification states the minimum requirements for digital subscriber line transmission equipment forming part of telecommunications systems providing services for operational railway and business applications.

rced concrete trou	ughing, troughing can be made from a wide range of materials.		
2/TEL/013	Competence in Telecommunications Engineering Issue 3; Mar 20	Compliance 06/06/20	Replaces NR/L2/CTM/013 lss 2; Sep 10
eering activities o	the minimum requirements for the training and competency assess n Network Rail managed infrastructure to confirm that individuals wh e individual role profile to perform the work safely and correctly.		
2/TEL/30002	Operational Concentrator System (OCS) Issue 5; Mar 20	<b>Compliance</b> 06/06/20	<b>Replaces</b> NR/SP/TEL/30002 Iss 4; Apr 06 NR/SP/TEL/30031 Iss 2; Apr 06
	the minimum technical requirements for new Operational Internet Pr		, ,

This do m (OCS) concentrators using IP technology. These systems are used in Network Rail to facilitate communications and mitigate the risk of communications being directed to the incorrect person.

NR/L2

### TF Prod Specs

### Issue 2: Apr 06 RT/E/PS/00028 lss 1; Feb 02 This Product Specification states the minimum requirements for Controlled Climate Trackside Housings for Telecommunications Equipment supporting operational railway and business services.

**Controlled Climate Trackside Housing for Telecommunications Equipment** 

#### NR/PS/TEL/30107 Telecoms Lineside Copper Cable Enclosures Issue 1; Jun 06

4.22 TELECOMS ENGINEERING

NR/PS/TEL/00028

To specify the core requirements for non-climate controlled, non power fed lineside telecom copper cable enclosures. The primary function of these enclosures is to accommodate copper cable terminations, and as such the enclosures may be in the form of cabinets or small distribution boxes mounted on their associated posts.

#### NR/PS/TEL/31102 Screening Conductor for the Immunisation of Telecommunications Cables Replaces Issue 1; Dec 06

A product specification which shall be used when procuring a screening conductor for the immunisation of telecommunications cables on Network Rail infrastructure.

	Level 1		
NR/L1/TEL/30029	Telecoms Installation Issue 4; Mar 10	Compliance 06/03/10	Replaces NR/L1/TEL/30029 Iss 3; Aug 08
This company standa	rd details the process which shall be used for the installatio	n of telecoms assets on Netw	work Rail infrastructure.

NR/L1/TEL/30092 **Telecoms Testing and Commissioning Procedure** Compliance Replaces NR/L1/TEL/30092 Iss 3; Mar 10 Issue 4; Dec 16 04/03/17

The purpose of the standard is to detail the procedure for testing and commissioning of telecoms equipment and systems installed on Network Rail controlled infrastructure.

The testing and commissioning activity is essential for validating and verifying the design meets the requirements.

NR/L1/TEL/30099	Telecoms Asset Management Issue 4; Mar 10	Compliance 06/03/10	<b>Replaces</b> NR/L1/TEL/30099 lss 3; Aug 08
-----------------	---	------------------------	--

This standard sets out the process which Network Rail shall use to manage its telecoms assets.

NR/L1/TEL/30100 Telecoms Design Issue 3; Mar 10	<b>Compliance</b> 06/03/10	Replaces NR/L1/TEL/30100 lss 2; Aug 08
---	-------------------------------	---

This company standard details the procedure for the design of telecoms equipment and systems on Network Rail controlled infrastructure. It also details the procedure for the management, control and safety requirements of the design process.

NR/L1/TEL/30102	Network Rail Asset Management Policy – Telecommunications	Compliance	Replaces
	Engineering Issue 1; Sep 09	05/09/09	New at Issue 73

The purpose of this document is to set the principles of how Telecommunications Assets are to be managed through their life-cycle to meet the defined output requirements of each Route.

NR/L2/TEL/00013	Specification for Cable Troughing Issue 4; Mar 16	Compliance 04/06/16	<b>Replaces</b> NR/L2/TEL/00013 lss 3; Mar 10
This document is to provide a performance specification for cable troughing products. The specification recognises that apart from the traditional			

reinford

NR/L2/TEL/013	Competence in Telecommunications Engineering Issue 3; Mar 20	<b>Compliance</b> 06/06/20	<b>Replaces</b> NR/L2/CTM/013 lss 2; Sep 10

Replaces

4.22 TELECOMS ENGINEERING	

NR/L2/TEL/30003	Immunity Test Requirements for Lineside Communications	Compliance	Replaces
	Systems Issue 4; Dec 16	04/03/17	NR/L2/TEL/30003 lss 3; Jun 09

Network Rail's overhead AC electrification infrastructure can induce interference into lineside copper telecommunications cables. This process provides the methodology to test telecommunications equipment and systems for performance suitability when connected to these copper cables with induced interference.

NR/L2/TEL/30022	Engineering Assurance Arrangements for Communications	Compliance	<b>Replaces</b>
	Engineering Schemes and Services Issue 7; Jun 11	03/09/11	NR/L2/TEL/30022 Iss 6; Mar 10

To define procedures for the technical acceptance requirements for changes to the infrastructure to telecommunications schemes and services.

NR/L2/TEL/30025	Standby Power Supply Requirements for Telecommunications	Compliance	Replaces
	Equipment Issue 5; Dec 17	03/03/18	NR/L2/TEL/30025 lss 4; Sep 09

This specification sets out requirements for the provision of a standby power supply to enable Network Rail owned operational telecommunications equipment to continue to operate for a given period after the loss of the normal or primary power supply source.

NR/L2/TEL/30028 Installation of Operational Telecommunications Equipment Issue 3; Mar 10	<b>Compliance</b> 06/03/10	Replaces NR/SP/TEL/30028 Iss 2; Oct 05
---	----------------------------	---

This specification in support of NR/L1/TEL/30029 sets out the minimum requirements for the management of installation of Operational Telecommunications equipment on Network Rail Infrastructure. These requirements are based on Railway Group Standard GK/RT0208.

NR/L2/TEL/30033	Inspection and Surveillance of Telecommunications	Compliance	Replaces
	Engineering Activities Issue 7; Mar 10	06/03/10	NR/L2/TEL/30033 Iss 6; Jun 08

This specification is intended to verify that maintenance contractors are effective in the application of group and company standards and have a suitable understanding of the maintenance requirements

This standard details the design requirements for a lightning protection and earthing system (LP&ES) for permanent radio mast or tower structures located on Network Rail land, property or TOC leased land to minimise the risk to personnel and equipment.

NR/L2/TEL/30036	Booster Transformer Outages: Managing the Consequences	Compliance	Replaces
	for Telecommunication Systems Issue 4; Aug 08	26/08/08	NR/SP/TEL/30036
			les 3. Apr 06

This specification details the actions to be taken during a booster transformer outage to protect staff from the possibility of receiving an electric shock from contact with telecoms cables or circuits connected to them.

NR/L2/TEL/30066	Clearance from Fixed Radio Frequency Transmitters	Compliance	Replaces
	Issue 8; Dec 20	06/03/21	NR/L2/TEL/30066 lss 7; Mar 10

This standard specifies the maximum allowable radio frequency field strength of fixed installation of radio frequency transmitters to: a) Protect Network Rail workers and contractors on Network Rail property

b) Protect passengers, and

c) Limit Radio Frequency (RF) interference for the operation of trackside systems.

NR/L2/TEL/30067	The Transmission of Safety Related Information Issue 2; Dec 11	Compliance	Replaces
		03/03/12	NR/L2/TEL/30067 lss 1; Jun 11

This standard specifies control measures to reduce risks associated with the transmission of Safety Related Information across Network Rail Communications Infrastructure and independently owned infrastructure so far as is reasonably practicable (SFAIRP).

NR/L2/TEL/30069	Specification for the Inspection and Minor Maintenance of	Compliance	Replaces
	Lineside S&T Cable Routes Issue 2; Mar 09	05/09/09	NR/WI/TEL/30069 lss 1; Jun 06

This telecoms maintenance instruction defines the inspection and minor maintenance requirements for S&T lineside cable routes so that they can be kept in good order to suitably protect the cables within.

NR/L2/TEL/30070	Specification for the Maintenance of Telecoms Copper Cables	Compliance	Replaces
	Issue 2; Mar 09	05/09/09	NR/WI/TEL/30070 Iss 1; Jun 06

This telecoms maintenance instruction defines the maintenance requirements for copper cables in use on Network Rail infrastructure.

NR/L2/TEL/30072	Specification for the Maintenance of DOO(P) CCTV, Guard-	Compliance	Replaces
	Assisted CCTV and DOO Mirror Systems Issue 3; Dec 12	02/03/13	NR/L2/TEL/30072 lss 2; Mar 09

This standard defines the maintenance requirements for DOO CCTV(Driver Only Operated Closed Circuit television) guard-assisted and DOO mirror systems used on Network Rail infrastructure.

4.22 TELECON	IS ENGINEERING		TEL Level 2
NR/L2/TEL/30075	Specification for the Maintenance of Electro-mechanical Concentrators Issue 2; Mar 09	<b>Compliance</b> 05/09/09	<b>Replaces</b> NR/WI/TEL/30075 lss 1; Jun 06
This instruction defines	the maintenance requirements for electro-mechanical concentrator	s used by Network	Rail.
NR/L2/TEL/30078	Specification for the Maintenance of Network Control Processor Systems Issue 2; Mar 09	<b>Compliance</b> 05/09/09	Replaces NR/WI/TEL/30078 lss 1; Jun 06
This instruction defines	the maintenance requirements for Network control processor system	ms in use on Netwo	ork Rail infrastructure.
NR/L2/TEL/30085	Specification for the Maintenance of Electronic PABX Concentrators Issue 2; Mar 09	<b>Compliance</b> 05/09/09	<b>Replaces</b> NR/WI/TEL/30085 lss 1; Jun 06
This instruction defines	the maintenance requirements for Electronic PABX concentrators u	ised by Network Ra	il.
NR/L2/TEL/30086	Specification for the Maintenance of Telecoms Digital Transmission Systems Issue 3; Dec 12	Compliance 02/03/13	<b>Replaces</b> NR/L2/TEL/30086 Iss 2; Mar 09
This telecoms maintena infrastructure.	ance instruction defines the maintenance requirements form telecon	ns digital transmissi	on systems in use on Network Rail
NR/L2/TEL/30087	Specification for the Maintenance of UHF Spot Scheme and Marine Radio Systems Issue 2; Mar 09	<b>Compliance</b> 05/09/09	Replaces NR/WI/TEL/30087 lss 1; Jun 06
This instruction defines	the maintenance requirements for UHF spot and marine radio syste	em in use on Netwo	ork Rail infrastructure.
NR/L2/TEL/30094	Installation of Telecommunications Equipment and Systems Issue 2; Mar 10	Compliance 06/03/10	Replaces NR/SP/TEL/30094 Iss 1; Jun 06
	pport of Company Standard NR/L1/TEL/30029 - Telecoms Installation communications equipment on Network Rail infrastructure through the		
NR/L2/TEL/30095	Specification for the Maintenance of Radio Electronic Token Block Telecoms Equipment Issue 2; Mar 09	<b>Compliance</b> 05/09/09	<b>Replaces</b> NR/WI/TEL/30095 lss 1; Jun 06
This instruction defines	the telecoms maintenance requirements for Radio Electronic Toker	Block in use on Ne	etwork Rail infrastructure.
NR/L2/TEL/30097	Specification for the Maintenance of Lineside Plug Points and Tunnel Emergency Communication Systems (Pinch Wires) Issue 2; Mar 09	<b>Compliance</b> 05/09/09	<b>Replaces</b> NR/WI/TEL/30097 Iss 1; Jun 06
	ance instruction defines the maintenance and functional testing that gency communications systems (excludes Severn Tunnel installatio		res for their lineside telephone plug
NR/L2/TEL/30098	Testing and Commissioning of Telecommunications Equipment and Systems Issue 2; Aug 08	<b>Compliance</b> 26/08/08	<b>Replaces</b> NR/SP/TEL/30098 Iss 1; Feb 06
	pport of Company Standard NR/CS/TEL/30092 Telecommunication e testing and commissioning of telecoms assets on Network Rail con		
NR/L2/TEL/30105	Compliance with Fixed Telecoms Network Design Criteria Issue 2; Dec 10	Compliance 04/12/10	Replaces NR/SP/TEL/30105 lss E1; Feb 07
	lates the use of Fixed Telecoms Network design criteria for projects etwork Rail infrastructure	supplying telecoms	
NR/L2/TEL/30110	Specification for the Maintenance of CCTV Cameras Issue 2; Mar 09	Compliance 05/09/09	Replaces NR/WI/TEL/30110 lss 1; Aug 06
This instruction defines SFO.	the requirements for an inspection regime by the telecoms maintair	ners of CCTV came	ras used by Network Rail and/or th
NR/L2/TEL/30111	Specification for the Maintenance of CCTV Monitoring Equipment Issue 2; Mar 09	<b>Compliance</b> 05/09/09	<b>Replaces</b> NR/WI/TEL/30111 Iss 1; Aug 06
This instruction defines Rail and/or the SFO.	the requirements for an inspection regime by the telecoms maintain	ners of CCTV monit	oring equipment used by Network

Network Rail Standards

4.22 TELECOMS ENGINEERING	
4.22 TELECONS ENGINEERING	

NR/L2/TEL/30115	Specification for the Maintenance of CCTV Video Recorders Issue 2; Mar 09	Compliance 05/09/09	Replaces NR/WI/TEL/30115 lss 1; Aug 06
This instruction defines and/or the SFO.	the requirements for an inspection regime by the telecoms maintain		
NR/L2/TEL/30121	Specification for the Maintenance of Recorded Announcement Equipment Issue 2; Mar 09	<b>Compliance</b> 05/09/09	Replaces NR/WI/TEL/30121 Iss 1; Aug 06
This instruction defines Network Rail and/or the	the requirements for an inspection regime by the telecoms maintain sFO.	ers of recorded anr	ouncement equipment used by
NR/L2/TEL/30122	Specification for the Maintenance of Electronic PABX Switches Issue 2; Mar 09	<b>Compliance</b> 05/09/09	Replaces NR/WI/TEL/30122 Iss 1; Aug 06
The purpose of maintai they become service af	ning PABX switches is to decrease the incidence of failures through fecting.	deterioration and to	identify potential failures before
NR/L2/TEL/30124	Specification for the Maintenance of GSM-R Radio BTS, BSC, TCU, Repeater & IVRS Equipment Issue 2; Dec 12	Compliance 02/03/13	Replaces NR/L2/TEL/30124 Iss 1; Mar 09
The purpose of maintai failures before they bec	ning and testing these radio systems is to decrease the incidence of some service affecting.	failures through de	terioration and to identify potential
NR/L2/TEL/30125	Communications with Electrical Control Rooms - ETD Network Testing Specification Issue 1; Mar 09	<b>Compliance</b> 05/09/09	Replaces New at Issue 71
	the requirements for the functional testing of the 17x short code dial n either by Network Rail's own operational switches or those provide		
NR/L2/TEL/30126	Specification for the Maintenance of Analogue Transmission Systems Issue 1; Mar 10	<b>Compliance</b> 06/03/10	<b>Replaces</b> New at Issue 75
This telecoms maintena Rail infrastructure.	ance instruction defines the maintenance requirements for Telecoms	Analogue Transmis	sion systems in use on Network
NR/L2/TEL/30127	GSM-R Air Interface Functionality, Availability Management and Compliance Validation Issue 4; Jun 18	Compliance 02/09/18	Replaces NR/L2/TEL/30127 Iss 3; Mar 10
	es how the technical and operational functionality of the Global Syste ured throughout its operational life.	em for Mobile Comr	nunications (Rail) (GSM-R) system
NR/L2/TEL/30130	Electronic Visual Customer Information Systems Issue 3; Sep 09	Compliance 02/11/09	<b>Replaces</b> NR/L2/TEL/30130 Iss 2; Aug 08
These minimum standa	the minimum requirements that shall be met by electronic visual cust rds have been defined to meet statutory requirements and to ensure locations and by different contractors/suppliers.		
NR/L2/TEL/30132	Asset Management of Station Information and Surveillance Systems (SISS) Issue 1; Jun 11	Compliance 03/09/11	Replaces New at Issue 80
	ndard is to define the process to be undertaken when a change is m I by Network Rail on any Franchised or managed station.	ade to any part of th	ne 'Station Information Security
NR/L2/TEL/30134	Design and Installation Requirements for Public Announcement, Voice Alarm and Long Line Public Announcement Systems Issue 2; Sep 09	Compliance 05/12/09	Replaces NR/L2/TEL/30134 Iss 1; Dec 07
This standard details th infrastructure.	e requirements for public announcement, voice alarm and long line	public announceme	nt systems on Network Rail
NR/L2/TEL/30135	Video Surveillance Systems (VSS) Issue 5; Sep 20	<b>Compliance</b> 05/12/2020	Replaces NR/L2/TEL/30135 lss 4; Dec 19
	a minimum performance level for high quality Video Surveillance Sy at crime, terrorism and disorder.	stems (VSS) to imp	rove passenger safety, station

4.22 TELECOMS	ENGINEERING
---------------	-------------

NR/L2/TEL/30136	Testing Requirements - Security CCTV Issue 1; Jun 09	Compliance	Replaces
		05/00/00	Now of Joour 70

This Standard, in support of NR/L2/TEL/30098 – Testing and Commissioning of Telecommunications Equipment and Systems, details the tests that are required to be carried out on a Security CCTV installation that falls under the scope of NR/L1/TEL/30092, Telecommunication Testing and Commissioning Procedure.

NR/L2/TEL/30141	Tunnel Emergency Communication Wire Product	Compliance	Replaces
	Specification Issue 1; Jun 10	04/09/10	New at Issue 76

This document details the parameters which Tunnel Emergency Communication wires shall be assessed to demonstrate their suitability to be used on Network Rail's infrastructure.

NR/L2/TEL/30143 Line Side Telephones Product Specification Issue 1; Jun 10	Compliance 04/09/10	Replaces New at Issue 76
--	------------------------	-----------------------------

Provides a reference for line side telephone product specification proposed for operational communications.

NR/L2/TEL/30146	Product Specification for UMTS, GSM and GSM-R Modems	Compliance	Replaces
	Issue 2; Dec 10	04/12/10	NR/L2/TEL/30146 Iss 1; Sep 10

Provides requirements and guidance for the selection of a UMTS/GSM/GSM-R modem capable of transmitting speech and/or data to a defined control point via the public UMTS/GSM/GPRS networks, or via Network Rail's GSM-R network.

NR/L2/TEL/30147	Product Specification for Wireless Connectivity Solutions	Compliance	Replaces
	Issue 1; Sep 10	04/09/10	New at Issue 77

Provides requirements and guidance for the selection of wireless devices exempt of product acceptance requirements.

NR/L2/TEL/30151	Design and Installation of Station Cabling Issue 1; Dec 10	Compliance	Replaces
		05/03/11	New at Issue 78

The purpose of this standard is to promote better cabling standards on stations. Its aims are to deploy best practice, to encourage standardisation, to promote fitness for purpose and longevity, to provide for future needs and to produce visually pleasing station cabling. Through this standard, Network Rail as the Infrastructure Manager or Landlord sets out the telecom cabling requirements for all stations owned by Network Rail, including franchised stations.

NR/L2/TEL/30156	Functional Requirements for Safety Related Communications	Compliance	Replaces
	Equipment for On Track Plant Working Issue 1; Dec 11	03/03/12	New at Issue 82

Provides technical requirements and guidance for the selection of a full duplex voice communication system to allow conference style communication, which can be utilised during On Track Plant (OTP) activities, such as Tandem Lifting. There is a requirement for such a system during safety critical OTP operations where constant communication between machinery & its operators are essential. The specification must be used as a part of wider suite of documentation describing the equipment and processes forming a safe system of work.

NR/L2/TEL/30160	Specification for Optical Fibre Network Design	Compliance	Replaces
	Issue 2; Mar 17	03/09/11	NR/L2/TEL/30160 lss 1; Jun 11

The purpose of this standard is to set out the principles and considerations to be taken into account for additions to, or modifications of, Network Rail's optical fibre infrastructure with the objectives of maximise its potential capacity and applying a consistent approach that will perpetuate reliability, availability and maintainability.

NR/L2/TEL/30161	Supply of Optical Fibre Patchcord and Pigtail Assemblies	Compliance	Replaces
	Issue 1: Jun 11	03/09/11	New at Issue 80
		03/03/11	New at 15500 00

This standard sets out the technical requirements that optical patchcords and pigtails procured for use in Network Rail's optical fibre telecommunications network shall meet.

NR/L2/TEL/30175	Ethernet Services Commissioning Tests Issue 1; Mar 20	Compliance	Replaces
		06/06/20	New at Issue 115

This document details the tests which enable Ethernet transport circuits and Ethernet services on Network Rail's packet-based transmission networks to be commissioned uniformly and provide assurance that the services are fit for handover to operations.

NR/L2/TEL/30182	Specification for Secure Configuration and Management	Compliance	Replaces
	of Network Rail Telecom Internet Protocol (IP) Networks,	01/06/19	NR/L2/TEL/30182 lss 1; Mar 17
	Systems and Devices Issue 2: Mar 19		

The purpose of this standard is to specify the application of security controls required to protect Network Rail Telecom Internet Protocol (IP) networks in order to manage security risks to IP networks, network devices and connected systems throughout their operational lifecycle.

4.22 TELECO	MS ENGINEERING		TE Level	
NR/L2/TEL/30184	Specification for Network Rail Telecoms Systems Architecture, Technical Design and Test Assurance Issue 1; Jun 17	<b>Compliance</b> 02/09/17	Replaces New at Issue 104	
and Test Assurance a	2 Specification is to set the necessary standards and controls to be a ctivities required for business capability deployment, capability uplift systems (OSS) applications and/or IT infrastructure.			
NR/L2/TEL/30185	Principles for Operational Telecommunications, Signalling and E&P Sub-Access Internet Protocol Networks Issue 1; Jun 19	<b>Compliance</b> 07/09/19	Replaces New at Issue 112	
<ul> <li>This principles document defines a set of consistent rules for the design of sub-access telecommunication networks to support Operational Railway Systems or Applications allowing:</li> <li>consistent end-to-end architecture and configuration;</li> <li>remotely managed and monitored networks;</li> <li>consistent Internet Protocol (IP) address usage and management;</li> <li>consistent products and product life cycles; and</li> <li>modelled end-to-end services and infrastructure in a Telecommunications Network Assets tool.</li> </ul>				
NR/L2/TEL/31001	Telecom Maintenance Testing & Fault Investigation Process Issue 4; Mar 18	Compliance 02/06/18	Replaces NR/L2/TEL/31001 lss 3; Dec 09	
associated with Movir Axle Counters, SCAD	elecom Maintenance Testing & Fault Investigation Process handbook ng Train / Loss of /miscommunication of voice and data transmission (A) by making certain the fundamental causes of safety related telect equipment is returned to service in a safe and controlled manner and	for Safety and Ope	erational Critical Services (e.g. SSI, ures are identified and through	
NR/L2/TEL/31002	Maintenance of Telecommunications Equipment Issue 5; Jun 18	<b>Compliance</b> 01/09/18	<b>Replaces</b> NR/L1/TEL/30093 lss 3; Mar 10, NR/L2/TEL/31002 lss 4; Mar 10	
This specification sets equipment used by N	s out the maintenance and management responsibilities for persons etwork Rail.	engaged in the mai	intenance of telecommunication	
NR/L2/TEL/31107	Limits and Test Method of Induced Voltages on Telecommunications Cables due to Electrification Systems Issue 2; Mar 10	<b>Compliance</b> 06/03/10	Replaces NR/L2/TEL/31107 Iss 1; Jun 09	
	the test limits and test methods for induced voltages on copper tele d credible failure modes. <i>Content</i>	communications ca	bles due to AC electrification	
NR/L2/TEL/31108	Specification for B.T. Circuits – Procurement Requirements Issue 3; Mar 10	<b>Compliance</b> 06/03/10	<b>Replaces</b> NR/L2/TEL/31108 lss 2; Aug 08	
	the requirements to be used when BT circuits are procured by Network traction electrification control systems.	vork Rail for use in s	signalling, operational	
NR/L2/TEL/31111	Design and Installation Requirements for Driver Only Operation (Passenger) Systems Issue 3; Jun 11	Compliance 02/07/11	<b>Replaces</b> NR/L2/TEL/31111 Iss 2; Dec 09	
	ort of NR/L1/TEL/30100 – Telecoms Design, mandates the requirem letwork Rail infrastructure when this is the chosen method of train dis		of Driver Only Operation (DOO)	
NR/L2/TEL/31114	Product Specification For Telecoms Jumper Wire Issue 1; Dec 08	Compliance 01/03/09	Replaces New at Issue 70	
This specification deta infrastructure.	ails the requirements for single twisted pair telecommunications jump	per wire which is su	itable for use on Network Rail's	
_	Level 3	_		
NR/L3/TEL/0022	Preventive Maintenance of Operational Telecoms Assets Issue 3; Mar 10	Compliance 06/03/10	Replaces NR/L3/MTC/TE0022 Iss 2; Aug 08	

The purpose of this document is to define the roles and responsibilities in the planning of routine maintenance activities of telecom assets to fit in with the national planning process and timescales. It applies to Network Rail maintenance staff.

4.22 TELECOMS ENGINEERING	TEL
	Level 3

NR/L3/TEL/0023	Management of SINCS Records for Telecoms Assets	Compliance	Replaces
	Issue 3; Mar 10	26/08/08	NR/L3/MTC/TE0023
			lee 2: Aug 08

The purpose of this procedure is to define the management of the SINCS sign off process for telecoms assets maintained by Network Rail maintenance staff.

NR/L3/TEL/0092	Process for the Disconnection and at Risk Process for	Compliance	Replaces
	Telecom Bearer Circuits and Systems	02/09/17	NR/L3/TEL/0092 lss 4; Jun 11
	Issue 5: Jun 17		

The purpose of this standard is to define the processes to be followed and the requirement to reach a clear understanding when applying for and agreeing the method of temporary handover/ hand-back of Network Rail telecom assets or on any other equipment that can affect operational telecoms equipment that may carry safety critical circuits between NRT and authorised site engineer. Application of the process minimises the risk to the safety of the operational railway and personal injury to staff and customers of the railway.

NR/L3/TEL/30005	Working at Height When Accessing Telecoms Assets	Compliance	Replaces
	Issue 1; Dec 19	07/03/2020	New at Issue 114

This instruction defines the maintenance requirements for optical fibre cables and fibre terminations in use on Network Rail telecoms infrastructure.

(Includes PowerPoint Awareness Brief and Technical Brief)

NR/L3/TEL/30071	Specification for the Maintenance of Telecoms Optical Fibre	Compliance	Replaces
	Cables Issue 3; Sep 11	03/09/11	NR/L2/TEL/30071 Iss 2; Mar 09

The purpose of this standard is to provide a process for safe access and working practices when working on telecom assets where Working at Height Regulations 2005 apply.

NR/L3/TEL/30074	Specification for the Maintenance of Telecommunication Earths and Screening Systems Issue 3; Sep 11	<b>Compliance</b> 03/09/11	<b>Replaces</b> NR/L2/TEL/30074 Iss 2; Mar 09

This instruction defines the maintenance requirements for telecoms earths and screening systems in use on Network Rail infrastructure.

NR/L3/TEL/30076	The Maintenance of Processor Controlled Concentrators	Compliance	<b>Replaces</b>
	Issue 3; Mar 18	02/06/18	NR/L2/TEL/30076 Iss 2; Mar 09
	Issue 3; Mar 18	02/06/18	NR/L2/TEL/30076 lss 2; Mar 09

This instruction directs the maintainer to the requirements for the maintenance of processor controlled concentrators in use within Network Rail. It is intended to maintain the required availability and manage the asset life efficiently; this is intended to mitigate the risk of loss of or miscommunication at level crossings.

NR/L3/TEL/30077	Specification for the Maintenance of Cable Distribution	Compliance	Replaces
	Frames and Location Cases Issue 3; Sep 11	03/09/11	NR/L2/TEL/30077 lss 2; Mar 09

This telecoms maintenance instruction defines the maintenance and inspection requirements for telecommunications cable distribution frames, distribution cases and location cases used for cable terminations in use on Network Rail infrastructure.

NR/L3/TEL/30081	Work Instruction for the Maintenance of Telecommunication	Compliance	Replaces
	Power Plant, Batteries, Inverters and Uninterruptible Power	03/03/18	NR/L2/TEL/30081 lss 3; Jun 14
	Supplies Issue 4; Dec 17		

The purpose of the document is to set out the requirements for maintaining and testing telecoms power plant, inverters, batteries and uninterruptible power supplies in order to decrease the incidence of failures through deterioration and to identify potential failures before they become service affecting.

NR/L3/TEL/30082	Work Instruction for the Maintenance of Voice Recorders	Compliance	Replaces
	Issue 4; Jun 17	02/09/17	NR/L2/TEL/30082 lss 3; Jun 11

The purpose of this standard is to mandate the maintenance requirements for voice recorders in use on Network Rail telecoms infrastructure.

NR/L3/TEL/30088	Radio Structure Inspections and Maintenance of Antenna Systems and Feeders Issue 5; Dec 19	<b>Compliance</b> 06/06/2020	<b>Replaces</b> NR/L3/TEL/30088 lss 4; Dec 16
-----------------	---	------------------------------	--

The purpose of this document is to specify a set of maintenance requirements designed to provide assurance to the asset owners that the equipment will achieve its required availability and asset life.

NR/L3/TEL/30090	Inspection of Telecoms Equipment Rooms Issue 4; Jun 18	Compliance	Replaces
		01/09/18	NR/L3/TEL/30090 lss 3; Sep 11

The purpose of this standard is to mitigate the risks associated with the condition and environment in which Network Rail Telecom (NRT) assets are housed by mandating checks and methods of recording to allow better visibility and rapid rectification.

## 4.22 TELECOMS ENGINEERING

	<b>Compliance</b> 06/03/10	Replaces NR/L3/TEL/30105 lss 2; Aug 08
--	-------------------------------	---

This work instruction in support of NR/SP/TEL/30094 - "Installation of telecoms equipment and systems", mandates the requirements for the installation of operational voice recorders on Network Rail infrastructure which are used to record operational voice circuits.

NR/L3/TEL/30106	Installation of Lineside Telephones Issue 2; Aug 08	Compliance 26/08/08	Replaces NR/WI/TEL/30106
			lss 1; Jun 06

This work instruction in support of NR/SP/TE/30094 – "Installation of telecommunications equipment and systems", mandates the installation requirements for the installation of lineside telephones on Network Rail infrastructure.

NR/L3/TEL/30108	Work Instruction for the Manual Installation of	Compliance	Replaces
	Telecommunications Cables Issue 1; Aug 07	01/10/07	

This document sets out the principles to be adopted when installing all types of telecommunications cables by hand pulling techniques or the use of motorised winches.

NR/L3/TEL/30123	Communications with Emergency Services - ETD Network	Compliance	Replaces
	Testing Procedure Issue 2; Jun 19	07/09/19	NR/WI/TEL/30123 lss 1; Dec 06

This instruction defines the requirements for the functional testing of the emergency facilities provided on Network Rail telecoms infrastructure or that provided to Network Rail under contractual agreements. The testing of emergency calls assures connection to the emergency operator can be successfully established and the correct location of calling party is recorded on the emergency operator database.

NR/L3/TEL/30133	Asset Condition Assessments for Telecoms Renewals &	Compliance	Replaces
	Enhancement Planning Issue 2; Jun 18	01/09/18	NR/SP/TEL/30133 Iss 1; Apr 07

The purpose of this business process is to define the methodology by which information is to be gathered during asset condition assessment of Telecoms Assets to mitigate the risk associated with management of a large portfolio of assets by considering the asset maintainability, operability, condition, reliability, policy and Route requirements in prioritisation of renewal interventions across the portfolio.

NR/L3/TEL/30162	Work Instruction for Jointing, Terminating and Testing	Compliance	Replaces
	Optical Fibre Cables Issue 2; Mar 17	03/06/17	NR/L2/TEL/30162 lss 1; Jun 11

This standard sets out the specific requirements and parameters for jointing, terminating and site acceptance testing of optical fibre cables that comprise, or connect to, Network Rail's optical fibre infrastructure.

Includes Excel Content

NR/L3/TEL/30170	Work Instruction for the Maintenance of Public Address	Compliance	Replaces
	Voice Alarm (PAVA) Equipment Issue 2; Sep 19	07/12/19	NR/L3/TEL/30170 lss 1; Dec 16

The purpose of this document is to manage the risk arising from the failure of Public Address Voice Alarm (PAVA) equipment by providing a process for a set of periodic tests to assure that the asset is fit for purpose.

NR/L3/TEL/30175	Ethernet Services Commissioning Tests Issue 1; Mar 20	Compliance	Replaces
		06/06/20	New at Issue 115

This document details the tests which enable Ethernet transport circuits and Ethernet services on Network Rail's packet-based transmission networks to be commissioned uniformly and provide assurance that the services are fit for handover to operations.

NR/L3/TEL/30181	Telecommunications Maintenance Work Instructions	Compliance	Replaces
	Handbook Issue 5; Dec 20	06/03/2021	See below

**Replaces:** NR/L2/TEL/30117 Iss 2, NR/L2/TEL/30119 Iss 2, NR/L2/TEL/30121 Iss 2, NR/L2/TEL/30120 Iss 2, NR/L3/TEL/30181 Iss 4 This document specifies work instructions for maintenance activities on Network Rail telecoms equipment. This contributes to reducing the risk of equipment failure.

NR/L3/TEL/30181/	Title	Issue	Issue Date
001	Netrix Switch	1	Mar 2016
002	Thameslink Cisco Layer 2/3 Switches	1	Mar 2016
004	FTNx Infinera Maintenance	1	Mar 2016
005	Northgate Call Touch	1	Mar 2016
006	GSM-R/GSM Lineside Telephones	1	Jun 2018
007	CISCO Unified Communications Manager and BT Trader Turret Server System	2	Sep 2020
008	BT Trader Board and HMI backup telephone Maintenance	2	Sep 2020
009	Maintenance of Telecoms Cable/Equipment Housings	1	Dec 2019

## 4.22 TELECOMS ENGINEERING

NR/L3/TEL/30181/	Title	Issue	Issue Date
011	Maintenance of Operational Telephones	1	Sep 2020
012	Maintenance of GSM-R Fixed Terminal Sub-system (Dicora)	1	Sep 2020
013	Maintenance of Whiteley PETS	1	Sep 2020
018	Maintenance of Clocks	1	Sep 2020
019	Maintenance of Customer Information System Control Equipment	1	Sep 2020
021	Maintenance of Help Points	1	Dec 2020
022	Maintenance of Customer Information Displays	1	Sep 2020
023	Maintenance of Public Address PCs and Recorded Announcement Equipment	1	Dec 2020
024	Maintenance of Public Address Systems	1	Dec 2020

 
 NR/L3/TEL/31103
 Energisation of Commercial and Operational Radio Antenna Systems Issue 3; Mar 10
 Compliance 06/03/10
 Replaces

 NR/L3/TEL/31103 Iss 2; Aug 08

This Work Instruction specifies the requirements for testing new and upgraded radio antenna systems for compliance with the electric field limits specified in NR/L2/TEL/30066 prior to introducing the system into service.

NR/L3/TEL/31104	Process for Managing Telecoms Software/Hardware Changes	Compliance	Replaces
	Issue 4; Mar 21	05/06/21	NR/L3/TEL/31104 lss 3; Mar 10

The standard mandates a process for all software and hardware changes to existing telecommunications equipment and services. These changes need to be carried out in a structured, controlled manner to minimise the risks to safety and performance.

NR/L3/TEL/33000	Document Index for In-sourcing of Thales Issue 3; Jun 10	Compliance	Replaces
		05/06/10	NR/L3/TEL/33000 lss 2; Jun 09

This document lists the master index of former Thales documentation that has been transferred into Network Rail as part of the in-sourcing project.

NR/L3/TEL/33001	Document Index for Transfer of Stoke Telecoms Engineering	Compliance	Replaces
	Centre Staff from the FTN/GSM-R Project Issue 1; Mar 10	06/03/10	New at Issue 75

This document lists the master index of former FTN/GSM-R documentation that has been transferred into Infrastructure Maintenance. These documents have been updated and are presently published on the Telecoms Technical Documentation pages of Connect.

NR/L3/TEL/40047	Process for the Management of Safety Related Reports for	Compliance	Replaces
	Telecoms Failures Issue 4; Mar 21	06/03/21	NR/L3/TEL/40047 Iss 3; Sep 20

This process contains the hazard index system of safety related failures of telecommunications equipment and services, owned by Network Rail or provided by third parties for railway operational purposes.

testing and commissioning procedure". Testing Requirements - Public Emergency Telephone Systems Issue 1; Apr 06 Replaces This work instruction in support of NR/SP/TEL/30098 - "Testing and commissioning of telecommunications equipment and systems" details the NR/WI/TEL/30104 Testing Requirements - Signal Box Concentrator Issue 1; Apr 06 Replaces This work instruction in support of NR/SP/TEL/30098 - "Testing and commissioning of telecommunications equipment and systems" Wiring of Copper Telecoms Terminations Issue 1; Apr 05 Replaces Guidance Notes (including Codes of Practice) Office Telephone System Installations Issue 2; Apr 06 Replaces RT/E/C/30037 Iss 1; Aug 03 This Code of Practice provides information on details to be considered when designing, configuring and installing telephone systems in Network Loudspeaker Selection for PA and VA Systems Issue 1; Dec 09 Replaces New at Issue 74 NR/GN/TEL/30138 Buried Cable Route and Cable Route Through Station Platform Issue 1; Mar 10 Replaces NR/GN/TEL/30140 Telecom Cable and Route Installation Issue 1; Jun 10 Replaces New at Issue 76 This document provides guidance to the installation of telecom cables and telecoms cable route. Overview of Electromagnetic Coupling Between Traction Systems and NR/GN/TEL/31106 Replaces Telecommunications Cables Issue 1: Jun 09 New at Issue 72 This guidance note provides an overview of the coupling between traction current and induced voltages on lineside cables and the effects this has on personal safety, and equipment malfunction.

NR/GN/TEL/31109	Telecoms Back Up Power Selection Guidance Issue 1; Aug 08	Replaces New at Issue 69
This document aims t	a avalain at a fairly generic level the functions of the various different power r	lant systems used by telecome and provide

document aims to explain at a fairly generic level the functions of the various different power plant systems used by telecoms and provide some guidance in compiling the required systems from the approved modules.

Replaces

### Work Instructions

#### NR/WI/TEL/30102 Testing Requirements - Operational Voice Recorders Issue 1; Feb 06

This work instruction, in support of NR/SP/TEL/30098 - "Testing and commissioning of telecommunications equipment and systems", details the tests that are required to be carried out on a voice recorder installation that falls under the scope of NR/CS/TEL/30092, "Telecommunication

### NR/WI/TEL/30103

tests that are required to be carried out on a public emergency telephone system installation that falls under the scope of NR/CS/TEL/30092 - "Telecommunication testing and commissioning procedure".

details the tests that are required to be carried out on a telephone concentrator installation that falls under the scope of NR/CS/TEL/30092, "Telecommunication testing and commissioning procedure.

### RT/E/WI/00113

The purpose of this standard is to ensure that all Network Rail employees, contractors and maintenance employees who are responsible for the installation and maintenance of infrastructure telecommunications cables are aware of the fundamental principles that shall be adhered to regarding: cable terminations, distribution frame labelling and circuit jumpering.

### NR/GN/TEL/30037

Rail offices. Its purpose is to provide comprehensive advice on all aspects of telephone system design and installation and to recommend a standardised approach from initial work requests to complete telephone system and peripheral equipment installations.

NR/GN/TEL/30065	Guidance Note for the Management of Safety Related Reports for Telecoms	Replaces
	Failures Issue 3; Jun 08	lss 2; Dec 05

The purpose of this guidance note is to provide information, help and worked examples to Network Rail and its contractors to ensure compliance with Network Rail specification NR/SP/TEL/30047.

# NR/GN/TEL/30137

This document provides guidance for the selection of loudspeakers for PA and VA. It does not provide any detailed design guidance for system installation. It supports NR/L2/TEL/30134 which mandates the Design and Installation requirements.

		New at Issue 75
This document provid routes through station	es guidance to the Principal Contractor for the provisioning of new lineside cable route platforms.	s buried in the cess as well as cable
NR/GN/TEL/30139	The Survey and Design of Telecoms Cable and Route Issue 1; Mar 10	Replaces New at Issue 75
This document provid	es guidance to the design and surveying of telecom cables and telecoms cable route.	

### **Special Inspection Notices**

 
 NR/SIN/092
 STS Concentrator Auto Line Card Issue 2; Aug 08
 Compliance 26/08/08
 Replaces

 NR/SIN/092 Iss 1; Apr 06

To address two separate technical issues affecting the STS Auto Line card when used to terminate either a Whiteley PETS system or BT exchange lines.

.23 TRACK EN			
	Specifications (including Procedu	ires)	
NR/SP/TRK/0133	Control of Wheel Impact Forces Issue 3; Jun 06	Compliance	<b>Replaces</b> RT/LS/P/030 lss E2; Dec 00
This specification ma	ndates the action to be taken when vertical wheel-rail forces exceed 2	200kN due to wheel	flats or other vehicle irregularities.
NR/SP/TRK/1110	Qualification and Certification of NDT Personnel Written Practice – Ultrasonic Testing Issue 1; Feb 06	Compliance 01/06/07	Replaces
who perform non-des	establishes the control and administration system for the training, exa tructive testing (NDT) on Network Rail infrastructure. 473 / ISO 9712 and guidelines laid down in SNT-TC-1A (01).	imination and certifi	ication programme for personnel
NR/SP/TRK/8011	Management of Pan 8 and Lockspiked Track Issue 1; Dec 05	Compliance	Replaces
	spike is difficult to detect as it tends to occur beneath the baseplate. Tean 8 and other lockspiked track.	Therefore the follow	ring specification must be applied to
NR/SP/TRK/9003	Installation and Maintenance of Longitudinal Timbers Issue 1; Dec 05	Compliance	Replaces
	vides direction on the installation, maintenance and inspection of long rements on design matters. Requirements for the installation, mainten		
RT/CE/P/018	Requirements for the Operation of the Dynamic Track Stabilise to Structures Issue 1; Aug 97	er on or Adjacent	Replaces
	es the procedures to be followed to permit the use of the dynamic trac to ensure the integrity of structures is safeguarded. 100	k stabiliser and the	limitations on its use over or
RT/CE/P/027	Use of Ballast Gluing to Increase the Lateral Resistance of Tra Issue 1; Jan 96	ick	Replaces
This procedure sets on Responds to GC/RT5	out the Network Rail's policy on ballast gluing as means of providing in 014	creased lateral res	traint of the permanent way.
RT/CE/S/002	Serviceable Rail for use in Running Lines and Sidings Issue 2;	Aug 99	<b>Replaces</b> RT/CE/S/002 Iss 1A; Oct 97
This specification give solated defects. Responds to GC/RT5	es the requirements for the selection and use of serviceable rail in join	ited and welded ap	plications, and for replacement of
RT/CE/S/008	Saw and Disc Cutting and Drilling of Rail Issue 2; Feb 98		<b>Replaces</b> RT/CE/S/008 lss 1; Feb 95
This specification give factory and site situat Responds to GC/RT5		v- or disc-cut rail er	ids and for holes drilled in rails, both
RT/CE/S/009	Track Ballast Returned by Automatic Ballast Cleaners Issue 1;	Jul 96	Replaces
physical properties a	es the requirements for track ballast returned directly to the track by u nd test. . Responds to GC/RT5014	se of ontrack auton	natic ballast cleaners, including
RT/CE/S/014	Rail Testing – Detection Criteria Issue 1A; Oct 97		Replaces
	es the performance specification for non – destructive testing of norma probabilities of detection. 3019	l (pearlitic) rail and	is expressed in terms of defect size
RT/CE/S/034	Requirements for Processes for Cold-expanding Fishbolt Hole Sleeve Method Issue 1; Aug 97	es by the Split	Replaces
	es the requirements for processes to be used for the cold-expansion of method. Responds to GC/RT5020	of fish bolt holes in r	ailway rails and cast crossings

RT/CE/S/037

Operators Issue 3; Dec 00 RT/CE/S/037 Iss 2; Jun 98 This document specifies the requirements for inspection and maintenance of trackwork within depots by depot facility operators having depot leasing agreements with Network Rail. Can only mandate through terms of lease.

Requirements for Maintenance of Trackwork in Depots by Depot Facility

#### RT/CE/S/042 Track Geometry Recording Issue 1; Apr 95

This specification gives the requirements for the provision of a track geometry recording service. It defines the parameters to be recorded, the types of report to be produced and the mode of up - loading recording data to the mainframe Track Quality System. It is intended to accord with, but in some respects enhance, Railway Group standard GC/HE038 "Track recording handbook". Responds to GC/RT5010, GC/RT5017.

RT/CE/S/050 Process for Cold-expanding New Fishbolt Holes by the Split Sleeve Method Replaces Using FTI Tooling and Consumables Issue 1; Jan 96

This specification gives the procedure to be used for the cold-expansion of new fishbolt holes in railway rails and cast crossings using the split sleeve method and FTI tooling and consumables. Responds to GC/RT5019, GC/RT5020

RT/CE/S/051 Process for Cold-expanding Existing Fishbolt Holes by the Split Sleeve Method Replaces Using FTI Tooling and Consumables Issue 1; Jan 96

This specification gives the method to be used for the coldexpansion of existing fishbolt holes in railway rails by the split sleeve process, using FTI tooling and consumables.

Responds to GC/RT5019, GC/RT5020

RT/CE/S/056	Rail Testing: Non-ultrasonic Procedures Issue 1; Mar 96	Replaces
-------------	---	----------

This specification defines the procedures to be adopted for the testing of rail by nonultrasonic means. The methods described are magnetic particle inspection, dye penetrant inspection, visual examination and rail measurement using calipers. Responds to GC/RT5019

RT/CE/S/057	Rail Failure Handbook Issue 4; Oct 01	Replaces
		RT/CE/S/057 Iss 3; Aug 01

This specification defines reporting requirements for rail failures and the different types of rail failure that may occur. Responds to GC/RT5019

RT/CE/S/064	Assembly of BR Mk111 4-and 6-hole insulated Joints Issue 2; Dec 03	<b>Replaces</b> RT/CE/S/064 Iss 1; Mar 96

To set out the process for the assembly of BR MkIII glued insulated rail joints, so that when installed in Network Rail's infrastructure they are reliable and durable.

RT/CE/S/077	Storage, Installation & Testing of TSR & ESR AWS Magnets Issue 1; Oct 03	Replaces
This specification de	fines the storage, installation and testing requirements for AWS speed restriction magnets.	. It is primarily aimed at front line
staff responsible for	the correct installation of speed restriction magnets.	
(Contains NR/BS/LI/	101)	

### Product Specifications

RT/CE/S/001

RT/CE/S/010

Flash-weld Rails: Depot-welded Strings Issue 3; Aug 03

This specification covers long welded strings manufactured by the flash welding of new rails at fixed plant. Only joints between rails of the same grade are covered.

RT/CE/S/005	Rail Testing: Portable Ultrasonic Equipment Issue 1; Aug 96	Replaces

This document defines the performance specification for portable ultrasonic rail flaw detector units used for testing rail on Network Rail owned permanent way. This document applies to all portable ultrasonic rail flaw detectors used to carry out the procedures defined in Network Rail line specification RT/CE/S/055 "Railtesting: ultrasonic procedures". Responds to GC/RT5019

	RT/CE/S/010 Iss 1; Nov 95
This specification gives the requirements for geotextiles, including physical properties and tests.	

Responds to GC/RT5014

Geotextiles Issue 2: Oct 96

Replaces

Replaces

RT/CE/S/001 Iss 2; Dec 98

Replaces

RT/CE/S/013 Electroslag Welded Vees for Part-welded Crossings Issue 1; Jun 96 Replaces This specification gives the requirements for welded crossings manufactured using the electroslag welding process. Responds to GC/RT5011

### RT/CE/S/016 33C1 Check Rails Issue 1; Oct 97 Replaces This specification lays down the requirements for new check rails of the 33C1 profile (previously known as U69 or UIC33) to be supplied to Network Rail or for use on Network Rail's infrastructure. Responds to GC/RT5019

### Cast Chairs, Baseplates and Blocks Issue 1; Apr 95 This specification gives the requirements for the material and dimensions of cast chairs, baseplates and blocks for use in Network Rail's permanent way.

Responds to GC/RT5015

**RT/CE/S/019** 

#### RT/CE/S/021 Steel Sleepers Issue 2; Feb 03

This material specification gives the requirements for the performance of steel sleepers which are to be installed for use in Network Rail's permanent way. Responds to GC/RT5015

**RT/CE/S/023** Insulated Rail Joints Issue 1; Mar 96

### This specification gives the requirements for the geometry and the mechanical and electrical performance of insulated rail joints for use in Network Rail.

Responds to GC/RT5020

RT/CE/S/024	Component Kits for BR MkIII 4- and 6-Hole Glued Insulated Joints	Replaces
	Issue 1; Mar 96	

This specification defines the items required (excluding rails, bolts, MGL pins and adhesive) to make up a component kit for the production of glued insulated rail joints of the BR MkIII 4- or 6-hole design. Responds to GC/RT5020

#### **RT/CE/S/025** Steel Keys for Bullhead Rail Issue 1A; Oct 97

This specification gives the requirements for the material and dimensions (by reference to drawings) of steel rail keys for use in Network Rail's permanent way. Responds to GC/RT5013

#### RT/CE/S/026 Oak Keys For Bullhead Rail Issue 1; May 95

This specification gives the requirements for the material and dimensions of oak rail keys for use in Network Rail's permanent way. Responds to GC/RT5013

#### RT/CE/S/027 Plastic Ferrules Issue 1; Apr 95

This material specification gives the requirements for the materials and dimensions of plastic ferrules for use in Network Rail's permanent way. Responds to GC/RT5013

**RT/CE/S/028** Insulators for Concrete Sleepers with Pandrol Shoulders Issue 1; Apr 95 Replaces

This specification gives the requirements for the material and dimensions of thermoplastic insulators for use with concrete sleepers with 'Pandrol' shoulders.

Responds to GC/RT5013

This specification gives the requirements for blanketing sand, including physical properties and tests, for use as filter layers in track substructures. Responds to GC/RT5014

Page 174

#### RT/CE/S/043 Rail Anchors Issue 1A; Oct 97

This specification gives the performance requirements for rail anchors. Responds to GC/RT5010, GC/RT5013.

#### RT/CE/S/130 Flash-welded Rails: Site-welded Strings Issue 1; Aug 03

This specification is to ensure the serviceability of flash welded strings installed in Network Rail's permanent way. (Contains NR/BS/LI/163)

# Replaces

Replaces

RT/CE/S/033 lss 1; Jan 95

Replaces

Replaces

Replaces

Replaces

Replaces

Replaces

RT/CE/S/021 Iss 1; Aug 97

### RT/CE/S/131

Flash-welded Rails: Crossings, Switch Rails and Transition Rails Issue 1; Aug 03 Replaces

This specification is to ensure the serviceability of flash welded joints incorporated in cast austenitic manganese steel crossings, switch rails and transition rails.

	Level 1			
NR/L1/TRK/002	Categorisation of Track Issue 1; Mar 11	<b>Compliance</b> 05/03/11	<b>Replaces</b> New at Issue 79	
This standard specifies the process for categorising track in running lines by usage and speed.				

 
 NR/L1/TRK/100
 Management of Track Assets Issue 1; Mar 20
 Compliance 07/03/20
 Replaces

 New at Issue 115

This standard sets out the high level requirements to be followed when undertaking any activity as part of the life cycle management of the track asset.

	Level 2		
NR/L2/OTK/5100	Boundary Measure Management Manual Issue 4; Mar 21	<b>Compliance</b> 04/09/21	<b>Replaces</b> NR/L2/OTK/5100 lss 3; Mar 20

The management of the boundary measure is a process using risk assessment that contributes to the safe performance of the railway infrastructure and our duty of care to the public. Loss of an effective boundary measure affects the safety and performance of the railway. *Includes Excel Content* 

NR/L2/OTK/5100/	Title	Issue	Issue Date
01	Boundary Measure Inspection and Risk Assessment	4	Mar 2021
02	Boundary Measure Repair by Maintenance or Renewal	2	Mar 2021
03	Boundary Measure Specification	1	Mar 2021

Compliance

05/06/21

NR/L2/OTK/5201 Lineside Vegetation Management Manual Issue 5; Dec 20

Replaces NR/L2/OTK/5201 Iss 4; Mar 20

Lineside vegetation management is a process that uses risk assessment to contribute to the safe running of the railway infrastructure.

NR/L2/OTK/5201/	Title	Issue	Issue Date
01	Lineside Vegetation Inspection and Risk Assessment	4	Dec 2020
02	Lineside Vegetation Management Requirements	3	Sep 2019
03	Route Vegetation Management Plans	1	Mar 2020
04	Tree Management	1	Dec 2020

NR/L2/TRK/001	Inspection and Maintenance of Permanent Way	Compliance	<b>Replaces</b>
	Issue 17: Mar 21	05/06/2021	NR/L2/TRK/001 Iss 16; Dec 20
		03/00/2021	NIN/L2/11/10/01 155 10, Dec 20

The purpose of this standard is to prescribe the inspections, limits and actions required to prevent track caused derailments, and To describe the inspections, limits and actions required to optimise track performance, cost and asset life. *(Contains NR/BS/LI/440)* 

NR/L2/TRK/001/	Title (and any applicable Letters of Instruction)	Issue	Issue Date
mod01	Glossary	6	Dec 2012
mod02	Track Inspection (Contains NR/BS/LI/440)	7	Sep 2015
mod03	Plain Line Track	8	Sep 2016
mod04	Rail Joints (Contains NR/BS/LI/440)	7	Mar 2021
mod05	Switches and Crossings (S&C)	8	Dec 2020
mod06	Visual Inspection, Ultrasonic and Eddy Current Testing of Rails	10	Dec 2020
mod07	Management of Rail Defects	9	Dec 2020
mod08	Broken or Damaged Rails	6	Dec 2012
mod09	Loss of Rail Section	6	Dec 2012
mod10	Rail Profile Management	6	Dec 2012
mod11	Track Geometry – Inspections and Minimum Actions	8	Sep 2015
mod12	Track Geometry – Maintenance Design Requirements	8	Sep 2019
mod13	Track Hand Back; Confirming Track is Safe for Selected Line Speed after Engineering Work (Contains NR/BS/LI/440)	8	Sep 2019
mod14	Managing Track in Hot Weather	7	Mar 2021

NR/L2/TRK/001/	Title (and any applicable Letters of Instruction)	Issue	Issue Date
mod15	Managing Track in Cold Weather	6	Dec 2012
mod16	Adjustment Switches (Contains NR/BS/LI/440)	7	Sep 2014
mod17	Sidings	6	Dec 2012
mod18	Buffer Stops	6	Dec 2012
mod19	Track Inspection Handbook	6	Dec 2012
mod20	Plain Line Pattern Recognition Management	1	Dec 2019

NR/L2/TRK/012 Railway Crossings Issue 3; Mar 19

Compliance 07/09/19 Replaces RT/CE/S/012 lss 2; Feb 02

The purpose of this module is to define the product specification and requirements that control safety and performance risks associated with cast Austenitic Manganese Steel crossings. Compliance with this specification supports mitigation of the risks associated with in-service failure of cast crossing components.

NR/L2/TRK012/	Title	Issue	Issue Date
01	Production Process for Cast Austenitic Manganese Steel Crossings	1	Mar 2019
02	Fatigue Life Evaluation and Structural Integrity	1	Mar 2019

NR/L2/TRK/029	Wood Sleepers, Bearers and Longitudinal Timbers	Compliance	Replaces
	Issue 5; Sep 15	05/12/15	NR/PS/TRK/029 lss 4; Dec 05

The purpose of this product specification is to define Network Rail's requirements for the supply of wood sleepers, wood bearers and longitudinal timbers.

NR/L2/TRK/030	Specification: Concrete Sleepers and Bearers Issue 4; Mar 16	Compliance 05/03/16	<b>Replaces</b> NR/L2/TRK/030 Iss 3; Dec 15

The purpose of this product specification is to define Network Rail's requirements for the supply of concrete sleepers and bearers.

NR/L2/TRK/0032	Joining of Rails by Aluminothermic Welding Issue 7; Mar 18	Compliance	Replaces
		02/06/18	NR/L2/TRK/0032 lss 6; Jun 17

This specification defines the standards to be achieved when aluminothermic welding is carried out, whether in or out of the track, and defines the welding procedures to be used. By adhering to the specifications and standards within this document, the risk of weld failure/break is reduced. The quality of the weld cast is improved and kept within the process supplier's parameters. The safety of the traveling public and staff undertaking aluminothermic welding activities is maintained to the highest levels.

NR/L2/TRK/036	Gauge Compatibility Certification and Gauging Delegated	Compliance	Replaces
	Authority Issue 3; Sep 19	07/12/19	NR/L2/TRK/036 lss 2; Dec 17

This standard specifies the process to be used to certify gauge compatibility of rail vehicles, the required levels of delegated authority (gauging) and applicable ruleset for Out of Gauge load movements applied to RIS-2773-RST compliant static vehicle models. This ties into the design/ install/renew optimised track system, non-track infrastructure infringement and vehicle compatibility process controls on the gauging bowtie NR/GN/TRK/8001/0701.

NR/L2/TRK/038	Track Geometry: Management of Recording and of	Compliance	Replaces
	Intervention and Immediate Actions Limits Issue 6; Jun 18	01/09/2018	NR/L2/TRK/038 Iss 5; Aug 08,
			DT/D/D/095 log 4: Apr 04

The purpose of this document is to describe the control process to prevent the risk of derailment caused by track faults of a severity known as 'Immediate Action Level' & 'Intervention Level' faults. This document specifies process to be taken where sub-standard track is identified. It is the prequel to actions undertaken by NR/L2/TRK/001/mod11; so that the safety of the line can be maintained until any necessary track repair is completed.

NR/L2/TRK/038/	Module	Issue	Issue Date
01	Train Borne Recording	1	Jun 2018
02	Manual Track Geometry Recording	1	Jun 2018

NR/L2/TRK/052	Rail, Baseplate and Under-Sleeper/Bearer Pads	Compliance	Replaces
	Issue 4; Jun 20	05/09/20	RT/CE/S/052 lss 3; Oct 02

The purpose of this document is to improve the performance, longevity and suitability for use on UK infrastructure of rail, baseplate and under sleeper/bearer pads.

NR/L2/TRK/053	Inspection and Repair to Control the Risk of Derailment at	Compliance	<b>Replaces</b>
	Switches Issue 9; Mar 20	07/03/20	NR/L2/TRK/053 Iss 8; Sep 19

This specification describes the inspection and monitoring procedures and essential maintenance to be undertaken at switches to reduce the risk of derailment. It identifies the potential derailment hazards associated with switch wear and damage and the remedial measures necessary.

Contains (NR/BS/LI/441); 4 additional videos available, see page 15 for further details

NR/L2/TRK/053/	Module	Issue	Issue Date
Mod01	Glossary and Tooling	3	Mar 2020
Mod02	Inspection (Contains NR/BS/LI/441)	4	Mar 2020
Mod03	Repair of Switches	3	Sep 2019
Mod04	Technical Information	3	Sep 2019

NR/L2/TRK/061	Pearlitic Rails Issue 3; Sep 15	Compliance 05/09/15	<b>Replaces</b> RT/CE/S/061 Iss 2; Aug 02
---------------	---------------------------------	------------------------	--

The purpose of this product specification is to define Network Rail's requirements for the manufacture of pearlitic rails and the properties required of the rail.

NR/L2/TRK/070	S&C System Specification for the Design of Switches and	Compliance	Replaces
	Crossings Issue 1; Aug 07	31/08/07	

To define the system specification for the design of S&C systems This is a high level document which defines the interface arrangements for S&C components between the Track, Signalling and Electrification and Plant functions.

NR/L2/TRK/0132	Maintenance Arc Welding of Rails, Switches and Crossings	Compliance	Replaces
	Issue 6; Dec 10	04/06/10	NR/L2/TRK/0132 Iss 5; Aug 08

This specification defines the methods to be used when weld repairs to plain rail and switch and crossing components are carried out. The document has been amended to reflect the previous Engineering re-organisation and has had the requirements for Training and Competence removed. The Standard specifies the addition of hardened rails, changes to proximities to rail features and requirements for weld repair to rail features previously not permitted. The Standard also specifies the restriction on weld repairs when carried out in Red Zones (*Contains NR/BS/LI/305*)

NR/L2/TRK/1019	Lighting Requirements for Visual Track Inspection	Compliance	Replaces
	Issue 1; Mar 18	01/09/18	New at Issue 107

This standard defines the minimum lighting required:

· for effective visual track inspection so defects are detectable and can be reported; and

• to comply with legislation, European standards and NR/L2/TRK/001.

NR/L2/TRK/1054	Inspection, Maintenance and Repair Procedures for Cast,	Compliance	Replaces
	Welded and Fabricated Crossings in the Track Issue 5; Oct 14	31/10/14	NR/L2/TRK/1054 lss 4; Jun 12

The majority of defects and wear detected in crossings are repairable if detected at an early enough stage. The identification and timely rectification of crossing wear, or associated track condition issues, will reduce the risk of crossing failure or premature replacement. The early detection of a crack in all steel grades is paramount.

The benefits of this standard are the early identification and rectification of defects which, when discovered in a timely manner, will prevent costly replacement of crossings. Risks of crossing failure will also be reduced as a result.

This Network Rail standard specifies the requirements for the inspection and identification of defects and wear in crossings. The specification now includes guidance for maintenance arc weld repair with appropriate minimum actions and also gives details of minimum actions to be taken when significant defects are discovered.

This standard is intended to be read in conjunction with other standards concerning the inspection and rectification of defects in crossings. (Contains NR/BS/LI/442)

NR/L2/TRK/2102	Design and Construction of Track Issue 9; Mar 21	Compliance	Replaces
	-	05/06/21	NR/L2/TRK/2102 lss 8; Sep 16

This standard is intended to control the risk of incorrect materials and components being specified and to control the required quality of installation of track. It specifies the design principles and minimum standards for the construction of new or relayed track, including the materials to be used. It also specifies acceptance criteria for new or relayed track in terms of workmanship and the track geometry requirements for both newly installed and existing track.

NR/L2/TRK/2500	Engineering Assurance Arrangements for the Design and	Compliance	Replaces
	Construction of Track Issue 4; Dec 20	06/03/21	NR/L2/TRK/02500 lss 3; Jun 11

This document describes the engineering assurance processes that apply to the design and construction of track assets on Network Rail owned infrastructure.

NR/L2/TRK/3011	Continuous Welded Rail (CWR) Track Issue 7; Dec 12	Compliance	Replaces
		01/12/12	NR/L2/TRK/3011 lss 6; Jun 08

This specification defines the requirements for the design, installation and maintenance of continuous welded rail (CWR) track (for the purposes of this specification "design" means "configuration"). It also specifies the methods to be used when stressing CWR in plain line and switches and crossings.

NR/L2/TRK/3038 Longitudinal Bearer Systems – Inspection, Maintenance and Design Issue 7; Mar 20	Compliance 30/06/20	<b>Replaces</b> NR/L2/TRK/3038 Iss 6; Sep 14
---	------------------------	---

The purpose of this manual is to prescribe:

b) the inspections, limits and actions required to support optimisation of longitudinal bearer performance, cost and asset life; and

c) the survey and design requirements for the replacement of a Longitudinal Bearer System (LBS).

Network Rail Standards

06 March - 04 June 2021

a) the inspections required to support prevention of derailments caused by longitudinal bearer systems;

NR/L2/TRK/3038/	Title	Issue	Issue Date
01	Definitions, Types and Responsibilities	1	Mar 2020
02	Management Plans, Inspections and Examinations of Longitudinal Bearer Systems	1	Mar 2020
03	Survey, Design and Replacement of a Longitudinal Bearer System	1	Mar 2020

NR/L2/TRK/3100	Topographic, Engineering, Land and Measured Building	Compliance	Replaces
	Surveying – Strategy and General Issue 5; Mar 19	01/06/19	NR/L2/TRK/3100 lss 4; Dec 17

The standard sets out requirements for the project manager and engineer to specify topographic survey work, by identifying key stages to deliver good quality work for current and future needs. This lowers the risks associated with poor survey work for projects. "Survey once and use many times" also provides better value for the money spent.

NR/L2/TRK/3100/	Title	Issue	Issue Date
Mod 01	Topographic, Engineering, Land and Measured Building Surveying – Track	2	Sep 2017
Mod 03	Topographic, Engineering, Land and Measured Building Surveying - Survey and Mapping Techniques	2	Sep 2017
Mod 04	Asset Data Extraction and Topographic Surveying – Signalling (formerly NR/L3/TRK/3104)	3	Dec 2017
Mod 05	Topographic, Engineering, Land and Measured Building Surveying - Overhead Line Electrification	1	Mar 2019

NR/L2/TRK/3201	Management of Tight Clearances and Track Position	Compliance	Replaces
	Issue 3; Dec 10	04/12/10	NR/L2/TRK/3201 Iss 2; Jun 08

This document sets out the activities and control mechanisms which shall be applied across the network to define, monitor, assess, correct and advise gauge and clearances on routes to enable the safe passage of prescribed rolling stock.

	NR/L2/TRK/3203	Structure Gauge Recording Issue 1; Sep 11	Compliance 03/12/11	Replaces New at Issue 81	
--	----------------	---	------------------------	-----------------------------	--

This system specification gives the minimum requirements for Gauging Surveying and the data within Network Rail's National Gauging Database (NGD). This Standard specifies detail of Network Rail compliance with GC/RT5212 Sections E and K.

NR/L2/TRK/4040	Level Crossing Surface Systems Issue 2; Dec 10	Compliance	Replaces
		04/06/11	RT/CE/S/040 Iss 1; Dec 97

This standard specifies the performance of manufactured proprietary level crossing surface systems so that they are fit for purpose and have an adequate life expectancy.

NR/L2/TRK/4100	Serviceable Concrete Sleepers for use in Running Lines and	Compliance	Replaces
	Sidings Issue 4; Sep 11	03/09/11	RT/CE/S/062 Iss 3; Oct 01

This specification is for use in the selection of serviceable concrete sleepers for installation in Network Rail Infrastructure's running lines and sidings.

NR/L2/TRK/4239	Track Bed Investigation, Design and Installation	Compliance	Replaces
	Issue 2; Sep 20	05/12/20	NR/L2/TRK/4239 Iss 1; Dec 15

The document sets out a consistent technical approach to track bed diagnosis, investigation and design to reduce the risk of premature track bed failures and high frequency of maintenance interventions following track renewals work. This standard is a key control for the risk of loss of geometry (cyclic top/twist fault) beyond safety limits as illustrated in NR/GN/TRK/8001/0203.

NR/L2/TRK/4900 Inspection Gauges for Plain Line Track a Issue 2; Mar 20	S&C Compliance 04/09/21	<b>Replaces</b> NR/L3/TRK/4900 lss 1; Mar 11
--	-------------------------	---

This standard facilitates consistent and quality manufacture of track gauges which allows for accurate recording of elements of the track system so that any identified corrective maintenance work can be planned and actioned accordingly.

|--|

To define the *pr*ocesses for the management of work items to create annual workbanks which reflect our customers needs, business priorities and the asset policy.

NR/L2/TRK/6100	The Installation and Maintenance of Stretcher Bars	Compliance	Replaces
	Issue 4; Dec 20	06/03/21	NR/L2/TRK/6100 Iss3; Jun 17

This standard provides one reference document for stretcher bars. It details the limits and actions required to prevent derailments associated with stretcher bar components.

NR/L2/TRK/6100/	Title	Issue	Issue Date
mod01	Glossary of Stretcher Bar Terminology	1	Mar 2015
mod02	Roles and Responsibilities for Installation, Inspection and Maintenance of Stretcher Bars	1	Mar 2015
mod03	Installing Stretcher Bars and Setting Them to the Correct Length	4	Dec 2020
mod04	Tubular Stretcher Bars	4	Dec 2020
mod05	Fixed Stretcher Bars	2	Dec 2020

NR/L2/TRK/6100/	Title	Issue	Issue Date
mod06	35mm Adjustable Stretcher Bars	2	Dec 2020
mod07	Lock Stretcher Bars	1	Mar 2015
mod08	Action Tables	3	Dec 2020
mod09	Stretcher Bar Equipment Catalogue	2	Jun 2016

NR/L2/TRK/8100	Railway Ballast and Stoneblower Aggregate Issue 4; Jun 09	Com
		06/0

Compliance 06/06/09 Replaces RT/CE/S/006 Iss 3; Aug 00

This product specification gives the requirements for Railway Ballast and Stoneblower Aggregate.

NR/L2/TRK/9016 Assessment of Strength of Rails with Localised Head Loss	Compliance	<b>Replaces</b>
Issue 2; Dec 09	05/12/09	NR/SP/TRK/9016 lss 1; Dec 05

This specification sets out a recommended procedure for assessing rail strength where localised head loss has occurred, so that the appropriate decision can be taken regarding rail replacement.

NR/I	L2/TRK/9020	Structural Expansion Joints - Design, Installation and Maintenance Issue 2; Mar 20	Compliance 07/03/20	<b>Replaces</b> NR/L2/TRK/9020 lss 1; Sep 19

The purpose of this standard is to provide requirements and guidance on the design, installation, inspection and maintenance of structural expansion joints on Network Rail infrastructure to control primarily the risk around the track system buckling.

NR/L2/TRK/9020/	Title	Issue	Issue Date
01	Design and Installation of Structural Expansion Joints	1	Sep 2019
02	Inspection and Maintenance of Structural Expansion Joints	1	Sep 2019

## Level 3 NR/L3/TRK/002 Track Maintenance Handbook Issue 7; Jun 11 Compliance 04/06/11 Replaces NR/L3/TRK/002 Iss 6; Sep 10

This Work Instruction introduces the Track Maintenance Handbook (TMH). The handbook is a collection of Track and Off Track Work Instructions some of which existed in previous forms as Network Rail Standard Operating Procedures. The issue of the preface establishes consistent content and format for all areas

Ref	Title	Issue	Issue Date
Inspection			
NR/L3/TRK/002/A01	Track Patrol (Foot & Mechanised)	5.0	Sep 2010
NR/L3/TRK/002/A02	Track Inspection – Supervisor	4.0	Sep 2010
NR/L3/TRK/002/A03	Track Inspection – Engineer	2.0	Aug 2007
NR/L3/TRK/002/A04	Cab Riding	2.0	Aug 2007
NR/L3/TRK/002/A05	S&C – Crossing – Inspect	2.0	Aug 2007
NR/L3/TRK/002/A06	S&C – Detailed Inspection of Switches	3.0	Mar 2008
NR/L3/TRK/002/A07	Longitudinal Timber Detailed Inspection	2.0	Aug 2007
NR/L3/TRK/002/A08	Flood Warning Inspection	2.0	Aug 2007
NR/L3/TRK/002/A09	Visual Inspection of Stretcher Bars and Lock Stretcher Bars	1.0	Jun 2011
Ballast			
NR/L3/TRK/002/B01	Ballast – Unload – Other	2.0	Aug 2007
NR/L3/TRK/002/B02	Ballast – Unload by Train	2.0	Aug 2007
NR/L3/TRK/002/B03	Ballast – Regulate – Manual	2.0	Aug 2007
NR/L3/TRK/002/B04	Ballast – Regulate – Mechanical	2.0	Aug 2007
NR/L3/TRK/002/B05	Ballast – Shoulder Clean – Manual	2.0	Aug 2007
NR/L3/TRK/002/B06	Ballast – Shoulder Clean – Mechanical	2.0	Aug 2007
NR/L3/TRK/002/B07	Ballast – Dig Out Contaminant	2.0	Aug 2007
NR/L3/TRK/002/B08	Track – Dig Wet Bed – Manual	2.0	Aug 2007
NR/L3/TRK/002/B09	Track – Dig Wet Bed – Mechanical	2.0	Aug 2007
NR/L3/TRK/002/B10	Track – Glue Ballast	2.0	Aug 2007
Maintenance		, , , , , , , , , , , , , , , , , , ,	
NR/L3/TRK/002/C01	Fit & Remove Tie Bar	2.0	Aug 2007
NR/L3/TRK/002/C02	Fit End Restraint Plate	2.0	Aug 2007
NR/L3/TRK/002/C03	Drilling of Rail	2.0	Aug 2007
NR/L3/TRK/002/C04	Saw and Disc Cutting	2.0	Aug 2007
NR/L3/TRK/002/C05	Track – Cold Bolt Hole Expansion	2.0	Aug 2007
NR/L3/TRK/002/C06	Track – Grind Rails	2.0	Aug 2007
NR/L3/TRK/002/C07	Track – Fix Gauge Stops	2.0	Aug 2007

Ref	Title	Issue	Issue Date
Off Track			
NR/L3/TRK/002/D01	Lift/Replace Foot Crossing Wooden Unit	2.0	Aug 2007
NR/L3/TRK/002/D02	Lift/Replace Foot Crossing Sleeper Based	2.0	Aug 2007
NR/L3/TRK/002/D07	Open Channels and Ditch Maintenance	1.0	Aug 2007
NR/L3/TRK/002/D08		1.0	
NR/L3/TRK/002/D09	Piped Drainage and Catchpit Maintenance Pest And Vermin Control	1.0	Aug 2007
NR/L3/TRK/002/D09	Maintain Fencing And Boundary Measures	1.0	Aug 2007 Aug 2007
NR/L3/TRK/002/D10		1.0	Aug 2007 Aug 2007
NR/L3/TRK/002/D11	Vegetation ~ Inspection Vegetation Clearance ~ Manual	2.0	Aug 2007 Aug 2008
	Vegetation Clearance ~ Mechanical	2.0	Aug 2008
NR/L3/TRK/002/D13		1.0	Mar 2008
NR/L3/TRK/002/D14 NR/L3/TRK/002/D15	Off Track – Management of Invasive and Hazardous Weeds Access Points – Inspect	1.0	
NR/L3/TRK/002/D15	Lineside Facilities – Maintain	1.0	Aug 2007
		-	Aug 2007
NR/L3/TRK/002/D17	Boundary – Inspection	1.0	Aug 2007
NR/L3/TRK/002/D18	Drainage Inspection	1.0	Aug 2007 Aug 2007
NR/L3/TRK/002/D20 NR/L3/TRK/002/D21	Sign Maintenance And Renewal	1.0	0
	Waste And Flytipping Clearance	1.0	Aug 2007
On Track Machines	Diain Line Temping	1.0	Mar 2000
NR/L3/TRK/002/E01	Plain Line Tamping	1.0	Mar 2008
NR/L3/TRK/002/E02	Dynamic Track Stabiliser	1.0	Mar 2008
NR/L3/TRK/002/E03	S&C Tamping	1.0	Mar 2008
NR/L3/TRK/002/E04	TRAMM Works	1.0	Mar 2008
NR/L3/TRK/002/E06	Mechanical Stoneblower	1.0	Mar 2008
	Deplace lainted Dail	2.0	Aug 2007
NR/L3/TRK/002/F01	Replace Jointed Rail	2.0	Aug 2007
NR/L3/TRK/002/F02	Insulated Block Joint (Dry) Renew	2.0	Aug 2007
NR/L3/TRK/002/F03	Track – Renew Fishplates	2.0	Aug 2007
NR/L3/TRK/002/F04	Track – PI – Fit Fishplate Shims	2.0	Aug 2007
NR/L3/TRK/002/F05	Track – Lubricate Fishplates	2.0	Aug 2007
NR/L3/TRK/002/F06	Track – Adjust Rail Expansion Gaps		Aug 2007
NR/L3/TRK/002/F07	Adjustment Switch – Reset Overlap	2.0	Aug 2007
NR/L3/TRK/002/F08	Adjustment Switch – Maintain Track – Stress Monitoring (NDT CWR)	2.0	Aug 2007
NR/L3/TRK/002/F09 NR/L3/TRK/002/F10	Track – Preliminary Survey for CWR Stressing	2.0	Aug 2007 Aug 2007
		-	-
NR/L3/TRK/002/F11 NR/L3/TRK/002/F12	Track – Stress Restoration	2.0	Aug 2007
	Track – PL – Tensor Stressing	2.0	Aug 2007
NR/L3/TRK/002/F13 NR/L3/TRK/002/F14	Track – CWR – Natural Stressing         Track – CWR – Renew Due to Wear or Rail Defects		Aug 2007
		2.0	Aug 2007
NR/L3/TRK/002/F15	Track – PL – Renew Check Rail	2.0	Aug 2007
NR/L3/TRK/002/F16	Track – Pull Through/Turn & Plug Timber	2.0	Aug 2007
NR/L3/TRK/002/F17	Track – PL – Straighten Rail End	2.0	Aug 2007
NR/L3/TRK/002/F18	Track – PL – Manual Slueing	2.0	Aug 2007
NR/L3/TRK/002/F19	Track – PL – Lift and Pack	2.0	Aug 2007
NR/L3/TRK/002/F20	Track – PL – Lift and Pack Joint	2.0	Aug 2007
NR/L3/TRK/002/F21	Track – PL – Stoneblowing – Handheld	2.0	Aug 2007
NR/L3/TRK/002/F22	Track – Rail Mounted Lubricators	2.0	Aug 2007
NR/L3/TRK/002/F23	Track Geometry Markings – Paint	2.0	Aug 2007
NR/L3/TRK/002/F24	Track – PL – Replace Sleeper	1.0	Aug 2007
NR/L3/TRK/002/F25	Guard Board Maintenance	1.0	Mar 2008
NR/L3/TRK/002/F26	Conductor Rail Maintenance	1.0	Mar 2008
NR/L3/TRK/002/F27	Turning Rails Within Jointed Track	1.0	Mar 2008
NR/L3/TRK/002/F28	Inspection of Buffer Stops	1.0	Mar 2008
Switch and Crossings	I	0.0	Au- 0007
NR/L3/TRK/002/G01	S&C – Cast Crossing – Crack Monitoring	2.0	Aug 2007
NR/L3/TRK/002/G02	S&C – Renew Half Set of Switches	2.0	Aug 2007
NR/L3/TRK/002/G03	S&C – Renew Crossing	2.0	Aug 2007
NR/L3/TRK/002/G04	S&C – Renew Check Rail	2.0	Aug 2007
NR/L3/TRK/002/G05	Track – CWR – S&C Tensor Stressing	2.0	Aug 2007
	S&C – Change Timber Bearer	2.0	Aug 2007
NR/L3/TRK/002/G06 NR/L3/TRK/002/G07	S&C – Pack Timber / Bearer	2.0	Aug 2007

Ref	Title	Issue	Issue Date
NR/L3/TRK/002/G09	S&C – Stoneblowing – Handheld	2.0	Aug 2007
NR/L3/TRK/002/G10	S&C – Manual Alignment	2.0	Aug 2007
NR/L3/TRK/002/G11	S&C – RCF Prevention – Hand Grind	2.0	Aug 2007
NR/L3/TRK/002/G12	S&C – Switch Diamond – White Paint	2.0	Aug 2007
NR/L3/TRK/002/G13	Renew Heater Pads	1.0	Mar 2008
NR/L3/TRK/002/G14	Switch Slide Plate Lubrication	1.0	Mar 2008
NR/L3/TRK/002/G15	Switch Roller Installation Set Up and Maintenance	1.0	Mar 2008
NR/L3/TRK/002/G16	Replace Slide Chair Bolts	1.0	Mar 2008
NR/L3/TRK/002/G17	Hand Levers	1.0	Mar 2008
Welding			
NR/L3/TRK/002/H01	Track – AL Thermic Weld	2.0	Aug 2007
NR/L3/TRK/002/H02	Track – Arc Weld Repair	2.0	Aug 2007
Non Destructive Testi	ng		
NR/L3/TRK/002/J01	Track – Ultrasonic Testing	2.0	Aug 2007
NR/L3/TRK/002/J02	Track – Magnetic Particle Testing (MPT)	2.0	Aug 2007
NR/L3/TRK/002/J03	Track – Liquid Penetrant Testing (LPT)	2.0	Aug 2007

NR/L3/TRK/003 Index of Track Engineering Forms Issue 34; Mar 21

Compliance 05/06/21 Replaces NR/L3/TRK/003 lss 34; Dec 20

This standard provides the index and version control to the Track Engineering Forms (TEFs) which shall be applied to meet the inspection, maintenance and renewals requirements of Network Rail track standards and the associated Standard Maintenance Procedures and Method Statements.

Number	Title	Issue	Issue Date
TEF3001	Plain Line Wheelburns and Squats Assessment Form	4*	Dec 2008
TEF3002	Wheelburn Removal Assessment Form	4*	Dec 2008
TEF3003	Wheelburn And Squat Removal Assessment Form	4*	Dec 2008
TEF3004	Welders Work Return - Plain Line Repairs	3*	Jun 2008
TEF3005	Aluminothermic Welding Worksite Planning Form	6*	Jun 2010
TEF3006	Aluminothermic Welding Installation Form	3*	Jun 2008
TEF3007	Aluminothermic Welding Non-Conformance Form	3*	Jun 2008
TEF3008	Welders Work Return - Switch Repairs	4*	Dec 2016
TEF3009	Welders Work Return - Crossing Repairs	3*	Jun 2008
TEF3010	Record of Stressing - Restressing	4*	Jun 2008
TEF3011	Record of Stress Restoration	2*	Jun 2008
TEF3012	Notification of CWR Stress Disturbance	3*	Jun 2008
TEF3013	Record of Verse Testing and Certificate	2*	Jun 2008
TEF3014	Detailed Inspection of Longitudinal Timber System Report	6	Mar 2020
TEF3015	Basic Visual Inspection Report	3*	Sep 2010
TEF3016	New Very Poor Eighth Inspection Report	4	Sep 2013
TEF3017	Engineer Visual Track Inspection Report	2*	Jun 2008
TEF3018	New Super-Red Eighths Inspection Report	4	Sep 2013
TEF3019	Inspection of Switches Secured Out of Use	2	Jun 2008
TEF3020	Sidewear Inspection Record (Forms A and B)	5*	Mar 2019
TEF3021	Supervisor's Visual Inspection of Longitudinal Timbers	6	Sep 2013
TEF3022	Supervisor's Visual Inspection Report	3*	Sep 2010
TEF3023	Engineer Cab Ride Report	2*	Jun 2008
TEF3024	Supervisor Cab Ride Report	2*	Jun 2008
TEF3027	Cast Crossing Repair Report	2	Jun 2008
TEF3028	Inspection of Buffer Stops	3	Jun 2008
TEF3029	Switch Inspection Form	13*	Mar 2020
TEF3030	Tie Bar Record	3	Jun 2008
TEF3031	Crossing Inspection Report	6	Mar 2013
TEF3032	Track Buckle Report	3*	Dec 2015
TEF3033	Hot Weather Preparation Report Consolidation	1*	Aug 2008
TEF3034	Platforms And Clearances	3*	Jun 2008
TEF3035	Rail Head Weld Repair Installation Form	1*	Dec 2008
TEF3037	Report of A Rail Defect Found / Repaired / Removed	6*	Dec 2020
TEF3038	Daily Report of Ultrasonic Testing of Rails	6*	Sep 2010
TEF3039	Broken Rail Incident Report	5*	Jun 2009
TEF3040	Rail Lubricator / Friction Modifier / TGA Inspection, Filling And Maintenance Record	4	Sep 2011
TEF3041	Manual Measurement of Track Geometry Recording Sheet	4	Jun 2017
TEF3042	Hand Grinding Record Form (Hg1)	5*	Dec 2016

Number	Title	Issue	Issue Date
TEF3043	Level Crossing Rail Corrosion Inspection	3*	Sep 2013
TEF3044	Record of Ultrasonic Experience (Level 1)	2	Jun 2008
TEF3045	Record of Ultrasonic Experience (Level 2 Supervisor)	2	Jun 2008
TEF3046	Record of Continuous Employment	2	Jun 2008
TEF3047	Assessment of Service Stress of Rail	4*	Sep 2013
TEF3048	Management of Gauge: Periodic Hand Operated Points Inspection Inspection	5	Dec 2013
TEF3049	Upper Sector Survey	2*	Jun 2008
TEF3050	Datum Monitoring Sheet	3*	Dec 2015
TEF3051	Dip Angle Site Inspection	3	Sep 2013
TEF3052	Check List for Dip Angle Outputs From Track Geometry Recording	2*	Jun 2008
TEF3053	Risk Assessment for Visual Inspection of Track In Darkness	4	Sep 2013
TEF3054	Switches and Crossings Weld Repair/Replacement Form	8*	Mar 2017
TEF3056		4	Dec 2015
	Hot Weather Site Monitoring Record		
TEF3057	Report of Utrasonic Testing of UTU Suspect	4*	Mar 2020
TEF3058	GEOGIS Update Form (Plain Line)	3.1	Nov 2010
TEF3059	GEOGIS Update Form (S&C)	3.1	Nov 2010
TEF3060	Management of Gauge: Periodic Inside Slip Inspection	4	Dec 2013
TEF3061	Management of Gauge: Periodic Switch Diamond Inspection	4	Dec 2013
TEF3062	Management of Gauge: Periodic Outside Slip Inspection	4	Dec 2013
TEF3063	Management of Gauge: Periodic Fixed Diamond Inspection	2	Dec 2013
TEF3064	Hazard Report for Track Assets	8*	Mar 2019
TEF3067	Site Verification Proposal Form	1	Jun 2008
TEF3068	Management of Gauge: Periodic Switches & Crossings Inspection	7	Dec 2018
TEF3069	Pesticide Application Record Form	1	Jun 2008
TEF3070	Crossing Monitoring Report	1	Jun 2008
TEF3071	OTM Site Check and Handback	3*	Dec 2020
		4*	
TEF3072	Report of Inspection / Test of New RCF Site: Site Summary		Dec 2020
TEF3073	RCF Walkout Inspection and Test Form	5*	Dec 2020
TEF3074	SM[T] Points Gauge FWC and RSO Measurements	5*	Dec 2014
TEF3075	Proposal to Reduce Basic Visual Inspection Frequency – Record of Decisions Taken	1	Sep 2008
TEF3078	Record of Decision to Alter Vegetation Inspection Method	1	Sep 2009
TEF3080	Aluminothermic Weld Inspection Report	1*	Jun 2017
TEF3084	Immediate Action Limit Geometry Faults Block the Line and Repeat Report Form	3*	Mar 2016
TEF3090	Risk Assessment for Reduction in Basic Visual Track Inspection Frequencies for CWR Plain Line Only	1	Dec 2009
TEF3091	Approval of Reduction in Visual Inspection Frequency Certificate	2	Sep 2013
TEF3092	Use of Vehicles for Basic Visual Track Inspection	2	Sep 2013
TEF3096	Mobile Flashbutt Weld Inspection Report	3*	Dec 2010
TEF3097	Record of Stressing / Restressing Using Mobile Flash Butt Welding	1*	Jul 2011
TEF3098	Record of Stress Restoration Using Mobile Flash Butt Welding	1*	Jul 2011
TEF3099	Fixed Stretcher Bar Assembly Defect Form	3	Dec 2014
TEF3105	Plain Line Trial Hole and Soils Data Logging Schedule	1*	Feb 2007
			-
TEF3121	S&C Track Renewals Particular Requirements Specification	2	Jun 2012
TEF3122	Track Asset Management - Technical Query Notice and Response	2*	Dec 2019
TEF3202	Level 1 Handback / Speed Raising Form	3	Sep 2019
TEF3203	Infrastructure Conformance Certificate	6	Jun 2019
TEF3204	Inspection of Adjustment Switches	2*	Sep 2013
TEF3205	Inspection of Insulated Rail Joints (Irjs) / Insulated Block Joints (Ibjs)	1*	Sep 2010
TEF3206	Jointed Track Rail Gap Survey Form	1*	Dec 2010
TEF3207	Record of Site Details For Critical Rail Temperature Calculation	3*	Sep 2013
TEF3208	Record of Critical Rail Temperature Calculation - Continuously Welded Track	4*	Sep 2013
TEF3209	Record of Critical Rail Temperature Calculation – Jointed Track	2*	Sep 2013
TEF3213	Ultrasonic Testing Request Form (for Rail Defects Found By Visual Inspection)	2*	Sep 2013
FEF3214	Level Crossing Renewal / Refurbishment Risk Priority Assessment	1*	Mar 2011
TEF3215	Level Crossing Renewal / Refurbishment Form	1*	Mar 2011
TEF3216	Layout Quality Assurance Inspection	2	Mar 2018
TEF3217	Authorisation to use Train Based Rail Wear Measurements	1	Mar 2010
		2*	
TEF3218	Mobile Flashbutt Weld Production Report		Mar 2017
TEF3219	Network Rail Application Form for Rail Friction Management Equipment Site Specific Assessment	2	Sep 2011
TEF3220	Form A: Approval In Principle	2*	Dec 2020
TEF3221	Form B: Approval of Detailed Design And Checking	2*	Dec 2020
FEF3222	Form C: Approval of Manufacturing Drawings	2*	Dec 2020
TEF3223	Ultrasonic Calibration Block Visual Check Result Sheet	1	Dec 2011

Number	Title	Issue	Issue Date
TEF3224	Sperry RTS-RSU Pump Gauge Calibration Result Sheet	1	Dec 2011
TEF3225	Omnivision BVI Report	1	Apr 2015
TEF3226	Omnivision Asset Management Report.	1	Apr 2015
TEF3227	Omnivision Ballast Report	1	Apr 2015
TEF3228	Introduction of PLPR inspection	7	Mar 2018
TEF3229	Contingency Measures Following Omnivision Recording Error - Record of Decisions Taken	6	Sep 2015
TEF3230	Assessment of Stress Unknown Sites	1*	Sep 2013
TEF3231	No Fault Found Investigation Report	1	Sep 2013
TEF3238	Notification of Proposed PLPR Inspection Sites	7	Mar 2018
TEF3239A	Management of gauge: field face to field face dimensions of inclined curved chamfered switches B - E	1	Jun 2012
TEF3239B	Management of Gauge: Field Face to Field Face Dimensions of Inclinded Straight Chamfered Switches B - E	1	Jun 2012
TEF3239C	Management of Gauge: Field Face to Field Face Dimensions of Vertical Shallow Depth Switches AVS - DVS	1	Jun 2012
TEF3239D	Management of gauge: field face to field face dimensions of vertical shallow depth switches EVS - GVS	2	Feb 2015
TEF3239E	Management of Gauge: Field Face to Field Face Dimensions of Vertical Shallow depth switches EVS - SVS Management of Gauge: Field Face to Field Face Dimensions of Vertical Shallow depth switches AV - DV	2	Feb 2015
TEF3239E		1	
TEF3239F	Management of Gauge: Field Face to Field Face Dimensions of Vertical Full Depth Switches EV - GV		Jun 2012 Jun 2012
	Management of Gauge: Field Face to Field Face Dimensions of RT/NR60 switches C - E	1	
TEF3239H	Management of Gauge: Field Face to Field Face Dimensions of NR60 switches F - G	1	Jun 2012
TEF3240	Assessment of Minimum Permitted Rail Depth	1*	Sep 2013
TEF3242	Level Crossing Vertical Profile Inspection Sheet (LXi29)	1	Jun 2012
TEF3243	Level crossing Inspection Record Form	1	Jun 2012
TEF3246	Certificate of Competence – Authorised Persons Levels 2, 3 and 4	3	Mar 2021
TEF3247	Mobile Flashbutt Weld Worksite Planning Form	1*	Dec 2012
TEF3248	Drainage Inspection Form	2*	Feb 2015
TEF3249	Arc Welding Worksite Planning and Resource Request Form	1*	Jun 2013
TEF3250	Post U15 Course Mentorship Form	1	Aug 2013
TEF3251	Phoenix Probe Performance Checks	1	Jun 2015
TEF3253	Switch Inspection Interval Risk Assessment	2*	Jun 2019
TEF3254	Proposal for Track Refurbishment/Reactive Renewal S&C	1*	Sep 2015
TEF3255	Specification for Track Refurbishment / Reactive Renewal S&C	2*	Dec 2019
TEF3256	Train Borne Inspection RAM(T) Authorisation	2*	Jun 2017
TEF3258	Risk Assessment Following Loss of Planned UTU inspection - Record of Decisions Taken and Mitigation Implemented	2*	Mar 2020
TEF3260	Periodic PLPR Review	1	Mar 2016
TEF3261	PLPR Exclusion File Change Request	3	Jun 2020
TEF3262	S&C Design - Risk Categorisation Tool	3*	Dec 2019
TEF3263	Track Geometry Recording RAM[T] Authorisation	1*	Jul 2016
TEF3264	Assessment of Fusion Face Defects In Aluminothermic Welds	1	Dec 2016
TEF3265	Certificate of Gauging Compatibility	2*	Sep 2019
TEF3267	Manual Track Geometry Measurement – Method Selection Tool	2*	Jun 2017
TEF3268	Cyclic Top Faults:scope, Check, Prevent and Signoff Form	2*	Jun 2017
TEF3272	Initial ESR Calculation Form	1*	Mar 2019
TEF3273	Initial Emergency Speed Restriction Installation Form	1*	Mar 2019
		1*	
TEF3274	UTU Investigation Request		Mar 2020
TEF3275	Recovery Request Form	1*	Mar2020
TEF3276	Structural Expansion Joint Inspection Form	2*	Mar 2020
TEF3277	Structural Expansion Joint Installation Form	2*	Mar 2020
TEF3278	Modular S&C Risk Assessment Tool	1*	Sep 2019
TEF3279	Longitudinal Bearer Management Plan	1	Mar 2020
TEF3280	Press Crossing Adjustment Form	1*	Dec 2020
TEF3281	Press Switch Adjustment Form	1*	Dec 2020
TEF3282	Expansion Switch Adjustment Form	1*	Dec 2020
TEF3283	Application to Go Live: Plain Line CWR RBM Regime	1	Mar 2021
TEF3284	Declaration of CRT Management Intent	1*	Dec 2020
TEF3285	CRT Competency Matrix	1*	Dec 2020
TEF3286	SFT Assessment	1*	Dec 2020
TEF3287	CRT Assessment Form 1	1*	Dec 2020
TEF3288	CRT Assessment Form 2	1*	Dec 2020
TEF3289	CRT Assessment Form 3A	1*	Dec 2020
TEF3290	CRT Assessment Form 3B	1*	Dec 2020
TEF3291	CRT Assessment Form 4	1*	Dec 2020
TEF3292	Short Term CRT Management Suspension Authorisation	1*	Dec 2020

Number	Title	Issue	Issue Date
TEF3293	Long Term CRT Management Suspension Authorisation	1*	Dec 2020
TEF3294	Stillage Rail Temperature Log Sheet	1*	Dec 2020
TEF3295	Site Rail Temperature Log Sheet	1*	Dec 2020
TEF3297	Balfour Beatty RT60 Elevated Housing Inspections	1*	Dec 2020
TEF3298	Excavation and Ballast As Built	1*	Mar 2021
TEF3299	Track Materials Calculator	1*	Mar 2021

\* These documents are in Excel format

NR/L3/TRK/0027	Excavation and Ballast As Built Issue 3; Mar 21	Compliance 06/06/21	Replaces NR/L3/INI/TK0027 Iss 2: Jun 08
		00/00/21	1.1.1.20,

This document sets out the requirements and process for measuring and recording hidden works including the excavation and reinstatement of track bed layers and the installation of geosynthetics compliance to Network Rail standards, Site Particular Specifications and the Contract Technical Specification (or equivalent). This document controls the risk of inadequately or incorrectly recording hidden works.

NR/L3/TRK/0030	Reinstatement of Absolute Track Geometry (ATG) West	Compliance	Replaces
	Coast Main Line (WCML) Routes Issue 2; Jun 17	02/09/17	NR/L3/TRK/0030 lss 1; Jun 08

This procedure defines how Infrastructure Projects (IP) and other approved suppliers:

- Manage the reinstatement of the ATG track alignment for plain line and Switch & Crossing (S&C)
- Will manage changes to the ATG Design
- · Design track adjacent to ATG alignments

NR/L3/TRK/055 W	ork Instructions for Ultrasonic Rail Testing Issue 4; Dec 20	Compliance 05/12/20	<b>Replaces</b> NR/L3/TRK/055 Iss 3; Mar 20
		03/12/20	NIVES/11VV0551555, Wal 20

This document defines the ultrasonic inspection procedures to be used to inspect track as specified in NR/L2/TRK/001 Inspection and Maintenance of Permanent Way to detect cracks in the rail and prevent rail breaks

NR/L3/TRK/055/	Title	Issue	Issue Date
U1	Ultrasonic Inspection of Fishplated Joints and Holes in Plane Line Using Hand Held Transducers.	1	Sep 2016
U5	Ultrasonic Assessment of Rail Head Defects to Determine Horizontal Length and Vertical Depth of Reported Discontinuity.	1	Sep 2016
U6	Ultrasonic Inspection for Lack of Fusion of Aluminothermic Welds.	1	Sep 2016
U7	Rail Measurement	1	Sep 2016
U8	Conformation and Examination of Vertical Longitudinal Defects.	1	Sep 2016
U10	Ultrasonic Inspection of Adjustment Switches	1	Sep 2016
U15	Ultrasonic Testing of Rail Using a Roller Search Unit Rail Testing System Including Identification & Sizing of 37° Suspects Reported by the UTU	3	Dec 2020
U16	Ultrasonic inspection of Fishplated Rail Joints and Bolt Holes Using the Sperry Roller Search Unit Rail Testing System.	1	Sep 2016
U17	Ultrasonic Inspection of Rail Foot for Transverse Cracks Using Sperry Roller Search Unit Rail Testing System.	1	Sep 2016
U19	Ultrasonic Inspection of Switches and Crossings Including Bolt Holes Not at the Rail End.	1	Sep 2016
U20	Ultrasonic Testing Procedure for Bolted IsolierstoB IVB 30° Scarf Joints	1	Sep 2016

NR/L3/TRK/063	Recycling and Reuse of Switches & Crossings	Compliance	Replaces
	Issue 2; Dec 20	05/12/20	RT/CE/S/063 lss 1; Oct 96

This document specifies the criteria for the reuse of switches and crossings (S&C) to:

a) control the specification of the re-production of used switch and crossing (S&C) units;

b) ascertain their suitability for reuse;

c) define permitted remedial work which economically maximises their viability; and

d) identify restrictions of reuse in certain circumstances.

NR/L3/TRK/063/	Title	Issue	Issue Date
01	Scoping and Assessment of S&C Units for Recycling	1	Dec 2020
02	Removal, Handling and Storage of S&C Units for Recycling	1	Dec 2020
03	Rectification and Inspection of Recycled S&C Units	1	Dec 2020

NR/L3/TRK/1010	Management of Responses to Extreme Weather Conditions	Compliance	Replaces
	at Structures, Earthworks and Other Key Locations	26/08/08	NR/L3/MTC/TK0167 lss 1; Oct 07
	Issue 2, Aug 08		

This process outlines the roles and responsibilities for the maintenance organisation to manage the necessary actions in order to protect the line as a result of extreme weather conditions including water action (including flooding, storm, wave action, scour) at structures, earthworks and other key locations.

(Contains NR/BS/LI/292)

4.23 IRAUN				TRI Level
NR/L3/TRK/1011	Management of Permanent Way Inspections Issue 3; Aug 08	Compliance 26/08/08	<b>Replaces</b> See below	
This Procedure de	C/MTC/TK0070 Iss 1, NR/PRC/MTC/TRK/0075 Iss 2, NR/PRC/MTC/TK fines the standard process, roles and responsibilities for Permanent Way intenance of Permanent Way NR/L2/TRK/001 and Track Inspection Han rences.	0135 Iss 1 y inspections on th	ne network in accordar	
NR/L3/TRK/1012	Management of Manual Ultrasonic Weld Testing Issue 2; Aug 08	Compliance 26/08/08	<b>Replaces</b> NR/PRC/MTC/TK008	4 Iss 1; Feb 06
<ul> <li>NR/L2/TRK/00</li> <li>NR/L2/TRK/05</li> <li>NR/SP/TRK/11</li> <li>The procedure cov</li> </ul>	fines the standard process, roles and responsibilities for manual ultrasor 1 Inspection and Maintenance of Permanent Way 5 Rail Testing: Ultrasonic Procedures 10 Qualification and Certification of NDT personnel written practice – Ul rers the initial creation of the testing programme through to removal or fu udes the monitoring and review of the programme.	trasonic Testing		nce with:
NR/L3/TRK/1013	Maintenance of Track Assets Issue 2; Aug 08	<b>Compliance</b> 26/08/08	Replaces NR/PRC/MTC/TK013 NR/PRC/MTC/TK012	
	s document is to define the roles and responsibilities in the planning and s to fit in with the national planning process and timescales.	undertaking of ro	utine maintenance act	ivities of track
NR/L3/TRK/1014	Management of Broken Rails Issue 3; Aug 08	Compliance 26/08/08	Replaces NR/L3/MTC/TK0068	lss 2; Oct 07
This document def	ines the process to be adopted for the management of broken rails, inclu	uding the recordin	g of details and trend ı	monitoring.
NR/L3/TRK/1015	Management of Basic Visual Inspection Issue 5; Dec 19	<b>Compliance</b> 07/03/2020	Replaces NR/L3/TRK/1015 lss	4; Mar 17
This modularised s providing tier 1 Sa	standard describes the management of Basic Visual Inspection by patrol tety Inspections	ling or other recog	nised alternative meth	ods of
NR/L3/TRK/1015/	Description		Iss	ue Issue Da
)1	Track Patrolling		1	Sep 201
)2	Plain Line Pattern Recognition Introduction and Support		3	Dec 201
NR/L3/TRK/1016	Managing the Raising / Removing of Track Speed Restrictions and Inspecting the Line After Track Engineering Work Issue 1; Dec 10	<b>Compliance</b> 05/03/11	<b>Replaces</b> New at Issue 78	
	ails the requirements for the management of competence, including train rpose of raising / removing speed restrictions and inspecting the line after			
NR/L3/TRK/1017	Inspection for Raising/removing Speed Restrictions and Inspecting the Line After Track Renewal Work Issue 1; Dec 10	Compliance 05/03/11	Replaces NR/L3/INI/CP0023 Is	s 2; Jun 08
and structures. Th It specifies a struc	each of the primary components of the Railway System: track, signalling s Network Rail standard specifies the process for inspecting track renew ured, comprehensive and consistent approach that achieves compliance intenance of permanent way - Inspection.	als work undertak	ken on Network Rail in	frastructure.
NR/L3/TRK/1018	Inspection for Raising / Removing Speed Restrictions And Inspecting the Line After Track Maintenance and Refurbishment Work Issue 1; Dec 10	<b>Compliance</b> 05/03/11	<b>Replaces</b> New at Issue 78	
	ails the requirements for persons who will be inspecting the permanent a pecting the line after track maintenance and refurbishment work and giv			
NR/L3/TRK/1101	The Management of Rail Defect Removal Timescales Issue 3; Sep 10	Compliance 04/09/10	Replaces NR/L3/TRK/1101 Iss	2; Aug 08
	fines the process, roles and responsibilities in the management of occas e timescales for the removal of discrete rail defects.	sional short term d	ispensations for the e	ceedance of

#### NR/L3/TRK/1102 Management of Rail Defects Issue 2; Aug 08

Compliance 26/08/08

Replaces NR/PRC/MTC/TK0069 lss 1; Oct 06

This document details the procedure to be adopted for the management of rail defects.

NR/L3/TRK/2049	Track Design Handbook Issue 14; Jun 17	Compliance	Replaces
	-	02/09/17	NR/L2/TRK/0049 lss 13; Mar 16

This specification gives the requirements for the design of track alignments and layouts. Information provided on track geometry, the mathematics of track layouts, switch and crossing (S&C) assemblies, sleepers and rail fastenings is intended to ensure that designs take proper account of the speed of traffic.

NR/L3/TRK/2049/	Title	Issue	Issue Date
mod01	Guidance and Principles	1	Mar 2016
mod02	Mathematics	1	Mar 2016
mod03	Assembly	1	Mar 2016
mod04	Components	1	Mar 2016
mod05	System Interfaces	2	Jun 2017
mod06	Miscellaneous	1	Mar 2016
mod07	Gauging	2	Jun 2017

NR/L3/TRK/2070	Design Specification S&C System:- NR60/HPSS and NR60/	Compliance	Replaces
	Hydrive Configurations Issue 1; Aug 07	31/08/07	

To define the design specifications for NR60 / HPSS and NR60 / Hydrive configurations This document defines the interface dimensions for S&C components between the Track, Signalling and Electrification and Plant functions for these configurations.

NR/L3/TRK/02201	Management of Risk Arising from Deferred Renewals (Track)	Compliance	Replaces
	Issue 1; Mar 17	03/06/17	New at Issue 103

This standard sets out how to manage the deferred renewal process and the actions required during each stage

NR/L3/TRK/3001	Standard Maintenance Procedure: Ordering of Switch and	Compliance	Replaces
	Crossing Components Issue 3; Aug 08	26/08/08	NR/L3/MTC/TK0122 Iss 2; Dec 07

The purpose of this document is to advise all parties within the maintenance function of their roles and responsibilities in the planning and ordering process for maintenance switch & crossing Units.

NR/L3/TRK/3011	Management of Rail Stress and Critical Rail Temperatures	Compliance	Replaces
	Issue 3; Aug 08	26/08/08	NR/L3/MTC/TK0077 Iss 2; Oct 07

This Procedure defines the standard process, rolses and responsibilities related to the management of stress in rails.

NR/L3/TRK/3012	Management of Hot Weather Precautions (Track)	Compliance	Replaces
	Issue 2; Aug 08	26/08/08	NR/L3/MTC/TK0074 lss 1; Dec 07

This Standard Maintenance Procedure details the roles and responsibilities within the Maintenance organisation in the management of weather precautions relating to hot weather situations.

NR/L3/TRK/3013	Management of Cold Weather Precautions (Track)	Compliance	Replaces
	Issue 1; Oct 07	26/08/08	NR/L3/MTC/TK0174 Iss 1; Oct 07

This Standard Maintenance Procedure details the roles and responsibilities within the maintenance organisation in the management of weather precautions relating to cold weather situations.

NR/L3/TRK/3122	Management of Coal Mining Subsidence Affecting Track	Compliance	Replaces
	Infrastructure Issue 1; Dec 09	06/03/10	New at Issue 74

This document gives direction and information to technicians, engineers and managers who are engaged in the management of coal mining subsidence affecting track infrastructure. Information includes how to interpret mining reports and other information provided by the Network Rail Principal Mining Engineer (PME).

NR/L3/TRK/3201 Management of Tight Clearances and Track Position	Compliance	Replaces
Issue 2; Aug 08	26/08/08	NR/L3/MTC/TK0071 lss 1; Mar 08

This process outlines the requirements of the maintenance organisation to manage the monitoring and survey of track position relative to fixed structures, manage and undertake the work associated with the process in accordance with:

• NR/L2/TRK/001 Inspection and Maintenance of Permanent Way

NR/L2/TRK/3201 Management of Tight Clearances and Track Position

NR/L3/TRK/3202	Management of Track Geometry Recording and Remedial	Compliance	Replaces
	Actions Issue 3; Aug 08	26/08/08	NR/PRC/MTC/TK0072 Issue 2; Apr 06

This procedure details how the Maintenance Organisation is to manage its responsibility for measurement of track geometry and for identifying and undertaking work arising.

NR/PRC/MTC/TK0002 lss 1; Jun 06

#### NR/L3/TRK/3220 Planning of On-track Machines Issue 3; Aug 08 Compliance Replaces

The purpose of this document is to standardise the process, roles and responsibilities for the planning of On Track Machine (OTM) operations on the Network Rail network.

26/08/08

NR/L3/TRK/3230	Control of On-track Machines Issue 2; Aug 08	Compliance 26/08/08	<b>Replaces</b> NR/PRC/MTC/TK0003 lss 1; Jun 06
----------------	--	------------------------	--

This procedure defines the standard process, roles and responsibilities for the control on site of on track machine operations in maintenance worksites.

(Contains NR/BS/LI/305)

NR/L3/TRK/3240 Preparation for use of On-track Machines Issue 2	; Aug 08 Compliance 26/08/08 Replaces NR/PRC/MTC/TK0004 Iss 1; Jun 06
---	---

To ensure that tamping, stone blowing, dynamic track stabilisers and ballast regulating works deliver the required results in terms of agreed outputs, productivity, track geometry and longevity by mandating activities in the preparation of track for treatment with on-track machines (OTM). This maintenance procedure shall be used when planning, preparing & delivering OTM works and links to standard maintenance procedure NR/ PRC/MTC/TK0002: "Planning of 'On-track' Machines".

NR/L3/TRK/3241	Marking of Track for Tamping Machines Issue 3; Dec 19	Compliance	Replaces
		07/03/2020	NR/L3/TRK/3241 lss 2; Mar 19

This document is one of two related control documents, the other being NR/L3/TRK/3242, that specify correct and accurate track marking for On Track Machines (OTM). Consistent track marking:

a) helps to avoid confusion between the operators and Network Rail (NR) Technical Staff about the work required;

b) helps to reduce or remove damage to infrastructure and prevents delays;

c) enables tamping closer to obstructions where previously whole sleepers may otherwise have been missed by the On Track Machine which leads to better quality, and more accurately tamped track; and

d) provides intangible benefits of:

• increased engagement of the Track Geometry Supervisor (TGS) on site;

• improved relationships and communication between NR and operators (external contractors) on site; and

• greater "buy-in" to the pre-site preparation and design process.

This standard is part of a pair of related standards, the other being NR/L3/TRK/3241, Marking of track for tamping machines, that specify correct and accurate track marking. Consistent track marking will:

a) avoid confusion between the operators and Network Rail Technical Staff about the work required;

b) reduce or remove damage to infrastructure, preventing delays caused due to overrun as the damage is repaired. Sometimes such damage necessitates planning of further shifts which further reduce access for other works;

c) provide intangible benefits of:

increased engagement of the TQS on site;

· improved relationships and communication between NR and operators (external contractors) on site;

• greater "buy-in" to the pre-site preparation and design process.

NR/L3/TRK/3250	Post-work Activities Following Works Using On-track	Compliance	<b>Replaces</b>
	Maintenance Machines Issue 2; Aug 08	26/08/08	NR/PRC/MTC/TK0005
			lss 1; Jun 06

To ensure that on track machine treatment works deliver the required results in terms of agreed outputs, productivity, track geometry and longevity by mandating activities after treatment has been completed.

NR/L3/TRK/3260	Maintenance of an EPS (Enhanced Permissible Speed)	Compliance	Replaces
	Railway Issue 1; Mar 09	07/03/09	New at Issue 71

This document defines the roles, responsibilities and proces within the track maintenance delivery units for the maintenance of Enhanced Permissible (EPS) routes.

NR/L3/TRK/3261	ATG (Absolute Track Geometry) Maintenance Process Using	Compliance	Replaces
	'ATG Geometry Methods' Issue 1; Mar 09	07/03/09	New at Issue 71

This document defines the roles, responsibilities and process within the track maintenance delivery unit to maintain track alignment using 'ATG Geometry methods.

NR/L3/TRK/3262	ATG (Absolute Track Geometry) Maintenance Process Using	Compliance	Replaces
	'ATG Lite Method' Issue 1; Mar 09	07/03/09	New at Issue 71

This document defines the roles, responsibilities and process within the track maintenance delivery units to maintain track alignment using the 'ATG Lite method'.

NR/L3/TRK/3310	Re-gauging of Switch Units – Field Face to Field Face	Compliance	Replaces
	Method Issue 1; Jun 12	31/06/12	New at Issue 84

This document defines the roles, responsibilities and process within the track maintenance delivery units to maintain track alignment using the 'ATG Lite method'.

NR/L3/TRK/3402	Welding Process – Repair of Wheelburns and Squats	Compliance	Replaces
	Issue 3; Dec 08	01/03/09	NR/WI/TRK/03402 Iss 2; Aug 06

The equipment and processes described in this Work Instruction are to be used by Network Rail and Contractor's welding staff when carrying out welding repairs to wheelburn and squat type defects in track.

NR/L3/TRK/3405	Recording on Site Derailment Information Issue 2; Aug 08	Compliance 26/08/08	<b>Replaces</b> NR/L3/TRK/3405 lss 1; Feb 07
		20/00/00	

The purpose of this standard is to confirm the standardised track information requirements to be collected after a derailment occurs.

NR/L3/TRK/3406	Design, Installation and Maintenance of Modular Bearer	Compliance	Replaces
	Joints Issue 5: Mar 21	05/06/21	NR/L3/TRK/3406 lss 4: Sep 19

This standard gives requirements for the design, installation and maintenance of modular Switch and Crossing systems. The standard is split into modules for each aspect. The purpose of the document is to control the risk of the following failure modes occurring in

modular S&C layouts:

a) wide gauge;

b) damaged and ineffective thread on dowels at the bearer joint;

c) bearers cracking;

d) screws breaking (in shear at end of thread or head breaking off);

e) loose screws; and

f) twist faults around joints.

Additional video content **I** see page 15 for further information

NR/L3/TRK/3406/	Title (and any applicable Letters of Instruction)	Issue	Issue Date
01	Design and Positioning of Bearer Joints in Modular Switch and Crossing Layouts	2	Mar 2021
02	Installation of Modular S&C	1 ¤	Sep 2018
03	Inspection and Maintenance of Modular Switch and Crossing Bearer Joints	2	Mar 2021

NR/L3/TRK/3407	Management of Rail Welding Issue 3; Aug 08	Compliance 26/08/08	Replaces NR/L3/MTC/TK0081
			lss 2; Oct 07

This procedure applies to all aluminothermic and arc welding activities. It sets out the arrangements through which Network Rail complies with the minimum requirements for the management of rail welding on the permanent way, and of any consequent actions.

NR/L3/TRK/3415	Refurbishment of Switches and Crossings Issue 2; Mar 21	Compliance	Replaces
		06/03/21	NR/L3/TRK/3415 Iss 1; Dec 19

This document provides a process for the refurbishment of S&C assets. The aim of this process is to:

a) increase levels of workforce safety during construction on S&C refurbishment sites;

b) improve scoping and planning of S&C refurbishment works;

c) improve quality of S&C refurbishment works;

d) improve reliability of S&C assets following refurbishment works; and

e) deliver life extension of S&C assets and lower whole life cost in accordance with the Track Asset Policy.

NR/L3/TRK/3416	Management of Rails Ultrasonically Tested by the Ultrasonic	Compliance	Replaces
	Test Unit (UTU) Issue 1; Mar 20	06/06/2020	NR/L2/TRK/1120 Iss 2; Aug 08

This document provides a process for the management of UTU ultrasonic suspects and UTU ultrasonically untested track sections. This supports:

a) the requirements outlined in NR/L2/TRK/001/06; and

b) the Non-Actionable Repeat Marked Object (NARMO) process.

NR/L3/TRK/3417	Specification, Installation and Maintenance of Managed	Compliance	Replaces
	Track Position Issue 1; Dec 19	07/03/2020	New at Issue 114

There are safety and performance benefits to retaining track to an approved design alignment.

The purpose of this document is to provide:

a) a more robust means of control for controlling track position and clearances; and

b) a process for specifying, installing and maintaining track to a Managed Track Position (MTP).

TRK Level 3

NR/L3/TRK/3418	Repair of Concrete Bearer and Sleeper Fastening Systems and Bearer Joints Issue 1; Dec 20	<b>Compliance</b> 06/03/21	<b>Replaces</b> New at Issue	118	
b) control the meth	s standard is to: of derailment through wide gauge, ods used to repair concrete sleeper and bearer housings; of replacing dowels; and d) document stakeholders' responsibilities in tl	he integrity or the r	epair		
NR/L3/TRK/3510	Rail Friction Management Issue 2; Sep 11	Compliance 03/09/11	Replaces NR/L3/TRK/35	510 lss 1	1; Mar 11
management syste	s the minimum requirements for the installation, inspection, filling and mems designed and approved for Network Rail's permanent way. I/305 & NR/BS/LI/428)	aintenance of rail-r	mounted rail head	friction	I
NR/L3/TRK/3510/	Title (and any applicable Letters of Instruction)			Issue	Issue Date
A01	Lubrication of Plain Line Running Rails, S&C and Check Rails (Contains NR/BS	/LI/305 & NR/BS/LI/4	28))	1	Mar 2011
B01	Use of Top of Rail Friction Modifiers (Contains NR/BS/LI/305)			1	Mar 2011
C01	Use of Traction Gel Applicators			1	Sep 2011
NR/L3/TRK/3530	Track Lubricants Issue 1; Jun 12	<b>Compliance</b> 01/09/12	<b>Replaces</b> New at Issue 8	34	
<ul><li>Switch and cro</li><li>Fishplated join</li></ul>					
NR/L3/TRK/3530/	Title			Issue	Issue Date
A01	Curve Lubricants			1	Jun 2012
B01	S&C Slidechair Lubricants			1	Jun 2012
C01	Fishplated Joint Lubricants			1	Jun 2012
NR/L3/TRK/3701	Preparation of Site Specific Method Statement for Rail Delivery Issue 2; Aug 08	Compliance 26/08/08	<b>Replaces</b> NR/PRC/MTC Iss 1; Oct 05	/TK0060	)
To provide a site s maintenance work	pecific method statement to complement national delivery service's gene sites.	eric method statem	ents for the deliv	ery of ra	iil to
NR/L3/TRK/4004	Switch & Crossing Assemblies Issue 3; Dec 19	<b>Compliance</b> 07/03/2020	<b>Replaces</b> NR/L3/TRK/40	04 lss 2	2; Mar 11
This standard is intended to control the risk of incorrect components and processes being specified during the manufacture and assembly of switches and crossings (S&C). It refers to component specifications and controls found in other Network Rail standards. It specifies the components and processes that are subject to individual and collective product acceptance. It specifies the controls in place intended to minimise the risk from non-standard designs of S&C.					
NR/L3/TRK/4041	Maintaining Track Assets at Level Crossings Issue 1; Jun 12	Compliance 01/09/12	<b>Replaces</b> New at Issue 8	34	
This standard specifies the requirements for managing the installation, inspection, maintenance of track assets at operational level crossing infrastructure. It demonstrates that level crossing systems are compliant with legislation, reliable and safe.					
NR/L3/TRK/6001	Management of a Problem Statement Issue 2; Aug 08	Compliance 26/08/08	<b>Replaces</b> NR/SP/TRK/60 Iss 1; Feb 07	001	
the process for	e document is to define: the identification and development of a problem statement which must be presented to support a problem statement.				
NR/L3/TRK/6002	The Specification and Design of Plain Line Track Renewals	Compliance	Replaces		

NR/L3/TRK/6002	The Specification and Design of Plain Line Track Renewals	Compliance	Replaces
	Issue 2; Aug 08	26/08/08	NR/L3/TRK/6002 lss 1; Oct 07

The purpose of the document is to define the procedure to be used for the specification and design of plain line track renewals that are required to address asset condition.

NR/L3/TRK/7002	Reporting of Permanent Way Failures and Incidents	Compliance	Replaces
	Issue 2; Aug 08	26/08/08	NR/L3/TRK/7002 lss 1; Mar 08

This document describes a numerical system for Hazard Ranking of Permanent Way failures and incidents. The system is based on the principles of the Network Rail Standard RT/E/S/10047: Management of Safety Related Reports for Signalling and Operational Telecom (S&T), which ranks failures and incidents on a scale of 0 to 228 based on impact to operational safety.

NR/L3/TRK/7004	Track Standard Drawings (RE/PW Series) Issue 3; Mar 11	Compliance	Replaces
		04/06/11	NR/L2/TRK/7004 Iss 2: Aug 08

The purpose of this standard is to specify a consistent presentational style for the production of Network Rail Standard Track Component and General Arrangement Drawings.

NR/L3/TRK/7005	Track Quality Requirements at Wheel Impact Load Detection	Compliance	Replaces
	System Locations Issue 1; Dec 17	02/06/18	New at Issue 106

Wheel Impact Load Detection systems, such as Gotcha, identify vehicles with significant wheel defects and produce real-time information. This allows the risk of track damage or derailment to be reduced through identifying trains with wheel defects which are then run at slower speed or, in extreme cases, stopped.

Failure to maintain the track in accordance with this document will result in equipment being switched off, and track damaging wheelsets going undetected, which could result in broken rails and derailment.

NR/L3/TRK/7006	Creation and Application of Initial ESR Design Issue 1; Mar 19	Compliance	Replaces
		06/03/21	New at Issue 111

This document provides a process for completing an initial emergency speed restriction to support the control of the hazards associated with a train exceeding an emergency speed restriction, allowing the safe passage of rail traffic.

NR/L3/TRK/7012	Critical Rail Temperature Management for Projects	Compliance	<b>Replaces</b>
	Issue 1; Dec 20	06/03/21	NR/PRC/MPI/TK0022 lss 1

The purpose of this standard is to provide procedures for the identification, recording and management of sites requiring Critical Rail Temperature (CRT) determined by NR/L2/TRK/001/mod14, to manage track in hot weather and mitigate the risk of track buckle given in the bow tie NR/GN/TRK/8001/0403 whilst undertaking activities covered in scope of this standard

NR/L3/TRK/7014	Inspection and Maintenance of Permanent Way using Risk	Compliance	Replaces
	Based Maintenance (Plain Line CWR Track) Issue 1; Mar 21	05/06/21	New at Issue 119

This standard defines alternative inspection and maintenance regimes to those mandated in NR/L2/TRK/001 based on the application of Risk Based Maintenance (RBM). This simplifies the implementation of Risk Based Maintenance regimes detailed in NR/L2/MTC/10662/05.

	Work Instructions		
NR/WI/TRK/03401	Welding Process – Use of Welding Tents Issue 2; Feb 07	Compliance	<b>Replaces</b> NR/WI/TRK/03401 Iss 1; Jan 06

The equipment and processes described in this Business Process Document are to be used by Network Rail and Contractors welding staff for the protection from the weather of staff, materials and worksites whilst installing aluminothermic welds.

NR/WI/TRK/03404	Welding Process – Use of Welding Umbrella and Support	Compliance	Replaces	
	Clamp Issue 1; Feb 07			

The equipment and processes described in this work instruction are to be used by Network Rail and Contractor's welding staff for the protection from the weather of staff, materials and worksites whilst installing aluminothermic welds and carrying out maintenance arc welding.

	Guidance Notes		
NR/GN/OTK/5000	Index of Off-Track and Drainage Drawings Issue 2; Mar 21	<b>Compliance</b> N/A	<b>Replaces</b> NR/GN/OTK/5000 lss 1; Jun 19
This guidance note p	rovides the index and version control for:		

This guidance note provides the index and version control for: a) drainage and off-track standard drawings; and

b) drainage and off-track bowtie risk management diagrams

This work instruction provides the methods and techniques for identifying, recording and managing infestations of invasive, non- native species (INNS) and harmful plants for those who undertake vegetation management activities on or near Network Rail Infrastructure.

# NR/GN/OTK/6202 Protecting Railway Assets During Vegetation Work Compliance Replaces Issue 1; Mar 19 N/A New at Issue 111

Wood waste generated from vegetation management can become hazardous when left on the lineside and when large amounts of cut material is collected or processed in one location.

 NR/GN/TRK/058
 S&C Track Design Good Practice Guide Issue 1; Dec 16
 Compliance
 Replaces

 N/A
 New at Issue 102

This guidance note enables better specification and design of S&C, leading to a significant improvement in layout performance, reliability, longevity and safety.

It also forms part of Infrastructure Projects - Track's 'Safe by Design' initiative to

- Drive safety by design across the National S&C Programme
- Lead the optimal specification for S&C renewals and refurbishment
- Evolve design philosophy nationwide and
- Drive S&C system reliability.

NR/GN/TRK/059	Delivering High Quality S&C Renewals Issue 1; Jun 17	Compliance	Replaces
		N/A	New at Issue 104

This document forms part of a comprehensive set of resources available to the Supply Chain Community involved in the Specification, Design, Manufacture and Installation of Switch and Crossings on Network Rail Controlled Infrastructure. Its aim is to provide instruction, reference, guidance and training in the fulfilment of providing a consistent and quality service in the delivery of Switch and Crossings to our customers.

NR/GN/TRK/060	A Guide to Track Geometry Trend Analysis as a Precursor to	Compliance	Replaces
	Speed Restrictions Issue 1; Jun 17	N/A	New at Issue 104

This guidance document enables the identification of potential speed restriction and track safety related risks, through data analysis so that appropriate remedial or preventative actions can be applied (short/medium/long-term) to manage poor track conditions and reduce the likelihood of an unsafe condition or a speed restriction being imposed.

#### Associated Document

NR/GN/TRK/060/PG	A Guide to Track Geometry Trend Analysis as a Precursor to	Compliance	Replaces
	Speed Restrictions Issue 1; Jun 17	N/A	New at Issue 104

Best practice guide to track geometry trend analysis

NR/GN/TRK/065	NR 60 Mark 2 Standardised S&C – Assembly and	Compliance	Replaces
	Maintenance Issue 2; Sep 19	N/A	NR/GN/TRK/065 Iss 1; Sep 18

The purpose of this document is to provide guidance on the NR60 Mark 2 Standardised S&C System to:

• improve confidence in the system;

· increase reliability and productivity; and

· mitigate risks caused by installation errors introduced during assembly.

NR/GN/TRK/7001	Index of Track Work Information Sheets (TWI)	Compliance	Replaces
	Issue 16; Sep 19	N/A	NR/GN/TRK/7001 Iss 15; Sep 18

This Guidance Note provides the index and version control to the Track Work Information Sheets (TWIs) to be used in connection with Standard Maintenance Procedures, Method Statements, Work Instructions and Track Training Framework training documentation. *Additional video content* **(Text)** *available in some modules, see page 15 for further information.* 

NR/GN/TRK/7001	Title	Issue	Issue Date	Videos
TWI 2B001	How to Open out and Box in	1	Mar 2005	
TWI 2B002	How to Recognise Wet Bed Formation	1	Mar 2005	
TWI 2B003	How to Prepare Trial Holes	1	Mar 2005	
TWI 2B004	How to Regulate Ballast by Hand	2	Feb 2013	1
TWI 2B005	How to Prevent Wet Bed Formation	1	Mar 2005	
TWI 2B006	How to Treat Wet Beds Manually	3	Jul 2013	1
TWI 2B007	How to Dig Out Contaminated Ballast	1	Mar 2005	
TWI 2B008	How to Recognise Ballast Type	1	Mar 2005	
TWI 2B016	How to Maintain Ash Ballasted Track	1	Mar 2005	
TWI 2C001	How to Change Fishplates	1	Mar 2005	
TWI 2C002	How to Replace a Baseplate Plain Line	1	Mar 2005	
TWI 2C003	How to Remove and Fit Screw Type Fastenings	1	Mar 2005	
TWI 2C004	How to Remove and Fit Spike Fastenings	1	Mar 2005	
TWI 2C007	How to Remove Seized Fastenings	1	Mar 2005	
TWI 2C008	How to Install Maintenance Fastenings	1	Mar 2005	
TWI 2C009	How to Fit an Insulator	1	Mar 2005	
TWI 2C010	How to Install and Maintain Bullhead Keys	1	Mar 2005	
TWI 2C012	How to Replace Pads	1	Mar 2005	
TWI 2C013	How to Install a Standard AS Chairscrew	1	Mar 2005	
TWI 2C014	How to Referrule	1	Mar 2005	
Notwork	Pail Standards Page 101	06 March 04	June 2021	

NR/GN/TRK/7001	Title	Issue	Issue Date	Videos
TWI 2C015	How to Install Long Chairscrews	1	Mar 2005	
TWI 2C016	How to Install a Maintenance Screw	1	Mar 2005	
TWI 2C018	How to Recognise Inclined and Vertical Rail	1	Mar 2005	
TWI 2C020	How to Replace a Fishbolt	1	Mar 2005	
TWI 2C021	How to Recognise Fishbolt Types	1	Mar 2005	
TWI 2C023	How to Recognise Fishplate Types	1	Mar 2005	
TWI 2C024	How to Recognise Joint Types	1	Mar 2005	
TWI 2C025	How to Change a Check Block Bolt	1	Mar 2005	
TWI 2C027-2G032	How to Maintain Insulated Block Joints	2	Jun 2013	1
TWI 2C030	How to Fit a Multi-Groove Locking (MGL) Pin	1	Mar 2005	
TWI 2C031	How to Recognise a Broken Chair or Baseplate	1	Mar 2005	
TWI 2C032	How to Maintain Direct Fastenings	1	Mar 2005	
TWI 2C033	How to Install Maintenance Coils or Inserts	1	Mar 2005	
TWI 2C036	How to Prevent Rail Creep	1	Mar 2005	
TWI 2C037	How to Carry out a Gap Survey and Rail Adjusting on Jointed Track	5	Apr 2015	1
TWI 2C038	How to Recognise Pad Failure	1	Mar 2005	
TWI 2C040	How to Fit and Remove Rail Anchors	2	Mar 2012	
TWI 2C043	How to Recognise Fastenings	1	Mar 2005	
TWI 2C044	How to Carry out Basic Maintenance of Track Fastenings	1	Mar 2005	
TWI 2C045	How to Maintain Tight Joints	1	Mar 2005	
TWI 2C046	How to Recognise, Specify and Order Rail Pads	1	Mar 2005	
TWI 2G001	How to Use a Track Jack	1	Mar 2005	
TWI 2G002	How to Understand Critical Rail Temperature (CRT)	1	Mar 2005	
TWI 2G003	How to Recognise and Use Insulated Tools	1	Mar 2005	
TWI 2G004	How to Measure Voids	1	Mar 2005	
TWI 2G005	How to Use an Ironman	1	Mar 2005	
TWI 2G006	How to Use a Trolley	1	Mar 2005	
TWI 2G007	How to Detect and Avoid Cables	1	Mar 2005	
TWI 2G008	How to Recognise and Avoid Traction Return Bonds	1	Mar 2005	
TWI 2G009	How to Identify Types of Welds	1	Mar 2005	
TWI 2G010	How to Use a Rail Saw	1	Mar 2005	
TWI 2G011	How to Use a Rail Drill	1	Mar 2005	
TWI 2G012	How to Replace a Pot	1	Mar 2005	
TWI 2G013	How to Avoid Detection Failure	1	Mar 2005	
TWI 2G014	How To Use a Cross Level Transfer Gauge	1	Mar 2005	
TWI 2G015	How to Use a Sighting Board	1	Mar 2005	
TWI 2G016	How to Install Emergency Bridging Pieces	1	Mar 2005	
TWI 2G017	How to Recognise a Potential Buckle Site	1	Mar 2005	
TWI 2G018	How to Install an Emergency Indicator	3	Apr 2015	1
TWI 2G019	How to Apply a Speed Restriction in an Emergency	1	Mar 2005	
TWI 2G020	How to Install and Remove a Temporary AWS Magnet	3	Apr 2015	1
TWI 2G022	How to Erect Speed Restriction Boards	2	Nov 2013	1
TWI 2G028	How to Use a Vibrating Plate Compactor	1	Mar 2005	
TWI 2G029	How to Cold Expand Fishbolt Holes in Rail	2	Aug 2017	
TWI 2G030	How to Deal with Cracked or Broken Fishplates	1	Mar 2005	
TWI 2G033	How to Install or Replace an end Post in Jointed Track	1	Mar 2005	
TWI 2G035	How to Recognise Types of Insulated Joints	1	Mar 2005	
TWI 2G036	How to Lift and Pack a Rail Joint	3	Sep 2014	1
TWI 2G037	How to Install Emergency Clamped Fishplates	1	Mar 2005	
TWI 2G040	How to Repair Lipping at an IBJ	1	Mar 2005	
TWI 2G041	How to Install a Temporary Joint	1	Mar 2005	
TWI 2G042	How to Carry out Flame Cutting (Burning)	1	Mar 2005	
TWI 2G043	How to Carry out Disc Cutting Rail	1	Mar 2005	
TWI 2G044	How to Deal with a Defective Rail	2	May 2007	
TWI 2G045	How to Recognise Rolling Contact Fatigue (RCF)	1	Mar 2005	
TWI 2G046	How to Move Rail Manually	1	Mar 2005	
TWI 2G047	How to Measure Rail Depth	1	Mar 2005	
TWI 2G048	How to Recognise Rail Wear	1	Mar 2005	
TWI 2G049	How to Carry out Rail End Preparation	1	Mar 2005	
TWI 2G050	How to Measure and Define Rail Temperature	1	Mar 2005	
TWI 2G052	How to Recognise Wheel Burns	1	Mar 2005	
TWI 2G055	How to Recognise a Twist Rail	1	Mar 2005	
TWI 2G056	How to Dig a Cutter Bar Trench	1	Mar 2005	

NR/GN/TRK/7001	Title	Issue	Issue Date	Videos
TWI 2G057	How to Use Track Circuit Operating Clips	1	Mar 2005	
TWI 2G061	How to Recognise Gauge Spread	1	Mar 2005	
TWI 2G063	How to Install a Gauge Stop	1	Mar 2005	
TWI 2G064	How to Regauge Plain Line	1	Mar 2005	
TWI 2G065	How to Install and Maintain a Tie Bar	1	Mar 2005	
TWI 2G066	How to Remove an AD or BJB Sleeper	1	Mar 2005	
TWI 2G068	How to Secure Sleepers at the Lineside	1	Mar 2005	
TWI 2G070	How to Determine and Carry out Torque Settings	1	Mar 2005	
TWI 2G071	How to Maintain Buffer Stops	1	Mar 2005	
TWI 2G072	How to Remove and Dispose of Scrap and Debris	1	Mar 2005	
TWI 2G073	How to Inspect a Conductor Rail	1	Mar 2005	
TWI 2G074	How to Maintain Slab Track	1	Mar 2005	
TWI 2G075	How to Maintain a Sand Drag	1	Mar 2005	
TWI 2G076	How to Manage Sidewear	1	Mar 2005	
TWI 2G077	How to Lubricate a Continuous Check Rail	1	Mar 2005	
TWI 2G078	How to Work with DC Electrification	1	Mar 2005	
TWI 2G079	How to Work with AC Electrification	1	Mar 2005	
TWI 2G082	How to Use Rail Skates	1	Mar 2005	
TWI 2G084	How to Use Rail Scooters	1	Mar 2005	
TWI 2G085	How to Record Track Defects and Other Problems	1	Mar 2005	
TWI 2G086	Competency Requirements	1	Mar 2005	
TWI 2G092	How to Use a Dynamic Track Gauge	1	Mar 2005	
TWI 2G093	Erection / Dismantling of Fusion Welding Tent	2	Dec 2006	
TWI 2G094	Erection / Dismantling of Sheerspeed Welding Tent	2	Dec 2006	
TWI 2G095	Erection / Dismantling of Welding Umbrella and Support	2	Dec 2006	
TWI 2L001	How to Clean a Ballast Shoulder	1	Mar 2005	
TWI 2L002	How to Maintain a Cess	1	Mar 2005	
TWI 2L003	How to Install a Fence	2	Nov 2014	
TWI 2L004	How to Maintain a Fence	2	Dec 2014	
TWI 2L005	How to Carry out Weedkilling	1	Mar 2005	
TWI 2L007	How to Maintain Signs	1	Mar 2005	
TWI 2L008	How to Inspect Class III Boundary Measures	1	Mar 2017	
TWI 2P002	How to Drill Other Than Normal Grade Rail	1	Mar 2005	
TWI 2P003	How to Lubricate Fishplates	5	Oct 2015	3
TWI 2P004	How to Turn Rail Upright	1	Mar 2005	
TWI 2P005	How to Recognise Sleeper Types	1	Mar 2005	
TWI 2P006	How to Tighten Plain Line Rail Fastenings	1	Mar 2005	
TWI 2P007	How to Identify Rail Section and Steel	1	Mar 2005	
TWI 2P008	How to Recognise Rail Defects by Visual Inspection	1	Mar 2005	
TWI 2P009	How to Maintain a Rail Flange Lubricator	1	Mar 2005	
TWI 2P010	How to Move Rail	1	Mar 2005	
TWI 2P011	How to Install Rail (in CWR)	1	Mar 2005	
TWI 2P012	How to Inspect, Adjust and Maintain Adjustment Switches	3	Feb 2014	1
TWI 2P013	How to Understand Stressing	1	Mar 2005	
TWI 2P014	How to Use Sidearms And Rollers	1	Mar 2005	
TWI 2P015	How to Carry out Stressing Plain Line	1	Mar 2005	
TWI 2P016	How to Use a Rail Tensor	1	Mar 2005	
TWI 2P017	How to Carry out Unclipping and Clipping up of Flat Bottom Rail	1	Mar 2005	
TWI 2P018	How to Recognise Track Type	1	Mar 2005	
TWI 2P020	How to Measure the Switch Toe Opening	1	Mar 2005	
TWI 2P021	How to Recognise Longitudinal Timber Deterioration	1	Mar 2005	
TWI 2P023	How to Recognise Seized Joints	1	Mar 2005	
TWI 2P024	How to Repair Seized (Frozen) Joints	1	Mar 2005	
TWI 2P025	How to Recognise Plain Line Joint Defects	1	Mar 2005	
TWI 2P026	How to Carry out Joint Straightening	2	Jun 2017	1
TWI 2P027	How to Maintain Joints	1	Mar 2005	
TWI 2P029	How to Change a Rail in Jointed Plain Line Track	1	Mar 2005	
TWI 2P030	How to Carry out Resleepering	1	Mar 2005	
TWI 2P031	How to Recognise Centre Bound Sleepers	1	Mar 2005	
TWI 2P032	How to Recognise the Types of Concrete Sleeper	1	Mar 2005	
TWI 2P033	How to Square Sleepers	1	Mar 2005	
TWI 2P035	How to Maintain Steel Sleepered Track	1	Mar 2005	

NR/GN/TRK/7001	Title	Issue	Issue Date	Videos
TWI 2P036	How to Change a Plain Wooden Sleeper by Hand	2	Mar 2012	1
TWI 2P037	How to Pull Through a Timber Sleeper	1	Mar 2005	
TWI 2P038	How to Turn a Timber Sleeper	1	Mar 2005	
TWI 2P040	How to Shim a Joint	2	Sep 2014	1
TWI 2P041	How to Adjust Sleeper Spacing	1	Mar 2005	
TWI 2P042	How to Renew Adjustment Switch	1	Mar 2005	
TWI 2P043a	How to Change a Concrete Sleeper by Hand	2	Mar 2012	1
TWI 2P043b	How to Change a Concrete Sleeper Using an RRV	4	Apr 2015	1
TWI 2P044	How to Maintain Guard Rail	1	Mar 2005	
TWI 2P046	How to Move Short Rail Lengths	1	Mar 2005	
TWI 2P047	How to Recognise End Bound Sleepers	1	Mar 2005	
TWI 2P048	How to Change a Plain Line Baseplate or Chair	3	Feb 2013	1
TWI 2S002	How to Recognise and Describe S&C Bearers	1	Mar 2005	
TWI 2S003	How to Recognise Switch Types	1	Mar 2005	
TWI 2S004	How to Lubricate Switches	1	Mar 2005	
TWI 2S005	How to Change Blocks in S&C	1	Mar 2005	
TWI 2S006	How to Tighten S&C Fastenings	1	Mar 2005	
TWI 2S007	How to Recognise Strengthened S&C	1	Mar 2005	
TWI 2S008	How to Use De-Icer	1	Mar 2005	
TWI 28009	How to Replace Baseplates in S&C	1	Mar 2005	
TWI 28000	How to Replace Slide Baseplates in S&C	1	Mar 2005	
TWI 28013	How to Change a Crossing Timber	1	Mar 2005	
TWI 28013	How to Pull through S&C Timbers	1	Mar 2005	
TWI 28014	How to Recognise Bolt Failure	1	Mar 2005	
		1		
TWI 2S016	How to Replace a Single Stud Bolt	1	Mar 2005	
TWI 2S018	How to Replace a Fishplated Common Crossing		Mar 2005	
TWI 2S019	How to Maintain Built up Crossings	1	Mar 2005	
TWI 2S021	How to Recognise Types of Crossing	1	Mar 2005	
TWI 2S026	How to Maintain Catchpoints and Spring Points	1	Mar 2005	
TWI 2S031	How to Replace a Check Rail in S&C	1	Mar 2005	
TWI 2S032	How to Change a Rail in CWR	1	Mar 2005	
TWI 2S033	How to Carry out a Complete Treatment of Switches on Timber Bearers	4	Jun 2014	1
TWI 2S037	How to Maintain Dry Slide Inserts	1	Apr 2005	
TWI 2S038	How to Install End Plates	1	Apr 2005	
TWI 2S040	How to Maintain Hand Points	1	Mar 2005	
TWI 2S044	How to Treat a Hogged Switch Rail	1	Mar 2005	
TWI 2S048	How to Regauge a Turnout	1	Mar 2005	
TWI 2S049	How to Assess Basic S&C Maintenance Needs	1	Mar 2005	
TWI 2S052	How to Secure Points out of Use – Selecting and Fitting the Correct Clip and Scotch	2	Aug 2014	
TWI 2S055	How to Fit the Balfour Beatty Scotch Assembly to Secure Switches out of Use	1	Mar 2005	
TWI 2S056	How to Maintain Switch Diamonds	1	Mar 2005	
TWI 2S057	How to Replace a Switch Heater Pad or Cartridge	1	Mar 2005	
TWI 2S059	How to Inspect Switch Heaters	1	Mar 2005	
TWI 2S071	How to Maintain a Swing Nose Crossing	1	Mar 2005	
TWI 2S072	How to Handle S&C	1	Mar 2005	
TWI 2S073	How to Maintain a Continuous Check Rail	1	Mar 2005	
TWI 2S074	How to Replace an S&C Check Chair	1	Mar 2005	
TWI 2S075	How to Install a Rail Seating Pad in S&C	1	Mar 2005	
TWI 2S077	How to Recognise Baseplates and Chairs in S&C	1	Mar 2005	
TWI 2S079	How to Provide Manual Assistance to S&C Tamping	1	Mar 2005	
TWI 2S080	How to Stoneblow S&C Using Hand-Held Stoneblowers	1	Mar 2005	
TWI 2S081	How to Change a Half Set of Switches on Timber Bearers	2	Feb 2013	1
TWI 2S082	How to Repair a Common Crossing Nose and Wingrail Using BV1000	1	Aug 2013	1
TWI 2S083	How to Repair a Switch Blade Using BV1000	2	Sep 2014	1
TWI 2T001	How to Permanently Mark out a Curve for Tamping	1	Mar 2005	
TWI 2T003	How to Link Site Conditions to Alignment	1	Mar 2005	
TWI 2T007	How to Carry out Measured Shovel Packing (MSP)	5	Feb 2014	1
TWI 2T008	How to Prepare Track for Tamping	1	Mar 2005	
TWI 2T009	How to Recognise Cyclic Top	1	Mar 2005	
TWI 2T010	How to Carry out Kango Packing	2 ¤	Mar 2012	
	, , , , ,			L

NR/GN/TRK/7001	Title	Issue	Issue Date	Videos
TWI 2T012	How to Carry out Lift and Pack Plain Line	1	Dec 2011	1
TWI 2T013	How to Lift and Pack Plain Line	1	Mar 2005	
TWI 2T014	How to Lift and Pack S&C	1	Mar 2005	
TWI 2T018	How to Prepare Track for Stoneblowing	1	Mar 2005	
TWI 2T019	How to Lower Track Under Traffic	1	Mar 2005	
TWI 2T020	How to Look After Track After Lifting and Packing or Tamping	1	Mar 2005	
TWI 2T023	How to Repair Misalignments by Hand	1	Mar 2005	
TWI 2T024	How to Measure and Define Twist	1	Mar 2005	
TWI 2T025	How to Carry out Hand-Held Stoneblowing on Plain Line	2	Jan 2016	
TWI 2T026	How to Repair a Level 2 Exceedence	1	Mar 2005	
TWI 3B002	How to Decide on Ballast Depth	1	Mar 2005	
TWI 3B003	How to Understand Blanket Design	1	Mar 2005	
TWI 3B004	How to Plan Ballast Regulation	1	Mar 2005	
TWI 3B006	How to Manage Multiple Wet Bed Formation	1	Mar 2005	
TWI 3B007	How to Carry out a Maintenance Ballast Drop	1	Mar 2005	
TWI 3B008	How to Order Ballast	1	Mar 2005	
TWI 3B009	How to Assess the Suitability of Stone	1	Mar 2005	
TWI 3B010	How to Assess the Condition of Ballast	1	Mar 2005	
TWI 3B011	How to Carry out Machine Reballasting	1	Mar 2005	
TWI 3B013	How to Manage Subsidence	1	Mar 2005	
TWI 3B014	How to Prepare Track for the Ballast Regulator	1	Mar 2005	
TWI 3B015	How to Glue Ballast	1	Mar 2005	
TWI 3B016	How to Regulate Ballast by Machine	1	Mar 2005	
TWI 3B017	How to Assess the Quantity of Ballast Required for Maintenance	1	Mar 2005	
TWI 3B018	How (& when) to Use Geotextiles	1	Mar 2005	
TWI 3B019	How to Maintain a Syphon	1	Mar 2005	
TWI 3B020	How to Clear a Culvert	1	Mar 2005	
TWI 3B021	How to Manage Sub-Standard Ballast Depths	1	Mar 2005	
TWI 3B022	How to Carry out Mechanical Ballast Cleaning	1	Mar 2005	
TWI 3C003	How to Specify and Order Baseplates	1	Mar 2005	
TWI 3C008	How to Order Pandrol Clips	1	Mar 2005	
TWI 3C011	How to Specify the Correct Type of Insulator	1	Mar 2005	
TWI 3C015	How to Manage Rail Creep	1	Mar 2005	
TWI 3C025	How to Assess the Condition of Timber Sleepers and Bearers	1	Mar 2005	
TWI 3C025	How to Manage Dynamic Gauge Spread in Sleepered Track	1	Mar 2005	
TWI 3C029	How to Decide Whether To Use Serviceable Material	1	Mar 2005	
TWI 3C031	How to Assess and Manage the Life of Concrete Sleepers	1	Mar 2005	
TWI 3C032	How to Specify the Correct Type of Sleeper	1	Mar 2005	
TWI 3C034	How to Manage Concrete Sleepered Track	1	Mar 2005	
TWI 3C034	How to Repair a Concrete Sleepered Hack	1	Mar 2005	
TWI 3C038		1	Mar 2005	
TWI 3G002	How to Order Large Track Components How to Decide on an Appropriate "Condition of Track" Speed Restriction	1	Mar 2005	
TWI 3G002		1	Mar 2005	
TWI 3G003	How Line Speeds Are Determined	1	Mar 2005	
	How to Manage Permanent Increases in Line Speed			
TWI 3G008	How to Manage a Change in Traffic	1	Mar 2005 Mar 2005	
TWI 3G010	How to Decide on Whether to Use Steel Sleepers	1		
TWI 3G012	How to Install Cross-Track Ducts		Mar 2005	
TWI 3G013 TWI 3G014	How to Manage Track with 3rd Rail Electrification	1	Mar 2005	
	How to Manage Track under OLE	1	Mar 2005	
TWI 3G015	How to Order Fastenings	1	Mar 2005	
TWI 3G016	How to Manage BR1 Track		Mar 2005	
TWI 3G017	How to Order and Plan a Materials Train	1	Mar 2005	
TWI 3G018	How to Maintain a Foot Crossing	2	Sep 2005	
TWI 3G019	How to Maintain Track Through Level Crossings	1	Mar 2005	
TWI 3G020	How to Manage Sidings and Depots	1	Mar 2005	
TWI 3G023	How to Manage Cold Weather	1	Mar 2005	
TWI 3G024	How to Manage Exceptionally Low Temperatures	1	Mar 2005	
TWI 3G025	How to Manage Exceptionally Hot Weather	1	Mar 2005	
TWI 3G026	How to Manage Hot Weather	1	Mar 2005	
TWI 3G027	How to Manage Snow	1	Mar 2005	
TWI 3G028	How to Manage Hot Weather Patrolling	1	Mar 2005	
TWI 3G030	How to Manage a Reported Buckle	1	Mar 2005	
TWI 3G031	How to Prevent Track Buckles	1	Mar 2005	

NR/GN/TRK/7001	Title	Issue	Issue Date	Videos
TWI 3G032	How to Repair a Buckle	1	Mar 2005	
TWI 3G033	How to Manage Alignment Faults	1	Mar 2005	
TWI 3G034	How to Manage a Minor Derailment	1	Mar 2005	
TWI 3G038	How to Manage a Blockade	1	Mar 2005	
TWI 3G040	How to Plan a Blockade of the Line	1	Mar 2005	
TWI 3G044	How to Manage a Watchman	1	Mar 2005	
TWI 3G045	How to Manage a Bad Ride Report	1	Mar 2005	
TWI 3G046	How to Manage Cab Riding	1	Mar 2005	
TWI 3G047	How to Inspect a Closed Railway Prior to Re-opening to Traffic	1	Mar 2005	
TWI 3G048	How to Inspect a Culvert	1	Mar 2005	
TWI 3G053	How to Manage Track Geometry	1	Mar 2005	
TWI 3G055	How to Carry out Reprofiling of the Railhead	1	Mar 2005	-
TWI 3G059	How to Assess the Number of Wagons Needed to Contain Spent Ballast	1	Mar 2005	
TWI 3G060	How to Relay by Hand	1	Mar 2005	
TWI 3G063	How to Relay Between Platforms	1	Mar 2005	
TWI 3G065	How to Design Temporary Track Alignment	1	Mar 2005	
TWI 3G066	How to Install a Built up S&C Layout	1	Mar 2005	
TWI 3G070		1	Mar 2005	
TWI 3G070	How to Plan and Carry out Propelling How to Decide on Whether to Use a Wide Gap Weld	1	Mar 2005	+
TWI 3G073	How to Decide on Whether to Use a Wide Gap Weld	1	Mar 2005	+
	How to Maintain Non-Ballasted Track How to Manage Maintenance on a Single Line	1		
TWI 3G079			Mar 2005	
TWI 3G082	How to Manage Rapid Response	1	Mar 2005	<u> </u>
TWI 3G083	How to Decide on Whether to use a Watchman	1	Mar 2005	
TWI 3G084	How to Plan the Use of Road/Rail Machinery	1	Mar 2005	
TWI 3G086	How to Carry out Loose Sleeper Relaying	1	Mar 2005	
TWI 3G089	How to Relay on a Single Line	1	Mar 2005	<u> </u>
TWI 3G090	How to Use PUMs, PLUMS, PEMs and LEMs	1	Mar 2005	<u> </u>
TWI 3G091	How to Use Sandite	1	Mar 2005	
TWI 3G093	How to Remove an Emergency TSR	1	Mar 2005	
TWI 3G094	How to Recognise a Bank Fire	1	Mar 2005	
TWI 3G097	How to Manage the Operation of Manually Powered Points	1	Mar 2005	
TWI 3G099	How to Understand Rail Welding Techniques	1	Mar 2005	
TWI 3G101	How to Carry out a Cat Scan of a Site	1	Mar 2005	
TWI 3G109	How to Plan Mobile Flash Butt Welding	1	Mar 2005	
TWI 3G114	How to Determine the Minimum Permissible Rail Depth	1	Mar 2005	
TWI 3G115	How to Plan a Trackside Access	1	Mar 2005	
TWI 3G116	How to Use Powered Trolleys	1	Mar 2005	
TWI 3G120	How to Maintain Gauge	1	Mar 2005	
TWI 3G122	How to Plan a Road Closure	1	Mar 2005	
TWI 3G123	How to Use and Maintain Small Plant	1	Mar 2005	
TWI 3G125	How to Assess Track Condition	1	Mar 2005	
TWI 3G127	How to Manage the Use of Detonators	1	Mar 2005	
TWI 3G128	How to Produce a Local Maintenance Plan	1	Mar 2005	
TWI 3G129	How to Scope and Install a Head Repair Weld (HRW)	¤	Aug 2013	
TWI 3G130	How to Determine Higher or Unusual Risk of Derailment in Track Assets	1	Apr 2016	
TWI 3G131	How to Manage Residual Risk when Specifying Work to the Asset	1	Dec 2016	
TWI 3L002	How to Manage Developing Cutting Failure	1	Mar 2005	
TWI 3L003	How to Manage a Developing Embankment Slip	1	Mar 2005	
TWI 3L005	How to Manage Fencing in a Rural Environment	1	Mar 2005	
TWI 3L006	How to Manage Fencing in an Urban Environment	1	Mar 2005	<u> </u>
TWI 3L007	How to Manage Risks Associated with Lineside Developments	1	Mar 2005	1
TWI 3L008	How to Manage Leaf-Fall	1	Mar 2005	+
TWI 3L009	How to Manage Vegetation	1	Mar 2005	1
TWI 3L012	How to Maintain a Safe Walking Route	1	Mar 2005	1
TWI 3L013	How to Rear Fly Tipping	1	Mar 2005	
		1	Mar 2005	
TWI 3L016	How to Carry out Clearance of Burrowing Animals and Pests			
TWI 3L017	How to Use LiDAR Risk Models	1	Mar 2017	+
TWI 3P006	How to Decide on an Appropriate Rail Steel	1	Mar 2005	+
TWI 3P010	How to Move Rail Longer Than 9m (30ft)	2	Sep 2019	
TWI 3P011	How to Lay Out and Secure Rail Longer Than 9m (30ft) Before Installation	2	Sep 2019	
TWI 3P012	How to Install Rail Longer Than 9m (30ft)	2	Sep 2019	

NR/GN/TRK/7001	Title	Issue	Issue Date	Videos
TWI 3P013	How to Calculate Critical Rail Temperature	1	Mar 2005	
TWI 3P014	How to Manage CWR Track	1	Mar 2005	
TWI 3P015	How to Order Sidearms and Rollers	1	Mar 2005	
TWI 3P017	How to Manage Stress Records	2	Dec 2016	
TWI 3P018	How to Manage Bullhead Track	1	Mar 2005	
TWI 3P020	How to Manage Corrugations	1	Mar 2005	
TWI 3P024	How to Order Fishplates and Fishbolts	1	Mar 2005	
TWI 3P026	How to Order a Factory Made Insulated Joint	1	Mar 2005	
TWI 3P028	How to Order Shims	1	Mar 2005	
TWI 3P029	How to Avoid a Crippled Rail	1	Mar 2005	
TWI 3P030	How to Manage Gall	1	Mar 2005	
TWI 3P032	How to Monitor Rolling Contact Fatigue (RCF)	1	Mar 2005	
TWI 3P033	How to Manage Sidewear	1	Mar 2005	
TWI 3P034	How to Plan and Carry out Transposing	1	Mar 2005	
TWI 3P036	How to Plan the Rerailing of Jointed Track	1	Mar 2005	
TWI 3P038	How to Manage Rail Weight	1	Mar 2005	
TWI 3P039	How to Manage Rails in Tunnels	1	Mar 2005	
TWI 3P040	How to Decide on Rerailing	1	Mar 2005	
TWI 3P044	How to Order Rail	1	Mar 2005	
TWI 3P047	How to Order a Twist Rail	1	Mar 2005	
TWI 3P048	How to Plan the Removal of Longitudinal Timbers	1	Mar 2005	
TWI 3P049	How to Specify a Rail Flange Lubricator	1	Mar 2005	
TWI 3P050	How to Decide on Whether to Use Strengthened Fishplates on Bullhead Track	1	Mar 2005	
TWI 3P051	How to Refit a Continuous Check Rail	1	Mar 2005	
TWI 3P052	How to Manage Intermittent Sidewear	1	Mar 2005	
TWI 3P061	How to Measure and Define Lead and Lags	1	Mar 2005	
TWI 3P066	How to Plan Rail Unclipping	1	Mar 2005	
TWI 3P067	How to Plan and Organise Rail Adjusting	1	Mar 2005	
TWI 3P071	How to Change a Defective Rail on a Heavily Sideworn Curve	1	Mar 2005	
TWI 3P073	How to Maintain Jointed Track	1	Mar 2005	
TWI 3P074	How to Maintain Longitudinal Timbers	1	Mar 2005	
TWI 3S011	How to Measure and Record the Critical Details of S&C for Replacement	1	Mar 2005	
TWI 3S038	How to Define and Measure the knuckle stagger	1	Mar 2005	
TWI 3S050	How to Prepare an Order for a Crossing Timber	1	Mar 2005	
TWI 3S060	How to Measure and Define a Check Rail Gap	1	Mar 2005	
TWI 3S062	How to Manage a Defective Switch / Stock Rail	1	Mar 2005	
TWI 3S073	How to Decide on Strategic Spares	1	Mar 2005	
TWI 3S079	How to Manage Switch Wear	1	Mar 2005	
TWI 3S082	How to Replace a Soleplate	1	Mar 2005	
TWI 3S084	How to Recognise Whether a Crossing Can Be Weld Repaired	1	Mar 2005	
TWI 3S087	How to Repair a Run-Through	1	Mar 2005	
TWI 3S088	How to Recognise the Hand of a Crossing	1	Mar 2005	
TWI 3S093	How to Tamp Switches and Crossings	1	Mar 2005	<u> </u>
TWI 3S097	How to Re-Align S&C	1	Mar 2005	<u> </u>
TWI 3S098	How to Change a Concrete S&C Bearer	1	Mar 2005	<u> </u>
TWI 3S104	How to Unload Ballast through S & C	1	Mar 2005	L
TWI 3S105	How to Plain-Line S&C in an Emergency	1	Mar 2005	
TWI 3S106	How To Install Gauge Management Shims for BPV Baseplates in S&C	1	Mar 2012	<u> </u>
TWI 3S107	How to Install a Roller Baseplate	1	Jun 2014	<u> </u>
TWI 3S108	Use of HP Rail within S&C	1	Oct 2015	L
TWI 3S109	Use of TGP8 and Protractor Gauges	1	Oct 2015	<u> </u>
TWI 3T005	How to Define Alignment Schemes	1	Mar 2005	<u> </u>
TWI 3T006	How to Use Cant and Cross Level Information	1	Mar 2005	<u> </u>
TWI 3T007	How to Survey a Curve	1	Mar 2005	
TWI 3T010	How to Set out a Curve	1	Mar 2005	
TWI 3T011	How to Plan and Carry out Track Surveying	1	Mar 2005	
TWI 3T012	How to Maintain Gauge	1	Mar 2005	
TWI 3T019	How to Use a Continuous Action Tamper	1	Mar 2005	
TWI 3T020	How to Plan a Dynamic Track Stabiliser (DTS)	1	Mar 2005	
TWI 3T021	How to Recant Plain Line	1	Mar 2005	
TWI 3T023	How to Maintain a Transition Curve	1	Mar 2005	

NR/GN/TRK/7001	Title	Issue	Issue Date	Videos
TWI 3T028	How to Manage Cyclic Top	2	Dec 2015	1
TWI 3T030	How to Maintain a High Speed Curve	1	Mar 2005	
TWI 3T031	How to Maintain Lateral Resistance	1	Mar 2005	
TWI 3T033	How to Formulate a Strategy for Stone Blowing	1	Mar 2005	
TWI 3T034	How to Formulate a Strategy to Stabilise and Improve Track Condition	1	Mar 2005	
TWI 3T040	How to Set out Track	1	Mar 2005	
TWI 3T041	How to Manage Plain Line Tamping	1	Mar 2005	
TWI 3T043	How to Slue Track by Machine	1	Mar 2005	
TWI 3T045	How to Recognise and Manage Ballast Memory	1	Mar 2005	
TWI 3T046	How to Understand Track Geometry Reports	1	Dec 2013	10

#### NR/GN/TRK/8001 Index of Track Bowties Issue 1; Jun 18

N/A New at Issue 108

Compliance

Replaces

This document provides the index and version control to the Track Bowties, diagrams that are used to visualise how risks are managed.

These modules are available as digital downloads only

NR/GN/TRK/8001/	Title	Issue	Issue Date
0101	Track Bowtie – Broken Rail – Level 1	1	Jun 2018
0102	Track Bowtie – Broken Rail – Level 2	1	Jun 2018
0103	Track Bowtie – Broken Rail – Level 3		Jun 2018
0201	Track Bowtie – Loss of Geometry (Twist and Cyclic top) Beyond Safety Limits – Level 1	1	Jun 2018
0202	Track Bowtie – Loss of Geometry (Twist and Cyclic top) Beyond Safety Limits – Level 2	1	Jun 2018
0203	Track Bowtie – Loss of Geometry (Twist and Cyclic top) Beyond Safety Limits – Level 3	1	Jun 2018
0301	Track Bowtie – Loss of Geometry (Track Gauge) Beyond Safety Limits – Level 1	1	Jun 2018
0302	Track Bowtie – Loss of Geometry (Track Gauge) Beyond Safety Limits – Level 2	1	Jun 2018
0303	Track Bowtie – Loss of Geometry (Track Gauge) Beyond Safety Limits – Level 3	1	Jun 2018
0401	Track Bowtie – Buckle Leading to Loss of Geometry (Horizontal Alignment) Beyond Safety Limits– Level 1	1	Jun 2018
0402	Track Bowtie – Buckle Leading to Loss of Geometry (Horizontal Alignment) Beyond Safety Limits– Level 2	1	Jun 2018
0403	Track Bowtie – Buckle Leading to Loss of Geometry (Horizontal Alignment) Beyond Safety Limits– Level 3	1	Jun 2018
0501	Track Bowtie – Loss of Rail Profile Beyond Safe Operating Limits – Level 1	1	Jun 2018
0502	Track Bowtie – Loss of Rail Profile Beyond Safe Operating Limits – Level 2	1	Jun 2018
0503	Track Bowtie – Loss of Rail Profile Beyond Safe Operating Limits – Level 3	1	Jun 2018
0601	Track Bowtie – Switches and Crossings: Failure to Provide Correct Guidance of Train Wheels – Level 1	1	Jun 2018
0602	Track Bowtie – Switches and Crossings: Failure to Provide Correct Guidance of Train Wheels – Level 2	1	Jun 2018
0603	Track Bowtie – Switches and Crossings: Failure to Provide Correct Guidance of Train Wheels – Level 3	1	Jun 2018
0701	Track Bowtie - Loss of Structure Gauge Clearance and/or Passing Gauge Clearance Beyond Safety Limits - Level 1	1	Jun 2018
0702	Track Bowtie - Loss of Structure Gauge Clearance and/or Passing Gauge Clearance Beyond Safety Limits – Level 2	1	Jun 2018
0703	Track Bowtie - Loss of Structure Gauge Clearance and/or Passing Gauge Clearance Beyond Safety Limits – Level 3	1	Jun 2018

NR/GN/TRK/8203	NR 56V Standardised S&C - Assembly and Maintenance	Compliance	Replaces
	Issue 2; Sep 18	N/A	NR/GN/TRK/8203 lss 1; Dec 16

The purpose of this document is to give an overview of the NR56V Standardised S&C System. The document covers the differences between NR56V and the previous designs, and also details the main components used in NR56V. Guidance is also included on recommended tooling for installation and maintenance. This will improve confidence in the system, and lead to increased reliability and productivity.

Special Inspection Notices

NR/SIN/150	Inspection of Concrete Bearers in Balfour Beatty RT60 S&C Units Issue 1; Sep 16	Compliance 23/03/17	<b>Replaces</b> New at Issue 102

The purpose of this SIN is to identify the number of cracked concrete bearers in Balfour Beatty design RT60 S&C layouts.

NR/SIN/157	Inspection of Tubular Stretcher Bars on Shallow Depth	Compliance	Replaces
	Switches Fitted with an Adaptor Block Issue 1; Feb 17	04/08/17	New at Issue 103

The purpose of this SIN is to check for loose rail fastenings that may have occurred due to settlement on web mounted tubular stretcher bars on shallow depth switches fitted with an adaptor block.

Includes Excel Content

NR/SIN/163	Identification and Inspection of Two-Levelled S&C Issue 1; Jun 17	Compliance 23/02/18	Replaces New at Issue 104			
The purpose of this SIN is to identify all two levelled S&C layouts within the network and to check that all baseplates are installed in the correct locations throughout each layout. The SIN will also enhance the quality of data held on two levelled layouts in Ellipse, identify the limits of two levelling with bearer mounted labels and increase the awareness of two levelled layouts at a local level.						
NR/SIN/167	Track Geometry and Rail Ultrasonic Testing Inspection Plans – Compliance Check Issue 1; Jul 17	Compliance 31/03/18	Replaces New at Issue 104			
types of inspection: • track geometry ins • rail ultrasonic testin and to require updates	<ul> <li>The purpose of this Special Inspection Notice (SIN) is to identify any areas of track that do not have compliant inspection plans for the following types of inspection:</li> <li>track geometry inspection</li> <li>rail ultrasonic testing</li> <li>and to require updates to track inspection plans to bring about compliance.</li> <li>Includes Excel Content</li> </ul>					
NR/SIN/183	Cast Crossing Inspection and Replacement - NR56 JEZ 1:13 Design Issue 1; Jul 18	Compliance 26/07/19	Replaces New at Issue 109			
<ul> <li>The purpose of this Special Inspection Notice is to:</li> <li>Validate the list of assets within Appendix D.</li> <li>Undertake detailed crossing inspection at sites listed in Appendix D.</li> <li>Conduct a risk based review and asset replacement programme.</li> </ul>						
NR/SIN/184	Control and Documentation of Maintenance Boundaries (track) Issue 1; Jan 20	Compliance 15/09/20	Replaces New at Issue 115			
The purpose of this Sp	ecial Inspection Notice (SIN) is to establish and agree a single point	for track maintenar	nce boundaries. To achieve this			

The purpose of this Special Inspection Notice (SIN) is to establish and agree a single point for track maintenance boundaries. To achieve this gaps and overlaps will be corrected and demarcation signs will be installed then logged into the Ellipse system. The SIN will also put into place mitigating action to address any gaps or overlaps mitigating immediate risk.

Includes Excel Content **I** Additional video content available, see page 15 for details.

NR/SIN/185	Identification and Inspection of Plain-Lined S&C	Compliance	Replaces
	Issue 1; Mar 19	28/08/20	New at Issue 112

The purpose of this SIN is to identify all plain-lined Switches & Crossings (S&C) sites within the network, as well as which route of the S&C has been plain-lined. A risk classification will be applied to all plain-lined sites. A risk management plan will be produced for all sites included within the Track Risk Register.

Includes Excel Content

NR/SIN/191	Inspection of Elevated Housings in Balfour Beatty RT60 S&C	Compliance	Replaces
	Units Issue 1; Feb 20	05/06/20	New at Issue 115

The purpose of this SIN is to inspect rail fastening shoulders in Balfour Beatty RT60 S&C layouts in order to identify any that have failed or are in a sub-optimal condition.

Includes Excel & PowerPoint Content

NR/SIN/196	Risk Assessment and Inspection of Longitudinal Bearer	Compliance	Replaces
	Systems Issue 1; July 20	05/08/20	New at Issue 116

Following recent failures of Longitudinal Bearer Systems (LBS) the purpose of this SIN is to

a) understand the existing risk level presented by LBS;

b) prioritise the tactile inspection of the highest risk assets;

c) instigate a deliverable plan of work to manage the risk presented by LBS; and

d) provide assurance to the business that the risks from longitudinal bearer systems are reduced to as low a level as possible.

NR/SIN/200	Inspection of Track Circuits where ZKL3000RC T-COD has	Compliance	Replaces
	been Installed Issue 1; Feb 20	015/04/22	New at Issue 119

The purpose of this SIN is to determine the following for all track circuits where a ZKL3000RC T-COD has been fitted:

1. confirm a maintenance track circuit test has been carried out since the ZKL3000RC T-COD was fitted;

2. fit additional cable protection where the ZKL3000RC T-COD cables pass under rails;

3. confirm use of Intelligent Infrastructure (II) RCM monitoring for T-COD fitted track circuits;

4. provide T-COD sighting form.

Includes Excel Content

Issue 114 - New & Up-Issued 12/19			
References	Title	Replaces	
NR/L2/CIV/193 Issue 1	Standard Specification for New and Upgraded Lifts	NR/GN/ELP/27230 Issue 1 NR/SP/ELP/27228 Issue 1	
NR/L2/CIV/196 Issue 1	Standard Specification for New and Upgraded Escalators	NR/SP/ELP/40067 Issue 2	
NR/L2/CTM/202 Issue 3	Quality Assurance of Training and Assessment Organisations	NR/L2/CTM/202 Issue 2	
NR/L2/ELP/21131 Issue 3	Warning and Other Signs for A.C. and D.C. Electrified Lines	NR/L2/ELP/21131 Issue 2	
NR/L2/ELP/27550 Issue 3	Traction Power Isolation Documentation	NR/L2/ELP/27550 Issue 2	
NR/L2/ENV/120 Issue 1	Waste Management	NR/GN/ENV/004 Issue 1 NR/L3/MTC/EN0100 Issue 3 NR/L3/MTC/EN0102 Issue 2	
NR/L2/ENV/121 Issue 1	Managing Environmental and Social Impact of Noise and Vibration	RT/D/P/003 Issue 2 RT/LS/G/00022 Issue 2 RT/LS/G/00023 Issue 2 NR/L3/MTC/EN0103 Issue 2	
NR/L2/ENV/123 Issue 1	Prevention of Pollution to Land and Water	NR/L3/MTC/EN0098 Issue 4 NR/L3/MTC/EN0101 Issue 3 NR/L3/MTC/EN0104 Issue 2	
NR/L2/INI/CP0075 Issue 2	Entry into Operational Service	NR/L2/INI/CP0075 Issue 1	
NR/L2/INI/P3M/106 Issue 1	Risk Management for Project, Programme and Portfolio Delivery	New at Issue 114	
NR/L2/OHS/003 Issue 9	Fatigue Risk Management	NR/L2/OHS/003 Issue 8	
NR/L2/OPS/291 Issue 1	Railway Crime Risk Management	NR/L2/OCS/050 Issue 1	
NR/L2/SIG/11704 Issue 5	Signalling Requirements for the Application Design and Management of Points	NR/L2/SIG/11704 Issue 4	
NR/L2/SIG/30009 Issue 18	Signalling Principles Handbook	NR/L2/SIG/30009 Issue 17	
NR/L2/SIG/30014 Issue 15	Signalling Works Testing Handbook	NR/L2/SIG/30014 Issue 14	
NR/L2/TEL/30135 Issue 4	Video Surveillance Systems (CCTV)	NR/L2/TEL/30135 Issue 3 NR/GN/TEL/50017 Issue 1	
NR/L2/TRK/001 Issue 14	Inspection and Maintenance of Permanent Way	NR/L2/TRK/001 Issue 13	
NR/L3/CIV/194 Issue 1	Selection and Design of New and Upgraded Lifts	NR/GN/ELP/27230 Issue 1 NR/SP/ELP/27228 Issue 1	
NR/L3/CIV/197 Issue 1	Selection and Design of New and Upgraded Escalators and Moving Walk	NR/SP/ELP/40067 Issue 1	
NR/L3/ELP/27237 Issue 17	Overhead Line Work Instructions	NR/L3/ELP/27237 Issue 16	
NR/L3/INI/P3M/134 Issue 1	Quantitative Cost Risk Assessment (QCRA) for Project, Programme and Portfolio Delivery	New at Issue 114	
NR/L3/INI/P3M/135 Issue 1	Quantitative Schedule Risk Assessment (QSRA) for Project, Programme and Portfolio Delivery	New at Issue 114	
NR/L3/MTC/MG0213 Issue 14	Index of Standard Maintenance Forms	NR/L3/MTC/MG0213 Issue 13	
NR/L3/OPS/009 Issue 4	Track Circuit Operating Device (T-COD) Identification of Locations for Use	NR/L3/OPS/009 Issue 3	
NR/L3/OPS/021 Issue 3	Weather Management Index	NR/L3/OPS/021 Issue 2	
NR/L3/OPS/045 Issue 9	National Operating Procedures Index	NR/L3/OPS/045 Issue 8	
NR/L3/TEL/30005 Issue 1	Working at Height when Accessing Telecoms Assets	New at Issue 114	
NR/L3/TEL/30088 Issue 5	Radio Structure Inspections and Maintenance of Antenna Systems and Feeders	NR/L3/TEL/30088 Issue 4	
NR/L3/TEL/30181 Issue 3	Telecoms Maintenance Work Instructions Handbook	NR/L3/TEL/30181 Issue 2 NR/L3/TEL/30077 Issue 3	
NR/L3/TRK/003 Issue 32	Index of Track Engineering Forms	NR/L3/TRK/003 Issue 31	
NR/L3/TRK/1015 Issue 5	Management of Basic Visual Inspection	NR/L3/TRK/1015 Issue 4	
NR/L3/TRK/3241 Issue 3	Marking of Track for Tamping Machines	NR/L3/TRK/3241 Issue 2	
NR/L3/TRK/3415 Issue 1	Refurbishment of Switches & Crossings	New at Issue 114	
NR/L3/TRK/3417 Issue 1	Specification, Installation and Maintenance of Managed Track Position	New at Issue 114	
NR/L3/TRK/4004 Issue 3	Switch & Crossing Assemblies	NR/L3/TRK/4004 Issue 2	
		I	

Issue 114 - Supersessions & Withdrawals 12/19			
References	Title	Replaced by/Status	
NR/GN/ELP/27230 Issue 1	Guidance Note for New and Upgraded Lifts	NR/L2/CIV/193 Issue 1, NR/L3/CIV/194 Issue 1	
NR/GN/ENV/004 Issue 1	Waste Management Manual	NR/L2/ENV/120 Issue 1	
NR/GN/TEL/50017 Issue 1	CCTV for Stations - Functional, Technical and Operational Requirements	NR/L2/TEL/30135 Issue 4	
NR/L2/CTM/202 Issue 2	Quality Assurance in Training & Assessment	NR/L2/CTM/202 Issue 3	
NR/L2/ELP/21131 Issue 2	Warning and Other Signs for AC and DC Electrified Lines	NR/L2/ELP/21131 Issue 3	
NR/L2/ELP/27550 Issue 2	Traction Power Isolation Documentation	NR/L2/ELP/27550 Issue 3	
NR/L2/INI/CP0075 Issue 1	Procedure for the Entry into Operational Service of Railway Infrastructure	NR/L2/INI/CP0075 Issue 2	
NR/L2/OHS/003 Issue 8	Fatigue Risk Management	NR/L2/OHS/003 Issue 9	
NR/L2/SIG/11704 Issue 4	Signalling Requirements for the Application Design and Management of Points	NR/L2/SIG/11704 Issue 5	
NR/L2/SIG/30009 Issue 17	Signalling Principles Handbook	NR/L2/SIG/30009 Issue 18	
NR/L2/SIG/30014 Issue 14	Signalling Works Testing Handbook	NR/L2/SIG/30014 Issue 15	
NR/L2/TEL/30135 Issue 3	Technical Requirements for Security CCTV Systems on Network Rail Infrastucture	NR/L2/TEL/30135 Issue 4	

References	Title	Replaced by/Status
NR/L2/TRK/001 Issue 13	Inspection and Maintenance of Permanent Way	NR/L2/TRK/001 Issue 14
NR/L3/ELP/27237 Issue 16	Overhead Line Work Instructions	NR/L3/ELP/27237 Issue 17
NR/L3/MTC/EN0098 Issue 4	Leaks and Spills Incident Response (formerly NR/PRC/MTC/EN0098)	NR/L2/ENV/123 Issue 1
NR/L3/MTC/EN0100 Issue 3	Waste Management	NR/L2/ENV/120 Issue 1
NR/L3/MTC/EN0101 Issue 3	Management of Discharges to Sewers and Controlled Waters	NR/L2/ENV/123 Issue 1
NR/L3/MTC/EN0102 Issue 2	Graffiti, Litter and Fly-Tipping Management (formerly NR/PRC/MTC/EN0102)	NR/L2/ENV/120 Issue 1
NR/L3/MTC/EN0103 Issue 2	Noise and Vibration Management from Maintenance Activities (formerly NR/PRC/MTC/EN0103)	NR/L2/ENV/121 Issue 1
NR/L3/MTC/EN0104 Issue 2	Chemical and Oil Managment (formerly NR/PRC/MTC/EN0104)	NR/L2/ENV/123 Issue 1
NR/L3/MTC/MG0213 Issue 13	Index of Standard Maintenance Forms	NR/L3/MTC/MG0213 Issue 14
NR/L3/OHS/133 Issue 1	Planning and Delivering Safe Work using Proscient in the East Midlands	Withdrawn
NR/L3/OPS/009 Issue 3	Track Circuit Operating Device (T-Cod) Identification and Locations for Use	NR/L3/OPS/009 Issue 4
NR/L3/OPS/021 Issue 2	Weather Management Index	NR/L3/OPS/021 Issue 3
NR/L3/OPS/045 Issue 8	National Operating Procedures Index	NR/L3/OPS/045 Issue 9
NR/L3/TEL/30077 Issue 3	Specification for the Maintenance of Cable Distribution Frames and Location Cases (formerly NR/L2/TEL/30077)	NR/L3/TEL/30181 Issue 3
NR/L3/TEL/30088 Issue 4	Planned Preventative Maintenance of Radio Structures, Antennas and Feeders	NR/L3/TEL/30088 Issue 5
NR/L3/TEL/30181 Issue 2	Telecoms Maintenance Work Instructions Handbook	NR/L3/TEL/30181 Issue 3
NR/L3/TRK/003 Issue 31	Index of Track Engineering Forms	NR/L3/TRK/003 Issue 32
NR/L3/TRK/1015 Issue 4	Management of Basic Visual Inspection	NR/L3/TRK/1015 Issue 5
NR/L3/TRK/3241 Issue 2	Marking of Track for Tamping Machines	NR/L3/TRK/3241 Issue 3
NR/L3/TRK/4004 Issue 2	Switch & Crossing Assemblies	NR/L3/TRK/4004 Issue 3
NR/SP/ELP/27228 Issue 1	Specification for New and Upgraded Lifts	NR/L2/CIV/193 Issue 1 NR/L3/CIV/194 Issue 1
NR/SP/ELP/40067 Issue 2	The Installation and Upgrading of Escalators and Passenger Conveyors	NR/L2/CIV/196 Issue 1 NR/L3/CIV/197 Issue 1
RT/D/P/003 Issue 2	Noise & Vibration Complaints (NR/SP/ENV/003)	NR/L2/ENV/121 Issue 1
RT/LS/G/00022 Issue 2	Construction Noise Mitigation Through the Section 61 Consent Process (NR/GN/ENV/00022)	NR/L2/ENV/121 Issue 1
RT/LS/G/00023 Issue 2	Best Practicable Means: Control of Noise and Vibration from Construction Operations (NR/GN/ENV/00023)	NR/L2/ENV/121 Issue 1

Issue 115 - New & Up-Issued 03/20		
References	Title	Replaces
NR/GN/SIG/50011 Issue 2	Methodology for the Demonstration of Compatibility with Axle Counters	NR/SP/SIG/50011 Issue 1
NR/GN/SIG/CAT005 Issue 54	Index of Network Rail Documents Relating to Signalling and Communications Equipment	NR/GN/SIG/CAT005 Issue 53
NR/L1/CIV/192 Issue 1	Management of Lift Assets	New at Issue 115
NR/L1/CIV/195 Issue 1	Management of Escalator and Moving Walk Assets	New at Issue 115
NR/L1/TRK/100 Issue 1	Management of Track Assets	New at Issue 115
NR/L1/XNG/100 Issue 2	Level Crossing Asset Policy	NR/L1/XNG/100 Issue 1
NR/L2/CIV/044 Issue 4	Planning, Design and Construction of Undertrack Crossings	NR/L2/CIV/044 Issue 3
NR/L2/CIV/095 Issue 1	Asset Protection and Optimisation Management of Third Party Works on Network Rail Infrastructure	NR/L2/INI/CP0043 Issue 3
NR/L2/CIV/177 Issue 2	Monitoring Track Over or Adjacent to Construction Works	NR/L2/CIV/177 Issue 1
NR/L2/CIV/191 Issue 1	Mining Manual	NR/L3/CIV/037 Issue 3 NR/L3/CIV/038 Issue 1
NR/L2/CIV/250 Issue 1	Landlord's Consent	New at Issue 115
NR/L2/ELP/23003 Issue 1	Technical Requirements for Transformers, Rectifiers, and Oil Containment Systems used in A.C. & D.C. Electrification	NR/L2/ELP/27400 Issue 2 NR/PS/ELP/27185 Issue 2 NR/SP/ELP/21036 Issue 2 NR/SP/ELP/21075 Issue 2 NR/SP/ELP/21019 Issue 2 NR/SP/ELP/21020 Issue 2 NR/SP/ELP/21021 Issue 2
NR/L2/ELP/27801 Issue 1	Portable 25 kV Earths and Earth Continuity Jumpers	New at Issue 115
NR/L2/MTC/10662 Issue 12	Process for the Creation of New or Revised Maintenance Regimes using Reliability Centred Maintenance (RCM)	NR/L2/MTC/10662 Issue 11 NR/GN/SIG/10670 Issue 2
NR/L2/MTC/MG0215 Issue 1	Demarcation of Maintenance Boundaries	New at Issue 115
NR/L2/OHS/022 Issue 2	Working Safely at Height	NR/L2/OHS/022 Issue 1
NR/L2/OPS/253 Issue 1	Specification for Rail Operating Centres	New at Issue 115
NR/L2/OTK/5100 Issue 3	Boundary Measures Manual	NR/L2/OTK/5100 Issue 2
NR/L2/OTK/5201 Issue 4	Lineside Vegetation Management Manual	NR/L2/OTK/5201 Issue 3
NR/L2/RSE/0005 Issue 4	Product Design for Reliability	NR/L2/RSE/0005 Issue 3
NR/L2/SIG/19820 Issue 5	Signalling and Level Crossing Product Specifications	NR/L2/SIG/19820 Issue 4 NR/L3/SIG/10120 Issue 1
NR/L2/SIG/30014 Issue 16	Signalling Works Testing Handbook	NR/L2/SIG/30014 Issue 15
NR/L2/SIG/50030 Issue 1	Management of ERTMS National Identities	New at Issue 115

References	Title	Replaces
NR/L2/TEL/013 Issue 3	Competence in Telecommunications Engineering	NR/L2/CTM/013 Issue 2
NR/L2/TEL/30002 Issue 5	Operational Concentrator System (OCS)	NR/SP/TEL/30002 Issue 4 NR/SP/TEL/30031 Issue 2
NR/L2/TRK/001 Issue 15	Inspection and Maintenance of Permanent Way	NR/L2/TRK/001 Issue 14
NR/L2/TRK/053 Issue 9	Inspection and Repair to Control the Risk of Derailment at Switches	NR/L2/TRK/053 Issue 8
NR/L2/TRK/3038 Issue 7	Longitudinal Bearer Systems - Inspection, Maintenance and Design	NR/L2/TRK/3038 Issue 6
NR/L2/TRK/4900 Issue 2	Inspection Gauges for Plain Line Track and S&C	NR/L3/TRK/4900 Issue 1
NR/L2/TRK/9020 Issue 2	Structural Expansion Joints – Design, Installation and Maintenance	NR/L2/TRK/9020 Issue 1
NR/L3/CIV/151/F010 Issue 15	Index of Standard Designs and Details for Building and Civil Engineering Works	NR/L3/CIV/151/F010 Issue 14
NR/L3/ELP/27052 Issue 5	Working Instructions for D.C. Electrified Lines on the Northern City Line	NR/WI/ELP/27052 Issue 4
NR/L3/ELP/27237 Issue 18	Overhead Line Work Instructions	NR/L3/ELP/27237 Issue 17
NR/L3/ELP/27240 Issue 9	Distribution Work Instructions	NR/L3/ELP/27240 Issue 8
NR/L3/MTC/II0219 Issue 3	Intelligent Infrastructure Remote Condition Monitoring Manual	NR/L3/MTC/II0219 Issue 2
NR/L3/MTC/MG0213 Issue 15	Index of Standard Maintenance Forms	NR/L3/MTC/MG0213 Issue 14
NR/L3/MTC/RCS0216 Issue 16	Risk Control Manual	NR/L3/MTC/RCS0216 Issue 15
NR/L3/OPS/021 Issue 4	Weather Management Index	NR/L3/OPS/021 Issue 3
NR/L3/OPS/084 Issue 5	Line Clear Arrangements Following Engineering Works in Axle Counter Areas - Line Clear Verification Process	NR/L3/OPS/084 Issue 4
NR/L3/SIG/10661 Issue 19	Signalling Maintenance Task Intervals	NR/L3/SIG/10661 Issue 18
NR/L3/SIG/10663 Issue 11	Signalling Maintenance Specifications	NR/L3/SIG/10663 Issue 10
NR/L3/SIG/10665 Issue 18	Reliability Centred Maintenance of Signalling Equipment	NR/L3/SIG/10665 Issue 17
NR/L3/SIG/11231 Issue 14	Signalling Maintenance Testing Handbook	NR/L3/SIG/11231 Issue 13
NR/L3/SIG/19808 Issue 4	Hy-Drive Supplementary Point Drive System	NR/L3/SIG/19808 Issue 3
NR/L3/TEL/30175 Issue 1	Ethernet Services Commissioning Tests	New at Issue 115
NR/L3/TRK/003 Issue 33	Index of Track Engineering Forms	NR/L3/TRK/003 Issue 32
NR/L3/TRK/055 Issue 3	Work Instructions for Ultrasonic Rail Testing	NR/L3/TRK/055 Issue 2
NR/L3/TRK/3416 Issue 1	Management of Rails Ultrasonically Tested by the Ultrasonic Test Unit (UTU)	NR/L2/TRK/1120 Issue 2
NR/SIN/184 Issue 1	Control and Documentation of Maintenance Boundaries (Track)	New at Issue 115
NR/SIN/186 Issue 1	Special Inspection of Ring Main Units	New at Issue 115
NR/SIN/191 Issue 1	Inspection of Elevated Housings in Balfour Beatty RT60 S&C Units	New at Issue 115

Issue 115 - Supersessions & Withdrawals 03/20			
References	Title	Replaced by/Status	
NR/GN/SIG/10670 Issue 2	ROSE Project – Implementation Guide	NR/L2/MTC/10662 Issue 12	
NR/GN/SIG/CAT005 Issue 53	Index of Network Rail Documents Relating to Signalling and Communications Equipment	NR/GN/SIG/CAT005 Issue 54	
NR/L1/XNG/100 Issue 1	Level Crossing Asset Management Policy	NR/L1/XNG/100 Issue 2	
NR/L2/CIV/044 Issue 1	Planning, Design and Construction of Undertrack Crossings	NR/L2/CIV/044 Issue 2	
NR/L2/CIV/177 Issue 1	Monitoring Track Over or Adjacent to Building and Civil Engineering Works	NR/L2/CIV/177 Issue 2	
NR/L2/CTM/013 Issue 2	Training and Competence in Telecommunication Engineering	NR/L2/TEL/013 Issue 3	
NR/L2/ELP/27400 Issue 2	Specification for 25-0-25kV Traction Autotransformers	NR/L3/ELP/23003 Issue 1	
NR/L2/INI/CP0043 Issue 3	Management of Third Party Works on Network Rail Infrastructure	NR/L2/CIV/095 Issue 1	
NR/L2/MTC/10662 Issue 11	Process for the Implementation of New or Revised Maintenance Regimes Using Reliability Centred Maintenance (RCM)	NR/L2/MTC/10662 Issue 12	
NR/L2/OHS/022 Issue 1	Working Safely at Height	NR/L2/OHS/022 Issue 2	
NR/L2/OTK/5100 Issue 2	Boundary Measures Manual	NR/L2/OTK/5100 Issue 3	
NR/L2/OTK/5201 Issue 3	Lineside Vegetation Management Manual	NR/L2/OTK/5201 Issue 4	
NR/L2/RSE/0005 Issue 3	Product Design for Reliability	NR/L2/RSE/0005 Issue 4	
NR/L2/SIG/19820 Issue 4	Signalling and Level Crossing Product Specifications	NR/L2/SIG/19820 Issue 5	
NR/L2/SIG/30014 Issue 15	Signalling Works Testing Handbook	NR/L2/SIG/30014 Issue 16	
NR/L2/TRK/001 Issue 14	Inspection and Maintenance of Permanent Way	NR/L2/TRK/001 Issue 15	
NR/L2/TRK/053 Issue 8	Inspection and Repair to Control the Risk of Derailment at Switches	NR/L2/TRK/053 Issue 9	
NR/L2/TRK/1120 Issue 2	Management of Rail Testing using Train Based Sperry-Equipped Ultrasonic Test Unit (Sperry UTU)	NR/L3/TRK/3416 Issue 1	
NR/L2/TRK/3038 Issue 6	Longitudinal Timbers – Design, Installation and Maintenance	NR/L2/TRK/3038 Issue 7	
NR/L2/TRK/9020 Issue 1	Structural Expansion Joints - Design, Installation and Maintenance	NR/L2/TRK/9020 Issue 2	
NR/L3/CIV/037 Issue 3	Managing the Risk Arising from Mineral Extraction and Landfill Operations	NR/L2/CIV/191 Issue 1	
NR/L3/CIV/038 Issue 1	Managing the Potential Effects of Coal Mining Subsidence	NR/L2/CIV/191 Issue 1	
NR/L3/CIV/F010 Issue 14	Index of Standard Designs and Details for Building and Civil Engineering Works	NR/L3/CIV/F010 Issue 15	
NR/L3/ELP/27237 Issue 17	Overhead Line Work Instructions	NR/L3/ELP/27237 Issue 18	
NR/L3/ELP/27240 Issue 8	Distribution Work Instructions	NR/L3/ELP/27240 Issue 9	
NR/L3/MTC/II0219 Issue 2	Intelligent Infrastructure Remote Condition Monitoring Manual	NR/L3/MTC/II0219 Issue 3	
NR/L3/MTC/MG0213 Issue 14	Index of Standard Maintenance Forms	NR/L3/MTC/MG0213 Issue 15	
NR/L3/MTC/RCS0216 Issue 15	Risk Control Manual	NR/L3/MTC/RCS0216 Issue 16	
NR/L3/OPS/021 Issue 3	Weather Management Index	NR/L3/OPS/021 Issue 4	

References	Title	Replaced by/Status
NR/L3/OPS/084 Issue 4	Line Clear Arrangements following Engineering Works in Axle Counter Areas – Line Clear Verification Process	NR/L3/OPS/084 Issue 5
NR/L3/SIG/10120 Issue 1	Automated Route Setting Specification	NR/L2/SIG/19820 Issue 5
NR/L3/SIG/10661 Issue 18	Signalling Maintenance Task Intervals	NR/L3/SIG/10661 Issue 19
NR/L3/SIG/10663 Issue 10	Signalling Maintenance Specifications	NR/L3/SIG/10663 Issue 11
NR/L3/SIG/10665 Issue 17	Reliability Centred Maintenance of Signalling Equipment	NR/L3/SIG/10665 Issue 18
NR/L3/SIG/11231 Issue 13	Signalling Maintenance Testing Handbook	NR/L3/SIG/11231 Issue 14
NR/L3/SIG/19808 Issue 3	Hy-Drive Supplementary Point Drive System	NR/L3/SIG/19808 Issue 4
NR/L3/TRK/003 Issue 32	Index of Track Engineering Forms	NR/L3/TRK/003 Issue 33
NR/L3/TRK/055 Issue 2	Work Instructions for Ultrasonic Rail Testing	NR/L3/TRK/055 Issue 3
NR/L3/TRK/4900 Issue 1	Track Gauge Specification	NR/L2/TRK/4900 Issue 2
NR/PS/ELP/27185 Issue 2	25kV Power Transformers and Voltage Regulators for Auxiliary Supplies	NR/L2/ELP/23003 Issue 1
NR/SP/ELP/21019 Issue 2	Specification for Transformer/Rectifier Equipments for DC Traction Substation	NR/L2/ELP/23003 Issue 1
NR/SP/ELP/21020 Issue 2	Specification for 11, 22, 33 kV Auxiliary Transformer up to and Including 500kVA for DC Traction Substations	NR/L2/ELP/23003 Issue 1
NR/SP/ELP/21021 Issue 2	Specification for Step-down 3-phase Transformers and Earthing Resistors for Power Distribution in DC Traction Systems	NR/L2/ELP/23003 Issue 1
NR/SP/ELP/21036 Issue 2	Specification for 25kV Booster Transformers for AC Electrified Lines	NR/L2/ELP/23003 Issue 1
NR/SP/ELP/21075 Issue 2	Specification for DC Immune 25kV Single Phase Isolating Transformers for Interfaces Between AC and DC Electrified Lines	NR/L2/ELP/23003 Issue 1
NR/SP/SIG/50011 Issue 1	Methodology for the Demonstration of Compatibility with Axle Counters	NR/GN/SIG/50011 Issue 2
NR/SP/TEL/30002 Issue 4	Signal Post Telephone Concentrator Systems	NR/L2/TEL/30002 Issue 5
NR/SP/TEL/30031 Issue 2	Signal Box Telephone Concentrator System Design and Application Requirements	NR/L2/TEL/30002 Issue 5
NR/WI/ELP/27052 Issue 4	Working Instructions for D.C. Electrified Lines on the Northern City Line	NR/L3/ELP/27052 Issue 5

Issue 116 - New & Up-Issued 06/20			
References	Title	Replaces	
NR/CAT/STP001 Issue 116	Catalogue of Network Rail Standards	NR/CAT/STP001 Issue 115	
NR/GN/OHS/00155 Issue 1*	Short-term Changes in the Creation and Application of Safe Work Packs and Briefing Arrangements COVID-19 Contingency Plan (Guidance for Regions on NR/L2/OHS/019)	New at Issue 116	
NR/L2/CSG/STP001 Issue 8	Standards and Controls Management	NR/L2/CSG/STP001 Issue 7	
NR/L2/ELP/21085 Issue 4	Earthing and Bonding on A.C. Electrified Railways	NR/SP/ELP/21085 Issue 3 NR/GN/ELP/00004 Issue 2	
NR/L2/ELP/21087 Issue 9	Specification of Maintenance Frequency and Defect Prioritisation of Overhead Line Electrification Equipment	NR/L2/ELP/21087 Issue 8	
NR/L2/ELP/27551 Issue 1	TPCMS Change Management Process	New at Issue 116	
NR/L2/SCO/302 Issue 1	Supplier Qualification Requirements	New at Issue 116	
NR/L2/TRK/052 Issue 4	Rail, Baseplate and Under-Sleeper/Bearer Pads	RT/CE/S/052 Issue 3	
NR/L3/ELP/27237 Issue 19	Overhead Line Work Instructions	NR/L3/ELP/27237 Issue 18	
NR/L3/MTC/CP009 Issue 3*	COVID-19 Contingency Plan: Safe Working Practices	NR/L2/MTC/CP009 Issue 2	
NR/L3/MTC/RCS0216 Issue 17	Risk Control Manual	NR/L3/MTC/RCS0216 Issue 16	
NR/L3/OPS/045 Issue 10	National Operating Procedures Index	NR/L3/OPS/045 Issue 9	
NR/L3/INI/CP0074/F0030 Issue 29	PAN (Project Advice Note) Register	NR/L3/INI/CP0074/F0030 Issue 28	
NR/OPS/DEV/009 Issue 2*	Network Rail: Good Practice Guide for Working at Operational Locations (Signal Boxes, Electrical Control Rooms, Controls) During COVID 19	New at Issue 116	

116 - Now & Up-lesued 06/2

Issue 116 - Supersessions & Withdrawals 06/20			
References	Title	Replaced by/Status	
NR/CAT/STP001 Issue 115	Catalogue of Network Rail Standards	NR/CAT/STP001 Issue 116	
NR/GN/ELP/00004 Issue 2	A.C. Electrified Lines Earthing & Bonding	NR/L2/ELP/21085 Issue 4	
NR/L2/CSG/STP001 Issue 7	Standards and Controls Management Manual	NR/L2/CSG/STP001 Issue 8	
NR/L2/ELP/21087 Issue 8	Specification of Maintenance Frequency and Defect Prioritisation of Overhead Line Electrification Equipment	NR/L2/ELP/21087 Issue 9	
NR/L3/ELP/27237 Issue 18	Overhead Line Work Instructions	NR/L3/ELP/27237 Issue 19	
NR/L3/MTC/RCS0216 Issue 16	Risk Control Manual	NR/L3/MTC/RCS0216 Issue 17	
NR/L3/OPS/045 Issue 9	National Operating Procedures Index	NR/L3/OPS/045 Issue 10	
NR/SIN/155 Issue 2	Warning Signs for AC and DC. Switching Stations	Withdrawn	
NR/SP/ELP/21085 Issue 3	Specification for the Design of Earthing and Bonding Systems for 25 kV a.c. Electrified Lines	NR/L2/ELP/21085 Issue 4	
RT/CE/S/052 Issue 3	Rail & Baseplate Pads	NR/L2/TRK/052 Issue 4	

Issue 117 - New & Up-Issued 09/20							
References	Replaces						
NR/GN/MTC/089 Issue 1	Guidance for the Exchange of Asset Data and the Continuing Maintenance of Assets Undergoing Change	New					
NR/GN/SIG/50015 Issue 3 Methodology for the Demonstration of Electrical Compatibility with Reed FDM Systems on the AC and DC Railways		NR/SP/SIG/50015 Issue 2					
NR/L1/INF/02200 Issue 1	Digital Preservation Policy	New					
NR/L2/CIV/003 Issue 6	Engineering and Architectural Assurance of Building and Civil Engineering Works	NR/L2/CIV/003 Issue 5					

References	Title	Replaces
NR/L2/CIV/150 Issue 1	Station Wayfinding, Design & Assurance Procedure	New
NR/L2/ELP/27311 Issue 6	Engineering Assurance Requirements for Design and Implementation of Electrical Power	NR/L2/ELP/27311 Issue 5
NR/L2/MTC/PL0175 Issue 7	Infrastructure Maintenance Planning Handbook	NR/L2/MTC/PL0175 Issue 6
NR/L2/OHS/00112 Issue 3	Worksafe Procedure	NR/L2/OHS/00112 Issue 2
NR/L2/RMVP/27035 Issue 2	Depot Protection Systems	RT/E/C/27035 Issue 1
NR/L2/RMVP/27176 Issue 3	Controlled Emission Toilet Servicing Installation	NR/SP/ELP/27176 Issue 2
NR/L2/SIG/11774 Issue 4	Clamp Lock Handbook	NR/L2/SIG/11774 Issue 3
NR/L2/TEL/30135 Issue 5	Video Surveillance Systems (VSS)	NR/L2/TEL/30135 Issue 4
NR/L2/TRK/4239 Issue 2	Track Bed Investigation, Design and Installation	NR/L2/TRK/4239 Issue 1
NR/L3/CIV/00012 Issue 2	Road Vehicle Incursions: Risk Assessment of Public and Non-Public Bridge and Neighbouring Sites	NR/L3/CIV/00012 Issue 1
NR/L3/CIV/066 Issue 1	Managing the Risks to the Railway from Landfill Operations	NR/L3/CIV/037 Issue 3
NR/L3/CIV/151/F010 Issue 16	Index of Standard Designs and Details for Building and Civil Engineering Works	NR/L3/CIV/151/F010 Issue 15
NR/L3/CIV/185 Issue 3	Management of Reports of Safety Related Geotechnical Incidents	NR/L3/CIV/185 Issue 1
NR/L3/ELP/27237 Issue 20	Overhead Line Work Instructions	NR/L3/ELP/27237 Issue 19
NR/L3/ELP/27240 Issue 10	Distribution Work Instructions	NR/L3/ELP/27240 Issue 9
NR/L3/MTC/MG0176 Issue 6	Ellipse Management Handbook	NR/L3/MTC/MG0176 Issue 5
NR/L3/MTC/MG0213 Issue 16	Index of Standard Maintenance Forms	NR/L3/MTC/MG0213 Issue 15
NR/L3/MTC/RCS0216 Issue 18	Risk Control Manual	NR/L3/MTC/RCS0216 Issue 17
NR/L3/MTC/SE0220 Issue 2	Planning and Delivering Safe Working at Height	NR/L3/MTC/SE0220 Issue 1
NR/L3/OPS/021 Issue 5	Weather Management Index	NR/L3/OPS/021 Issue 4
NR/L3/OPS/045 Issue 12	National Operating Procedures Index	NR/L3/OPS/045 Issue 11
NR/L3/SCO/313 Issue 8	On-Track Machines (OTMs) Driver and Operations Standards Manual	NR/L3/SCO/313 Issue 7
NR/L3/SCO/320 Issue 2	Supplier Quality Assurance (SQA)	NR/L3/SCO/320 Issue 1
NR/L3/TEL/30181 Issue 4	Telecommunications Maintenance Work Instructions Handbook	NR/L3/TEL/30181 Issue 3 NR/L2/TEL/30080 Issue 3 NR/L2/TEL/30083 Issue 2 NR/L2/TEL/30084 Issue 3 NR/L2/TEL/30113 Issue 2 NR/L2/TEL/30114 Issue 2 NR/L2/TEL/30118 Issue 2
NR/L3/TEL/40047 Issue 3	Process for the Management of Safety Related Reports for Telecoms Failures	NR/L3/TEL/40047 Issue 2
NR/L3/XNG/207 Issue 1	Level Crossing Manager Competence Framework	NR/L3/OPS/045/2.07 Issue 1
NR/L3/XNG/308 Issue 1	Risk Assessing Level Crossings	NR/L3/OPS/045/3.08 Issue 1
NR/L3/XNG/309 Issue 1	Level Crossing Administration	NR/L3/OPS/045/3.09 Issue 1
NR/SIN/192 Issue 1	Dorman Phantom Aspect Mitigation	New at Issue 117
NR/SIN/194 Issue 1	SADTEM VT model YE7 & BBY2 (installed with ABB FSKII)	New at Issue 117

	Issue 117 - Supersessions & Withdrawals 09/20								
References	Title	Replaced by/Status							
NR/L2/CIV/003 Issue 5	Engineering and Architectural Assurance of Building and Civil Engineering Works	NR/L2/CIV/003 Issue 6							
NR/L2/ELP/27311 Issue 5	Engineering Assurance Requirements for Design and Implementation of Electrical Power	NR/L2/ELP/27311 Issue 6							
NR/L2/MTC/PL0175 Issue 6	Infrastructure Maintenance Planning Handbook (+ Mod1, 2, 3)	NR/L2/MTC/PL0175 Issue 7							
NR/L2/OHS/00112 Issue 2	Worksafe Procedure	NR/L2/OHS/00112 Issue 3							
NR/L2/SIG/11774 Issue 3	Clamp Lock Handbook	NR/L2/SIG/11774 Issue 4							
NR/L2/TEL/30080 Issue 3	Specification for the Maintenance of Whiteley PETS	NR/L3/TEL/30181 Issue 4							
NR/L2/TEL/30083 Issue 2	Specification for the Maintenance of Telephone Instruments in Operational Buildings	NR/L3/TEL/30181 Issue 4							
NR/L2/TEL/30084 Issue 3	Specification for the Maintenance of Lineside Telephones and Tail Cables	NR/L3/TEL/30181 Issue 4							
NR/L2/TEL/30113 Issue 2	Specification for the Maintenance of Clocks	NR/L3/TEL/30181 Issue 4							
NR/L2/TEL/30114 Issue 2	Specification for the Maintenance of CIS Control Equipment	NR/L3/TEL/30181 Issue 4							
NR/L2/TEL/30118 Issue 2	EL/30118 Issue 2 Specification for the Maintenance of LCD, LED & TFT Displays								
NR/L2/TEL/30135 Issue 4	Video Surveillance Systems (CCTV)	NR/L2/TEL/30135 Issue 5							
NR/L2/TRK/4239 Issue 1	Track Bed Investigation, Design and Installation	NR/L2/TRK/4239 Issue 2							
NR/L3/CIV/00012 Issue 1	Road Vehicle Incursions: Risk Assessment of Public and Non-Public Bridge and Neighbouring Sites	NR/L3/CIV/00012 Issue 2							
NR/L3/CIV/151/F010 Issue 15	Index of Standard Designs and Details for Building and Civil Engineering Works	NR/L3/CIV/151/F010 Issue 16							
NR/L3/CIV/185 Issue 1	Management of Reports of Safety Related Geotechnical Incidents	NR/L3/CIV/185 Issue 3							
NR/L3/ELP/27237 Issue 19	Overhead Line Work Instructions	NR/L3/ELP/27237 Issue 20							
NR/L3/ELP/27240 Issue 9	Distribution Work Instructions (+ INDEX, ABBREV, C02, C16t)	NR/L3/ELP/27240 Issue 10							
NR/L3/MTC/MG0176 Issue 5	Ellipse Management Handbook (+ Mod 5)	NR/L3/MTC/MG0176 Issue 6							
NR/L3/MTC/MG0213 Issue 15	Index of Standard Maintenance Forms	NR/L3/MTC/MG0213 Issue 16							
NR/L3/MTC/RCS0216 Issue 17	Risk Control Manual (+ SP21, TK49)	NR/L3/MTC/RCS0216 Issue18							
NR/L3/MTC/SE0220 Issue 1	Working Safely at Height Manual	NR/L3/MTC/SE0220 Issue 2							
NR/L3/OPS/021 Issue 4	Weather Management Index	NR/L3/OPS/021 Issue 5							
NR/L3/OPS/045 Issue 11	National Operating Procedures Index (+Mod 2.06, 2.07, 2.12, 3.08, 3.09)	NR/L3/OPS/045 Issue 12							
NR/L3/OPS/045/2.07 Issue 1	Level Crossing Manager Competence Framework	NR/L3/XNG/207 Issue 1							
NR/L3/OPS/045/3.08 Issue 1	Risk Assessing Level Crossings	NR/L3/XNG/308 Issue 1							

References	Title	Replaced by/Status
NR/L3/OPS/045/3.09 Issue 1	Level Crossing Administration	NR/L3/XNG/309 Issue 1
NR/L3/SCO/313 Issue 7	On-Track Machines (OTMs) Driver and Operations Standards Manual (+SP1.08, SP1.11, SP2.05, SP2.05AA, SP3.03, SP3.04, SP3.04A, SP4.05, SP4.11)	NR/L3/SCO/313 Issue 8
NR/L3/SCO/320 Issue 1	Supplier Quality Assurance (SQA)	NR/L3/SCO/320 Issue 2
NR/L3/TEL/30181 Issue 3	Telecoms Maintenance Work Instructions Handbook (+ Mod 7, 8)	NR/L3/TEL/30181 Issue 4
NR/L3/TEL/40047 Issue 2	Process for the Management of Safety Related Reports for Telecoms Failures	NR/L3/TEL/40047 Issue 3
NR/SP/ELP/27176 Issue 2	Design of Retention Toilet Servicing Installations	NR/L2/RMVP/27176 Issue 3
NR/SP/SIG/50015 Issue 2	Methodology for the Demonstration of Compliance with Reed FDM Systems on the AC & DC Railways	NR/GN/SIG/50015 Issue 3
RT/E/C/27035 Issue 1	Depot Protection Equipment List	NR/L2/RMVP/27035 Issue 2

Issue 118 - New & Up-Issued 12/20								
References	Title	Replaces						
NR/GN/CIV/100 Issue 1	Strategic Design Manual	New at Issue 118						
NR/GN/CIV/200 Issue 1	Station Design Manual	New at Issue 118						
NR/GN/CIV/300 Issue 1	Compliance Design Manual	New at Issue 118						
NR/GN/CIV/400 Issue 1	Operational Property Design Manual	New at Issue 118						
NR/L1/ADG/004 Issue 1	Geospatial Referencing	New at Issue 118						
NR/L1/ELP/27000 Issue 3	Policy Requirements for Electrical Power Assets	NR/L1/ELP/27000 Issue 2						
NR/L1/INF/02230 Issue 3	Corporate Archive Policy	NR/L2/INF/02230 Issue 2						
NR/L2/ELP/21090 Issue 1	OLE Seasonal Preparation Response for Extreme Weather	New at Issue 118						
NR/L2/ELP/23002 Issue 1	Specification for High Voltage AC Cables, AC Traction Earthing and Bonding Cables DC Traction Cables, Pilot Cables and Associated Accessories	NR/PS/ELP/21101 Issue 2						
NR/L2/ELP/27023 Issue 1	Conductor Rail Heating Standard	New at Issue 118						
NR/L2/ELP/27800 Issue 1	Specification for 25 kV a.c. Earthing Pantographs and Interface with Vehicle (On Track Plant or Road Rail Vehicles)	New at Issue 118						
NR/L2/P3M/107 Issue 1	Contingency Management for Capital Delivery Projects, Programmes, and Portfolios	New at Issue 118						
NR/L2/OHS/019 Issue 10	Safety of People at Work On or Near the Line	NR/L2/OHS/019 Issue 9						
NR/L2/OHS/032 Issue 2	Training, Competence and Assessment in Accident and Incident Investigation	NR/SP/CTM/032 Issue 1						
NR/L2/OHS/069 Issue 3	Lineside Facilities for Personnel Safety	RT/CE/S/069 Issue 2						
NR/L2/OHS/501 Issue 2	Trackworker Protection and Warning Systems	NR/SP/OHS/501 Issue 1						
NR/L2/OTK/5201 Issue 5	Lineside Vegetation Management Manual	NR/L2/OTK/5201 Issue 4						
NR/L2/RMVP/01327 Issue 2	Maintenance Facilities for Rail Vehicles	NR/L2/RVE/01327 Issue 1						
NR/L2/RSE/0005 Issue 5	Product Design for Reliability	NR/L2/RSE/0005 Issue 4						
NR/L2/SIG/10160 Issue 3	Specification for Application of the IRSE Licensing Scheme	NR/L2/SIG/10160 Issue 2						
NR/L2/SIG/11201 Issue 12	Signalling Design Handbook	NR/L2/SIG/11201 Issue 11						
NR/L2/SIG/14201 Issue 5	Signalling Risk Assessment Handbook	NR/L2/SIG/14201 Issue 4						
NR/L2/SIG/19812 Issue 2	Cross Track Cable Management	NR/SP/SIG/19812 Issue 1						
NR/L2/SIG/19820 Issue 6	Signalling and Level Crossing Product Specifications	NR/L2/SIG/19820 Issue 5 RT/E/S/10062 Issue 1 BR 0967						
NR/L2/SIG/30009 Issue 19	Signalling Principles Handbook	NR/L2/SIG/30009 Issue 18						
NR/L2/SIG/30014 Issue 17	Signalling Works Testing Handbook	NR/L2/SIG/30014 Issue 16						
NR/L2/SIG/31000 Issue 1	Provision of Off-Grid Power Supply for Signalling and Level Crossings	New at Issue 118						
NR/L2/TEL/30066 Issue 8	Clearance from Fixed Radio Frequency Transmitters	NR/L2/TEL/30066 Issue 7						
NR/L2/TRK/001 Issue 16	Inspection and Maintenance of Permanent Way	NR/L2/TRK/001 Issue 15						
NR/L2/TRK/2500 Issue 4	Engineering Assurance Arrangements for the Design and Construction of Track	NR/L2/TRK/2500 Issue 3						
NR/L2/TRK/6100 Issue 4	The Installation and Maintenance of Stretcher Bars	NR/L2/TRK/6100 Issue 3						
NR/L2/XNG/001 Issue 3	Provision and Risk Management of Level Crossings	NR/L2/OPS/100 Issue 2						
NR/L3/ELP/27237 Issue 21	Overhead Line Work Instructions	NR/L3/ELP/27237 Issue 20						
NR/L3/ELP/27240 Issue 11	Distribution Work Instructions	NR/L3/ELP/27240 Issue 10						
NR/L3/INV/3001 Issue 6	Reporting and Investigation Manual	NR/L2/INV/002 Issue 13 NR/L3/INV/3001 Issue 5 NR/SP/RSC/01702 Issue 1						
NR/L3/MTC/OTP0233 Issue 1	Rail Grinding Through Obstacles and Lineside Furniture Areas (in Traffic)	New at Issue 118						
NR/L3/MTC/RCS0216 Issue 19	Risk Control Manual	NR/L3/MTC/RCS0216 Issue 18						
NR/L3/OPS/045 Issue 12	National Operating Procedures Index	NR/L3/OPS/045 Issue 11						
NR/L3/OPS/045 Issue 13	National Operating Procedures Index	NR/L3/OPS/045 Issue 12						
NR/L3/OPS/045 Issue 14	National Operating Procedures Index	NR/L3/OPS/045 Issue 13						
NR/L3/OPS/045 Issue 15	National Operating Procedures Index	NR/L3/OPS/045 Issue 14						
NR/L3/SCO/204 Issue 1	Switches and Crossings Recycling Process	New at Issue 118						
NR/L3/SCO/313 Issue 9	On-Track Machines (OTMs) Driver and Operations Standards Manual	NR/L3/SCO/313 Issue 8						
NR/L3/SIG/10064 Issue 9	General Instructions to Staff Working on S&T Equipment	NR/L3/SIG/10064 Issue 8						
NR/L3/SIG/10661 Issue 20	Signalling Maintenance Task Intervals	NR/L3/SIG/10661 Issue 19						
NR/L3/SIG/10663 Issue 12	Signal Maintenance Specifications	NR/L3/SIG/10663 Issue 11						
NR/L3/SIG/10665 Issue 19	Reliability Centred Maintenance of Signalling Equipment	NR/L3/SIG/10665 Issue 18						
, Lo, 010, 10000 13308 13								

References	Title	Replaces
NR/L3/SIG/11231 Issue 15	Signal Maintenance Testing Handbook	NR/L3/SIG/11231 Issue 14
NR/L3/TEL/30181 Issue 5	Telecoms Maintenance Work Instructions Handbook	NR/L2/TEL/30117 Issue 2 NR/L2/TEL/30119 Issue 2 NR/L2/TEL/30121 Issue 2 NR/L2/TEL/30120 Issue 2 NR/L3/TEL/30181 Issue 4
NR/L3/TRK/003 Issue 34	Index of Track Engineering Forms	NR/L3/TRK/003 Issue 33
NR/L3/TRK/055 Issue 4	Work Instructions for Ultrasonic Rail Testing	NR/L3/TRK/055 Issue 3
NR/L3/TRK/063 Issue 2	Recycling and Reuse of Switches & Crossings	RT/CE/S/063 Issue 1
NR/L3/TRK/3418 Issue 1	Repair of Concrete Bearer and Sleeper Fastening Systems and Bearer Joints	New at Issue 118
NR/L3/TRK/7012 Issue 1	Critical Rail Temperature Management for Projects	NR/PRC/MPI/TK0022 Issue 1

Issue 118 - Supersessions & Withdrawals 12/20									
References	Title	Replaced by/Status							
BR 0967	Specification for Railway Signalling Apparatus: Environmental Conditions	NR/L2/SIG/19820 Issue 6							
RT/CE/S/063 Issue 1	Serviceable Switches and Crossings	NR/L3/TRK/063 Issue 2							
RT/CE/S/069 Issue 2	Lineside Facilities For Personnel Safety	NR/L2/OHS/069 Issue 3							
NR/L1/ELP/27000 Issue 2	Asset Management Policy for Electrical Power Assets	NR/L1/ELP/27000 Issue 3							
NR/L2/INF/02230 Issue 2	Corporate Archive Policy	NR/L1/INF/02230 Issue 3							
NR/L2/INV/002 Issue 13	Accident and Incident Reporting and Investigation	NR/L3/INV/3001 Issue 6							
NR/L2/OHS/019 Issue 9	Safety of People Working on or Near the Line	NR/L2/OHS/019 Issue 10							
NR/L2/OPS/100 Issue 2	Provision, Risk Assessment and Review of Level Crossings	NR/L2/XNG/001 Issue 3							
NR/L2/OTK/5201 Issue 4	Lineside Vegetation Management Manual	NR/L2/OTK/5201 Issue 5							
NR/L2/RSE/0005 Issue 4	Product Design for Reliability	NR/L2/RSE/0005 Issue 5							
NR/L2/RVE/01327 Issue 1	Depot Facilities	NR/L2/RMVP/01327 Issue 2							
NR/L2/SIG/10160 Issue 2	Signal Engineering: Implementation of IRSE Licensing Scheme - the Route to Competence	NR/L2/SIG/10160 Issue 3							
NR/L2/SIG/11201 Issue 11	Signalling Design Handbook	NR/L2/SIG/11201 Issue 12							
NR/L2/SIG/14201 Issue 4	Signalling Risk Assessment Handbook	NR/L2/SIG/14201 Issue 5							
NR/L2/SIG/19820 Issue 5	Signalling and Level Crossing Product Specifications	NR/L2/SIG/19820 Issue 6							
NR/L2/SIG/30009 Issue 18	Signalling Principles Handbook	NR/L2/SIG/30009 Issue 19							
NR/L2/SIG/30014 Issue 16	Signalling Works Testing Handbook	NR/L2/SIG/30014 Issue 17							
NR/L2/TEL/30066 Issue 7	Signalling and Telecommunications Telecoms Clearance for Fixed Transmitters	NR/L2/TEL/30066 Issue 8							
NR/L2/TEL/30112 Issue 2	Specification for the Maintenance of Customer Information System Monitors	Withdrawn							
NR/L2/TEL/30117 Issue 2	Specification for the Maintenance of Help Points	NR/L3/TEL/30181 Issue 5							
NR/L2/TEL/30119 Issue 2	Specification for the Maintenance of Public Address PCs	NR/L3/TEL/30181 Issue 5							
NR/L2/TEL/30120 Issue 2	Specification for the Maintenance of Public Address Systems	NR/L3/TEL/30181 Issue 5							
NR/L2/TEL/30121 Issue 2	Specification for the Maintenance of Recorded Announcement Equipment	NR/L3/TEL/30181 Issue 5							
NR/L2/TRK/001 Issue 15	Inspection and Maintenance of Permanent Way	NR/L2/TRK/001 Issue 16							
NR/L2/TRK/2500 Issue 3	Engineering Assurance Arrangements for Track Engineering Projects	NR/L2/TRK/2500 Issue 4							
NR/L2/TRK/6100 Issue 3	The Installation and Maintenance of Stretcher Bars	NR/L2/TRK/6100 Issue 4							
NR/L3/ELP/27237 Issue 20	Overhead Line Work Instructions	NR/L3/ELP/27237 Issue 21							
NR/L3/ELP/27240 Issue 10	Distribution Work Instructions	NR/L3/ELP/27240 Issue 11							
NR/L3/INV/3001 Issue 5	Reporting and Investigation Manual	NR/L3/INV/3001 Issue 6							
NR/L3/MTC/RCS0216 Issue 18	Risk Control Manual Issue	NR/L3/MTC/RCS0216 Issue 19							
NR/L3/OPS/045 Issue 11	National Operating Procedures Index	NR/L3/OPS/045 Issue 12							
NR/L3/OPS/045 Issue 12	National Operating Procedures Index	NR/L3/OPS/045 Issue 13							
NR/L3/OPS/045 Issue 13	National Operating Procedures Index	NR/L3/OPS/045 Issue 14							
NR/L3/OPS/045 Issue 14	National Operating Procedures Index	NR/L3/OPS/045 Issue 15							
NR/L3/SCO/313 Issue 8	On-Track Machines (OTMs) Driver and Operations Standards Manual	NR/L3/SCO/313 Issue 9							
NR/L3/SIG/10064 Issue 8	General Instructions to Staff Working on S & T Equipment	NR/L3/SIG/10064 Issue 9							
NR/L3/SIG/10661 Issue 19	Signalling Maintenance Task Intervals	NR/L3/SIG/10661 Issue 20							
NR/L3/SIG/10663 Issue 11	Signal Maintenance Specifications	NR/L3/SIG/10663 Issue 12							
NR/L3/SIG/10665 Issue 18	Reliability Centred Maintenance of Signalling Equipment	NR/L3/SIG/10665 Issue 19							
NR/L3/SIG/11231 Issue 14	Signalling Maintenance Testing Handbook	NR/L3/SIG/11231 Issue 15							
NR/L3/TEL/30181 Issue 4	Telecommunications Maintenance Work Instructions Handbook	NR/L3/TEL/30181 Issue 5							
NR/L3/TRK/003 Issue 33	Index of Track Engineering Forms	NR/L3/TRK/003 Issue 34							
NR/L3/TRK/055 Issue 3	Work Instructions for Ultrasonic Rail Testing	NR/L3/TRK/055 Issue 4							
NR/PRC/MPI/TK0022 Issue 1	Critical Rail Temperature (CRT) Management Plan	NR/L3/TRK/7012 Issue 1							
NR/PS/ELP/21101 Issue 2	Track Cable for DC Electrified Lines	NR/L2/ELP/23002 Issue 1							
NR/SIN/194 Issue 1	SADTEM VT Model YE7 & BBY2 (installed with ABB FSKII)	Withdrawn							
NR/SP/CTM/032 Issue 1	Training, Competence and Assessment in Accident and Incident Investigation	NR/L2/OHS/032 Issue 2							
NR/SP/CTM/032 Issue 1 NR/SP/OHS/501 Issue 1									
NR/SP/RSC/01702 Issue 1	Track Warning Systems Actions in Response to Confidential Incident Reporting and Analysis System (CIRAS) Reports	NR/L2/OHS/501 Issue 2 NR/L3/INV/3001 Issue 6							
NR/SP/SIG/19812 Issue 1	Cross Track Cable Management	NR/L2/SIG/19812 Issue 2							

References	Title	Replaced by/Status
RT/E/S/10062 Issue 1	Requirement Specification for Performance of Long Range Colour Light Signals	NR/L2/SIG/19820 Issue 6

NR/CAT/STP001	22
NR/CS/CTM/001	40
NR/CS/ENV/001	71
NR/CS/OHS/002	
NR/CS/OHS/005	.120
NR/CS/TEL/30101	.160
NR/GN/CIV/001	34
NR/GN/CIV/002	34
NR/GN/CIV/025	34
NR/GN/CIV/100	
	35
NR/GN/CIV/165	
NR/GN/CIV/166	
	35
	35
	35
NR/GN/CIV/203	
NR/GN/CIV/208	
NR/GN/CIV/300	
NR/GN/CIV/400	
	36
NR/GN/CPR/401	
NR/GN/ELP/00011	
NR/GN/ELP/00015	
NR/GN/ELP/24015	
NR/GN/ELP/27006	
NR/GN/ELP/27022 NR/GN/ELP/27036	
	69
NR/GN/ELP/27138	
NR/GN/ELP/27186	
	69
NR/GN/ELP/27233	
	69
NR/GN/ELP/27247	
NR/GN/ELP/27310	
NR/GN/ELP/27312	
NR/GN/ELP/27313	
	70
NR/GN/ELP/27319	
NR/GN/ELP/27407	70
	70
NR/GN/ELP/27600	70
	76
NR/GN/INI/001	95
NR/GN/INI/0301	95
	96
NR/GN/MTC/00011	89
NR/GN/MTC/089	89
NR/GN/MTC/MG0226	89
NR/GN/MTC/MG0227	89
NR/GN/MTC/MG0228	89
NR/GN/OHS/00150	.124
NR/GN/OPS/005	. 110
NR/GN/OTK/5000	
NR/GN/OTK/6201	
NR/GN/OTK/6202	
NR/GN/RMVP/0200	
NR/GN/RMVP/27078	
NR/GN/RMVP/27235	
NR/GN/RMVP/27700	
NR/GN/RMVP/27702	
NR/GN/SIG/02022	
NR/GN/SIG/02025	
NR/GN/SIG/17901	
NR/GN/SIG/17902	
NR/GN/SIG/17903	
NR/GN/SIG/19002	
NR/GN/SIG/19012	
NR/GN/SIG/19020 NR/GN/SIG/19047	
NR/GN/SIG/19047	
NR/GN/SIG/19053	
NR/GN/SIG/19054	
NR/GN/SIG/19101	
NR/GN/SIG/19800	
NR/GN/SIG/19801	
NR/GN/SIG/50013	
NR/GN/SIG/50014	
NR/GN/SIG/50015	
NR/GN/SIG/CAT005	
NR/GN/SIG/CAT006	
NR/GN/TEL/30037	
	-

NR/GN/TEL/30065												17	'n
NR/GN/TEL/30137												17	0
NR/GN/TEL/30138												17	0
NR/GN/TEL/30139												17	
NR/GN/TEL/30140												17	0
NR/GN/TEL/31106.													
NR/GN/TEL/31109.		•	• •	·		• •	• •				• •	17	0
NR/GN/TRK/058												19	)1
NR/GN/TRK/059													
NR/GN/TRK/060												19	)1
NR/GN/TRK/060/PG													
NR/GN/TRK/065												19	91
NR/GN/TRK/7001 .												10	1
				-									
NR/GN/TRK/8001 .													
NR/GN/TRK/8203 .												19	8
NR/GN/XNG/30048													
NR/L1/ADG/001												2	24
NR/L1/ADG/004												2	1
NR/L1/AMG/1010 .													
NR/L1/CIV/001												2	25
												2	
NR/L1/CIV/094												2	25
NR/L1/CIV/192												2	5
												2	
NR/L1/ELP/27000 .													51
NR/L1/ENV/100													
NR/L1/FIR/100												7	'4
NR/L1/HSS/00126 .													
				-									-
NR/L1/INF/02200	• •	•	• •	·		• •	• •	• •	• •	• •	• •	/	5
NR/L1/INF/02230												7	'5
NR/L1/INF/02232													
NR/L1/INI/P3M/100		•									• •	9	91
NR/L1/OHS/051												12	0
NR/L1/OHS/210													
NR/L1/OPS/010												10	)5
NR/L1/OPS/290													
NR/L1/RMVP/0001		•	• •	·		• •	• •		• •		• •	11	1
NR/L1/RSE/30040 .												12	9
NR/L1/RSK/001													
NR/L1/SIG/30040 .												12	29
NR/L1/SIG/50021 .												12	a
NR/L1/TEL/30029 .		•	• •	·		• •	• •		• •	• •	• •	16	51
NR/L1/TEL/30092 .												16	51
												16	
NR/L1/TEL/30100 .												16	51
NR/L1/TEL/30102 .												16	:1
NR/L1/TRK/002	• •	•	• •	·		• •	• •	• •	• •	• •	• •	17	5
NR/L1/TRK/100												17	'5
NR/L1/XNG/100													
NR/L2/ADG/002												2	24
NR/L2/AMG/1020 .												15	8
NR/L2/AMG/1030 .		•		·		• •					• • •	15	80
NR/L2/AMG/1040 .												15	58
NR/L2/AMG/02106												15	0
NR/L2/ASR/036												11	9
NR/L2/CIV/003												2	26
	• •	•	• •	·	• •	• •	• •	• •	• •	• •	• • •	2	20
NR/L2/CIV/035												2	26
NR/L2/CIV/044												2	7
												2	
												2	
NR/L2/CIV/073/F001													
NR/L2/CIV/074	• •	•	• •	·		• •	• •	• •	• •	• •	• •	2	27
NR/L2/CIV/084									• •			2	27
												2	
NR/L2/CIV/095												2	28
NR/L2/CIV/096												2	20
												2	
NR/L2/CIV/150													30
NR/L2/CIV/168													
NR/L2/CIV/169												3	30
NR/L2/CIV/171													
NR/L2/CIV/172													
NR/L2/CIV/177													30
NR/L2/CIV/191													
NR/L2/CIV/193												3	31
NR/L2/CIV/196													
NR/L2/CIV/250													
NR/L2/CIV/295												3	31
NR/L2/CSG/10072 .													
ND/L0/000/100/2.	• •	•	• •	•	• •	•	• •	• •	• •	• •	• • •	3	5
NR/L2/CSG/STP001													
NR/L2/CTM/012													
NR/L2/CTM/014													
NR/L2/CTM/018												4	1
NR/12/C1M/021													
NR/L2/CTM/021	• •	•	• •	•	• •	• •		• •	• •	• •	• • •	4	

NR/L2/CTM/022		/11
NR/L2/CTM/025		
NR/L2/CTM/028		
NR/L2/CTM/201	 	 42
NR/L2/CTM/202		
NR/L2/CTM/205		
NR/L2/CTM/206		
NR/L2/CTM/207 NR/L2/CTM/209		
NR/L2/CTM/209		
NR/L2/CTM/222		
NR/L2/CTM/223		
NR/L2/CTM/229		
NR/L2/ELP/27275	 	 56
NR/L2/ELP/27307	 	 56
NR/L2/ELP/27402.		
NR/L2/ELP/27411.	 	 56
NR/L2/ELP/27428.	 	 57
NR/L2/ELP/27500.		
NR/L2/ELP/27550.		
NR/L2/ELP/27551. NR/L2/ELP/27715.		
NR/L2/ELP/27730.	 	 
NR/L2/ELP/27800.	 	 
NR/L2/ELP/27801.		
NR/L2/ELP/40045	 	 58
NR/L2/ELP/40068		
NR/L2/ELP/40069		
NR/L2/ELP/CTM01 NR/L2/ENV/015		
NR/L2/ENV/015		
NR/L2/ENV/120		
NR/L2/ENV/121		
NR/L2/ENV/122		
NR/L2/ENV/123		
NR/L2/ERG/24020		
NR/L2/HAM/02201		
NR/L2/HSS/020 NR/L2/INF/02018 .		
NR/L2/INF/022012 .		
NR/L2/INF/02203 .		
NR/L2/INF/02220.	 	 75
NR/L2/INF/02223 .		
NR/L2/INF/02237.		
NR/L2/INF/02242.		
NR/L2/INI/0300 NR/L2/INI/CP0061		
NR/L2/INI/CP0061 NR/L2/INI/CP0070		
NR/L2/INI/CP0075		
NR/L2/INI/EDT/CP0		
NR/L2/INI/P3M/101	 	 92
NR/L2/INI/P3M/102		
NR/L2/INI/P3M/104		
NR/L2/INI/P3M/105		
NR/L2/INI/P3M/106 NR/L2/MTC/006		

NR/L2/MTC/089								
NR/L2/MTC/02020 NR/L2/MTC/10662								
NR/L2/MTC/II0218								
NR/L2/MTC/MG0012								
NR/L2/MTC/MG0042								
NR/L2/MTC/MG0215								
NR/L2/MTC/PL0175				 		 	 	78
NR/L2/MTC/SE0117								
NR/L2/NDS/205								
NR/L2/OCS/009								
NR/L2/OCS/042								
NR/L2/OCS/060 NR/L2/OCS/070								
NR/L2/OCS/098								
NR/L2/OHS/003								
NR/L2/OHS/005								
NR/L2/OHS/019				 		 	 1	21
NR/L2/OHS/020			•	 		 	 1	21
NR/L2/OHS/021								
NR/L2/OHS/022								
NR/L2/OHS/032								
NR/L2/OHS/0044								
NR/L2/OHS/0047 NR/L2/OHS/050								
NR/L2/OHS/050								
NR/L2/OHS/052								
NR/L2/OHS/069								
NR/L2/OHS/00102								
NR/L2/OHS/00103				 		 	 1	22
NR/L2/OHS/00106								
NR/L2/OHS/00107								
NR/L2/OHS/00110								
NR/L2/OHS/00112								
NR/L2/OHS/00113								
NR/L2/OHS/00117 NR/L2/OHS/00120								
NR/L2/OHS/00123								
NR/L2/OHS/00124								
NR/L2/OHS/157								
NR/L2/OHS/501				 		 	 1	23
NR/L2/OPS/015								
NR/L2/OPS/021								
NR/L2/OPS/031								
NR/L2/OPS/033								
NR/L2/OPS/034 NR/L2/OPS/035								
NR/L2/OPS/037		-				 	 	
NR/L2/OPS/060								
NR/L2/OPS/095								
NR/L2/OPS/101				 		 	 1	06
NR/L2/OPS/104			• •	 		 	 1	06
NR/L2/OPS/110								
NR/L2/OPS/202								
NR/L2/OPS/250								
NR/L2/OPS/253								
NR/L2/OPS/254 NR/L2/OPS/290								
NR/L2/OPS/290								
NR/L2/OTK/5201								
NR/L2/P3M/107								
NR/L2/P3M/201				 		 	 	92
NR/L2/PRO/001								
							1	
							1	
							1	
							1	
							1	
							1	
							1	
							1	
				 		 	 1	12
NR/L2/RMVP/01327							1	
							1	
							1	
NR/L2/RMVP/27176							1	
NR/L2/RMVP/27178								
NR/L2/RMVP/27701 NR/L2/RSE/0005							1	
NR/L2/RSE/0005 NR/L2/RSE/070								
NR/L2/RSE/100								
NR/L2/RSE/02009								
NR/L2/RSE/30041								
NR/L2/RSK/001								

NR/L2/RVE/0130									113
									. 113
									.113
NR/L2/RVE/0134									. 114
NR/L2/RVE/0135									.114
NR/L2/RVE/0136									.114
									.114
									.101
NR/L2/SCO/302									.101
NR/L2/SCO/306									.101
NR/L2/SIG/10013									.130
NR/L2/SIG/10016									.130
NR/L2/SIG/10027									.130
NR/L2/SIG/10028				• •			• •		.130
NR/L2/SIG/10047									.130
NR/L2/SIG/10157									.130
NR/L2/SIG/10158									.130
NR/L2/SIG/10160									.130
									.130
NR/L2/SIG/11010									.131
NR/L2/SIG/11107									.131
NR/L2/SIG/11120									.131
NR/L2/SIG/11129									
									.131
NR/L2/SIG/11201									.131
NR/L2/SIG/11213									.133
NR/L2/SIG/11400									.133
NR/L2/SIG/11655									.133
									.133
									.133
NR/L2/SIG/11766									.133
NR/L2/SIG/11774									.134
NR/L2/SIG/13251									.134
NR/L2/SIG/14201									.134
									.134
NR/L2/SIG/19608									.137
NR/L2/SIG/19609									.137
NR/L2/SIG/19803									.137
NR/L2/SIG/19807									.137
	• •								
NR/L2/SIG/19809	• •								.137
NR/L2/SIG/19812									.137
NR/L2/SIG/19820									.137
NR/L2/SIG/30004									.138
NR/L2/SIG/30009									.138
									.139
									.139
NR/L2/SIG/30015									.141
NR/L2/SIG/30017									.141
NR/L2/SIG/30019									.141
NR/L2/SIG/30021	• •								.141
	• •								
NR/L2/SIG/30027	• •	• •	• • •						141
NR/L2/SIG/30035	• •	• •	• • •	• •	• •		• • •	• •	142
NR/L2/SIG/30036									142
NR/L2/SIG/30038									142
									147
									142
									142
								•••	142 142
NR/L2/SIG/30081								•••	142
			•••	••		· · ·		· · · ·	142 142 142 142
	 1.		•••	••		· · ·		· · · ·	142 142 142 142
NR/L2/SIG/30097/000	1.		· · · ·	 	 	  		  	142 142 142 142 142 142
NR/L2/SIG/30097/000 NR/L2/SIG/30099	1. 	 	· · · ·		 	  		· · ·	142 142 142 142 142 143
NR/L2/SIG/30097/000 NR/L2/SIG/30099 NR/L2/SIG/31000	1. 	  	· · · ·		· · · · · · · ·	· · · ·		· · · · · ·	142 142 142 142 142 143 143
NR/L2/SIG/30097/000 NR/L2/SIG/30099 NR/L2/SIG/31000 NR/L2/SIG/50010	1.  	  	· · · ·	· · · · · · ·	· · · · · · · · ·	· · · ·		· · · · · · · · ·	142 142 142 142 142 143 143 143
NR/L2/SIG/30097/000 NR/L2/SIG/30099 NR/L2/SIG/31000 NR/L2/SIG/50010 NR/L2/SIG/50019	1.  	   	· · · · ·	· · · · · · ·	· · · · · · · · · · · ·	· · · ·		· · · · · · · · ·	142 142 142 142 142 143 143 143 143
NR/L2/SIG/30097/000 NR/L2/SIG/30099 NR/L2/SIG/31000 NR/L2/SIG/50010 NR/L2/SIG/50019	1.  	   	· · · · ·	· · · · · · ·	· · · · · · · · · · · ·	· · · ·		· · · · · · · · ·	142 142 142 142 142 143 143 143
NR/L2/SIG/30097/000 NR/L2/SIG/30099 NR/L2/SIG/31000 NR/L2/SIG/50010 NR/L2/SIG/50019	1.   	· · · · · · · · · · ·	· · · · · · · · · · · · · · · · · · ·	· · · · · · · · · · · · · · · · · · ·	· · · · · · · · · · · ·	· · · ·		· · · · · · · · ·	142 142 142 142 142 143 143 143 143 143
NR/L2/SIG/30097/000 NR/L2/SIG/30099 NR/L2/SIG/31000 NR/L2/SIG/50010 NR/L2/SIG/50019 NR/L2/SIG/50030 NR/L2/SIG/CAT003	1 .   	· · · · · · · · · · · · ·			· · · · · · · · · · · · · ·	· · · · · · · · · · · · · · · · · · ·		· · · · · · · · · · · · · · · · · · ·	142 142 142 142 142 143 143 143 143 143 143
NR/L2/SIG/30097/000           NR/L2/SIG/30099           NR/L2/SIG/30009           NR/L2/SIG/50010           NR/L2/SIG/50019           NR/L2/SIG/50019           NR/L2/SIG/50030           NR/L2/SIG/2003           NR/L2/SIG/2003           NR/L2/SIG/2003           NR/L2/SIG/2003	1 .    	· · · · · · · · · · · · ·			· · · · · · · · · · · · · · ·	· · · · · · · · · · · · · · · · · · ·			142 142 142 142 142 143 143 143 143 143 143 143 143
NR/L2/SIG/30097/000 NR/L2/SIG/30099 NR/L2/SIG/30000 NR/L2/SIG/50010 NR/L2/SIG/50019 NR/L2/SIG/CAT003 NR/L2/SIG/CAT003 NR/L2/SIGELP/27408 NR/L2/SIGELP/27409	1 .    	· · · · · · · · · · · · · · · ·	· · · · · · · · · · · · · · · · · · ·	· · · · · · · · · · · · · · · · · · ·	· · · · · · · · · · · · · · · · · ·	· · · · · · · · · · · · · · · · · · ·			142 142 142 142 142 143 143 143 143 143 143 143 143 143
NR/L2/SIG/30097/000 NR/L2/SIG/30099 NR/L2/SIG/30009 NR/L2/SIG/50010 NR/L2/SIG/50019 NR/L2/SIG/CAT003 NR/L2/SIGELP/27408 NR/L2/SIGELP/27409 NR/L2/SIGELP/27409	1 .    	· · · · · · · · · · · · · · · · ·	· · · · · · · · · · · · · · · · · · ·	· · · · · · · · · · · · · · · · · · ·	· · · · · · · · · · · · · · · · · ·	· · · · · · · · · · · · · · · · · · ·			142 142 142 142 143 143 143 143 143 22 143 143 143 143 144
NR/L2/SIG/30097/000 NR/L2/SIG/30099 NR/L2/SIG/50010 NR/L2/SIG/50010 NR/L2/SIG/50030 NR/L2/SIG/CAT003 NR/L2/SIGELP/27408 NR/L2/SIGELP/27408 NR/L2/SIGELP/27410 NR/L2/SIGELP/27410	1 .     	· · · · · · · · · · · · · · · · ·	· · · · · · · · · · · · · · · · · · ·	· · · · · · · · · · · · · · · · · · ·	· ·				
NR/L2/SIG/30097/000 NR/L2/SIG/30099 NR/L2/SIG/30009 NR/L2/SIG/50010 NR/L2/SIG/50019 NR/L2/SIG/CAT003 NR/L2/SIGELP/27408 NR/L2/SIGELP/27409 NR/L2/SIGELP/27409	1 .     	· · · · · · · · · · · · · · · · ·	· · · · · · · · · · · · · · · · · · ·	· · · · · · · · · · · · · · · · · · ·	· ·				142 142 142 142 143 143 143 143 143 22 143 143 143 143 144
NR/L2/SIG/30097/000 NR/L2/SIG/30099 NR/L2/SIG/50000 NR/L2/SIG/50010 NR/L2/SIG/50030 NR/L2/SIG/50030 NR/L2/SIGELP/27408 NR/L2/SIGELP/27408 NR/L2/SIGELP/27410 NR/L2/SIGELP/27416 NR/L2/SIGELP/27417	1 .     	· · · · · · · · · · · · · · · · · · · ·	· · · · · · · · · · · · · · · · · · ·		· · · · · ·				142 .142 .142 .142 .143 .143 .143 .143 143 143 143 143 144 144
NR/L2/SIG/30097/000 NR/L2/SIG/30099 NR/L2/SIG/50010 NR/L2/SIG/50019 NR/L2/SIG/50019 NR/L2/SIG/50030 NR/L2/SIGELP/27408 NR/L2/SIGELP/27409 NR/L2/SIGELP/27410 NR/L2/SIGELP/27417 NR/L2/SIGELP/27417	1 .    	· · · · · ·	· · · · · · · · · · · · · · · · · · ·		· · · · · ·				142 .142 .142 .142 .143 .143 .143 .143 143 143 143 143 144 144 144
NR/L2/SIG/30097/000 NR/L2/SIG/30099 NR/L2/SIG/30000 NR/L2/SIG/50010 NR/L2/SIG/50019 NR/L2/SIG/50030 NR/L2/SIGELP/27408 NR/L2/SIGELP/27409 NR/L2/SIGELP/27410 NR/L2/SIGELP/27417 NR/L2/SIGELP/27418 NR/L2/SIGELP/27418	1 .    	· · · · · · · · · · · · · · · · · · · ·			· · · · · ·				142 142 142 142 143 143 143 143 143 143 143 143 144 144 144 144
NR/L2/SIG/30097/000 NR/L2/SIG/30099 NR/L2/SIG/30009 NR/L2/SIG/50010 NR/L2/SIG/50019 NR/L2/SIG/CAT003 NR/L2/SIGELP/27408 NR/L2/SIGELP/27409 NR/L2/SIGELP/27410 NR/L2/SIGELP/27410 NR/L2/SIGELP/27418 NR/L2/SIGELP/27418 NR/L2/SIGELP/27419 NR/L2/SIGELP/27419 NR/L2/SIGELP/27419	1 .     	· · · · · · · · · · · · · · · · · · · ·			· · · · · ·				.142 .142 .142 .142 .142 .143 .143 .143 .143 .143 .143 .143 .143
NR/L2/SIG/30097/000 NR/L2/SIG/30099 NR/L2/SIG/30009 NR/L2/SIG/50010 NR/L2/SIG/50019 NR/L2/SIG/CAT003 NR/L2/SIGELP/27408 NR/L2/SIGELP/27409 NR/L2/SIGELP/27410 NR/L2/SIGELP/27416 NR/L2/SIGELP/27416 NR/L2/SIGELP/27418 NR/L2/SIGELP/27418 NR/L2/SIGELP/27419 NR/L2/SIGELP/27419	1 .     	· · · · · · · · · · · · · · · · · · · ·			· · · · · ·				.142 .142 .142 .142 .143 .143 .143 .143 .143 .143 .143 .143
NR/L2/SIG/30097/000 NR/L2/SIG/30099 NR/L2/SIG/30099 NR/L2/SIG/50010 NR/L2/SIG/50010 NR/L2/SIG/50030 NR/L2/SIGELP/27408 NR/L2/SIGELP/27408 NR/L2/SIGELP/27400 NR/L2/SIGELP/27410 NR/L2/SIGELP/27416 NR/L2/SIGELP/27417 NR/L2/SIGELP/27419 NR/L2/SIGELP/27429 NR/L2/SIGELP/27429 NR/L2/SIGELP/27429 NR/L2/SIGELP/27422 NR/L2/SIGELP/27423	1 .     	· · · · · · · · · · · · · · · · · · · ·			· · · · · ·				.142 .142 .142 .142 .142 .143 .143 .143 .143 .143 .143 .143 .143
NR/L2/SIG/30097/000 NR/L2/SIG/30099 NR/L2/SIG/30009 NR/L2/SIG/50010 NR/L2/SIG/50019 NR/L2/SIG/CAT003 NR/L2/SIGELP/27408 NR/L2/SIGELP/27409 NR/L2/SIGELP/27410 NR/L2/SIGELP/27416 NR/L2/SIGELP/27416 NR/L2/SIGELP/27418 NR/L2/SIGELP/27418 NR/L2/SIGELP/27419 NR/L2/SIGELP/27419	1 .     	· · · · ·			· · · · · ·				.142 .142 .142 .142 .143 .143 .143 .143 .143 .143 .143 .143
NR/L2/SIG/30097/000 NR/L2/SIG/30099 NR/L2/SIG/30099 NR/L2/SIG/50010 NR/L2/SIG/50019 NR/L2/SIG/50030 NR/L2/SIGELP/27408 NR/L2/SIGELP/27409 NR/L2/SIGELP/27410 NR/L2/SIGELP/27416 NR/L2/SIGELP/27417 NR/L2/SIGELP/27418 NR/L2/SIGELP/27419 NR/L2/SIGELP/27421 NR/L2/SIGELP/27423 NR/L2/SIGELP/27423 NR/L2/SIGELP/27423	1	· · · · ·							.142 .142 .142 .142 .142 .143 .143 .143 .143 .143 .143 .143 .143
NR/L2/SIG/30097/000 NR/L2/SIG/30099 NR/L2/SIG/30099 NR/L2/SIG/50010 NR/L2/SIG/50019 NR/L2/SIG/50030 NR/L2/SIGELP/27409 NR/L2/SIGELP/27409 NR/L2/SIGELP/27409 NR/L2/SIGELP/27417 NR/L2/SIGELP/27417 NR/L2/SIGELP/27418 NR/L2/SIGELP/27418 NR/L2/SIGELP/27421 NR/L2/SIGELP/27422 NR/L2/SIGELP/27423 NR/L2/SIGELP/27423 NR/L2/SIGELP/27501 NR/L2/SIGELP/27501	1								.1422 .142 .142 .142 .142 .143 .143 .143 .143 .143 .143 .143 .143
NR/L2/SIG/30097/000 NR/L2/SIG/30099 NR/L2/SIG/30099 NR/L2/SIG/50010 NR/L2/SIG/50019 NR/L2/SIG/50013 NR/L2/SIGELP/27408 NR/L2/SIGELP/27409 NR/L2/SIGELP/27409 NR/L2/SIGELP/27410 NR/L2/SIGELP/27417 NR/L2/SIGELP/27418 NR/L2/SIGELP/27418 NR/L2/SIGELP/27419 NR/L2/SIGELP/27422 NR/L2/SIGELP/27422 NR/L2/SIGELP/27425 NR/L2/SIGELP/27501	1								.142 .142 .142 .142 .142 .143 .143 .143 .143 .143 .143 .143 .143
NR/L2/SIG/30097/000 NR/L2/SIG/30099 NR/L2/SIG/30099 NR/L2/SIG/50010 NR/L2/SIG/50019 NR/L2/SIG/CAT03 NR/L2/SIGELP/27408 NR/L2/SIGELP/27409 NR/L2/SIGELP/27409 NR/L2/SIGELP/27410 NR/L2/SIGELP/27410 NR/L2/SIGELP/27418 NR/L2/SIGELP/27419 NR/L2/SIGELP/27419 NR/L2/SIGELP/27421 NR/L2/SIGELP/27423 NR/L2/SIGELP/27423 NR/L2/SIGELP/27425 NR/L2/SIGELP/27501 NR/L2/SIGELP/27725 NR/L2/SIGELP/27725 NR/L2/SIGELP/270000 NR/L2/SIGELP/270000	1								.142 .142 .142 .142 .142 .143 .143 .143 .143 .143 .143 .143 .143
NR/L2/SIG/30097/000 NR/L2/SIG/30099 NR/L2/SIG/30099 NR/L2/SIG/50010 NR/L2/SIG/50010 NR/L2/SIG/50010 NR/L2/SIG/50030 NR/L2/SIGELP/27408 NR/L2/SIGELP/27408 NR/L2/SIGELP/27410 NR/L2/SIGELP/27410 NR/L2/SIGELP/27416 NR/L2/SIGELP/27417 NR/L2/SIGELP/27418 NR/L2/SIGELP/27421 NR/L2/SIGELP/27421 NR/L2/SIGELP/27423 NR/L2/SIGELP/27423 NR/L2/SIGELP/27501 NR/L2/SIGELP/270007 NR/L2/SIGELP/250000 NR/L2/SIGELP/250000 NR/L2/SIGELP/1013	1								$\begin{array}{c} .142\\ .142\\ .142\\ .142\\ .142\\ .143\\ .143\\ .143\\ .143\\ .143\\ .143\\ .143\\ .143\\ .143\\ .144\\ .144\\ .144\\ .144\\ .144\\ .144\\ .144\\ .144\\ .145\\ .145\\ .145\\ .145\\ .145\\ .145\\ .145\end{array}$
NR/L2/SIG/30097/000 NR/L2/SIG/30099 NR/L2/SIG/30099 NR/L2/SIG/50010 NR/L2/SIG/50010 NR/L2/SIG/50030 NR/L2/SIGELP/27408 NR/L2/SIGELP/27408 NR/L2/SIGELP/27408 NR/L2/SIGELP/27410 NR/L2/SIGELP/27416 NR/L2/SIGELP/27417 NR/L2/SIGELP/27418 NR/L2/SIGELP/27418 NR/L2/SIGELP/27420 NR/L2/SIGELP/27423 NR/L2/SIGELP/27423 NR/L2/SIGELP/27423 NR/L2/SIGELP/27423 NR/L2/SIGELP/27423 NR/L2/SIGELP/27423 NR/L2/SIGELP/27423 NR/L2/SIGELP/27000 NR/L2/TEL/013 NR/L2/TEL/00013	1								.142 .142 .142 .142 .142 .143 .143 .143 .143 .143 .143 .143 .143
NR/L2/SIG/30097/000 NR/L2/SIG/30099 NR/L2/SIG/30099 NR/L2/SIG/50010 NR/L2/SIG/50010 NR/L2/SIG/50013 NR/L2/SIGEP/27408 NR/L2/SIGELP/27408 NR/L2/SIGELP/27408 NR/L2/SIGELP/27410 NR/L2/SIGELP/27416 NR/L2/SIGELP/27417 NR/L2/SIGELP/27418 NR/L2/SIGELP/27418 NR/L2/SIGELP/27423 NR/L2/SIGELP/27423 NR/L2/SIGELP/27423 NR/L2/SIGELP/27423 NR/L2/SIGELP/27423 NR/L2/SIGELP/27423 NR/L2/SIGELP/27423 NR/L2/SIGELP/27423 NR/L2/SIGELP/27000 NR/L2/TEL/033 NR/L2/TEL/00013	1								$\begin{array}{c} .142\\ .142\\ .142\\ .142\\ .142\\ .143\\ .143\\ .143\\ .143\\ .143\\ .143\\ .143\\ .143\\ .143\\ .144\\ .144\\ .144\\ .144\\ .144\\ .144\\ .144\\ .144\\ .145\\ .145\\ .145\\ .145\\ .145\\ .145\\ .145\end{array}$
NR/L2/SIG/30097/000 NR/L2/SIG/30099 NR/L2/SIG/30099 NR/L2/SIG/50010 NR/L2/SIG/50019 NR/L2/SIG/50013 NR/L2/SIG/2003 NR/L2/SIGELP/27409 NR/L2/SIGELP/27409 NR/L2/SIGELP/27410 NR/L2/SIGELP/27416 NR/L2/SIGELP/27417 NR/L2/SIGELP/27418 NR/L2/SIGELP/27419 NR/L2/SIGELP/27421 NR/L2/SIGELP/27423 NR/L2/SIGELP/27423 NR/L2/SIGELP/27423 NR/L2/SIGELP/27423 NR/L2/SIGELP/27423 NR/L2/SIGELP/27423 NR/L2/SIGELP/27423 NR/L2/SIGELP/2700 NR/L2/SIGELP/2700 NR/L2/SIGELP/2700 NR/L2/SIGELP/2700 NR/L2/TEL/00013 NR/L2/TEL/03002	1								.142 .142 .142 .142 .142 .143 .143 .143 .143 .143 .143 .143 .143
NR/L2/SIG/30097/000 NR/L2/SIG/30099 NR/L2/SIG/30099 NR/L2/SIG/50010 NR/L2/SIG/50010 NR/L2/SIG/50013 NR/L2/SIG/2003 NR/L2/SIGELP/27409 NR/L2/SIGELP/27409 NR/L2/SIGELP/27409 NR/L2/SIGELP/27409 NR/L2/SIGELP/27417 NR/L2/SIGELP/27418 NR/L2/SIGELP/27418 NR/L2/SIGELP/27419 NR/L2/SIGELP/27421 NR/L2/SIGELP/27423 NR/L2/SIGELP/27423 NR/L2/SIGELP/27423 NR/L2/SIGELP/27501 NR/L2/SIGELP/27000 NR/L2/SIGELP/27000 NR/L2/SIGELP/27000 NR/L2/SIGELP/20001  NR/L2/TEL/30002 NR/L2/TEL/30003	1								$\begin{array}{r} .142\\ .142\\ .142\\ .142\\ .142\\ .142\\ .143\\ .143\\ .143\\ .143\\ .143\\ .143\\ .143\\ .143\\ .144\\ .144\\ .144\\ .144\\ .144\\ .144\\ .144\\ .145\\ .145\\ .145\\ .161\\ .161\\ .162\end{array}$
NR/L2/SIG/30097/000 NR/L2/SIG/30099 NR/L2/SIG/30099 NR/L2/SIG/50010 NR/L2/SIG/50019 NR/L2/SIG/50019 NR/L2/SIG/CAT003 NR/L2/SIGELP/27409 NR/L2/SIGELP/27409 NR/L2/SIGELP/27409 NR/L2/SIGELP/27410 NR/L2/SIGELP/27417 NR/L2/SIGELP/27418 NR/L2/SIGELP/27418 NR/L2/SIGELP/27419 NR/L2/SIGELP/27421 NR/L2/SIGELP/27422 NR/L2/SIGELP/27421 NR/L2/SIGELP/27421 NR/L2/SIGELP/27421 NR/L2/SIGELP/27421 NR/L2/SIGELP/27425 NR/L2/SIGELP/27400 NR/L2/SIGELP/27000 NR/L2/SIGELP/27001 NR/L2/SIGELP/20001 NR/L2/TEL/00013 NR/L2/TEL/30002 NR/L2/TEL/30002 NR/L2/TEL/30022 NR/L2/TEL/30022	1 .								.142 .142 .142 .142 .143 .143 .143 .143 .143 .143 .143 .143
NR/L2/SIG/30097/000 NR/L2/SIG/30099 NR/L2/SIG/30099 NR/L2/SIG/50010 NR/L2/SIG/50010 NR/L2/SIG/50013 NR/L2/SIG/2003 NR/L2/SIGELP/27409 NR/L2/SIGELP/27409 NR/L2/SIGELP/27409 NR/L2/SIGELP/27409 NR/L2/SIGELP/27417 NR/L2/SIGELP/27418 NR/L2/SIGELP/27418 NR/L2/SIGELP/27419 NR/L2/SIGELP/27421 NR/L2/SIGELP/27423 NR/L2/SIGELP/27423 NR/L2/SIGELP/27423 NR/L2/SIGELP/27501 NR/L2/SIGELP/27000 NR/L2/SIGELP/27000 NR/L2/SIGELP/27000 NR/L2/SIGELP/20001  NR/L2/TEL/30002 NR/L2/TEL/30003	1 .								.142 .142 .142 .142 .143 .143 .143 .143 .143 .143 .143 .143

NR/L2/TEL/30028													.162
NR/L2/TEL/30033													.162
NR/L2/TEL/30034													.162
NR/L2/TEL/30036	• •												.162
NR/L2/TEL/30066 NR/L2/TEL/30067	• •												.162
NR/L2/TEL/30067 NR/L2/TEL/30069	• •												.162 .162
NR/L2/TEL/30070													.162
NR/L2/TEL/30072													.162
NR/L2/TEL/30075													.163
NR/L2/TEL/30078	• •	·	• •										.163
NR/L2/TEL/30085 NR/L2/TEL/30086	• •	·	• •										.163
NR/L2/TEL/30080 NR/L2/TEL/30087													.163
NR/L2/TEL/30094													.163
NR/L2/TEL/30095													.163
NR/L2/TEL/30097													.163
NR/L2/TEL/30098	• •												.163
NR/L2/TEL/30105 NR/L2/TEL/30110													.163 .163
NR/L2/TEL/30111													.163
NR/L2/TEL/30115		÷											.164
NR/L2/TEL/30121													.164
NR/L2/TEL/30122	• •	·											.164
NR/L2/TEL/30124 NR/L2/TEL/30125	• •	·											.164
NR/L2/TEL/30125 NR/L2/TEL/30126	• •	•	• •										.164 .164
NR/L2/TEL/30127													.164
NR/L2/TEL/30130													.164
NR/L2/TEL/30132													.164
NR/L2/TEL/30134	• •	•											.164
NR/L2/TEL/30135 NR/L2/TEL/30136	• •	•											.164
NR/L2/TEL/30130													.165
NR/L2/TEL/30143													.165
NR/L2/TEL/30146													.165
NR/L2/TEL/30147	• •	•	• •										.165
NR/L2/TEL/30151 NR/L2/TEL/30156	• •												.165 .165
NR/L2/TEL/30160													.165
NR/L2/TEL/30161													.165
NR/L2/TEL/30175													.165
NR/L2/TEL/30182													.165
NR/L2/TEL/30184 NR/L2/TEL/30185													.166 .166
NR/L2/TEL/31001													.166
NR/L2/TEL/31002										•			.166
NR/L2/TEL/31107	• •												.166
NR/L2/TEL/31108 NR/L2/TEL/31111 .	• •	•	• •										.166 .166
NR/L2/TEL/31114		Ì											.166
NR/L2/TRK/001													.175
													.176
													.176
													.176
													.176
													.176
													.176
													.176 .177
													.177
													.177
													.177
													.177
													.177
													.177 .177
													.177
													.178
													.178
													.178
													.178
													.178
NR/L2/TRK/4900 .													.178
													.178
													.178 .179
													.179
													.179
NR/L2/XNG/001									• •				97
NR/L2/XNG/200													
NR/L2/XNG/300 NR/L2/XNG/310													
	•••	•	• •	• •	•	•••	• •	• •	•	•	• •	• •	

NR/L2/XNG/30020																	.97
NR/L3/AIF/003																	
																	.24
NR/L3/AMG/02107																	158
NR/L3/CIV/006 NR/L3/CIV/00012																	.31 .31
NR/L3/CIV/00012 NR/L3/CIV/020																	.31
NR/L3/CIV/023																	.32
NR/L3/CIV/024				÷													.32
NR/L3/CIV/028																	.32
NR/L3/CIV/030																	.32
NR/L3/CIV/038	• •			•													.32
NR/L3/CIV/039	• •	• •	•	•	• •	•	·	• •	·	• •							.32
NR/L3/CIV/040	• •	• •	•	·	• •	•	·	• •	·	• •							.32
NR/L3/CIV/041 NR/L3/CIV/065	• •	• •	•	•	• •												.32 .32
NR/L3/CIV/065	• •	• •	•	•	• •	•											.32 .33
NR/L3/CIV/071	•	• •		•	• •	•											.33
NR/L3/CIV/076				Ì													.33
NR/L3/CIV/142																	.33
NR/L3/CIV/151																	.33
NR/L3/CIV/151/F0	10			•								• •	•	•			.33
NR/L3/CIV/160	•		•	·		•	·	• •	·	• •							.33
NR/L3/CIV/162	• •	• •	•	•	• •	•	·	• •	·	• •							.33
NR/L3/CIV/164 NR/L3/CIV/170	•	• •	•	•	• •												.33
NR/L3/CIV/170 NR/L3/CIV/176	• •	• •	•	•	• •	•											.33
NR/L3/CIV/176	•	•••	•	•	•••	•											.33
NR/L3/CIV/187				:													.34
																	.34
NR/L3/CIV/194																	.34
NR/L3/CIV/197	•			•													.34
NR/L3/CIV/300	•			•	• •												.34
NR/L3/CTM/131	•	• •	•	•	• •	•											.43
NR/L3/CTM/301 NR/L3/CTM/302																	.43
																	.43
NR/L3/CTM/304																	.43
NR/L3/CTM/305				Ì													.43
																	.43
NR/L3/CTM/307																	.44
NR/L3/ELP/00110	• •						•							•			.58
NR/L3/ELP/3091 .	• •	• •	•	·	• •	•	·	• •	·	• •							.58
NR/L3/ELP/21067	• •	• •	•	·	• •	•	·	• •	·	• •							.59
NR/L3/ELP/22001 NR/L3/ELP/25000	• •	• •	·	·	• •												.59 .59
NR/L3/ELP/27051	•	• •	•	•	• •	•	•	• •									.60
NR/L3/ELP/27052				Ì			÷										.60
NR/L3/ELP/27077																	.60
NR/L3/ELP/27115																	.60
NR/L3/ELP/27122	• •						•						•	•			.60
NR/L3/ELP/27134	•		·	·		•	·		·	• •	·	• •	•	·	·		.60
NR/L3/ELP/27135																	.60
NR/L3/ELP/27140 NR/L3/ELP/27218																	.61 .61
NR/L3/ELP/27232																	.61
NR/L3/ELP/27237																	.61
NR/L3/ELP/27240																	.61
NR/L3/ELP/27241																	.66
NR/L3/ELP/27250																	.67
NR/L3/ELP/27404																	.67
NR/L3/ELP/27406																	.67
NR/L3/ELP/29987 NR/L3/ENV/044																	.67
NR/L3/ENV/044 NR/L3/ENV/305																	
NR/L3/ENV/305 NR/L3/FIR/101																	
NR/L3/FIR/102																	
NR/L3/FIR/103																	
NR/L3/FIR/105																	.74
NR/L3/FIR/106																	
NR/L3/FIR/107																	
NR/L3/FIR/108																	
NR/L3/FIR/109 NR/L3/INF/02204 .																	
NR/L3/INF/02204 . NR/L3/INF/02221 .																	
NR/L3/INF/022221.																	
NR/L3/INF/02222 .																	
NR/L3/INF/02225 .																	
NR/L3/INF/02226.																	.76
NR/L3/INF/02231 .																	.76
NR/L3/INF/02236.																	
NR/L3/INF/02245.																	
NR/L3/INI/CI0029																	
NR/L3/INI/CP0036 NR/L3/INI/CP0063																	
NIVES/INI/CP0003	• •	• •	•	•	• •	•	•	• •	•	• •	•	• •	•	•	•	• •	.93

NR/L3/INI/CP0064						
NR/L3/INI/CP0074/F0 NR/L3/INI/CP0074						
NR/L3/INI/CP0074						
						93
						93
						93
						93 93
						94
						94
						94
						94
						94 94
						94
NR/L3/INI/P3M/131 .	 			 	 	94
						95
						95
NR/L3/INV/3001						.118
						78
						78
						78 78
						79
						79
						79
NR/L3/MTC/EP0140 NR/L3/MTC/EP0141						79 79
NR/L3/MTC/EP0141						79
						79
						79
						79
NR/L3/MTC/EP0187 NR/L3/MTC/EP0189						79 79
						80
NR/L3/MTC/II0219	 		• •	 	 	80
						80
						80 80
NR/L3/MTC/MG0043						
NR/L3/MTC/MG0082						
						80
						80
						80 81
NR/L3/MTC/MG0183					 	81
NR/L3/MTC/MG0194	 			 	 	81
NR/L3/MTC/MG0197						
NR/L3/MTC/MG0210						
NR/L3/MTC/MG0213 NR/L3/MTC/MG0214						
						81
						81
NR/L3/MTC/MG0224						
						82
NR/L3/MTC/MG0230 NR/L3/MTC/MG0231						82
NR/L3/MTC/OTP0233						82
NR/L3/MTC/PL0067	 			 	 	82
						82
						82
						82 82
						82
NR/L3/MTC/PL0215	 			 	 	83
NR/L3/MTC/RCS0216						83
						87
						87 87
						87
NR/L3/MTC/SE0116						87
						88
						88
NR/L3/MTC/SE0206. NR/L3/MTC/SE0207.						88
						88
NR/L3/MTC/SE0220	 			 	 	88
						88
NR/L3/MTC/TE0066	 • •	• •	• •	 • •	 • •	88

NR/L3/NDS/006		0
	<sup>9</sup>	
	)150	
	801	
NR/L3/RMVP/1006 NR/L3/RMVP/4002		
	81	
	5	
NR/L3/SIG/10046		5
NR/L3/SIG/10064		
NR/L3/SIG/10661		
NR/L3/SIG/10663 NR/L3/SIG/10665		
NR/L3/SIG/11231		
NR/L3/SIG/11303		
NR/L3/SIG/11761		7
NR/L3/SIG/11767		
NR/L3/SIG/19102		
NR/L3/SIG/19272 NR/L3/SIG/19808		
NR/L3/SIG/19808		
NR/L3/SIG/20047		
NR/L3/SIG/30011		
NR/L3/SIG/30051		
NR/L3/SIG/30071		
NR/L3/SIG/30082 NR/L3/SIG/31655		
NR/L3/SIGELP/274		
NR/L3/SIGELP/274		
NR/L3/SIGELP/274	427	1
NR/L3/SIGELP/500		1
NR/L3/SIGELP/500		
	003	
NR/L3/SIG/MG011		
NR/L3/SIG/SG005	• • • • • • • • • • • • • • • • • • • •	
NR/L3/SIG/SG005		
NR/L3/SIG/SG005		
NR/L3/SIG/SG006		
NR/L3/SIG/SG0079 NR/L3/SIG/SG0099		
NR/L3/SIG/SG009 NR/L3/SIG/SG010		
NR/L3/SIG/SG010	• • • • • • • • • • • • • • • • • • • •	
NR/L3/SIG/SG013	8	0
NR/L3/SIG/SG013	• • • • • • • • • • • • • • • • • • • •	
NR/L3/SIG/SG015		
NR/L3/SIG/SG015		
NR/L3/SIG/SG016	2	
	6	
NR/L3/TEL/0023 .		7
NR/L3/TEL/0092 .		
NR/L3/TEL/30005		
NR/L3/TEL/30071 NR/L3/TEL/30074		
NR/L3/TEL/30074		
NR/L3/TEL/30077		
NR/L3/TEL/30081		7
NR/L3/TEL/30082		
NR/L3/TEL/30088		
NR/L3/TEL/30090 NR/L3/TEL/30105		
NR/L3/TEL/30105		

NR/L3/TEL/30108		2
NR/L3/TEL/30123		
NR/L3/TEL/30133		
NR/L3/TEL/30162		3
NR/L3/TEL/30170		3
NR/L3/TEL/30175		2
NR/L3/TEL/30181		
NR/L3/TEL/31103		
NR/L3/TEL/31104		)
NR/L3/TEL/33000		)
NR/L3/TEL/33001		)
NR/L3/TEL/40047		
NR/L3/TRK/0027 .		Ł
NR/L3/TRK/0030 .		ŧ
NR/L3/TRK/1011 .		j
NR/L3/TRK/1012 .		5
NR/L3/TRK/1013 .		;
		j
NR/L3/TRK/1018 .		;
NR/L3/TRK/1101 .		5
NR/L3/TRK/02201		5
NR/L3/TRK/3001 .		5
NR/L3/TRK/3201 .		5
NR/L3/TRK/3202 .		;
NR/L3/TRK/3220 .		1
		·
NR/L3/TRK/3250 .		ľ
NR/L3/TRK/3260 .		/
NR/L3/TRK/3405 .		3
NR/L3/TRK/3406 .		3
NR/L3/TRK/3407 .		2
		Ś
NR/L3/TRK/3418 .		)
NR/L3/TRK/3510 .		)
NR/L3/TRK/6001 .		)
NR/L3/TRK/6002 .		)
NR/L3/TRK/7002 .		)
NR/L3/XNG/207		<i>,</i>
	)29	
NR/PRC/MPI/TK00		
NR/PS/ELP/00022		)
NR/PS/ELP/21072		)

NR/PS/ELP/27187																50
NR/PS/ELP/27188																
NR/PS/ELP/27189	·	• •	• •	• •	·	• •	•	• •	·	•	• •	•	·		•	50
NR/PS/ELP/27196																51
NR/PS/ELP/27219																51
NR/PS/ELP/27220																51
NR/PS/SIG/00018																.128
NR/PS/SIG/19802																
																.128
NR/PS/TEL/00014	·	• •	• •	• •	•	• •	•	• •	·	•	• •	•	·	• •	•	.160
NR/PS/TEL/00015			• •							•						.160
NR/PS/TEL/00025																.160
NR/PS/TEL/00026																.160
NR/PS/TEL/00027																.160
NR/PS/TEL/00028																
NR/PS/TEL/30107																
NR/PS/TEL/31102																
NR/SIN/092	•		• •	• •	•	• •	•	• •	•	•	• •	•	•		•	.171
NR/SIN/126																.157
NR/SIN/143																36
NR/SIN/150																.198
NR/SIN/157																
NR/SIN/158																
NR/SIN/160																
NR/SIN/161																
NR/SIN/162	-		• •							•					•	.157
NR/SIN/163																.199
NR/SIN/165																
NR/SIN/166																
NR/SIN/167																
NR/SIN/169																
NR/SIN/170																
NR/SIN/173										•						99
NR/SIN/180																99
NR/SIN/181																.157
NR/SIN/183																199
NR/SIN/184																
NR/SIN/184																
NR/SIN/185																
NR/SIN/186	·	• •	• •	•	•	• •	•	• •	•	•	• •	•	·	• •	•	70
NR/SIN/188																99
NR/SIN/189																70
NR/SIN/191																.199
NR/SIN/192																
NR/SIN/196																
NR/SIN/200																
NR/SP/CTM/011 .																
	·	• •	• •	•	·	• •	•	• •	•	•	• •	•	·	• •	•	40
NR/SP/CTM/017 .										•						40
NR/SPEC/1003																.128
NR/SP/ELP/21014																46
NR/SP/ELP/21024																
NR/SP/ELP/21026																
NR/SP/ELP/21028		• •	•		•	• •										
		• •	• •	• •	•	• •										46
NR/SP/ELP/21030																
NR/SP/ELP/21032																
NR/SP/ELP/21033	·		• •	•	•	• •	•			-		•				46
NR/SP/ELP/21041																46
NR/SP/ELP/21046																47
NR/SP/ELP/21051																47
NR/SP/ELP/21060																47
NR/SP/ELP/21066	-															47
NR/SP/ELP/21073																47
NR/SP/ELP/21081																47
NR/SP/ELP/21082																47
NR/SP/ELP/21104																47
NR/SP/ELP/21106																47
NR/SP/ELP/21107																47
NR/SP/ELP/21112																. 47
NR/SP/ELP/21130																47
NR/SP/ELP/27021																48
NR/SP/ELP/27030																48
NR/SP/ELP/27044																48
NR/SP/ELP/27169			• •		•					•						48
NR/SP/ELP/27175																48
NR/SP/ELP/27183																48
NR/SP/ELP/27192																48
NR/SP/ELP/27193																48
NR/SP/ELP/27195																48
NR/SP/ELP/27202																48
																48
																48
NR/SP/ELP/27210																49
NR/SP/ELP/27217																49
	•									•						
NR/SP/ELP/27224																
NR/SP/ELP/27224 NR/SP/FLP/27242																49
NR/SP/ELP/27224 NR/SP/ELP/27242																49

NR/SP/ELP/27243	
NR/SP/ELP/40042 NR/SP/ERG/00005	
NR/SP/OHS/00114	
NR/SP/OHS/00122	
NR/SP/SIG/02024 NR/SP/SIG/10040	
NR/SP/SIG/19253	
NR/SP/SIG/50003 NR/SP/SIG/50004	
NR/SP/TEL/30032 NR/SP/TEL/30035	
NR/SP/TRK/0133	
NR/SP/TRK/8011 . NR/SP/TRK/9003	
NR/WI/ELP/27127 NR/WI/ELP/27171	
NR/WI/ELP/27171 NR/WI/ELP/27173	
NR/WI/ELP/27231	
RT/CE/C/015	
RT/CE/P/018 RT/CE/P/027	
RT/CE/S/009	
RT/CE/S/010	
RT/CE/S/013 RT/CE/S/014	
RT/CE/S/014	
RT/CE/S/019	
RT/E/C/11724	
RT/E/C/19010	
KT/E/G/19010	

RT/E/C/19016	
RT/E/C/19019	
RT/E/C/19023	
RT/E/C/19024	
RT/E/C/19025	
RT/E/C/19026	
RT/E/C/19030	
RT/E/C/19032	
RT/E/C/19036	
RT/E/C/19039	
RT/E/C/19040	
RT/E/C/19041	
RT/E/C/19044	
RT/E/C/19045	
RT/E/C/19046	
RT/E/C/19048	
RT/E/C/19050	
RT/E/C/19051	
RT/E/C/19052	
RT/E/C/19254	
RT/E/C/19257	
RT/E/C/19258	
RT/E/C/19259	
RT/E/C/19262	
RT/E/C/19265	
RT/E/C/19269	
RT/E/C/45002	
RT/E/C/50005	
RT/E/C/50007	
RT/E/C/50008	
RT/E/C/50009	
RT/E/C/50018	
RT/E/G/00007	
RT/E/G/00013	

RT/E/G/00028157
RT/E/G/27225
RT/ENGP/06
RT/E/P/10024
RT/E/P/10025
RT/E/P/24000
RT/E/P/24010
RT/E/P/27180
RT/E/PS/00002128
RT/E/PS/00005128
RT/E/PS/00009128
RT/E/PS/00011128
RT/E/PS/00012128
RT/E/PS/00016 111
RT/E/PS/00032128
RT/E/PS/00801128
RT/E/PS/11755128
RT/E/PS/11756128
RT/E/PS/11757128
RT/E/PS/11760129
RT/E/PS/11762129
RT/E/PS/11763129
RT/E/PS/11764129
RT/E/PS/11765129
RT/E/S/02026126
RT/E/S/10015129
RT/E/S/10029126
RT/E/S/10031129
RT/E/S/10041129
RT/E/S/10059129
RT/E/S/10060126
RT/E/S/10062126
RT/E/S/10065129
RT/E/S/10067126

RT/E/S/1007312	6
RT/E/S/1008112	6
RT/E/S/1008312	6
RT/E/S/1011012	6
RT/E/S/1012712	6
RT/E/S/1013112	6
RT/E/S/1013312	7
RT/E/S/1013412	
RT/E/S/1013712	
RT/E/S/1013812	
RT/E/S/1017812	•••
RT/E/S/11189	
RT/E/S/1175212	
RT/E/S/17004	
RT/E/S/1700512	
RT/E/S/17503	
RT/E/S/17504	
RT/E/S/2113612	
RT/E/S/240177	
RT/E/S/272234	
RT/E/S/4001711 RT/E/WI/001126	
	-
RT/E/WI/0011317 RT/E/WI/271306	
RT/E/WI/271306 RT/LS/CAT0042	
RT/LS/G/00002	
RT/LS/P/034	
RT/LS/P/200	-
RT/LS/P/250	
RT/SRS/2001	-
STDCHAL-APP-A	
STDCHAL-GUIDE-A.	~
	-

25kV Overhead Line Equipment Insulators	
3 Phase High Voltage Outage Management	79
33C1 Check Rails	174
400V 3-phase AC Shore Supply Equipment for use in non Electrified Areas	50
50 Cycle Single Phase AC Electrification Overhead Line Equipment	48
750V DC Track Voltage Relays	
A Guide to Track Geometry Trend Analysis as a Precursor to Speed Restrictions	
A Guide to Track Geometry Trend Analysis as a Precursor to Speed Restrictions	
A.C. Electric Traction Energy Subsystems - System Design Principles	
AC Phase-sensitive Track Circuits	
Acceptance of High Mast Winching Mechanisms and Associated Equipment	
Access Through Land Belonging to an Outside Party	
Acquisition of Railbound Vehicles and On Track Plant	
Adjustable Tie Bar for Rail Clamp Point Lock	
Advanced Apprenticeship Scheme and Foundation Degree (Part-time) Programme Administration	44
Advanced SSI Go/No-Go Tester Specification	
Allocation of Designations for Switching Stations, Auxiliary Supply Points, Electrical Sections, Overhead Line Switches, Circuit Breakers and the Like,	
for AC Electrified Lines	48
Alterations to Authorised Line Speeds	
Alterations to Signalling Power Systems	
Ancillary Equipment Enclosures for 25kV Structure Mounted Outdoor Switchgear	
Application of a BR Standard Short Circuiting Bar in an Emergency	
Application of Short Circuits for Conductor Rail Isolations	
Arrangements for Isolation of the Conductor Rail for Pre-planned Possessions of the Line	
Arrangements for the Exchange of Asset Data and the Continuing Maintenance of Assets Undergoing Change	77
Asbestos Management	30
Assembly of BR Mk111 4-and 6-hole insulated Joints	
Assessing and Assuring the Impact of Operational Risks Relating to Changes to the Train Plan	105
Assessing the Risk of Stress in the Workplace	122
Assessment of Footbridges	
Assessment of Operational Property Structures	
Assessment of Strength of Rails with Localised Head Loss in Tunnels	
Assessment of Tunnels	
Asset Condition Assessments for Telecoms Renewals & Enhancement Planning	168
Asset Data Governance Framework Manual	
Asset Data Management for Ellipse and GEOGIS	
Asset Data Policy	
Asset Management of Station Information and Surveillance Systems (SISS)	
Asset Protection and Optimisation Management of Outside Party Works	
Asset Protection and Optimisation Management of Third Party Works on Network Rail Infrastructure	
Assurance of Project, Programme and Portfolio Delivery	
Assurance, Performance & Monitoring of Railbound Vehicles and On Track Plant	
Aster and Aster21 Track Circuit Manual	
ATG (Absolute Track Geometry) Maintenance Process Using 'ATG Geometry Methods'	187
ATG (Absolute Track Geometry) Maintenance Process Using 'ATG Lite Method'	187
Audit Protocol Preparation Within Maintenance Organisation	80
Axle Counter System - Operational and safety principles	
Axle Counter System – Operational and safety principles Axle Counter System Design Principles & Generic Application Rules	
Axle Counter System – Operational and safety principles Axle Counter System Design Principles & Generic Application Rules	
Axle Counter System – Operational and safety principles Axle Counter System Design Principles & Generic Application Rules Axle Counter System Handbook Barrier Boom Light Units for Level Crossings	142 149 126
Axle Counter System – Operational and safety principles Axle Counter System Design Principles & Generic Application Rules Axle Counter System Handbook Barrier Boom Light Units for Level Crossings	142 149 126
Axle Counter System – Operational and safety principles Axle Counter System Design Principles & Generic Application Rules Axle Counter System Handbook Barrier Boom Light Units for Level Crossings Bedford - Bletchley: Control and use of VHLC Local Panels	
Axle Counter System – Operational and safety principles Axle Counter System Design Principles & Generic Application Rules Axle Counter System Handbook Barrier Boom Light Units for Level Crossings Bedford - Bletchley: Control and use of VHLC Local Panels Biodiversity	
Axle Counter System – Operational and safety principles Axle Counter System Design Principles & Generic Application Rules Axle Counter System Handbook Barrier Boom Light Units for Level Crossings Bedford - Bletchley: Control and use of VHLC Local Panels Biodiversity Bolted Running Rail Connections for Traction Bonding on AC and DC Electrified Lines	
Axle Counter System – Operational and safety principles Axle Counter System Design Principles & Generic Application Rules Axle Counter System Handbook Barrier Boom Light Units for Level Crossings Bedford - Bletchley: Control and use of VHLC Local Panels Biodiversity Bolted Running Rail Connections for Traction Bonding on AC and DC Electrified Lines Booster Transformer Outages	
Axle Counter System – Operational and safety principles Axle Counter System Design Principles & Generic Application Rules Axle Counter System Handbook Barrier Boom Light Units for Level Crossings Bedford - Bletchley: Control and use of VHLC Local Panels Biodiversity Bolted Running Rail Connections for Traction Bonding on AC and DC Electrified Lines Booster Transformer Outages Booster Transformer Outages: Managing the Consequences for Telecommunication Systems	
Axle Counter System – Operational and safety principles	
Axle Counter System – Operational and safety principles	
Axle Counter System – Operational and safety principles	
Axle Counter System – Operational and safety principles	
Axle Counter System – Operational and safety principles	
Axle Counter System – Operational and safety principles	
Axle Counter System – Operational and safety principles	
Axle Counter System – Operational and safety principles	
Axle Counter System – Operational and safety principles	
Axle Counter System – Operational and safety principles	
Axle Counter System – Operational and safety principles Axle Counter System Design Principles & Generic Application Rules Axle Counter System Handbook Barrier Boom Light Units for Level Crossings. Bedford - Bletchley: Control and use of VHLC Local Panels. Biodiversity. Bolted Running Rail Connections for Traction Bonding on AC and DC Electrified Lines Booster Transformer Outages: Booster Transformer Outages: Managing the Consequences for Telecommunication Systems. Buildings and Architecture: Instructing Reactive, Minor Emerging Works and Business Plan Interventions Buildings, Stations & Depots Engineering Policy. Buried Cable Route and Cable Route Through Station Platform Buried Services Data Feedback. Buisness Process for Selection of Point Operating Equipment. Business Process for Selection System Second Platform Calculation and Analysis of Overhead Contact System Geometry. Calculation of Protection Settings for 3-phase H.V. Distribution Systems.	
Axle Counter System – Operational and safety principles Axle Counter System Design Principles & Generic Application Rules Axle Counter System Handbook Barrier Boom Light Units for Level Crossings. Bedford - Bletchley: Control and use of VHLC Local Panels. Biodiversity Bolted Running Rail Connections for Traction Bonding on AC and DC Electrified Lines Booster Transformer Outages. Booster Transformer Outages Managing the Consequences for Telecommunication Systems. Buildings and Architecture: Instructing Reactive, Minor Emerging Works and Business Plan Interventions Buildings, Stations & Depots Engineering Policy. Buried Cable Route and Cable Route Through Station Platform Buried Services Data Feedback. Buried Services Data Feedback. Buries S Process for Selection of Point Operating Equipment. Business Process for Special Inspection Notices. CAD Cell Library. Calculation and Analysis of Overhead Contact System Geometry Calculation of Protection Settings for 3-phase H.V. Distribution Systems. Calculation of Protection Settings for DC Track Feeders	
Axle Counter System – Operational and safety principles	
Axle Counter System – Operational and safety principles . Axle Counter System Design Principles & Generic Application Rules . Axle Counter System Handbook . Barrier Boom Light Units for Level Crossings. Bedford - Bletchley: Control and use of VHLC Local Panels. Biodiversity	
Axle Counter System – Operational and safety principles Axle Counter System Design Principles & Generic Application Rules Axle Counter System Handbook Barrier Boom Light Units for Level Crossings	
Axle Counter System – Operational and safety principles . Axle Counter System Design Principles & Generic Application Rules . Axle Counter System Handbook . Barrier Boom Light Units for Level Crossings. Bedford - Bletchley: Control and use of VHLC Local Panels. Biodiversity	
Axle Counter System – Operational and safety principles Axle Counter System Design Principles & Generic Application Rules Axle Counter System Handbook Barrier Boom Light Units for Level Crossings	
Axle Counter System – Operational and safety principles	
Axle Counter System – Operational and safety principles . Axle Counter System Design Principles & Generic Application Rules . Axle Counter System Handbook . Barrier Boom Light Units for Level Crossings. Bedford - Bletchley: Control and use of VHLC Local Panels. Biodiversity . Bolted Running Rail Connections for Traction Bonding on AC and DC Electrified Lines	
Axle Counter System – Operational and safety principles	
Axle Counter System – Operational and safety principles	
Axle Counter System — Operational and safety principles         Axle Counter System Handbook         Barrier Boom Light Units for Level Crossings.         Bedford - Bletchley: Control and use of VHLC Local Panels.         Biodiversity.         Bolted Running Rail Connections for Traction Bonding on AC and DC Electrified Lines         Booster Transformer Outages.         Booster Transformer Outages.         Buildings and Architecture: Instructing Reactive, Minor Emerging Works and Business Plan Interventions         Buildings, Stations & Depots Engineering Policy         Buried Cable Route and Cable Route Through Station Platform         Business Process for Special Inspection Notices.         CAD Cell Library.         Calculation and Analysis of Overhead Contact System Geometry.         Calculation of Protection Settings for 3-phase H. V. Distribution Systems.         Calculation of Protection Settings for 3-phase H. V. Distribution Systems.         Calculation of Protection Settings for 2-phase H. V. Distribution Systems.         Calculation of Protection Settings for Crack Feeders.         Calibration Work Instruction Manual.         Cast Crasing Inspection and Replacement - NR56 JEZ 1:13 Design.         Catalogue of Network Rail Standards         Catagoristion Rail Replacement - NR56 JEZ 1:13 Design.         Catalopration Manual.         Cast Crossing Inspection and Replacement - NR56 JEZ 1:	
Axle Counter System – Operational and safety principles         Axle Counter System Bandbook         Barrier Boom Light Units for Level Crossings.         Bedford - Bletchley: Control and use of VHLC Local Panels.         Biodiversity         Bootser Transformer Outages.         Booster Transformer Outages.         Booster Transformer Outages.         Buildings and Architecture: Instructing Reactive, Minor Emerging Works and Business Plan Interventions         Buildings, Stations & Depots Engineering Policy         Buried Cable Route and Cable Route Through Station Platform.         Buried Services Data Feedback.         Buried Services Data Feedback         Business Process for Selection of Point Operating Equipment.         Business Process for Selection Notices.         CAD Cell Library.         Calculation of Protection Settings for 3-phase H.V. Distribution Systems.         Calibration Work Instruction Manual.         Cast Chairs, Baseplates and Blocks.         Cast Chairs, Baseplates and Blocks.         Cast Chairs, Baseplates and Blocks.         Cast Crossing Inspection And Replacement - NR56 JEZ 1:13 Design.         Catagorisation of Track.         Characteristics of Railway Electrification Traction Power Supplies.         Clamp Lock Handbook.         Ceastal and Estuarine Asset Management Plans.         Commu	
Axle Counter System – Operational and safety principles         Axle Counter System Design Principles & Generic Application Rules         Axle Counter System Handbook         Barrier Boom Light Units for Level Crossings.         Bedford - Bletchley: Control and use of VHLC Local Panels.         Biodiversity         Bolted Running Rail Connections for Traction Bonding on AC and DC Electrified Lines         Booster Transformer Outages.         Booster Transformer Outages.         Buildings and Architecture: Instructing Reactive, Minor Emerging Works and Business Plan Interventions         Buildings, Stations & Depots Engineering Policy         Buried Services Data Feedback         Buried Services Data Provision         Business Process for Special Inspection Notices         CAD Cell Library         Calculation and Analysis of Overhead Contact System Geometry.         Calculation and Analysis of Overhead Contact System Geometry.         Calculation and Analysis of Overhead Contact System Geometry.         Calculation of Protection Settings for 3-phase H.V. Distribution Systems.         Calculation of Protection Settings for 3-phase H.V. Distribution Systems.         Calculation of Protection Settings for Carke Feeders.         Calculation of Protection Settings for Carke Feeders.         Calculation of Protection Retring Equipment - NR56 JEZ 1:13 Design.         Catactorising Inspection and Replac	
Axle Counter System Design Principles &         Axle Counter System Design Principles & Generic Application Rules         Axle Counter System Handbook         Barrier Boom Light Units for Level Crossings         Bedford - Bletchley: Control and use of VHLC Local Panels.         Biodiversity         Bolted Running Rail Connections for Traction Bonding on AC and DC Electrified Lines         Booster Transformer Outages:         Bootser Transformer Outages:         Bootser Transformer Outages:         Buildings and Architecture:         Buildings, Stations & Depots Engineering Policy         Buried Cable Route and Cable Route Through Station Platform         Buried Services Data Provision         Business Continuity Management.         Business Process for Selection of Point Operating Equipment.         Business Process for Selection of Point Operating Equipment.         Business Process for Selection Notices.         CAD Cell Library.         Calculation of Protection Settings for DC Track Feeders.         Calibration Work Instruction Manual.         Cast Chairs, Baseplates and Blocks         Cast Chairs, Baseplates and Blocks         Cast Chairs, Baseplates and Blocks         Cast Crossing Inspection Traction Power Supplies.         Calabutation of Network Rait Standards         Castalogue of Network Rait Standards	
Axle Counter System Design Principles       Axle Counter System Design Principles & Generic Application Rules         Axle Counter System Handbook       Barrier Boom Light Units for Level Crossings.         Bedford - Bitchley: Control and use of VHLC Local Panels.       Biodiversity.         Bolded Running Rail Connections for Traction Bonding on AC and DC Electrified Lines.       Booster Transformer Outages.         Booster Transformer Outages.       Booster Transformer Outages.         Booster Transformer Outages.       Boilding and Architecture: Instructing Reactive, Minor Emerging Works and Business Plan Interventions.         Buildings and Architecture: Instructing Reactive, Minor Emerging Works and Business Plan Interventions.       Buildings, Stations & Depots Engineering Policy.         Buried Services Data Feedback.       Buried Services Data Feedback.       Buried Services Data Provision         Business Process for Special Inspection Notices.       CAD Cell Library.       Calculation of Portection Settings for 3-phase H.V. Distribution Systems.         Calculation of Protection Settings for DC Track Feeders.       Calculation of Protection Settings for DC Track Feeders.         Calculation of Protection Settings for DC Track Feeders.       Calculation of Track.         Catagorising Inspection and Replacement - NR56 JEZ 1:13 Design.       Catagorisin of Track.         Catagorising Inspection and Replacement - NR56 JEZ 1:13 Design.       Catagorisin of Track.         Charins, Baseplates and Blocks.	
Axie Counter System – Operational and safety principles         Axie Counter System Design Principles & Generic Application Rules         Axie Counter System Handbook         Barrier Boom Light Units for Level Crossings.         Bedford - Bletchley: Control and use of VHLC Local Panels.         Biodiversity.         Bootser Transformer Outages.         Bootser State Seate Seate Seate Seate Seate Seate Provision         Business Continutly Management.         Business Continutly Management.         Business Process for Selection of Point Operating Equipment.         Business Process for Special Inspection Notices.         CAD	
Axie Counter System — Operational and safety principles         Axie Counter System Handbook         Barrier Boom Light Units for Level Crossings.         Bedford - Bletchley: Control and use of VHLC Local Panels.         Biodiversity         Bolted Running Rail Connections for Traction Bonding on AC and DC Electrified Lines.         Bootser Transformer Outages.         Buildings and Architecture: Instructing Reactive, Minor Emerging Works and Business Plan Interventions.         Buildings, Stations & Depots Engineering Policy         Buried Services Data Feedback         Buried Services Data Feedback         Buried Services Data Feedback         Business Process for Selection of Point Operating Equipment.         Business Process for Selection Notices.         CAD Cell Library.         Calculation and Analysis of Overhead Contact System Geometry.         Calculation of Protection Settings for DC Track Feeders.         Calibration Work Instruction Manual.         Casi Crossing Inspection and Replacement - NR56 JEZ 1:13 Design.         Catalogius of Track.         Characteristics of Railway Electrification Traction Power Supplies.         Clarance from Fixed Radio Frequency Transmitters. </td <td></td>	
Akie Counter System – Operational and safety principles Akie Counter System Handbook	
Akie Counter System – Operational and safety principles         Akie Counter System Handbook.         Barrier Boom Light Units for Level Crossings.         Bedford - Bletchley: Control and use of VHLC Local Panels.         Biodiversity.         Bootter Transformer Outages:         Bootter Transformer Outages:         Bootter Transformer Outages:         Buildings and Architecture:         Buildings, Stations & Depots Engineering Policy.         Buildings, Stations & Depots Engineering Policy.         Buildings, Stations & Depots Engineering Policy.         Buried Services Data Feedback.         Buried Services Data Feedback.         Business Process for Selection of Point Operating Equipment.         Business Process for Selection of Notices.         CAD Cell Library.         Calculation and Analysis of Overhead Contact System Geometry.         Calculation of Protection Settings for 3-phase H.V. Distribution Systems.         Calculation of Protection Settings for C Track Feeders.         Calculation of Replacement - NR56 JEZ 1:13 Design         Catagorisan in Fracter Readors.         Catagorisan of Track.         Characteristics of Rallway Electrification Traction Power Supplies.         Calargotion of Track Feeders.         Calculation on Track.         Calculation of Replacement - NR56 JEZ 1:13 Design	
Akie Counter System – Operational and safety principles Akie Counter System Handbook	

Competence and Training in Managing Site Safety	40
Competence and Training In OLE Construction Engineering	
Competence and Training in Overhead Line Engineering	41
Competence and Training in Planning	
Competence and Training in Portable Transportable and Mobile Plant Operation	
Competence and Training in Safe System of Work Planner	
Competence and Training in Signal Engineering	42
	40
Competence and Training in the Loading and Load Examination of Infrastructure Wagons (Including Special Vehicles)	41
Competence and Training in Track Engineering	
Competence and Training in Track Safety	
Competence and Training in Track Welding, Weld Inspection and Ancillary Processes	42
Competence and Training in Traction Power Distribution	41
Competence in Telecommunications Engineering	
Competence Management	
Competence Management	
Competence Management and Occupational Health Provider Requirements for Medical Assessments	
Compliance Design Manual	
Compliance with Fixed Telecoms Network Design Criteria	163
Component Kits for BR MkIII 4- and 6-Hole Glued Insulated Joints	
Concrete for Overhead Line Equipment Structures	48
Conductor Rail Equipment Working Instructions	67
Conductor Rail Heating Standard	54
Configuration Management and Change to Protection and Control Systems	
Confined Spaces – Working and Entry Procedure	
Consolidated Assurance of Project, Programme and Portfolio Delivery	
Construction Assurance for Overhead Contact Systems	
Content and Preparation of Control Room Instructions	
Contingency Management for Capital Delivery Projects, Programmes, and Portfolios	
Continuous Welded Rail (CWR) Track	
Control and Documentation of Maintenance Boundaries	
Control and Documentation of Maintenance Boundaries (Track)	
Control and Testing with Rolling Stock Using Special Operating Instructions	110
Control of On-track Machines	107
Control of Rail Vehicle Testing.	
Control of the Issue of S & T Keys from Unipart Rail	
Control of Wheel Impact Forces	
Control Room Design Specification, Process and Guidance	
Controlled Climate Trackside Housing for Telecommunications Equipment	161
Controlled Emission Toilet Servicing Installation	113
Controlled Publications - Document Control Handbook	76
Controlled Publications - Issue and Receipt	
Controlled Publications - Process and Accountabilities.	76
Controls Manual	
Core Maintenance for Traversers	
Core Maintenance for Wheel/Bogie Drops	
Core Maintenance Specification for Overhead Trolley Jumper Systems	
Core Maintenance Specification for Powered Scrubber/ Sweeper	111
Corporate Archive Policy	75
Corporate Records Retention Schedule	76
Corrective Maintenance (Faulting) of Operational Telecoms Assets	
Corrective Maintenance of Signalling Assets	
COVID-19 Contingency Plan: Safe Working Practices	
COVID-19 Network Rail: Good Practice Guide for Working at Operational Locations (Signal Boxes, Electrical Control Rooms, Controls) during COVID 19	
Covtec Supplementary Audible Warning Device (SAWD)	
Creation and Application of Initial ESR Design	
Critical Asset – Repeat Failure Escalation Process	81
Critical Rail Temperature (CRT) Management Plan	91
Critical Rail Temperature Management for Projects	190
Cross Track Cable Management	137
Customer requirements for the Provision of Train Running Information on Stations	
DC Conductor Rail Electrified Lines Working Instructions	
DC Electrified Track, Electrical Protection Arrangements for Work on or Near Conductor Rails	
DC Electrical Track, Electrical Protection Arrangements for Work on or Near Conductor Rails	
DC Track Circuits	
De-icing of Operational Property Assets.	
Delivering High Quality S&C Renewals	
Delivering Works Within Possessions	
Demarcation of Maintenance Boundaries	
Depot Protection Systems	113
Design and Construction of Track	177
Design and Installation of Carriage Washing Machines	
Design and Installation of Composite Aluminium/stainless Steel Conductor Rail and Associated Equipment on DC Electrified Lines	
Design and Installation of Cranes.	
Design and Installation of Electric Track Equipment for DC Electrified Lines	
Design and Installation of Fuelling, Lubrication Oil and Coolant Storage and Delivery Systems	
Design and Installation of Negative Bonding and Associated Equipment on DC Electrified Lines	
Design and Installation of Regative Bonding and Associated Equipment on High Current DC Electrified Lines	
Design and Installation of Overhead Line Foundations	
Design and Installation of Station Cabling	165
Design and Installation of Steel Conductor Rail and Associated Equipment for DC Electrified Lines	69
Design and Installation of Traversers	
Design and Installation of Turntables	
Design and Installation of Underfloor Wheel Lathes	
Design and Installation Requirements for Driver Only Operation (Passenger) Systems	
Design and Installation Requirements for Public Announcement, Voice Alarm and Long Line Public Announcement Systems	
Design of Bridges	

Design of Emergency and Temporary Speed Restrictions	
Design of OLE Structures to Eurocodes	
Design of Overhead Line Structures	27
Design of Tunnels	30
Design Specification S&C System:- NR60/HPSS and NR60/Hydrive Configurations	400
Design, Installation and Maintenance of Modular Bearer Joints	188
Design, Installation and Testing of Earthing in Signalling Power Systems	144
Developing Extreme Weather Plans	
Digital Preservation Policy	
Digital Railway Ready Signalling	
Digital Subscriber Line Transmission Equipment	
Disposal of Records	76
Disposal of Redundant Assets	101
Dissemination of Urgent Operating Advice	
Distribution Work Instructions	
Do Maintenance Task	79
Document and Records Management	75
Document Creation and Approval	
Document Index for In-sourcing of Thales.	
Document Index for Transfer of Stoke Telecoms Engineering Centre Staff from the FTN/GSM-R Project	
Document Management Manual	
Dorman Phantom Aspect Mitigation	157
Drainage Systems Manual	26
Driving Cab Passes	
Drugs and Alcohol Policy	
E&P Records Management Process	
Earthing and Bonding at North Pole International Depot	
Earthing and Bonding on A.C. Electrified Railways	
Earthing Systems for DC Traction Substations, Track Paralleling Huts and Similar Equipment Locations	
Electric Point Heating	
Electric Track Equipment Layout Design for DC Electrified Lines	
Electrical Safety Measures for Working on the Operational Railway with Overhead Electrification (Trial Areas Only)	59
Electrical Safety Principles for New Electrification	53
Electromagnetic Compatibility (EMC) Assurance Process	150
Electronic Signatures	
Electronic Visual Customer Information Systems	
Electroslag Welded Vees for Part-welded Crossings	174
Ellipse for Network Rail Work Management	
Ellipse Management Handbook	80
EMC Strategy for Network Rail	
EMC Strategy for Network Rail	
Emergency Disconnection of Grid Supply Feeders for DC Electrification	49
Emergency Response Manual	
Energisation of Commercial and Operational Radio Antenna Systems	
Engineering and Architectural Assurance of Building and Civil Engineering Works	
Easternation Assessments Assessments for Oceanizations Easternation Ochanics and Oceanizations	
Engineering Assurance Arrangements for Communications Engineering Schemes and Services	
Engineering Assurance Arrangements for the Design and Construction of Track	177
	177 103
Engineering Assurance Arrangements for the Design and Construction of Track Engineering Assurance for T&RS, OTM and OTP Projects	103
Engineering Assurance Arrangements for the Design and Construction of Track Engineering Assurance for T&RS, OTM and OTP Projects Engineering Assurance of Standard Designs and Details for Building and Civil Engineering Works	103 33
Engineering Assurance Arrangements for the Design and Construction of Track Engineering Assurance for T&RS, OTM and OTP Projects Engineering Assurance of Standard Designs and Details for Building and Civil Engineering Works Engineering Assurance Reguirements for Design and Implementation of Electrical Power	103 33 56
Engineering Assurance Arrangements for the Design and Construction of Track Engineering Assurance for T&RS, OTM and OTP Projects Engineering Assurance of Standard Designs and Details for Building and Civil Engineering Works Engineering Assurance Requirements for Design and Implementation of Electrical Power Engineering Assurance Requirements for Ergonomics Within Design and Development Projects	103 33 56 73
Engineering Assurance Arrangements for the Design and Construction of Track Engineering Assurance for T&RS, OTM and OTP Projects Engineering Assurance of Standard Designs and Details for Building and Civil Engineering Works Engineering Assurance Requirements for Design and Implementation of Electrical Power Engineering Assurance Requirements for Ergonomics Within Design and Development Projects. Engineering Deliverable Requirements for Electrical Power Asset Design	
Engineering Assurance Arrangements for the Design and Construction of Track Engineering Assurance for T&RS, OTM and OTP Projects Engineering Assurance of Standard Designs and Details for Building and Civil Engineering Works Engineering Assurance Requirements for Design and Implementation of Electrical Power Engineering Assurance Requirements for Ergonomics Within Design and Development Projects	
Engineering Assurance Arrangements for the Design and Construction of Track Engineering Assurance for T&RS, OTM and OTP Projects Engineering Assurance of Standard Designs and Details for Building and Civil Engineering Works Engineering Assurance Requirements for Design and Implementation of Electrical Power Engineering Assurance Requirements for Ergonomics Within Design and Development Projects. Engineering Deliverable Requirements for Electrical Power Asset Design. Engineering Management for Projects	
Engineering Assurance Arrangements for the Design and Construction of Track Engineering Assurance for T&RS, OTM and OTP Projects Engineering Assurance of Standard Designs and Details for Building and Civil Engineering Works. Engineering Assurance Requirements for Design and Implementation of Electrical Power Engineering Assurance Requirements for Ergonomics Within Design and Development Projects. Engineering Deliverable Requirements for Electrical Power Asset Design Engineering Management for Projects Engineering Verification	
Engineering Assurance Arrangements for the Design and Construction of Track Engineering Assurance for T&RS, OTM and OTP Projects Engineering Assurance of Standard Designs and Details for Building and Civil Engineering Works. Engineering Assurance Requirements for Design and Implementation of Electrical Power Engineering Assurance Requirements for Ergonomics Within Design and Development Projects. Engineering Deliverable Requirements for Electrical Power Asset Design Engineering Management for Projects. Engineering Verification Engineering Verification	
Engineering Assurance Arrangements for the Design and Construction of Track Engineering Assurance for T&RS, OTM and OTP Projects Engineering Assurance of Standard Designs and Details for Building and Civil Engineering Works. Engineering Assurance Requirements for Design and Implementation of Electrical Power Engineering Assurance Requirements for Ergonomics Within Design and Development Projects. Engineering Deliverable Requirements for Electrical Power Asset Design Engineering Management for Projects Engineering Verification Enterprise Risk Management Entry into Operational Service.	
Engineering Assurance Arrangements for the Design and Construction of Track Engineering Assurance for T&RS, OTM and OTP Projects Engineering Assurance of Standard Designs and Details for Building and Civil Engineering Works Engineering Assurance Requirements for Design and Implementation of Electrical Power Engineering Assurance Requirements for Ergonomics Within Design and Development Projects. Engineering Deliverable Requirements for Electrical Power Asset Design Engineering Verification Entry into Operational Service. Environment and Social Management System Requirements	
Engineering Assurance Arrangements for the Design and Construction of Track Engineering Assurance for T&RS, OTM and OTP Projects Engineering Assurance of Standard Designs and Details for Building and Civil Engineering Works. Engineering Assurance Requirements for Design and Implementation of Electrical Power Engineering Assurance Requirements for Ergonomics Within Design and Development Projects. Engineering Deliverable Requirements for Electrical Power Asset Design Engineering Management for Projects Engineering Verification Enterprise Risk Management Entry into Operational Service.	
Engineering Assurance Arrangements for the Design and Construction of Track Engineering Assurance for T&RS, OTM and OTP Projects Engineering Assurance of Standard Designs and Details for Building and Civil Engineering Works Engineering Assurance Requirements for Design and Implementation of Electrical Power Engineering Assurance Requirements for Ergonomics Within Design and Development Projects. Engineering Deliverable Requirements for Electrical Power Asset Design Engineering Verification Enterprise Risk Management Entry into Operational Service. Environment and Social Management System Requirements Environment and Social Minimum Requirements for Projects – Design and Construction	103 
Engineering Assurance Arrangements for the Design and Construction of Track Engineering Assurance for T&RS, OTM and OTP Projects Engineering Assurance of Standard Designs and Details for Building and Civil Engineering Works Engineering Assurance Requirements for Design and Implementation of Electrical Power Engineering Assurance Requirements for Ergonomics Within Design and Development Projects. Engineering Deliverable Requirements for Electrical Power Asset Design. Engineering Management for Projects Engineering Verification Enterprise Risk Management Entry into Operational Service Environment and Social Management System Requirements for Projects – Design and Construction Environment and Social Management Projects – Design and Construction	
Engineering Assurance Arrangements for the Design and Construction of Track Engineering Assurance for T&RS, OTM and OTP Projects Engineering Assurance of Standard Designs and Details for Building and Civil Engineering Works. Engineering Assurance Requirements for Design and Implementation of Electrical Power Engineering Assurance Requirements for Ergonomics Within Design and Development Projects. Engineering Management for Projects Engineering Management for Projects Engineering Verification Enterprise Risk Management . Entry into Operational Service. Environment and Social Management Sor Projects – Design and Construction Environment and Social Performance Policy Environment Management Standard	
Engineering Assurance Arrangements for the Design and Construction of Track Engineering Assurance for T&RS, OTM and OTP Projects Engineering Assurance of Standard Designs and Details for Building and Civil Engineering Works. Engineering Assurance Requirements for Design and Implementation of Electrical Power Engineering Assurance Requirements for Ergonomics Within Design and Development Projects. Engineering Deliverable Requirements for Electrical Power Asset Design Engineering Management for Projects Engineering Verification Enterprise Risk Management Entry into Operational Service Environment and Social Management System Requirements Environment and Social Performance Policy Environment and Social Performance Policy Environment Management Standard Environment Management System for Infrastructure Maintenance	103 33 56 73 67 159 90 91 71 71 71 71 71 71
Engineering Assurance Arrangements for the Design and Construction of Track Engineering Assurance for T&RS, OTM and OTP Projects Engineering Assurance of Standard Designs and Details for Building and Civil Engineering Works Engineering Assurance Requirements for Design and Implementation of Electrical Power Engineering Assurance Requirements for Ergonomics Within Design and Development Projects. Engineering Deliverable Requirements for Electrical Power Asset Design Engineering Verification Entry into Operational Service. Environment and Social Management System Requirements for Projects – Design and Construction Environment and Social Performance Policy Environment Management System for Infrastructure Maintenance Environment Management System for Infrastructure Maintenance Equipment Specification for the Filament Lamp (Type SL35) for use in the Long Range Colour Light Signal	103 33 56 67 159 90 91 71 71 71 71 71 71 71 71
Engineering Assurance Arrangements for the Design and Construction of Track Engineering Assurance for T&RS, OTM and OTP Projects Engineering Assurance of Standard Designs and Details for Building and Civil Engineering Works Engineering Assurance Requirements for Design and Implementation of Electrical Power Engineering Assurance Requirements for Ergonomics Within Design and Development Projects. Engineering Deliverable Requirements for Electrical Power Asset Design Engineering Verification Enterprise Risk Management for Projects Environment and Social Management System Requirements for Projects – Design and Construction Environment and Social Minimum Requirements for Projects – Design and Construction Environment and Social Performance Policy Environment Management System for Infrastructure Maintenance Environment Management System for Infrastructure Maintenance Equipment Specification for the Filament Lamp (Type SL35) for use in the Long Range Colour Light Signal	103 33 56 73 67 159 159 90 91 71 71 71 71 71 71 71 71 71 71 71 71
Engineering Assurance Arrangements for the Design and Construction of Track Engineering Assurance for T&RS, OTM and OTP Projects Engineering Assurance of Standard Designs and Details for Building and Civil Engineering Works Engineering Assurance Requirements for Design and Implementation of Electrical Power Engineering Assurance Requirements for Ergonomics Within Design and Development Projects. Engineering Deliverable Requirements for Electrical Power Asset Design Engineering Verification Enterprise Risk Management for Projects Environment and Social Management System Requirements for Projects – Design and Construction Environment and Social Minimum Requirements for Projects – Design and Construction Environment and Social Performance Policy Environment Management System for Infrastructure Maintenance Environment Management System for Infrastructure Maintenance Equipment Specification for the Filament Lamp (Type SL35) for use in the Long Range Colour Light Signal	103 33 56 73 67 159 159 90 91 71 71 71 71 71 71 71 71 71 71 71 71
Engineering Assurance Arrangements for the Design and Construction of Track Engineering Assurance for T&RS, OTM and OTP Projects Engineering Assurance of Standard Designs and Details for Building and Civil Engineering Works Engineering Assurance Requirements for Design and Implementation of Electrical Power Engineering Assurance Requirements for Ergonomics Within Design and Development Projects. Engineering Deliverable Requirements for Electrical Power Asset Design. Engineering Management for Projects Engineering Verification Entreprise Risk Management Entreprise Risk Management Entry into Operational Service. Environment and Social Management System Requirements for Projects – Design and Construction Environment and Social Performance Policy Environment Management Standard. Environment Management Standard. Environment Management System for Infrastructure Maintenance Equipment Specification for the Filament Lamp (Type SL35) for use in the Long Range Colour Light Signal Equipment Specification Ense Mk 4 Product Specification	103 33 56 73 67 159 90 91 71 71 71 71 71 71 71 71 71 226 151 128
Engineering Assurance Arrangements for the Design and Construction of Track Engineering Assurance for T&RS, OTM and OTP Projects Engineering Assurance of Standard Designs and Details for Building and Civil Engineering Works Engineering Assurance Requirements for Design and Implementation of Electrical Power Engineering Assurance Requirements for Electrical Power Asset Design and Development Projects	103 33 56 73 67 159 90 91 71 71 71 71 71 71 71 71 71 71 71 71 71
Engineering Assurance Arrangements for the Design and Construction of Track Engineering Assurance for T&RS, OTM and OTP Projects	103 33 56 77 73 75 159 90 91 71 71 71 71 71 71 71 71 71 71 71 71 71
Engineering Assurance Arrangements for the Design and Construction of Track	103 33 56 56 73 67 159 90 91 71 71 71 71 71 71 71 71 71 71 71 71 71
Engineering Assurance Arrangements for the Design and Construction of Track	103 33 56 73 67 159 159 90 91 71 71 71 71 71 71 71 71 71 71 71 71 71
Engineering Assurance Arrangements for the Design and Construction of Track	103 33 56 73 67 159 159 90 91 71 71 71 71 71 71 71 71 71 71 71 71 71
Engineering Assurance Arrangements for the Design and Construction of Track Engineering Assurance for T&RS, OTM and OTP Projects Engineering Assurance of Standard Designs and Details for Building and Civil Engineering Works Engineering Assurance Requirements for Design and Implementation of Electrical Power Engineering Assurance Requirements for Ergonomics Within Design and Development Projects. Engineering Management for Projects Engineering Management for Projects Engineering Verification Enterprise Risk Management Entry into Operational Service Environment and Social Management System Requirements for Projects – Design and Construction Environment and Social Management System Requirements for Projects – Design and Construction Environment and Social Performance Policy Environment Management Standard Environment Management Standard Environment Management System for Infrastructure Maintenance Equipment Specification for the Filament Lamp (Type SL35) for use in the Long Range Colour Light Signal Equivalent Cable Sizes for Signalling Power Distribution Cables ERSE Mk 4 Product Specification Ethernet Services Commissioning Tests Ethernet Services Commissioning Tests Evaluation and Assessment of Earthworks Examination of DC Traction Electification Equipment in Light Maintenance Depots Examination of Earthworks Manual	103 33 56 73 67 159 90 90 91 71 71 71 71 71 71 71 71 71 71 71 71 71
Engineering Assurance Arrangements for the Design and Construction of Track. Engineering Assurance for T&RS, OTM and OTP Projects. Engineering Assurance of Standard Designs and Details for Building and Civil Engineering Works. Engineering Assurance Requirements for Design and Implementation of Electrical Power Engineering Assurance Requirements for Electrical Power Asset Design and Development Projects. Engineering Management for Projects Engineering Verification. Entry into Operational Service. Environment and Social Management System Requirements. Environment and Social Minimum Requirements for Projects – Design and Construction. Environment Management System Requirements. Environment Management System for Infrastructure Maintenance. Environment Management System for Infrastructure Maintenance. Equipment Specification for the Filament Lamp (Type SL35) for use in the Long Range Colour Light Signal Engineering Ersk Margement System for Infrastructure Maintenance. Equipment Specification Infrastructure Maintenance. Equipment Specification Infrastructure Maintenance. Equipment Specification Infrastructure Maintenance. Equipment Specification Infrastructure Maintenance. Exprise Stift A Product Specification Infrastructure Maintenance. Exprise Stift A Product Specification Infrastructure Maintenance. Exprise Commissioning Tests Etherent Services Commissioning Tests Etherent Services Commissioning Tests Evaluation and Assessment of Earthworks. Examination of DC Traction Electrification Equipment in Light Maintenance Depots. Examination of DC Traction Electrification Equipment in Light Maintenance Depots. Examination of Pressue Vessels	103 33 56 73 75 159 90 90 91 71 71 71 71 71 71 71 71 71 71 71 71 71
Engineering Assurance Arrangements for the Design and Construction of Track Engineering Assurance for T&RS, OTM and OTP Projects Engineering Assurance of Standard Designs and Details for Building and Civil Engineering Works Engineering Assurance Requirements for Design and Implementation of Electrical Power Engineering Assurance Requirements for Electrical Power Asset Design Engineering Management for Projects Engineering Management for Projects Engineering Verification Enterprise Risk Management Entry into Operational Service Environment and Social Minimum Requirements for Projects – Design and Construction Environment and Social Minimum Requirements for Projects – Design and Construction Environment and Social Minimum Requirements Environment Management State Performance Policy. Environment Management System for Infrastructure Maintenance. Equipment Specification for the Filament Lamp (Type SL35) for use in the Long Range Colour Light Signal Equivalent Cable Sizes for Signalling Power Distribution Cables. ERSE Mk 4 Product Specification Ethernet Services Commissioning Tests. Ethernet Services Commissioning Tests. Ethernet Services Commissioning Tests. Ethernet Services Commissioning Tests. Evaluation and Assessment of Earthworks Manual Examination of DC Traction Electrification Equipment in Light Maintenance Depots Examination of DC Traction Electrification Equipment in Light Maintenance Depots Examination of DC Traction Electrification Equipment in Light Maintenance Depots Examination of DC Traction Sets. Examination of Pressure Vessels. Examination of Pressure Vessels. Examination of Pressure Vessels.	103 33 56 73 67 159 90 91 71 71 71 71 71 71 71 71 71 71 71 71 71
Engineering Assurance Arrangements for the Design and Construction of Track. Engineering Assurance for T&RS, OTM and OTP Projects. Engineering Assurance of Standard Designs and Details for Building and Civil Engineering Works. Engineering Assurance Requirements for Design and Implementation of Electrical Power Engineering Assurance Requirements for Ergonomics Within Design and Development Projects. Engineering Assurance Requirements for Electrical Power Asset Design Engineering Management for Projects . Engineering Verification Enterprise Risk Management. Entry into Deprational Service. Environment and Social Management System Requirements. Environment and Social Minimum Requirements for Projects – Design and Construction . Environment Management System Requirements. Environment Management System Tor Infrastructure Maintenance Equipment Specification for the Filament Lamp (Type SL35) for use in the Long Range Colour Light Signal Equivalent Cable Sizes for Signalling Power Distribution Cables ERSE Mk 4 Product Specification Ethernet Services Commissioning Tests Ethernet Services Commissioning Tests Evaluation and Assessment of Earthworks Evaluation of DC Trackton Equipment in Light Maintenance Depots. Examination of Perssure Vessels Examination of Perssure Vessels Examination of Perssure Vessels Examination of Partsure Management So Buildings & Architecture Assets: Structures and Fabric. Excavation and Ballast As Built	103 33 56 77 73 75 90 90 91 71 71 71 71 71 71 71 71 71 71 71 71 71
Engineering Assurance Arrangements for the Design and Construction of Track. Engineering Assurance for T&RS, OTM and OTP Projects Engineering Assurance of Standard Designs and Details for Building and Civil Engineering Works. Engineering Assurance Requirements for Design and Implementation of Electrical Power Engineering Deliverable Requirements for Electrical Power Asset Design Engineering Management for Projects. Engineering Management for Projects. Engineering Verification. Enterprise Risk Management Entry into Operational Service. Environment and Social Management System Requirements. Environment and Social Minimum Requirements for Projects – Design and Construction. Environment and Social Management System Requirements. Environment Anagement Standard. Environment Management System for Infrastructure Maintenance. Equipment Specification on the Filament Lamp (Type SL35) for use in the Long Range Colour Light Signal . Equivalent Cable Sizes for Signalling Power Distribution Cables. ERSE Mk 4 Product Specification and Ethernet Services Commissioning Tests. Ethernet Services Commissioning Tests. Ethernet Services Commissioning Tests. Evaluation and Assessment of Earthworks. Examination of DC Traction Electrification Equipment in Light Maintenance Depots. Examination of Persure Vessels. Examination of Persure Vessels.	103 33 56 73 67 159 90 91 71 71 71 71 71 71 71 71 71 71 71 71 71
Engineering Assurance Arrangements for the Design and Construction of Track. Engineering Assurance for T&RS, OTM and OTP Projects. Engineering Assurance of Standard Designs and Details for Building and Civil Engineering Works. Engineering Assurance Requirements for Design and Implementation of Electrical Power Engineering Assurance Requirements for Ergonomics Within Design and Development Projects. Engineering Assurance Requirements for Electrical Power Asset Design Engineering Management for Projects . Engineering Verification Enterprise Risk Management. Entry into Deprational Service. Environment and Social Management System Requirements. Environment and Social Minimum Requirements for Projects – Design and Construction . Environment Management System Requirements. Environment Management System Tor Infrastructure Maintenance Equipment Specification for the Filament Lamp (Type SL35) for use in the Long Range Colour Light Signal Equivalent Cable Sizes for Signalling Power Distribution Cables ERSE Mk 4 Product Specification Ethernet Services Commissioning Tests Ethernet Services Commissioning Tests Evaluation and Assessment of Earthworks Evaluation of DC Trackton Equipment in Light Maintenance Depots. Examination of Perssure Vessels Examination of Perssure Vessels Examination of Perssure Vessels Examination of Partsure Management So Buildings & Architecture Assets: Structures and Fabric. Excavation and Ballast As Built	103 33 56 73 67 159 90 91 71 71 71 71 71 71 71 71 71 71 71 71 71
Engineering Assurance Arrangements for the Design and Construction of Track. Engineering Assurance for T&RS, OTM and OTP Projects. Engineering Assurance of Standard Designs and Details for Building and Civil Engineering Works. Engineering Assurance Requirements for Design and Implementation of Electrical Power Engineering Assurance Requirements for Ergonomics Within Design and Development Projects. Engineering Deliverable Requirements for Electrical Power Asset Design Engineering Verification Enterprise Risk Management for Projects Engineering Verification Enterprise Risk Management System Requirements Environment and Social Management System Requirements Environment and Social Management Sor Projects – Design and Construction Environment and Social Management System for Projects – Design and Construction Environment Management System for Infrastructure Maintenance Equipment Management System for Infrastructure Maintenance Equipment Management System for Infrastructure Maintenance Equipment Specification for the Filament Lamp (Type SL35) for use in the Long Range Colour Light Signal Equipment Specification for the Filament Lamp (Type SL35) for use in the Long Range Colour Light Signal Equipment Specification for the Filament Lamp (Type SL35) for use in the Long Range Colour Light Signal Equipment Specification for the Filament Lamp (Type SL35) for use in the Long Range Colour Light Signal Equipment Specification for the Filament Lamp (Type SL35) for use in the Long Range Colour Light Signal Equipment Specification for the Filament Lamp (Type SL35) for use in the Long Range Colour Light Signal Equipment Specification for the Filament Lamp (Type SL35) for use in the Long Range Colour Light Signal Equipment Specification Ethernet Services Commissioning Tests Ethernet Services Commissioning Tests Examination of DC Traction Electrification Equipment in Light Maintenance Depots Examination of De Traction Electrification Equipment i	103 33 56 73 67 159 90 90 91 71 71 71 71 71 71 71 71 71 71 71 71 71
Engineering Assurance Arrangements for the Design and Construction of Track. Engineering Assurance for T&RS, OTM and OTP Projects Engineering Assurance of Standard Designs and Details for Building and Civil Engineering Works. Engineering Assurance Requirements for Design and Implementation of Electrical Power Engineering Deliverable Requirements for Electrical Power Asset Design Engineering Deliverable Requirements for Electrical Power Asset Design Engineering Management for Projects. Engineering Management for Projects. Engineering Nanagement for Projects. Engineering Nanagement for Projects. Enterprise Risk Management. Entvironment and Social Minimum Requirements for Projects – Design and Construction. Environment and Social Minimum Requirements for Projects – Design and Construction. Environment and Social Minimum Requirements for Projects – Design and Construction. Environment and Social Minimum Requirements for Projects – Design and Construction. Environment Management Standard. Environment Management Standard. Environment Management System for Infrastructure Maintenance Equipment Specification for the Filament Lamp (Type SL35) for use in the Long Range Colour Light Signal. Equivalent Cable Sizes for Signalling Ower Distribution Cables . ERSE Mk 4 Product Specification . Ethernet Services Commissioning Tests Ethernet Services Commissioning Tests Evaluation and Assessment of Earthworks Examination of De Traction Electrification Equipment in Light Maintenance Depots. Examination of De Traction Electrification Equipment in Light Maintenance Depots. Examination of Persure Vessels. Examination of Servico Type Hot Axle Bearing Detector (HABD) Equipment. Failure Escalation of Servico Type Hot Axle Bearing Detector (HABD) Equipment.	103 33 56 73 67 159 90 91 71 71 71 71 71 71 71 71 71 71 71 71 71
Engineering Assurance Arrangements for the Design and Construction of Track. Engineering Assurance for T&RS, OTM and OTP Projects Engineering Assurance of Standard Designs and Details for Building and Civil Engineering Works. Engineering Assurance Requirements for Design and Implementation of Electrical Power Engineering Deliverable Requirements for Electrical Power Asset Design. Engineering Management for Projects. Engineering Verification. Enterprise Risk Management. Entry into Operational Service Environment and Social Management System Requirements. Environment and Social Management System Requirements. Environment and Social Management System Requirements. Environment and Social Minimum Requirements for Projects – Design and Construction. Environment and Social Minimum Requirements for Projects – Design and Construction. Environment and Social Performance Policy. Environment Management System for Infrastructure Maintenance. Equipment Specification for the Filament Lamp (Type SL35) for use in the Long Range Colour Light Signal Equivalent Cable Sizes for Signalling Power Distribution Cables. ERSE Mk. 4 Product Specification. Ethermet Services Commissioning Tests. Ethermet Services Commissioning Tests. Evaluation of DC Traction Electrification Equipment in Light Maintenance Depots. Examination of Earthworks Manual Examination of Persure Vessels. Examination of Perstruce Vessels. Examination of Servo Type Hot Axle Bearing Detector (HABD) Equipment. Faiture Escalation of Servo Type Hot Axle Bearing Detector (HABD) Equipment. Faiture Escalation of Servo Type Hot Axle Bearing Detector (HABD) Equipment. Faiture Escalation of Servo Type Hot Axle Bearing Detector (HABD) Equipment. Faiture Escalation of Servo Type Hot Axle Bearing Detector (HABD) Equipment. Faiture Escalation of Servo Type Hot Axle Bearing Detector (HABD) Equipment.	103 33 33 56 73 67 159 90 91 71 71 71 71 71 71 71 128 165 168 355 168 355 168 355 168 168 133 105 169 159 159 159 159 159 159 159 15
Engineering Assurance Arrangements for the Design and Construction of Track. Engineering Assurance for T&RS, OTM and OTP Projects Engineering Assurance of Standard Designs and Details for Building and Civil Engineering Works. Engineering Assurance Requirements for Design and Implementation of Electrical Power Engineering Deliverable Requirements for Electrical Power Asset Design. Engineering Deliverable Requirements for Electrical Power Asset Design. Engineering Wanagement for Projects. Engineering Wanagement for Projects. Engineering Wanagement for Projects. Engineering Wanagement and Social Management System Requirements. Environment and Social Management System Requirements. Environment and Social Management System Requirements. Environment and Social Performance Policy. Environment Management Standard. Environment Management of Electrification Cables. Environment Management of Electrification Equipment in Light Maintenance Depots. Examination of DC Tractin Electrification Equipment in Light Maintenance Depots. Examination of Pervo Type Hot Axle Bearing Detector (HABD) Equipment. Eatiler Escalation of Servo Type Hot Axle Bearing Detector (HABD) Equipment. Failure Escalation of Servo Type Hot Axle Be	103 33 33 56 73 73 59 90 91 71 71 71 71 71 71 71 71 71 71 71 71 71
Engineering Assurance Arrangements for the Design and Construction of Track. Engineering Assurance for T&RS, OTM and OTP Projects Engineering Assurance of Standard Designs and Details for Building and Civil Engineering Works. Engineering Assurance Requirements for Design and Implementation of Electrical Power Engineering Assurance Requirements for Ergonomics Within Design and Development Projects. Engineering Wanagement for Projects. Engineering Verification Engineering Wanagement for Projects. Engineering Verification Enterprise Risk Management. Enterprise Risk Management and Social Management System Requirements. Environment and Social Management System Requirements. Environment and Social Minimum Requirements for Projects – Design and Construction Environment and Social Management System Requirements. Environment and Social Performance Policy. Environment Management Standard. Environment Management System for Infrastructure Maintenance Equipment Specification for the Filament Lamp (Type SL35) for use in the Long Range Colour Light Signal Equivalent Cable Sizes for Signalling Power Distribution Cables. ERSE Mk.4 Product Specification Ethernet Services Commissioning Tests. Ethernet Services Commissioning Tests. Ethernet Services Commissioning Tests. Ethernet Services Commissioning Tests. Examination of DC Traction Electrification Equipment in Light Maintenance Depots. Examination of DC Traction Electrification Equipment in Light Maintenance Depots. Examination of Pressure Vessels. Examination of Pressure Vessels. Examination of DC Traction Electrification Equipment in Light Maintenance Depots. Examination of Pressure Vessels. Examination of Servo Type Hot Axle Bearing Detector (HABD) Equipment. Failupe Risk Management. Failupe Risk Management. Failuper Risk Managem	103 333 566 733 67 159 90 91 711 71 71 71 71 71 71 71 71 71 71 71 7
Engineering Assurance Arrangements for the Design and Construction of Track. Engineering Assurance for T&RS, OTM and OTP Projects Engineering Assurance of Standard Designs and Details for Building and Civil Engineering Works. Engineering Assurance Requirements for Design and Implementation of Electrical Power Engineering Deliverable Requirements for Electrical Power Asset Design. Engineering Deliverable Requirements for Electrical Power Asset Design. Engineering Wanagement for Projects. Engineering Wanagement for Projects. Engineering Wanagement for Projects. Engineering Wanagement and Social Management System Requirements. Environment and Social Management System Requirements. Environment and Social Management System Requirements. Environment and Social Performance Policy. Environment Management Standard. Environment Management of Electrification Cables. Environment Management of Electrification Equipment in Light Maintenance Depots. Examination of DC Tractin Electrification Equipment in Light Maintenance Depots. Examination of Pervo Type Hot Axle Bearing Detector (HABD) Equipment. Eatiler Escalation of Servo Type Hot Axle Bearing Detector (HABD) Equipment. Failure Escalation of Servo Type Hot Axle Be	103 333 566 733 67 159 90 91 711 71 71 71 71 71 71 71 71 71 71 71 7
Engineering Assurance Arrangements for the Design and Construction of Track. Engineering Assurance of Standard Designs and Details for Building and Civil Engineering Works. Engineering Assurance Requirements for Design and Implementation of Electrical Power . Engineering Assurance Requirements for Ergonomics Within Design and Development Projects. Engineering Assurance Requirements for Electrical Power Asset Design. Engineering Verification . Enterprise Risk Management for Projects. Engineering Verification . Enterprise Risk Management System Requirements . Environment and Social Management System Requirements . Environment and Social Management System Requirements . Environment and Social Performance Policy . Environment Management System Requirements for Projects – Design and Construction . Environment Management System Requirements and Social Performance Policy . Environment Management System Requirements for Projects – Design and Construction . Environment Management System for Infrastructure Maintenance . Equipment Specification for the Filament Lamp (Type SL35) for use in the Long Range Colour Light Signal . Equivalent Cable Sizes for Signalling Power Distribution Cables . ERSE Mk 4 Product Specification . Ethermet Services Commissioning Tests . Evaluation and Assessment of Earthworks . Examination of DC Traction Electrification Equipment in Light Maintenance Depots. Examination of DC Traction Electrification Equipment in Light Maintenance Depots. Examination of Pressure Vessels . Examination of Pressure Vessels . Examination of Protonol Electrification Equipment in Light Maintenance Depots. Examination of Prossure Standard . Examination of Prossure Vessels . Examination of Protonol Electrification Equipment in Light Maintenance Depots. Examination of Pressure Vessels . Examination of Pressure Vessels . E	103 33 33 56 73 75 159 90 90 91 71 71 71 71 71 71 71 71 71 71 71 71 71
Engineering Assurance Arrangements for the Design and Construction of Track. Engineering Assurance for T&RS, OTM and OTP Projects Engineering Assurance of Standard Designs and Details for Building and Civil Engineering Works. Engineering Assurance Requirements for Design and Implementation of Electrical Power Engineering Assurance Requirements for Ergonomics Within Design and Development Projects. Engineering Deliverable Requirements for Electrical Power Asset Design Engineering Verification. Enterprise Risk Management for Projects Engineering Verification. Enterprise Risk Management System Requirements Environment and Social Minimum Requirements for Projects – Design and Construction. Environment and Social Minimum Requirements for Projects – Design and Construction. Environment and Social Performance Policy. Environment Management System for Infrastructure Maintenance. Equipment Specification for the Filament Lamp (Type SL35) for use in the Long Range Colour Light Signal Equivalent Cable Sizes for Signalling Power Distribution Cables. ERSE Mk. 4 Product Specification Ethernet Services Commissioning Tests. Ethernet Services Commissioning Tests. Evaluation and Assessment of Earthworks Examination of DC Tracton Electrification Equipment in Light Maintenance Depots. Examination of DC Tracton Electrification Equipment in Light Maintenance Depots. Examination of DC Tracton Standard Sessessments of Buildings & Architecture Assets: Structures and Fabric. Exavaniation of Pressure Vessels. Examination of Pressure Vessels. Examination of Servor Type Hot Axle Bearing Detector (HABD) Equipment. Failure Esclation Are Structures and Fabric. Ercavation and Ballast As Built. Exploiting New Technology. Fire Safety – Fire Long Book. Fire Safety – Fire Long Book.	103 333 333 566 73 677 159 90 90 91 711 711 711 711 711 711 711 711 711
Engineering Assurance Arrangements for the Design and Construction of Track. Engineering Assurance of Standard Designs and Details for Building and Civil Engineering Works. Engineering Assurance of Standard Designs and Implementation of Electrical Power Engineering Assurance Requirements for Design and Implementation of Electrical Power Engineering Assurance Requirements for Electrical Power Asset Design. Engineering Deliverable Requirements for Electrical Power Asset Design. Engineering Verification Engineering Verification Enterprise Risk Management. Entry into Operational Service. Environment and Social Minangement System Requirements. Environment and Social Minangement System Requirements. Environment and Social Minimum Requirements for Projects – Design and Construction. Environment and Social Minimum Requirements for Projects – Design and Construction. Environment Management Standard. Environment Management Standard. Environment Management Standard. Environment Management Standard. Environment Management Standard. Environment Sevification for the Filament Lamp (Type SL35) for use in the Long Range Colour Light Signal . Equivalent Cable Sizes for Signalling Power Distribution Cables. ERSE Mk.4 Product Specification. Ethermet Services Commissioning Tests. Evaluation and Assessment of Electrification Equipment in Light Maintenance Depots. Examination of DC Traction Electrification Equipment in Light Maintenance Depots. Examination of Cortaction Standard. Examination of Perssure Vessels. Examination of Pertsoure Management. Examination of Persoure Management. Examination of Persoure Management. Fatigue Risk Management. Fatigue Risk Management. Fatigue Risk Management. Fatigue Risk Management. Fire Safety – Fire Catinguishers . Fire Safety – Fire Risk Assessment. Fire Safety – Wanneed Stations.	103 33 33 56 73 75 90 90 91 71 71 71 71 71 71 71 71 71 71 71 71 71
Engineering Assurance Arrangements for the Design and Construction of Track. Engineering Assurance of Standard Designs and Details for Building and Civil Engineering Works. Engineering Assurance Requirements for Design and Implementation of Electrical Power Engineering Assurance Requirements for Electrical Power Asset Design Assurance Requirements for Electrical Power Asset Design Engineering Deliverable Requirements for Electrical Power Asset Design Engineering Management for Projects. Engineering Verification. Enterprise Risk Management. Entry Into Operational Service Environment and Social Minimum Requirements for Projects – Design and Construction. Environment and Social Minimum Requirements for Projects – Design and Construction. Environment and Social Minimum Requirements for Projects – Design and Construction. Environment and Social Minimum Requirements for Projects – Design and Construction. Environment and Social Minimum Requirements for Projects – Design and Construction. Environment Management Standard. Environment Management Standard. Environment Management Standard. Environment Management Standard. Environment Specification for the Filament Lamp (Type SL3) for use in the Long Range Colour Light Signal Equivalent Cable Sizes for Signalling Power Distribution Cables ENSE MK.4 Product Specification Ethernet Services Commissioning Tests. Ethernet Services Commissioning Tests. Ethernet Services Commissioning Tests. Examination of DC Traction Electrification Equipment in Light Maintenance Depots. Examination of DC Traction Electrification Equipment in Light Maintenance Depots. Examination of DC Traction Electrification Equipment is Light Maintenance Depots. Examination of DC Traction Electrification Equipment is Light Maintenance Depots. Examination of DC Traction Electrification Equipment is Light Maintenance Depots. Examination of DC Traction Electrification Equipment is Light Maintenance Depots. Examination of DC Traction Electrification Equipment is Light Maintenance Depots. Examination of Dertsurvor	103 33 33 56 73 73 57 159 90 91 71 71 71 71 71 71 71 71 71 71 71 71 71
Engineering Assurance Arrangements for the Design and Construction of Track. Engineering Assurance of TRS, OTM and OTP Projects Engineering Assurance Requirements for Design and Implementation of Electrical Power Engineering Assurance Requirements for Electrical Power Asset Design. Engineering Assurance Requirements for Electrical Power Asset Design. Engineering Nanagement for Projects. Engineering Verification. Enterprise Risk Management for Projects. Environment and Social Minimum Requirements for Projects – Design and Construction. Environment and Social Minimum Requirements for Projects – Design and Construction. Environment and Social Minimum Requirements for Projects – Design and Construction. Environment and Social Minimum Requirements for Projects – Design and Construction. Environment and Social Minimum Requirements for Projects – Design and Construction. Environment and Social Minimum Requirements for Social Performance Policy. Environment Management Standard. Environment Management System for Infrastructure Maintenance. Equipment Specification for the Filament Lump (Type SL3) for use in the Long Range Colour Light Signal . Equipment Specification for the Filament Lump (Type SL3) for use in the Long Range Colour Light Signal . Equipment Specification for the Filament Lump (Type SL3) for use in the Long Range Colour Light Signal . Equipment Specification for the Filament Lump (Type SL3) for use in the Long Range Colour Light Signal . Equipment Specification for the Filament Lump (Type SL3) for use in the Long Range Colour Light Signal . Equipment Specification for the Filament Lump (Type SL3) for use in the Long Range Colour Light Signal . Equipment Specification for the Filament Lump (Type SL3) for use in the Long Range Colour Light Signal . Equipment State of Signaling Power Distribution Cables . ENSE Mk (4 Product Specification	103 333 33 67 73 67 159 159 90 91 71 71 71 71 71 71 71 71 71 71 71 71 71
Engineering Assurance of Standard Design and Construction of Track.	103 333 33 67 73 67 159 90 90 91 71 71 71 71 71 71 71 71 71 71 71 71 71
Engineering Assurance Arrangements for the Design and Construction of Track. Engineering Assurance of TRS, OTM and OTP Projects Engineering Assurance Requirements for Design and Implementation of Electrical Power Engineering Assurance Requirements for Electrical Power Asset Design. Engineering Assurance Requirements for Electrical Power Asset Design. Engineering Nanagement for Projects. Engineering Verification. Enterprise Risk Management for Projects. Environment and Social Minimum Requirements for Projects – Design and Construction. Environment and Social Minimum Requirements for Projects – Design and Construction. Environment and Social Minimum Requirements for Projects – Design and Construction. Environment and Social Minimum Requirements for Projects – Design and Construction. Environment and Social Minimum Requirements for Projects – Design and Construction. Environment and Social Minimum Requirements for Social Performance Policy. Environment Management Standard. Environment Management System for Infrastructure Maintenance. Equipment Specification for the Filament Lump (Type SL3) for use in the Long Range Colour Light Signal . Equipment Specification for the Filament Lump (Type SL3) for use in the Long Range Colour Light Signal . Equipment Specification for the Filament Lump (Type SL3) for use in the Long Range Colour Light Signal . Equipment Specification for the Filament Lump (Type SL3) for use in the Long Range Colour Light Signal . Equipment Specification for the Filament Lump (Type SL3) for use in the Long Range Colour Light Signal . Equipment Specification for the Filament Lump (Type SL3) for use in the Long Range Colour Light Signal . Equipment Specification for the Filament Lump (Type SL3) for use in the Long Range Colour Light Signal . Equipment State of Signaling Power Distribution Cables . ENSE Mk (4 Product Specification	103 333 33 67 73 67 159 90 90 91 71 71 71 71 71 71 71 71 71 71 71 71 71

Fixed Plant Equipment Reporting	
Fixed Plant Standards Maps	70
Fixed Plant Work Instructions	66
Flash-weld Rails: Depot-welded Strings	
Flash-welded Rails Crossings, Switch Rails and Transition Rails	
Flash-welded Rails: Site-welded Strings	
Functional Requirements for Safety Related Communications Equipment for On Track Plant Working	
Gauge Compatibility Certification and Gauging Delegated Authority	
General Guidelines on Train Protection and the Provision of Signalling	
General Instructions to Staff Working on S & T Equipment	
General Maintenance Parameters for Overhead Line Electrification Equipment	
Generic Environmental Management for Light Maintenance Depots	
Geospatial Referencing	24
Geotechnical Design	
Geotextiles	
Good Practice Guide - Acic Track Circuit Leaf Fall Detection Unit	
Governance for Railway Investment Projects (GRIP) - Closing a Project	
Governance for Railway Investment Projects (GRIP) - Controlling a Stage	
Governance for Railway Investment Projects (GRIP) – Initiating a Project.	
Governance for Railway Investment Projects (GRIP) - Leading a Project	
Governance for Railway Investment Projects (GRIP) - Managing a Stage Boundary	
Governance for Railway Investment Projects (GRIP) – Programmes.	
Governance for Railway Investment Projects (GRIP) – Projects	
Governance for Railway Investment Projects (GRIP) – Starting a Project	
Ground Investigation	
GSM-R Air Interface Functionality, Availability Management and Compliance Validation	164
Guidance for Completing the Standards Challenge Application Form	6
Guidance for Consideration of TASS Balises During Railway Engineering Activities	
Guidance For Consideration of TPWS During Railway Engineering Activities	
Guidance for Electric Cable Installations Associated With Plant and Machinery in B.R. Underground and Other Specified Locations	
Guidance for Electrical Installations on Rail Premises (Including Plugs, Sockets, Trailing Leads and Appliances).	
Guidance for Signalling Power Supplies	
Guidance for the Exchange of Asset Data and the Continuing Maintenance of Assets Undergoing Change	
Guidance for the Specification, Design and Maintenance of Hydraulic Fluid Power Systems	
Guidance for the Technical Management of Booster Transformer Outages.	
Guidance Manual for Stations and Depots – Equipment Maintenance	
Guidance Note for Signalling Power Supply Design	
Guidance Note for the Management of Safety Related Reports for Telecoms Failures	
Guidance Note for Uninterruptible Power Supply (UPS) Equipment	68
Guidance on Contractual Health and Safety Requirements	45
Guidance on Taking Possession of Withdrawable DC Circuit Breakers	70
Guidance on the Management of Door to Door Work and Travel Time	95
Hand Arm Vibration Management	88
Handbook for EBI Track 200 Audio Frequency Track Circuit	147
	148
Handbook for EBI Track 400 Audio Frequency Track Circuit	
Handbook for EBI Track 400 Audio Frequency Track Circuit	87
Handbook for EBI Track 400 Audio Frequency Track Circuit Health & Safety Notice Boards Health Screening and Health Surveillance for Noise Induced Hearing Loss	87 123
Handbook for EBI Track 400 Audio Frequency Track Circuit Health & Safety Notice Boards Health Screening and Health Surveillance for Noise Induced Hearing Loss Health Surveillance and Management of Diagnoses for Hand-Arm Vibration Syndrome	87 123 123
Handbook for EBI Track 400 Audio Frequency Track Circuit	87 123 123 123
Handbook for EBI Track 400 Audio Frequency Track Circuit	87 123 123 123 106
Handbook for EBI Track 400 Audio Frequency Track Circuit	87 123 123 123 123 106 121
Handbook for EBI Track 400 Audio Frequency Track Circuit	87 123 123 123 123 121 82
Handbook for EBI Track 400 Audio Frequency Track Circuit	87 123 123 123 106 121 82 72
Handbook for EBI Track 400 Audio Frequency Track Circuit	87 123 123 123 123 121 82 72 190
Handbook for EBI Track 400 Audio Frequency Track Circuit	87 123 123 123 123 123 82 72 190 133
Handbook for EBI Track 400 Audio Frequency Track Circuit	
Handbook for EBI Track 400 Audio Frequency Track Circuit	
Handbook for EBI Track 400 Audio Frequency Track Circuit	87 123 123 123 126 121 82 72 190 133 128 148 148
Handbook for EBI Track 400 Audio Frequency Track Circuit	87 123 123 123 126 121 82 72 190 133 128 148 148
Handbook for EBI Track 400 Audio Frequency Track Circuit	87 123 123 123 123 121 82 121 
Handbook for EBI Track 400 Audio Frequency Track Circuit	87 123 123 123 123 121 82 121 
Handbook for EBI Track 400 Audio Frequency Track Circuit	87 123 123 123 123 124 
Handbook for EBI Track 400 Audio Frequency Track Circuit	87 123 123 123 106 121 
Handbook for EBI Track 400 Audio Frequency Track Circuit	87 123 123 123 106 121 190 133 128 148 151 199 199 
Handbook for EBI Track 400 Audio Frequency Track Circuit	
Handbook for EBI Track 400 Audio Frequency Track Circuit	
Handbook for EBI Track 400 Audio Frequency Track Circuit Health & Safety Notice Boards Health Surveillance for Noise Induced Hearing Loss Health Surveillance and Management of Diagnoses for Hand-Arm Vibration Syndrome Health Surveillance for Silica and Asbestos and the Management of Diagnosed Occupational Respiratory Conditions High Risk Sites for Wrong Side Track Circuit Failures in Leaf Areas and for Low Rail Adhesion	
Handbook for EBI Track 400 Audio Frequency Track Circuit	
Handbook for EBI Track 400 Audio Frequency Track Circuit Health & Safety Notice Boards. Health Surveillance and Management of Diagnoses for Hand-Arm Vibration Syndrome Health Surveillance for Silica and Asbestos and the Management of Diagnosed Occupational Respiratory Conditions High Risk Sites for Wrong Side Track Circuit Failures in Leaf Areas and for Low Rail Adhesion. High Risk Sites for Wrong Side Track Circuit Failures in Leaf Areas and for Low Rail Adhesion. High Risk Sites for Wrong Dide Track Circuit Failures in Leaf Areas and for Low Rail Adhesion. High Risk Sites for Wrong Side Track Circuit Failures in Leaf Areas and for Low Rail Managed Infrastructure Highways Interface Planning in Infrastructure Maintenance How to Change Utility Supplies. How to Change Utility Supplies. How to Change Utility Supplies. HPSS Handbook. HYI Track Circuits. Hy-Drive Supplementary Point Drive System. Identification and Colours for Signalling Power Distribution Cables. Identification and Inspection of Plain-Lined S&C. Identification of Bonds on all Electrified Lines Except the Southern Areas of Network Rail. IECC Applications Manual Contents. IECC Operating Specification for Signalling Control and Indications Purposes. IECC Technicians Manual. IECC Technicians Manual.	
Handbook for EBI Track 400 Audio Frequency Track Circuit	
Handbook for EBI Track 400 Audio Frequency Track Circuit	
Handbook for EBI Track 400 Audio Frequency Track Circuit Health & Safety Notice Boards	87 123 123 123 123 126 121 82 120 133 128 148 148 151 199 199 125 127 127 127 125 127 127 127 153 126 162 129 149 149 149 149 149 149 149 14
Handbook for EBI Track 400 Audio Frequency Track Circuit Health & Safety Notice Boards. Health Surveillance and Management of Diagnoses for Hand-Arm Vibration Syndrome Health Surveillance for Silica and Asbestos and the Management of Diagnosed Occupational Respiratory Conditions. High Risk Sites for Wrong Side Track Circuit Failures in Leaf Areas and for Low Rail Adhesion. High Risk Sites for Wrong Side Track Circuit Failures in Leaf Areas and for Low Rail Adhesion. High Street Environment & Conditions for Work Outside Network Rail Managed Infrastructure Highways Interface Planning in Infrastructure Maintenance. How to Change Utility Supplies. How to Change Utility Supplies. How to Manage Invasive, Non-Native and Harmful Plants. HPSS Handbook. HVI Track Circuits. Hy-Drive Supplementary Point Drive System. Identification and Clours for Signalling Power Distribution Cables. Identification and Inspection of Two-Levelled S&C. Identification and Inspection of Plain-Lined S&C. Identification and Inspection of Flain-Lined S&C. Identification of Bonds on all Electrified Lines Except the Southern Areas of Network Rail IECC Applications Manual Contents. IECC Internal Subsystems Communications Requirements. IECC Operating Specification for Signalling Control and Indications Purposes. IECC Technicians Manual IECC Trentbale Processor Edit Facilities User Guide. Immunity Test Requirements for Lineside Communications Systems. Impedances of 25kV AC Overhead Lines for Classic System. Impedances of 25kV AC Overhead Lines for Classic System. Impedances of 25kV AC Overhead Lines for Classic System. Inpedances of 25kV AC Overhead Lines for Classic System. Inpedances of Stew AC Noverhead Lines for Classic System. Inpedances of Stew AC Overhead Lines for Classic System. Inpedances of Stew AC Noverhead Lines for Classic System. Inpedances of Stew AC AC Overhead Lines	
Handbook for EBI Track 400 Audio Frequency Track Circuit Health & Safety Notice Boards Health Surveillance and Management of Diagnoses for Hand-Arm Vibration Syndrome Health Surveillance and Management of Diagnoses for Hand-Arm Vibration Syndrome Health Surveillance for Silica and Asbestos and the Management of Diagnosed Occupational Respiratory Conditions	
Handbook for EBI Track 400 Audio Frequency Track Circuit	
Handbook for EBI Track 400 Audio Frequency Track Circuit	
Handbook for EBI Track 400 Audio Frequency Track Circuit	87 123 123 123 123 126 120 120 133 128 148 148 151 129 199 125 127 127 125 127 127 125 129 129 129 129 129 129 129 129 129 129
Handbook for EBI Track 400 Audio Frequency Track Circuit	
Handbook for EBI Track 400 Audio Frequency Track Circuit	
Handbook for EBI Track 400 Audio Frequency Track Circuit	87 123 123 123 106 121 82 72 121 82 72 123 123 128 148 151 128 148 151 127 127 127 127 127 127 127 127 129 69 125 129 129 69 129 129 129 129 129 129 129 129 129 12
Handbook for EBI Track 400 Audio Frequency Track Circuit Health Sareening and Health Surveillance for Noise Induced Hearing Loss Health Surveillance and Management of Diagnoses for Hand-Arm Vibration Syndrome Health Surveillance for Silca Track Circuit Failures in Leaf Areas and for Low Rail Adhesion. High Street Environment & Conditions for Work Outside Network Rail Managed Infrastructure. High Street Environment & Conditions for Work Outside Network Rail Managed Infrastructure. Highways Interface Planning in Infrastructure Maintenance How to Change Utility Supplies. Not Ochange Utility Supplies. How to Manage Invasive, Non-Native and Harmful Plants. HPS Bandbook. HV1 Track Circuits. HV2 Drive Supplementary Point Drive System. Identification and Inspection of Signalling Power Distribution Cables Identification and Inspection of Signalling Power Distribution Cables Identification and Inspection of Flain-Lined S&C Identification and Inspection of Flain-Lined S&C Identification and Inspection of Signalling Control and Indications Purposes IECC Applications Manual Contents. IECC Operating Subsystems Communications Requirements. IECC Operating Specification for Signalling Control and Indications Purposes IECC Technicians Manual IECC Internal Subsystems for Lineside Communications Systems. Impedances of 25kV AC Overhead Lines for Classic System. Imposition and Removal of Emergency and Temporary Speed Restrictions. Index of Network Rail Documents Relating to Signalling & Communications Equipment. Index of Network Rail Documents Relating to Signalling and Communications Equipment. Index of Network Rail Documents Relating to Signalling and Communications Equipment. Index of Network Rail Documents Relating to Signalling and Communications Equipment. Index of Network Rail Documents Relating to Signalling and Communications Equipment. Index of Network Rail Documents Relating to Signalling Communications Equipment. Index of Network Rail Documents Relating to Signalling AC Communications Equipment. Inde	
Handbook for EBI Track 400 Audio Frequency Track Circuit. Health Safety Notice Boards Health Surveillance and Management of Diagnoses for Hand-Am Vibration Syndrome Health Surveillance and Management of Diagnoses for Hand-Am Vibration Syndrome Health Surveillance for Silca and Asbestos and the Management of Diagnosed Occupational Respiratory Conditions High Sites for Wrong Side Track Circuit Failures in Leaf Areas and for Low Rail Adhesion. High Sites for Wrong Side Track Circuit Failures in Leaf Areas and for Low Rail Adhesion. High Street Environment & Conditions for Work Outside Network Rail Managed Infrastructure. Highways Interface Planning in Infrastructure Maintenance How to Change Unsity. How to Manage Invasive. HYD Track Circuits. HYD Track Circuits. HyDrive Supplementary Point Drive System. HyDrive Supplementary Point Drive System. HyDrive Supplementary Point Drive System. HyDrive Supplementary Point Drive System. HyDrive Supplementary Doint Drive System. HyDrive Supplementary Drint Drive System. HyDrive Supplementary Drint Drive System. HyDrive Supplementary Drint Drive System. HyDrive Supplementary Drint Drive System. ECC Operations Manual Contents. ECC Conchristions Manual Contents. ECC Trachator for Signalling Control and Indications Purposes. ECC Trachator For Lineside Communications Systems. Impedance Bonds. Impedance Bonds. Index of Level Crossing Bowies. Index of Network Rail Documents Relating to Signalling and Communications Equipment: Part 2 – Signalling Structure Drawings. Index of Network Rail Documents Relating to Signalling and Communications Equipment: Part 2 – Signalling Structure Drawings. Index of Network Rail Documents Relating to Signalling and Communications Equipment: Part 2 – Signalling Stru	
Handbook for EBI Track 400 Audio Frequency Track Circuit. Health Screening and Health Surveillance for Noise Induced Hearing Loss. Health Surveillance and Management of Diagnoses for Hand-Arm Vibration Syndrome Health Surveillance for Slicia and Asbestos and the Management of Diagnosed Occupational Respiratory Conditions Migh Street Environment & Conditions for Work Outside Network Rail Managed Infrastructure High Street Environment & Conditions for Work Outside Network Rail Managed Infrastructure High Street Environment & Conditions for Work Outside Network Rail Managed Infrastructure Highways Interface Planning in Infrastructure Maintenance How to Change Ultiliy Supplies. How to Manage Invasive, Non-Native and Harmful Plants. HPSS Handbook. HVI Track Circuits Hy-Drive Supplementary Point Drive System. Heartification and Inspection of Plain-Lined S&C. Identification and Inspection of Two-Levelled S&C. Identification and Inspection of Two-Levelled S&C. Identification and Inspection of Two-Levelled S&C. Identifications Manual Contents. ECC Operating Specification for Signalling Control and Indications Purposes. IECC Operating Specification for Signalling Control and Indications Purposes. IECC Intentials Ubsystems Communications Requirements. IECC Intentials Processor Edit Facilities User Guide. Immunity Test Requirements for Lineside Communications Systems. Impedances Bonds. Inpedances Bonds. Index of Network Rail Documents relating to Signalling a Communications Equipment. Index of Network Rail Documents Relating to Signalling and Communications Equipment. Index of Network Rail Documents Relating to Signalling and Communications Equipment. Index of Network Rail Documents Relating to Signalling and Communications Equipment. Index of Network Rail Documents Relating to Signalling and Communications Equipment. Index of Network Rail Documents Relating to Signalling and Communications Equipment. Index of Network Rail Documents Relating to Signalling and Communications Equipment. Index of Network Rail Documents Re	87 123 123 123 123 126 121 82 120 133 128 148 148 151 199 199 125 127 127 125 127 127 127 153 126 162 129 69 129 129 129 129 129 129 129 12
Handbook for EBI Track 400 Audio Frequency Track Circuit. Health Sareening and Health Surveillance for Noise Induced Hearing Loss. Health Surveillance and Management of Diagnoses for Hand-Arm Vibration Syndrome. Health Surveillance for Silica and Asbestos and the Management of Diagnosed Occupational Respiratory Conditions High Risk Sites for Wrong Side Track Circuit Failures in Leaf Areas and for Low Rail Adhesion. High Street Environment & Conditions for Work Outside Network Rail Managed Infrastructure Highways Interface Planning in Infrastructure Maintenance How to Change Unitity Supplies. How to Kanage Invasive, Non-Native and Harmful Plants. HPS Shandbook. HV/ Track Circuits. HV/ Track Circuits. HV/ Track Circuits. HV/ Track Circuits. HV/ Track Circuits. HV/ Track Circuits. HC/ Application of Plain-Lined S&C. Identification and Inspection of Plain-Lined S&C. Identification of Bonds on all Electrified Lines Except the Southern Areas of Network Rail. EECC Applications Manual Contents. EECC Applications Manual Contents. EECC Operating Specification for Signalling Control and Indications Purposes. EECC Technicans Manual. EECC Operating Specification for Signalling Control and Indications Purposes. EECC Technicans Manual. EECC Internals Processor Edit Facilities User Guide. Immunity Test Requirements for Lineside Communications Systems. Impedance Bonds. Impedance Bonds. Impedances of 25KV AC Overhead Lines for Classic System. Imposition and Removal of Emergency and Temporary Speed Restrictions. Index of Network Rail Documents Relating to Signalling & Communications Equipment. Index of Network Rail Documents Relating to Signalling A Communications Equipment. Index of Network Rail Documents Relating to Signalling Communications Equipment. Index of Network Rail Documents Relating to Signalling Civil Engineering Works. In	87 123 123 123 123 126 127 120 133 128 148 148 151 129 199 125 127 125 127 127 153 126 162 129 129 129 129 129 129 129 129 129 12
Handbook for EBI Track 400 Audio Frequency Track Circuit	
Handbook for EBI Track 400 Audio Frequency Track Circuit	

Infrastructure Maintenance Engineering Management Plan for Projects	
Infrastructure Maintenance Planning Handbook	
Infrastructure Maintenance Process for the Management of Fatigue and Control of Working Hours for Employees Undertaking Safety Critical Work	81
Infrastructure Maintenance Restructure – Competency Matrix	
Infrastructure Maintenance Restructure - Cross Boundary Working for S&T Response	
Infrastructure Maintenance Restructure - Guidance on the Electrification & Plant Organisation	
Infrastructure Maintenance Restructure - Guidance on the Signalling Organisation	89
Infrastructure Maintenance Restructure - Guidance on the Track and Off Track Organisation	89
Infrastructure Maintenance Restructure - Implementing Hosting	82
Infrastructure Plant Manual	
Infrastructure Plant Manual Guidance	
Inspection and Maintenance of OLE	
Inspection and Maintenance of Permanent Way	
Inspection and Maintenance of Permanent Way using Risk Based Maintenance (Plain Line CWR Track)	
Inspection and Repair to Control the Risk of Derailment at Switches	
Inspection and Surveillance of Telecommunications Engineering Activities	
Inspection and Surveillance of Telecoms Activities	
Inspection for Raising / Removing Speed Restrictions And Inspecting the Line After Track Maintenance and Refurbishment Work	
Inspection for Raising/removing Speed Restrictions and Inspecting the Line After Track Renewal Work	
Inspection Gauges for Plain Line Track and S&C	
Inspection of Cable & Wire Degradation	
Inspection of Concrete Bearers in Balfour Beatty RT60 S&C Units	
Inspection of Dorman Classic and CLS LITE LED Signals	
Inspection of Elevated Housings in Balfour Beatty RT60 S&C Units	199
Inspection of Howells Re-Engineered Level Crossing Power Packs	
Inspection of Signal Engineering Maintenance Assests	
Inspection of Telecoms Equipment Rooms	
Inspection of Track Circuits where ZKL3000RC T-COD has been Installed	
Inspection of Tubular Stretcher Bars on Shallow Depth Switches Fitted with an Adaptor Block	
Inspection, Maintenance and Repair Procedures for Cast, Welded and Fabricated Crossings in the Track	
Installation and Maintenance of Longitudinal Timbers	
Installation of Lineside Telephones	
Installation of Operational Telecommunications Equipment	
Installation of Operational Voice Recorders	
Installation of Telecommunications Equipment and Systems	
Instructions for Making out Issuing and Cancelling High Voltage Permits to Work, Sanctions for Test and Circuit State Certificates	59
Insulated Rail Joints	
Insulating Shroud for Foot of Conductor Rail	
Insulation Monitoring and Fault Location Systems for Use on Signalling Power Systems	
Insulators for Concrete Sleepers with Pandrol Shoulders	
Integrated Engineering Lifecycle for Projects (IELCP)	
Integrated Engineering Lifecycle for Projects Guidance Manual	
Intelligent Infrastructure Management - Data Logging Specification	
Intellident Intrastructure Remote Condition Monitoring Manual	
Intelligent Infrastructure Remote Condition Monitoring Manual	77
Intelligent Infrastructure Remote Condition Monitoring Process	77 88
Intelligent Infrastructure Remote Condition Monitoring Process Introduction and Management of Lookout Operated Warning System (LOWS) Equipment	88
Intelligent Infrastructure Remote Condition Monitoring Process Introduction and Management of Lookout Operated Warning System (LOWS) Equipment Investigation of Signalling Equipment	
Intelligent Infrastructure Remote Condition Monitoring Process Introduction and Management of Lookout Operated Warning System (LOWS) Equipment Investigation of Signalling Equipment IRSE Assessing Agency Network Rail Watford	
Intelligent Infrastructure Remote Condition Monitoring Process Introduction and Management of Lookout Operated Warning System (LOWS) Equipment Investigation of Signalling Equipment IRSE Assessing Agency Network Rail Watford Isolation and Earthing Instructions for Cauldwell Depot TSC	
Intelligent Infrastructure Remote Condition Monitoring Process Introduction and Management of Lookout Operated Warning System (LOWS) Equipment Investigation of Signalling Equipment IRSE Assessing Agency Network Rail Watford Isolation and Earthing Instructions for Cauldwell Depot TSC. Isolation of Switching Stations at Electrical Control Room Boundaries to Comply with issue of Permits-to-work and Sanctions-for-test Certificates	
Intelligent Infrastructure Remote Condition Monitoring Process Introduction and Management of Lookout Operated Warning System (LOWS) Equipment Investigation of Signalling Equipment IRSE Assessing Agency Network Rail Watford Isolation and Earthing Instructions for Cauldwell Depot TSC Isolation of Switching Stations at Electrical Control Room Boundaries to Comply with issue of Permits-to-work and Sanctions-for-test Certificates Issue of Safety Documentation for Work on 650/750VDC Apparatus	
Intelligent Infrastructure Remote Condition Monitoring Process Introduction and Management of Lookout Operated Warning System (LOWS) Equipment Investigation of Signalling Equipment IRSE Assessing Agency Network Rail Watford Isolation and Earthing Instructions for Cauldwell Depot TSC Isolation of Switching Stations at Electrical Control Room Boundaries to Comply with issue of Permits-to-work and Sanctions-for-test Certificates Issue of Safety Documentation for Work on 650/750VDC Apparatus Issue, Storage, Routine Inspection and Testing of Rubber Gloves	
Intelligent Infrastructure Remote Condition Monitoring Process Introduction and Management of Lookout Operated Warning System (LOWS) Equipment Investigation of Signalling Equipment IRSE Assessing Agency Network Rail Watford Isolation and Earthing Instructions for Cauldwell Depot TSC Isolation of Switching Stations at Electrical Control Room Boundaries to Comply with issue of Permits-to-work and Sanctions-for-test Certificates Issue of Safety Documentation for Work on 650/750VDC Apparatus Issue, Storage, Routine Inspection and Testing of Rubber Gloves Joining of Rails by Aluminothermic Welding	
Intelligent Infrastructure Remote Condition Monitoring Process Introduction and Management of Lookout Operated Warning System (LOWS) Equipment Investigation of Signalling Equipment IRSE Assessing Agency Network Rail Watford Isolation and Earthing Instructions for Cauldwell Depot TSC Isolation of Switching Stations at Electrical Control Room Boundaries to Comply with issue of Permits-to-work and Sanctions-for-test Certificates Issue of Safety Documentation for Work on 650/750VDC Apparatus Issue, Storage, Routine Inspection and Testing of Rubber Gloves Joining of Rails by Aluminothermic Welding Landlord's Consent	
Intelligent Infrastructure Remote Condition Monitoring Process	
Intelligent Infrastructure Remote Condition Monitoring Process	88 
Intelligent Infrastructure Remote Condition Monitoring Process	88 
Intelligent Infrastructure Remote Condition Monitoring Process	88 130 43 43 48 48 47 68 176 31 33 98 137 97
Intelligent Infrastructure Remote Condition Monitoring Process	88 130 43 43 48 48 47 68 176 31 33 98 137 97 97
Intelligent Infrastructure Remote Condition Monitoring Process	88 130 43 68 47 68 47 68 176 31 33 98 137 97 97 98
Intelligent Infrastructure Remote Condition Monitoring Process	88 130 43 68 48 47 68 176 87 176 31 33 98 137 97 97 97 98 178
Intelligent Infrastructure Remote Condition Monitoring Process	88 130 43 68 48 47 68 176 176 31 33 98 137 97 97 98 178 99
Intelligent Infrastructure Remote Condition Monitoring Process Introduction and Management of Lookout Operated Warning System (LOWS) Equipment IRSE Assessing Agency Network Rail Watford Isolation and Earthing Instructions for Cauldwell Depot TSC Isolation of Switching Stations at Electrical Control Room Boundaries to Comply with issue of Permits-to-work and Sanctions-for-test Certificates Isolato of Switching Stations at Electrical Control Room Boundaries to Comply with issue of Permits-to-work and Sanctions-for-test Certificates Isoue of Safety Documentation for Work on 650/750VDC Apparatus Issue, Storage, Routine Inspection and Testing of Rubber Gloves Landlord's Consent Legionnaires' Disease — The Control of Legionella Bacteria in Water Systems Level Crossing Asset Inspection and Implementation of Minimum Action Codes Level Crossing Asset Policy Level Crossing Manager Competence Framework Level Crossing Manager Competence Framework Level Crossing Suster Systems Level Crossing Suster Systems Level Crossing Suster Systems Level Crossing Pedestal Trunion Bolts. Level Crossing Suster Systems Level Crossing Design Handbook	88 130 43 43 48 48 47 68 176 31 33 98 137 97 97 97 97 98 178 99 99 97
Intelligent Infrastructure Remote Condition Monitoring Process	88 130 43 43 48 48 47 68 176 31 33 98 137 97 97 97 97 98 99 97 178 99 97 131
Intelligent Infrastructure Remote Condition Monitoring Process Introduction and Management of Lookout Operated Warning System (LOWS) Equipment Investigation of Signalling Equipment IRSE Assessing Agency Network Rail Watford Isolation and Earthing Instructions for Cauldwell Depot TSC Isolation and Earthing Instructions for Cauldwell Depot TSC Isolation of Switching Stations at Electrical Control Room Boundaries to Comply with issue of Permits-to-work and Sanctions-for-test Certificates Issue of Safety Documentation for Work on 650/750/DC Apparatus Issue, Storage, Routine Inspection and Testing of Rubber Gloves Joining of Rails by Aluminothermic Welding Landlord's Consent Legionnaires' Disease — The Control of Legionella Bacteria in Water Systems Level Crossing Asset Inspection and Implementation of Minimum Action Codes Level Crossing Manager Competence Framework Level Crossing Manager Competence Framework Level Crossing Pedestal Trunion Bolts Level Crossing Surface Systems Level Crossing Pedestal Trunion Bolts Level Crossing Design Handbook Level Crossing Design Handbook Level Crossing Design Handbook Level Crossing Relays, Searchlight and Banner Signals Lighting Requirements for Visual Track Inspection	88 130 43 43 48 48 47 68 176 31 33 98 137 97 97 98 178 99 97 131 177
Intelligent Infrastructure Remote Condition Monitoring Process	88 130 43 68 44 47 68 47 68 176 31 33 98 137 97 97 97 97 97 97 97 178 99 97 131 177 177 166
Intelligent Infrastructure Remote Condition Monitoring Process	88 130 43 48 48 47 68 176 176 31 33 98 137 97 97 98 137 99 97 131 177 166 109
Intelligent Infrastructure Remote Condition Monitoring Process	88 130 43 48 48 48 47 68 176 176 31 33 98 137 97 97 97 97 131 177 166 109 165
Intelligent Infrastructure Remote Condition Monitoring Process Introduction and Management of Lookout Operated Warning System (LOWS) Equipment Investigation of Signalling Equipment. IRSE Assessing Agency Network Rail Watford Isolation and Earthing Instructions for Cauldwell Depot TSC. Isolation of Switching Stations at Electrical Control Room Boundaries to Comply with issue of Permits-to-work and Sanctions-for-test Certificates Isolation of Safety Documentation for Work on 650/750/DC Apparatus Issue of Safety Documentation for Work on 650/750/DC Apparatus Issue, Storage, Routine Inspection and Testing of Rubber Gloves Joining of Rails by Aluminothermic Welding Landlord's Consent. Leegionnaires' Disease — The Control of Legionella Bacteria in Water Systems Leevel Crossing Asset Inspection and Implementation of Minimum Action Codes Leevel Crossing Asset Policy Level Crossing Manager Competence Framework Level Crossing Manager Competence Framework Level Crossing Pdestal Trunion Bolts. Level Crossing Surface Systems. Level Crossing Real Intunion Bolts. Level Crossing Surface Systems. Level Crossing Surface Systems. Level Crossing Surface Systems. Level Crossing Surface Systems. Level Crossing Real Intunion Bolts. Level Crossing Surface Systems. Level Crossing Real Intunion Bolts. Level Crossing Real Intunion Bolts. Line Side Telephones Product Specification. Lineside Telephones Product Specificion. Lineside	88 130 43 43 48 48 47 68 176 31 33 98 137 97 97 97 97 97 131 177 166 109 165 122
Intelligent Infrastructure Remote Condition Monitoring Process Introduction and Management of Lookout Operated Warning System (LOWS) Equipment. Irvestigation of Signalling Equipment. IRSE Assessing Agency Network Rail Watford Isolation of Switching Stations at Electrical Control Room Boundaries to Comply with issue of Permits-to-work and Sanctions-for-test Certificates Isolation of Switching Stations at Electrical Control Room Boundaries to Comply with issue of Permits-to-work and Sanctions-for-test Certificates Issue of Safety Documentation for Work on 650/750/DC Apparatus Issue, Storage, Routine Inspection and Testing of Rubber Gloves Joining of Rails by Aluminothermic Welding Landlord's Consent. Legionnaires' Disease — The Control of Legionella Bacteria in Water Systems Level Crossing Asset Inspection and Implementation of Minimum Action Codes Level Crossing Asset Inspection and Implementation of Minimum Action Codes Level Crossing Manager Competence Framework Level Crossing Padestal Trunion Bolts. Level Crossing Surface Systems. Level Crossing Surface Systems. Level Crossing Surface Systems. Level Crossing Surface Systems. Level Crossing Nanager Competence Framework and Banner Signals. Lighting Requirements for Visual Track Inspection Limits and Test Method of Induced Voltages on Telecommunications Cables due to Electrification Process. Line Clear Arrangements Following Engineering Works in Axle Counter Areas – Line Clear Verification Process. Lineside Holt Axle Bearing Detectors	88 130 43 43 48 48 47 68 176 31 33 98 137 97 97 97 97 97 97 97 97 97 9
Intelligent Infrastructure Remote Condition Monitoring Process Introduction and Management of Lookout Operated Warning System (LOWS) Equipment Investigation of Signalling Equipment. IRSE Assessing Agency Network Rail Watford Isolation of Switching Stations at Electrical Control Room Boundaries to Comply with issue of Permits-to-work and Sanctions-for-test Certificates Issue of Safety Documentation for Work on 650/750/DC Apparatus Issue, Storage, Routine Inspection and Testing of Rubber Gloves Joining of Rails by Aluminothermic Welding. Landlord's Consent. Legionnaires' Disease — The Control of Legionella Bacteria in Water Systems Level Crossing Asset Inspection and Implementation of Minimum Action Codes Level Crossing Asset Inspection and Implementation of Minimum Action Codes Level Crossing Manager Competence Framework Level Crossing Manager Competence Framework Level Crossing Surface Systems. Level Crossing Surface Systems. Level Crossing Surface Systems. Level Crossing Train Detection Configuration Level Crossing Relays, Searchlight and Banner Signals. Life Management of Signalling Relays, Searchlight and Banner Signals. Life Management for Visual Track Inspection Limits and Test Method of Induced Voltages on Telecommunications Cables due to Electrification Systems. Line Clear Arrangements Following Engineering Works in Axle Counter Areas – Line Clear Verification Process. Line Side Telephones Product Specification Lineside Facilities For Safety. Lineside Hot Axle Bearing Detectors.	88 130 43 48 48 47 68 47 68 176 8 176 31 33 98 137 97 97 97 97 97 131 177 166 109 109 165 122 111 175
Intelligent Infrastructure Remote Condition Monitoring Process Introduction and Management of Lookout Operated Warning System (LOWS) Equipment Investigation of Signalling Equipment IRSE Assessing Agency Network Rail Watford Isolation of Suitching Stations at Electrical Control Room Boundaries to Comply with issue of Permits-to-work and Sanctions-for-test Certificates Isolation of Suitching Stations at Electrical Control Room Boundaries to Comply with issue of Permits-to-work and Sanctions-for-test Certificates Issue of Safety Documentation for Work on 650/750 VDC Apparatus Issue, Storage, Routine Inspection and Testing of Rubber Gloves Joining of Rails by Alumiothermic Welding Landlord's Consent. Legionnaires' Disease — The Control of Legionella Bacteria in Water Systems Level Crossing Administration Level Crossing Asset Inspection and Implementation of Minimum Action Codes Level Crossing Maset Policy Level Crossing Maset Policy Level Crossing Maset Policy Level Crossing Maset Policy Level Crossing Surface Systems Level Crossing Train Detection Configuration Level Crossing Surface Systems Level Crossing Train Detection Configuration Level Crossing Surface Systems Level Crossing Surface Systems Level Crossing Surface Systems Level Crossing Surface Mathematican on Fleenomunications Cables due to Electrification Systems Limits and Test Method of Induced Voltages on Telecommunications Cables due to Electrification Process. Line Side Tealphones Product Specification Lineside Facilities For Safety Lineside Facilities For Safety Lineside Hot Axle Bearing Detectors. Lineside Facilities For Safety Lineside Hot Axle Bearing Detectors. Lineside Hot Axle Bearing Detectors. Lineside Vegetation Management Manual Loading and Securing of Infrastructure Traffic.	88 130 43 48 48 47 68 176 176 31 33 98 137 97 97 97 97 97 97 131 177 166 109 165 122 121 175 101
Intelligent Infrastructure Remote Condition Monitoring Process Introduction and Management of Lookout Operated Warning System (LOWS) Equipment Investigation of Signalling Equipment IRSE Assessing Agency Network Rail Watford Isolation of Signalling Stations at Electrical Control Room Boundaries to Comply with issue of Permits-to-work and Sanctions-for-test Certificates Issue of Safety Documentation for Work on 650/750/DC Apparatus Issue of Safety Documentation for Work on 650/750/DC Apparatus Issue, Storage, Routine Inspection and Testing of Rubber Gloves Joining of Rails by Aluminothermic Welding Landlord's Consent. Legionnaires' Disease — The Control of Legionella Bacteria in Water Systems Level Crossing Asset Inspection and Implementation of Minimum Action Codes Level Crossing Asset Inspection and Implementation of Minimum Action Codes Level Crossing Asset Inspection and Implementation of Minimum Action Codes Level Crossing Manager Competence Framework. Level Crossing Surface Systems Level Crossing Train Detection Configuration Level Crossing Surface Systems Level Crossing Surface Systems Level Crossing Surface Systems Level Crossing Surface Systems Level Crossing Surface Systems Life Management of Signalling Relays, Searchlight and Banner Signals. Lighting Requirements for Visual Track Inspection Limits and Test Method of Induced Voltages on Telecommunications Cables due to Electrification Systems Line Clear Arrangements Following Engineering Works in Axle Counter Areas – Line Clear Verification Process. Lineside Hot Axle Bearing Detectors. Lineside Hot Axle Bearing Detectors.	88           130           43           68           176           31           33           98           137           97           98           178           99           97           131           176           178           99           97           131           177           166           109           165           122           111           175           101
Intelligent Infrastructure Remote Condition Monitoring Process	88           130           43           68           176           31           98           137           97           98           178           99           97           131           176           165           122           111           175           101           68
Intelligent Infrastructure Remote Condition Monitoring Process	88           130           43           68           176           31           98           137           97           98           178           99           97           131           176           165           122           111           175           101           68
Intelligent Infrastructure Remote Condition Monitoring Process	88           130           43           68           47           68           176           31           98           137           97           98           178           99           97           131           177           166           109           165           122           111           175           101           101           68
Intelligent Infrastructure Remote Condition Monitoring Process	88           130           43           68           47           68           176           31           98           137           97           98           178           99           97           131           177           166           109           165           122           111           175           101           101           68
Intelligent Infrastructure Remote Condition Monitoring Process	88           130           43           68           47           68           176           31           33           98           137           97           98           178           99           97           131           177           166           109           165           122           111           175           101           68           777
Intelligent Infrastructure Remote Condition Monitoring Process	88           130           43           68           176           133           98           137           97           98           178           99           97           131           177           166           109           165           122           111           175           101           68           177           60           170
Intelligent Infrastructure Remote Condition Monitoring Process	88           130           43           68           176           313           98           137           97           98           178           99           97           131           176           165           122           111           175           101           101           68           177
Intelligent Infrastructure Remote Condition Monitoring Process	88           130           43           68           176           88           176           98           137           97           98           137           97           131           178           99           97           131           176           165           122           111           175           101           60           170           60           170           77
Intelligent Infrastructure Remote Condition Monitoring Process. Introduction and Management of Lookout Operated Warning System (LOWS) Equipment	88           130           43           68           47           68           176           31           33           98           137           97           98           178           99           97           131           177           166           109           165           122           111           175           101           101           101           161           175           101           177           60           177           60           77           177
Intelligent Infrastructure Remote Condition Monitoring Process Introduction and Management of Lookout Operated Warning System (LOWS) Equipment Investigation of Signalling Equipment. IRSE Assessing Agency Network Rail Watord Isolation and Earthing Instructions for Cauldwell Depot TSC Isolation of Earthing Instructions for Cauldwell Depot TSC Isolation of Earthing Instructions for Cauldwell Depot TSC Isolation of Switching Stations at Electrical Control Room Boundaries to Comply with issue of Permits-to-work and Sanctions-for-test Certificates Issue of Safety Documentation for Work no 650/750/DC Apparatus Issue, Storage, Routine Inspection and Testing of Rubber Gloves Joining of Rails by Aluminoting Toto of Legionella Bacteria in Water Systems Level Crossing Asset Inspection and Implementation of Minimum Action Codes Level Crossing Asset Policy Level Crossing Manager Competence Framework Level Crossing Manager Competence Framework Level Crossing Dedestal Truinoin Bolts Level Crossing Surface Systems. Level Crossing Design Handbook Life Management of Signalling Relays. Searchlight and Banner Signals. Life Signalling Relays. Searchlight and Sancer Signalling Relays. Life Signalling Relays. Searchlight and Sancer Signalling Relays. Life Signalling Relays. Life Signalling Relays. Searchlight And Kander Counter Areas – Line Clear Verification Process. Line Side Telephones Product Specification Limits and Test Method of Induced Voltages on Telecommunications Cables due to Electrification Systems. Lineside Hot Axte Bearing Detectors Lineside Vegrati	88           130           43           68           47           68           176           31           33           98           137           97           98           178           99           97           131           177           166           109           165           122           111           175           101           68           77           60           170           189           77           77           77           77
Intelligent Infrastructure Remote Condition Monitoring Process Introduction and Management of Lookout Operated Warning System (LOWS) Equipment Investigation of Signalling Equipment	88           130           43           68           176           177           98           137           97           98           178           99           97           131           177           98           178           99           97           165           121           177           166           109           165           121           177           60           170           189           77           81           113
Intelligent Infrastructure Remote Condition Monitoring Process. Introduction and Management of Lockout Operated Warning System (LOWS) Equipment Investigation of Signalling Equipment. IRSE Assessing Agency Network Rail Watord . Isolation and Earthing Instructions for Cauldwell Depot TSC Isolation of Earthing Instructions for Cauldwell Depot TSC Isolation of Switching Stations at Electrical Control Room Boundaries to Comply with issue of Permits-to-work and Sanctions-for-test Certificates Issue of Safety Documentation for Work on 650/750/UCA Apparatus Issue of Safety Documentation for Work on 650/750/UCA Apparatus Issue, Storage, Routine Inspection and Testing of Rubber Gloves Joining of Raits by Alwinionto for Work on 650/750/UCA Apparatus Landiord's Consent. Legionnaires' Disease — The Control of Legionella Bacteria in Water Systems Level Crossing Administration Level Crossing Administration Level Crossing Administration Level Crossing Manager Competence Framework Level Crossing Manager Competence Framework Level Crossing Padestal Truinoin Bolts Level Crossing Surface Systems. Level Crossing Design Handbook . Life Management of Signalling Relays. Searchlight and Banner Signals. Life Management of Signalling Relays. Searchlight And Relays and Relay	88           130           43           68           176           131           33           98           137           97           98           137           97           131           178           99           97           131           175           101           165           122           111           175           101           60           170           189           77           81           177           60           170           189           77           81           113           113

Noistean an Alland Country of Line Environment		
Maintenance of Mark I Overhead Line Equipment		
Maintenance of Mark Illa Overhead Line Equipment		
Maintenance of Mark IIIb Overhead Line Equipment		
Maintenance of Negative Traction Cables and Bonding for DC Conductor Rail Systems	!	51
Maintenance of Positive Conductor Rail and Traction Cables for DC Conductor Rail Systems		
Maintenance of Telecommunications Equipment		
Maintenance of Track Assets.		
Maintenance Specification for Electrification Distribution Equipment		56
Maintenance Specification for Fixed Plant Equipment		55
Maintenance Timesheet process		
Major Infrastructure Changes – the Provision of Staff Briefing Material to Train Operators	1(	04
Manage Risk of Extended Closure Times at Automatic Level Crossings		
Management and Control of Projects by the OCR Team		
Management of a Problem Statement		
Management of Amey 3rd Line HABD Support Contract	8	80
Management of Asset Data and Information in the Rail Vehicle Asset Register		24
Management of Basic Visual Inspection	18	85
Management of Broken Rails		
Management of Building Services		
Management of Cable & Wire Insulation		
Management of Coal Mining Subsidence Affecting Track Infrastructure		86
Management of Cold Weather Precautions (Track)		86
Management of Contractors		
Management of Data from Logging Systems & Event Recorders	1/	51
Management of Data hom Logging Systems & Event Recorders		50
Management of Defective Cables		50
Management of Disconnections that Affect Signalling Equipment		
Management of Earthworks Manual		
Management of ERTMS National Identities	14	43
Management of Escalator and Moving Walk Assets		26
Management of Existing Ancillary Structures		
Management of Existing Bridges and Culverts		
Management of Existing Buildings and Station Structures		
Management of Existing Retaining Walls		25
Management of Hot Weather Precautions (Track)		86
Management of Incidents Involving Damage to the OLE		
Management of Industrial Rail Vehicles		12
	······	13
Management of Infrastructure Records		
Management of Isolation, Re-sets & Restoration On Axle Counter Equipment		
Management of Lift Assets		25
Management of M&EE Safety Related Event Reports		56
Management of Maintenance and Change for Railbound Vehicles and On Track Plant		
Management of Maintenance Work Within a Worksite to Prevent a Possession Overrun		Q1
Management of Manual Handling Risk		
Management of Manual Ultrasonic Weld Testing		
Management of Occupational Road Risk Policy		20
Management of Operational Signalling Equipment Involved in Wrong Side Failures and Incidents		51
Management of Pan 8 and Lockspiked Track	1	72
Management of Permanent Way Inspections		
Management of Permanent way inspections.		85
Management of Power Supplies to Telecomms Equipment		70
Management of Rail Defects		86
Management of Rail Stress and Critical Rail Temperatures		86
Management of Rail Welding		
Management of Rail Sulfrasonically Tested by the Ultrasonic Test Unit (UTU)		
Management of Rais officially rested by the official offi	10	00
Management of Reports of Safety Related Geotechnical Incidents		
Management of Reports on Bridge Strikes		33
Management of Request for Extended DC Feeding Arrangements	(	67
Management of Responses to Extreme Weather Conditions at Structures, Earthworks and Other Key Locations	18	84
Management of Right On Arrival and Repeat Signal Failures		
Management of Risk Arising from Deferred Renewals		
Management of Risk Arising from Deferred Renewals (Track)		
Management of Risk at User Worked Level Crossings Equipped with Power Gate Openers (POGOs) or with Barriers and Miniature Stop Lights (MSLs)		
Management of Rule Book Change	1(	05
Management of Safety Related Reports for Signalling and Telecoms Failures		
Management of Safety Related Reports for Signalling Failures Appendix.		
Management of Short-term Network Change		
Management of Signal Relay Reservicing		
Management of Signalling and Communication Systems	13	31
Management of Signalling Defects	1	50
Management of Signalling Maintenance Diagrams	1	50
Management of Signalling Power Supplies		
Management of Signalling Wood Side Failures		
Management of SINCS Records for Telecoms Assets		
Management of Spoken Safety Communication		
Management of Structures		26
Management of the Control and Calibration of Inspection, Measuring and Test Equipment		
Management of the Risk of Bridge Strikes		
Management of the Risk of Bridge Strikes from Road Vehicles and Waterborne Vessels		
Management of Third Party Complaints		
Management of Tight Clearances and Track Position		
Management of Tight Clearances and Track Position		86
Management of Track Assets		
Management of Track Geometry Recording and Remedial Actions		
Management of Tunnels		
5		
Management of Warnings and Alarms Received from Trackside Pantograph Monitoring Equipment	4	49
Management of Water Supply		35

Managing Bridge Strike Incidents - Good Practice Guide for Bridge Strike Nominees	2	35
Managing Claims Within Maintenance Organisation		
Managing Complaints About Pigeons		
Managing Environmental and Social Impact of Noise and Vibration		
Managing Health and Safety in Construction (Application of the Construction (Design and Management) Regulations to Network Rail)		
Managing Treatmand Salety in Construction (Application of the Construction (Design and Management) (Vegulations to Network (Nair)		
Managing the Potential Effects of Coal Mining Subsidence		
Managing the Raising / Removing of Track Speed Restrictions and Inspecting the Line After Track Engineering Work	18	35
Managing the Risks to the Railway from Landfill Operations	è	33
Manual for the Principles of Operational Simulation		
Marking of Track for Stoneblowing Machines		
Marking of Track for Tamping Machines		
Mechanical Locking Handbook		
Medium-term Works Planning in Infrastructure Maintenance	8	32
Message Handling and Data Transmission Requirements Between Processor Based Systems	12	28
Metadata for Documents and Records		
Methodology for the Demonstration of Compatibility with 50Hz Double Rail Track Circuits		
Methodology for the Demonstration of Compatibility with 50Hz Single Rail Track Circuits		
Methodology for the Demonstration of Compatibility with 3012 Single Kail Hack Circuits.		
Methodology for the Demonstration of Compatibility with FA2600 Track Circuits on the DC Railway		
Methodology for the Demonstration of Compatibility with HVI Track Circuits on the De Railway		
Methodology for the Demonstration of Compatibility with Lineside Equipment		
Methodology for the Demonstration of Compatibility with Route Relay and Solid State Interlockings		
Methodology for the Demonstration of Compatibility with Telecoms Systems		
Methodology for the Demonstration of Compatibility with TI 21 Track Circuits		
Methodology for the Demonstration of Compatibility with TPWS Trackside Equipment		
Methodology for the Demonstration of Compliance with Single Rail Reed Track Circuits on the AC Railway		
Methodology for the Demonstration of Electrical Compatibility with DC (AC-immune) Track Circuits		
Methodology for the Demonstration of Electrical Compatibility with Double Rail Reed Track Circuits on the DC Railway		
Methodology for the Demonstration of Electrical Compatibility with Reed FDM Systems on the AC and DC Railways		
Methodology for the Demonstration of Electrical Compatibility with Train Detection Systems on the Act and Do Rahways		
Methodology for the Determination of Interaction with Neighbouring Railways		
o, o o ,		
Miniature Stop Light Unit		
Mining Manual		
Mitigation of Point Run Throughs Within Engineering Worksites – Points Stop Equipment (PSE) Process		
Mobile Wheel Reprofiling Machines		
Model Clauses for Civil Engineering Works	2	28
Modular Signalling Handbook	14	12
Monitoring of Spoken Safety Communications	8	30
Monitoring Track Over or Adjacent to Construction Works	3	30
National Asset Protection and Optimisation Delivery Framework		
National Operating Procedures Index		
NDS Process for the Management of Fatigue and Working Hours for Employees Undertaking Safety Critical Work		
Network Capability Management Procedure		
Network Operations Non-Operations Staff Management Self Assurance Procedure		24
Network Rail Asset Management Policy – Telecommunications Engineering		
Network Rail Asset Management Policy – Telecommunications Engineering		
Network Rail Assurance Panel Processes		
Network Rail Business Continuity Management		
Network Rail National Emergency Plan		
Network Rail Requirements	9	<del>)</del> 2
Network Rail Requirements Manual	9	Э4
Network Rail Risk Policy		
Network Rail Security Manual		
New Starters Mentoring (Passport Scheme)		
Non-intrusive Earth Leakage Test Adapter for Reed FDM Systems.		
Notification of Energisation of New AC and DC Electrified Lines		
NR 56V Standardised S&C - Assembly and Maintenance NR 60 Mark 2 Standardised S&C – Assembly and Maintenance		
Oak Keys For Bullhead Rail		
OCR Incident Support for LNW Route E&P Engineers		
OCR Team Materials Process		
Office Telephone System Installations		
OLE Seasonal Preparation Response for Extreme Weather	5	52
On-Track Machines (OTMs) Driver and Operations Standards Manual		)2
Operating & Maintaining Escalator Trolleys at London Victoria		
Operation and Maintenance of Non-intrusive Earth Leakage Test Adapter for Reed FDM Systems Produced to Specification EDS 01/96 MOD State 3		19
Operation and Use of Railbound Vehicles and On-track Plant		
	12	26
	12 11	26 11
Operational Concentrator System (OCS)	12 11 	26 11 51
Operational Concentrator System (OCS) Operational Property Design Manual		26 11 51 36
Operational Concentrator System (OCS) Operational Property Design Manual Overhead Condition Renewals (OCR) - Allocation Design		26 11 51 36 79
Operational Concentrator System (OCS) Operational Property Design Manual Overhead Condition Renewals (OCR) - Allocation Design Overhead Contact System Design Specification		26 11 51 36 79 57
Operational Concentrator System (OCS) Operational Property Design Manual Overhead Condition Renewals (OCR) - Allocation Design Overhead Contact System Design Specification Overhead Line Equipment as Installed Data Records		26 11 36 79 57 48
Operational Concentrator System (OCS) Operational Property Design Manual Overhead Condition Renewals (OCR) - Allocation Design Overhead Contact System Design Specification Overhead Line Equipment as Installed Data Records. Overhead Line Equipment Campaign Changes		26 11 36 79 57 48 53
Operational Concentrator System (OCS)         Operational Property Design Manual         Overhead Condition Renewals (OCR) - Allocation Design.         Overhead Contact System Design Specification.         Overhead Line Equipment as Installed Data Records.         Overhead Line Equipment Campaign Changes.         Overhead Line Work Instructions	12 11 11 16 33 77 5 5 4 4 5 6 6	26 11 51 36 79 57 48 53 51
Operational Concentrator System (OCS) Operational Property Design Manual Overhead Condition Renewals (OCR) - Allocation Design Overhead Contact System Design Specification Overhead Line Equipment as Installed Data Records. Overhead Line Equipment Campaign Changes	12 11 11 16 33 77 5 5 4 4 5 6 6	26 11 51 36 79 57 48 53 51
Operational Concentrator System (OCS)         Operational Property Design Manual         Overhead Condition Renewals (OCR) - Allocation Design.         Overhead Contact System Design Specification.         Overhead Line Equipment as Installed Data Records.         Overhead Line Equipment Campaign Changes.         Overhead Line Work Instructions		26 11 51 57 48 53 51 28
Operational Concentrator System (OCS)         Operational Property Design Manual         Overhead Condition Renewals (OCR) - Allocation Design.         Overhead Contact System Design Specification         Overhead Line Equipment as Installed Data Records.         Overhead Line Equipment Campaign Changes.         Overhead Line Work Instructions.         Overlay Miniature Stop Light Equipment Specification.		26 11 51 36 79 57 48 53 51 28 70
Operational Concentrator System (OCS)         Operational Property Design Manual         Overhead Condition Renewals (OCR) - Allocation Design.         Overhead Contact System Design Specification         Overhead Contact System Design Specification.         Overhead Line Equipment as Installed Data Records.         Overhead Line Equipment Campaign Changes         Overhead Line Work Instructions         Overhead Miniature Stop Light Equipment Specification.         Overview of Electromagnetic Coupling Between Traction Systems and Telecommunications Cables         Paired Core Compound Filled Supervisory Cable.		26 11 51 56 79 57 48 53 57 48 53 51 28 70 51
Operational Concentrator System (OCS)         Operational Property Design Manual         Overhead Condition Renewals (OCR) - Allocation Design.         Overhead Contact System Design Specification.         Overhead Line Equipment as Installed Data Records.         Overhead Line Equipment Campaign Changes         Overhead Line Work Instructions         Overhead Line Work Instructions         Overlay Miniature Stop Light Equipment Specification.         Overview of Electromagnetic Coupling Between Traction Systems and Telecommunications Cables         Paired Core Compound Filled Supervisory Cable.         PAN (Project Advice Note) Register		26 11 51 56 79 57 48 57 57 48 57 57 48 57 57 48 57 57 48 57 57 48 57 57 48 57 57 48 57 57 48 57 57 48 57 57 57 57 57 57 57 57 57 57 57 57 57
Operational Concentrator System (OCS)         Operational Property Design Manual         Overhead Condition Renewals (OCR) - Allocation Design.         Overhead Contact System Design Specification         Overhead Line Equipment as Installed Data Records.         Overhead Line Equipment Campaign Changes         Overhead Line Work Instructions         Overlay Miniature Stop Light Equipment Specification.         Overlay Miniature Stop Light Equipment Specification.         Overview of Electromagnetic Coupling Between Traction Systems and Telecommunications Cables         Paired Core Compound Filled Supervisory Cable.         PAN (Project Advice Note) Register .         Pearlitic Rails	12 11 11 16 3 7 7 5 5 6 6 12 17 17 17 17 17 17 17 17 17 12 12 12 12 11 16 16 16 16 16 16 16 16 16	26 11 51 56 79 57 48 53 57 48 53 51 28 70 51 37 77
Operational Concentrator System (OCS)         Operational Property Design Manual         Overhead Condition Renewals (OCR) - Allocation Design.         Overhead Contact System Design Specification.         Overhead Line Equipment as Installed Data Records.         Overhead Line Equipment Campaign Changes.         Overhead Line Work Instructions.         Overhead Line Stop Light Equipment Specification.         Overhead Line Stop Light Equipment Specification.         Overhead Line Stop Light Equipment Specification.         Overview of Electromagnetic Coupling Between Traction Systems and Telecommunications Cables         Paired Core Compound Filled Supervisory Cable.         PAN (Project Advice Note) Register .         Pearlitic Rails.         Peer Reviews of Project and Programme Delivery .	12 11 16 5 5 5 6 6 6 6 6 7 7 7 7 7 7 7 12 12 12 12 12 12 12 12 12 12 12 12 12	26 11 51 57 57 57 57 57 57 57 57 57 57 57 57 57
Operational Concentrator System (OCS)         Operational Property Design Manual         Overhead Condition Renewals (OCR) - Allocation Design.         Overhead Contact System Design Specification         Overhead Line Equipment as Installed Data Records.         Overhead Line Equipment Campaign Changes.         Overhead Line Work Instructions         Overhead Line Uppment Stop Light Equipment Specification.         Overhead Line Uppment Coupling Between Traction Systems and Telecommunications Cables         Paired Core Compound Filled Supervisory Cable.         PAN (Project Advice Note) Register         Pearlitic Rails.         Peer Reviews of Project and Programme Delivery         Periodic Inspection and Testing of Electrical Installations, Appliances and Equipment.	12 11 16 3 5 5 5 5 5 5 5 5 5 5 5 5 5 5 5 5 5 5	26 11 51 57 57 57 57 57 57 57 57 57 57 57 57 57
Operational Concentrator System (OCS)         Operational Property Design Manual         Overhead Condition Renewals (OCR) - Allocation Design.         Overhead Contact System Design Specification         Overhead Line Equipment as Installed Data Records.         Overhead Line Equipment Campaign Changes.         Overhead Line Work Instructions.         Overhead Line Stop Light Equipment Specification.         Overhead Line Work Instructions.         Overhead Conduct Coupling Between Traction Systems and Telecommunications Cables.         Paired Core Compound Filled Supervisory Cable.         PAN (Project Advice Note) Register         Peer Reviews of Project and Programme Delivery.         Peer Reviews of Project and Programme Delivery.         Periodic Inspection and Testing of Electrical Installations, Appliances and Equipment.         Permanent Speed Restrictions Fitted with TPWS	12 11 16 16 17 17 17 17 17 17 17 17 17 17 17 17 17	26 11 61 67 67 67 67 67 67 67 67 67 67 67 67 77 67 77 64 77 79 49 57
Operational Concentrator System (OCS)         Operational Property Design Manual         Overhead Condition Renewals (OCR) - Allocation Design.         Overhead Contact System Design Specification         Overhead Line Equipment as Installed Data Records.         Overhead Line Equipment Campaign Changes.         Overhead Line Work Instructions         Overhead Line Uppment Stop Light Equipment Specification.         Overhead Line Uppment Coupling Between Traction Systems and Telecommunications Cables         Paired Core Compound Filled Supervisory Cable.         PAN (Project Advice Note) Register         Pearlitic Rails.         Peer Reviews of Project and Programme Delivery         Periodic Inspection and Testing of Electrical Installations, Appliances and Equipment.	12 11 16 16 17 17 17 17 17 17 17 17 17 17 17 17 17	26 11 51 57 57 57 57 57 57 57 57 57 57 57 57 57

		~~
Piling Adjacent to the Running Line	9	93
Planned Assurance Inspections and Site Surveillance		
Planned General Safety Inspections		
Planning and Control of Steam Locomotive Operation	1(	90
Planning and Delivering Safe Work - Implementation Principles for Infrastructure Projects	12	24
Planning and Managing Construction Work	12	21
Planning and Scheduling Manual		
Planning of Engineering Access & NDS-Supplied Resource for Infrastructure Maintenance Delivery Units		
Planning of On-track Machines	15	87
Planning of Overhead Line Condition Renewals		
Planning, Design and Construction of Undertrack Crossings		
Plant and Traction and Rolling Stock Policy		
Plant Product Acceptance Process		
Plant Product Introduction Process		
Plastic Ferrules	17	74
Platform Components and Prefabricated Construction Systems	3	32
Platform Extensions	3	33
Points General – Supplementary Drives – Mechanical	15	52
Policy on Working Safely	12	20
Policy on Working Safely in the Vicinity of Buried Services	15	58
Policy Requirements for Electrical Power Assets		
Portable 25 kV Earths and Earth Continuity Jumpers		
Portable DC Short Circuiting Devices		
Portfolio Integration Manual		
Positioning and Labelling of Lineside Telephones		
Possession of the Line for Engineering Work Delivery Requirements		
Post-work Activities Following Works Using On-track Maintenance Machines		
Power Supply Outage Management		
Preparation for use of On-track Machines		
Preparation of Site Specific Method Statement for Rail Delivery	18	39
Preparation or Modification of Comprehensive Track Diagrams	e	61
Preventative and Corrective Maintenance of Lever Frames		
Preventative and Corrective Maintenance of Mechanical Signalling Wire Runs and Rodding	12	26
Preventative Maintenance of Signalling Assets		
Prevention of Pollution to Land and Water	7	71
Prevention Through Engineering and Design (PtED) Policy		
Preventive Maintenance of Operational Plant, 25kV Distribution, ETE and ETM Assets	7	78
Preventive Maintenance of Operational Telecoms Assets		
Primary PCM Multiplex Equipment		
Principal Contractor Licensing Scheme		
Principal Supply Point (DNO + DG) Specification		
Principles for Operational Telecommunications, Signalling and E&P Sub-Access Internet Protocol Networks		
Principles, Timescales and Functional Responsibilities for Engineering Work, Access and Heavy Resource Planning	10	20
Prioritisation of Signal Engineering Equipment Defects	10	27
Procedure and Competence Requirements for Persons Undertaking Works in the Vicinity of High Voltage Cables		
Procedure and Competence Requirements for Persons ondertaking works in the vicinity of Figh Voltage Cables		
Procedure for the Requisitioning of Railway Spares		00
Process for Closing or Downgrading Public Level Crossings		
Process for Cold-expanding Existing Fishbolt Holes by the Split Sleeve Method Using FTI Tooling and Consumables		
Process for Cold-expanding New Fishbolt Holes by the Split Sleeve Method Using FTI Tooling and Consumables	17	73
Process for Management of Signal Engineering Technical Instructions and Notice Boards		
Process for Managing Telecoms Software/Hardware Changes		
Process for the Creation of New or Revised Maintenance Regimes Using Reliability Centred Maintenance (RCM)	7	77
Process for the Disconnection and at Risk Process for Telecom Bearer Circuits and Systems		
Process for the Management of Safety Related Reports for Telecoms Failures		
Product Design for Reliability		
Product Specification - Cable Glands for use in Class II Based Signalling Power Distribution Systems		
Product Specification - Flexible Conduits for Class II Based Signalling Power Distribution Systems	14	44
Product Specification - Plug Couplers for Connection of Cables to Lineside Signalling Equipment	14	41
Product Specification for an Obstacle Detection System at Level Crossings	9	97
Product Specification for AzLM Axle Counter Cable		
Product Specification for Connectors and Joints for Signalling Power Cables		
Product Specification for Distribution Interface Transformer Assemblies (DITA) for Signalling Power Distribution Systems		
Product Specification for Functional Supply Points (FSP)		
Product Specification for Fused Isolators	{	50
Product Specification for High Voltage Cables and Accessories for Traction Supplies	{	50
Product Specification for National Procurement of OLE Components		
Product Specification for Polymeric Insulators for Top-Contact Conductor Rails		
Product Specification for Power Transformers for Signalling Systems		
Product Specification for Signalling Power Distribution Cables		
Product Specification for Standby Diesel Generators for Signalling Supplies.		
Product Specification For Telecoms Jumper Wire		
Product Specification for UMTS, GSM and GSM-R Modems		
Product Specification for Uninterruptible Power Supplies (UPS)		
Product Specification for Wireless Connectivity Solutions		
Production and Maintenance of Training and Assessment Solutions		
Production and Maintenance of Training and Assessment Solutions		
Production of Comprehensive Track Diagrams and Operations Diagrams		
Project Advice Note (PAN) Process		
Project Advice Note (PAN) Process. Project Procedure for Land Negotiations (Temporary and Permanent)		
Project, Programme and Portfolio Management (P3M) Framework Policy		
Project, Programme and Portfolio Management (P3M) Framework Policy Project, Programme and Portfolio Management (P3M), Commercial and Engineering Functions Assurance		
Project, Programme and Portiolio Management (P3M), Commercial and Engineering Functions Assurance Property Clearance Process		
Protected Sites and Species Management		
Protecting Railway Assets During Vegetation Work		
Protection Standards and Methods of Calculation for 25kV AC Electrified Lines	r	าล

Provision and Risk Management of Level Crossings	c	7
Provision of Isolation, Earthing and Indication Facilities Where Local Isolations are Permitted on AC Electrified Lines		10
Provision of isolation, Earthing and indication Facilities where Cocar isolations are Permitted on AC Electrined Lines	4	10
Provision of Off-Grid Power Supply for Signalling and Level Crossings		
Provision of Track Category and Traffic Data - Work Instruction	15	68
Qualification and Certification of NDT Personnel Written Practice – Ultrasonic Testing	17	'2
Quality Assurance in Training & Assessment	4	13
Quality Assurance of Training & Assessment Organisations		
Quantitive Cost Risk Assessment (QCRA) for Project, Programme and Portfolio Delivery		
Quantitive Schedule Risk Assessment (QSRA) for Project, Programme and Portfolio Delivery		
R22 Refrigerant Systems – Phasing out		
Radio Mast Lightning Protection and Earthing Systems	16	<u>ک</u> ز
Radio Structure Inspections and Maintenance of Antenna Systems and Feeders		
Rail Anchors		
Rail Clamp Point Lock Performance Specification for the Microswitch with Independent Contacts		
Rail Delivery and Recovery		
Rail Delivery and Recovery Systems Overview	10	)0
Rail Failure Handbook	17	'3
Rail Friction Management		
Rail Grinding Through Obstacles and Lineside Furniture Areas (In Traffic)	10 0	22
Tail Containg - Detaction Caleria	ں م	20
Rail Testing – Detection Criteria		
Rail Testing: Non-ultrasonic Procedures	17	3
Rail Testing: Portable Ultrasonic Equipment	17	΄3
Rail Vehicle Welding	11	6
Rail, Baseplate and Under-Sleeper/Bearer Pads	17	76
Railway Ballast and Stoneblower Aggregate	17	Za
Railway Crime Risk Management		
Railway Crossings		
Railway Operational Code Implementation, Variation and Review Process	10	)4
Railway Signalling Cable	12	28
Recording Method for DC Safe Setting Calculations	6	10
Recording method for DC Sale Setting Calculations		
	10	10
Recording Spoken Safety Critical Communications between Possession Management and Engineering Trains / On-Track Plant Drivers when Working in		
Possessions and Worksites	10	)5
Records Management	7	'6
Records Management of Health and Safety Files		
Recycling and Reuse of Switches & Crossings		
Reed Type RT Track Circuits		
Refurbishment of Switches and Crossings		
Refurbishment of Underfloor Wheel Lathes	11	2
Re-gauging of Switch Units – Field Face to Field Face Method	18	38
Reinstatement of Absolute Track Geometry (ATG) West Coast Main Line (WCML) Routes		
Reliability Centred Maintenance of Signalling Equipment	1/	16
Remaining General Maintenance of Orginaling Equipment	14	20
Removal of Howells BR985 (Mk2) Re-Engineered Hydraulic Level Crossing Barrier Packs	9	19
Renewals Workbank Management	17	8
Repair of Concrete Bearer and Sleeper Fastening Systems and Bearer Joints	18	39
Reporting and Investigation Manual	11	8
Reporting of Electric Track Equipment Defects	6	50
Reporting of Permanent Way Failures and Incidents		
Reporting of Structures and Operational Property Safety Related Events		
Reporting of Track Unit Rates (part of the Network Rail Cost Analysis Framework)	9	15
Requirement for Powered Point Operating Equipment		
Requirement Specification for "Signals On" Controls for SSI Schemes	12	26
Requirement Specification for a Barrier Operation Relay for L.C. Barriers		
Requirement Specification for a SSI Technician's Terminal		
Requirement Specification for an IECC System Monitor Terminal		
Requirement Specification for Performance of Long Range Colour Light Signals		
Requirement Specification for Performance of Position Light Signals	12	26
Requirement Specification for TDM Systems		
Requirements for an Asset Maintenance Process		
Requirements for Colour Light Junction Signalling.		
Requirements for Level Crossings		
Requirements for Maintenance of Trackwork in Depots by Depot Facility Operators	17	3
Requirements for Processes for Cold-expanding Fishbolt Holes by the Split Sleeve Method		
Requirements for TASS Infrastructure – Installation, Test and Maintenance	12	25
Requirements for TASS Infrastructure – System Description		
Requirements for TASS Infrastructure – System Design		
Requirements for the Operation of the Dynamic Track Stabiliser on or Adjacent to Structures		
Requirements for the Provision and Management of TASS Infrastructure Data		
Requirements for the Provision of SPAD Alarms at Signalling Control Centres		
Deguirements for the Weekly Operating Nation Deviating Nation and Level Operating Instructions (incl. Sectional Appendix)	10	)6
Requirements for the Weekly Operating Notice, Periodical Operating Notice and Local Operating Instructions (incl. Sectional Appendix)		
		10
Resistive Type Live Line Indicators		
Resistive Type Live Line Indicators		37
Resistive Type Live Line Indicators	4	37 17
Resistive Type Live Line Indicators	4 12	37 17 25
Resistive Type Live Line Indicators	4 12	37 17 25
Resistive Type Live Line Indicators	4 12 7	87 17 25 79
Resistive Type Live Line Indicators	4 12 7 15	87 17 25 79 54
Resistive Type Live Line Indicators	4 12 7 15 9	87 17 25 79 54 98
Resistive Type Live Line Indicators	4 12 7 15 9 19	37 17 25 79 54 98
Resistive Type Live Line Indicators	4 12 7 15 9 19 15	37 17 25 79 54 98 99 57
Resistive Type Live Line Indicators	4 12 7 15 9 19 15 8	37 47 25 79 54 98 99 57 33
Resistive Type Live Line Indicators	4 12 7 15 9 19 15 8	37 47 25 79 54 98 99 57 33
Resistive Type Live Line Indicators	4 12 15 15 19 15 8 9	37 47 25 79 54 98 99 57 33 92
Resistive Type Live Line Indicators	4 12 7 15 9 15 8 9 9	37 47 25 79 54 99 57 33 92 93
Resistive Type Live Line Indicators	4 12 7 15 9 19 15 8 9 9 9	37 47 25 79 54 99 57 33 99 57 33 92 93 31
Resistive Type Live Line Indicators	4 12 7 15 9 19 9 9 9 3 7	37         17         25         79         54         954         96         97         33         92         93         94         95         95         95         93         93         93         93         93         93         93         93         93         93         93         93         93         93         93         93         93
Resistive Type Live Line Indicators		37         147         25         79         54         954         957         33         97         33         97         93         97         93         97         93         97         93         93         97         93         97         93         97         93         97         93         97         93         97         93         97         93         97         93         93         93         93         93         93         93         93         93         93         93         93         93         93         93         93         93         93         93         94         95 </td

S&C System Specification for the Design of Switches and Crossings S&C Track Design Good Practice Guide	
Safe Working Practices When Working on or Near Signalling Equipment	
Safe Working Practices When Working on or Near Signalling Power Distribution Equipment Above 175 Volts	
Safety of People Working on or Near the Line	
Safety Procedure Manuals	
Safety Validation of Organisational Change Saw and Disc Cutting and Drilling of Rail	
Saw and Disc Cutting and Dining of Rait	
Scour Assessment of Bridges, Culverts and Retaining Walls	
Screening Conductor for the Immunisation of Telecommunications Cables	
Selection and Design of New and Upgraded Escalators and Moving Walk	
Selection and Design of New and Upgraded Lifts	
Sentinel Scheme Rules Serviceable Concrete Sleepers for use in Running Lines and Sidings	
Serviceable Concrete Steepers for use in Naming Lines and Sidings	
Sharing Framework for Information	
Short-term Works Planning in Infrastructure Maintenance	
Shunting Vehicles for use with Underfloor Wheel Lathe Facilities	
Signal Engineering Involvement in Civil Engineering Work	
Signal Maintenance Specifications	
Signal Overrun Risk Assessment - Gap Analysis Signal Sighting Assessment Process	
Signal Signing Assessment Process Signaller's Operating Guide for the use of the IECC Signalling Workstation	
Signalling and Level Crossing Product Specifications	
Signalling and Level Crossing Scheme Approval Process	
Signalling Asset Policy	
Signalling Cable Equivalent Sizes	
Signalling Centre Desks	
Signalling Design Handbook Signalling Equipment Affected by Emergency and Temporary Speed Restrictions	
Signalling Equipment Support Specification	
Signalling Equipment Workshop Engineering Notice (SIGWEN021) Signalling Relays	
Signalling Functional Power Loads Data Management	
Signalling Infrastructure Condition Assessment (SICA) Handbook	
Signalling Installation	
Signalling Maintenance Task Intervals	
Signalling Maintenance Testing Handbook Signalling Maintenance Vehicle Stock Check and Replenishment	
Signalling of Modular Switch and Crossing Renewals	
Signalling Power Circuit Principles	
Signalling Power Distribution Diagrams	
Signalling Power Distribution Equipment above 175 Volts	
Signalling Pre-Commissioning Verification Requirements.	
Signalling Principles Handbook Signalling Relays (SIGTAN020)	
Signalling Requirements for the Application Design & Management of Points	
Signalling Responsibilities for S&C Maintenance	150
Signalling Risk Assessment Handbook	
Signalling Scheme Plan Number Controls	
Signalling Scope of Work for Switch and Crossing Renewal Projects	
Signalling Works Test Specifications and Historical Test Value Data	
Signalling Works Testing Handbook.	
Signals Passed at Danger (SPAD) and Signal Reversions Affecting Trains SIGTAN008 Sangamo/Schlumberger Time Switches Used at Level Crossings	
SIGTAN008 Sanganu Schumberger Time Switches Osed at Level Crossings	
SIGTAN012 Cables and Wiring Used for Signalling Systems	
SIGTAN014 Mechanical Handbook	
SIGTAN015 Relay Plugboard Problems	
SIGTAN016 Westinghouse M3 Point Machine	
SIGTAN019 Westinghouse Signal Machines	
SIGTAN023 Signal Post Replacement Switches SIGTAN024 Signalling Control Panels	
SIGTAN024 Signaming Control Panels	
SIGTAN026 Track Circuit Equipment	
SIGTAN030 Earth Testing of Bus-bars	
SIGTAN032 Alignment of Colour Light Signals	
SIGTAN036 Test and Measurement Meters	
SIGTAN039 Signals (General)	
SIGTAN040 Train Protection Systems SIGTAN041 Battery Cells	
SIGTAN041 Battery Cells	
SIGTAN045 Power Supplies	
SIGTAN046 Treadles	
SIGTAN047 Points (General)	
SIGTAN048 TPWS Trackside Equipment	
SIGTAN050 Western Region Type Barrier Machine Hydraulic Ram-ram Pin Failure	
SIGTAN051 GEC FDM Reed Equipment	
SIGTAN052 TPWS in Radio Electronic Token Block (RETB) - Faulting Guidance SIGWEN003 GEC-GS HW Point Machine	
SIGWEN005 GLC-GS TW Form Machine	
SIGWEN007 BR843 Level Crossing Lifting Barriers	
SIGWEN008 Westinghouse Signal Machines	
SIGWEN008 Westinghouse Signal Machines SIGWEN011 BR817 Hydraulic Clamp Lock Power Packs SIGWEN014 Labelling of Signalling Equipment	

Silicone-Rubber Covered Primary Live Line Insulated Poles	{	50
Silver Migration		
SINCS (Šignalling) For Network Rail Fault Management	14	45
Single to Three Phase Converter Installations	6	60
Siting Requirements for Lineside Apparatus Housings		
Sittingbourne - Sheerness: Control and use of VHLC Local Control Panels		
Skills Assessment Scheme		
Special Inspection of AOCL/AOCL+B and ABCL Level Crossings Including Power Supplies		
Special Inspection of Architectural Features Attached to Station Building Assets		
Special Inspection of Ring Main Units		
Specialist Risk Assessment - COSHH for Functions other than Maintenance, Operations and Customer Services and the National Delivery Service (NDS) Specialist Risk Assessment - COSHH for Infrastructure Maintenance	12 •	24
Specialist Risk Assessment - COSHH For NDS Specialist Risk Assessment - Hand Arm Vibration		
Specialist Risk Assessment – New and Expectant Mothers		
Specialist Risk Assessment - Workplace Noise		
Specialist Risk Assessment COSHH		
Specification for 25 kV a.c. Earthing Pantographs and Interface with Vehicle (On Track Plant or Road Rail Vehicles)		
Specification for 25kV A.C. Disconnectors, Earthing Switches and Switches.		51
Specification for 25kV AC System Protection Calculations		47
specification for 415V and 440V Changeover Switchboards for DC Traction Substations		
Specification for 750V dc Switchgear		
Specification for Ancillary Wiring of Electrical Distribution Equipment on AC and DC Electrified Lines		46
Specification for Application of the IRSE Licensing Scheme		
Specification for B.T. Circuits – Procurement Requirements	16	66
Specification for Cable Troughing		
Specification for Calculation of Protection Settings for DC Circuit Breakers		
Specification for Class II Based Signalling Power Distribution Systems	14	44
Specification for Computer Aided Design	9	91
Specification for Computer Aided Design Formats for Electrification and Plant Documentation	4	49
Specification for Earthing and Bonding for Dollands Moor International Freight Yard	······ 4	48
Specification for High Voltage AC Cables, AC Traction Earthing and Bonding Cables DC Traction Cables, Pilot Cables and Associated Accessories		
Specification for Impedance Protection Relay for 650/750V DC Track Feeder Circuit Breakers Specification for Installation of Cable Routes Forming Part of The Traction Distribution System		
Specification for Network Rail Telecoms Systems Architecture, Technical Design and Test Assurance		
Specification for Optical Fible Network Design		
Specification For Point Interface Location		
Specification for Prefabricated and Modular Steel Housings for Electrical Distribution Equipment on DC Electrified Lines.		
Specification for Protection and Control Devices for Electrical Systems		
Specification for Rail Operating Centres		
Specification for Railway Pumping Installations		
Specification for Remote Control Equipment for Electrical Distribution Systems		
Specification for Secure Configuration and Management of Network Rail Telecom Internet Protocol (IP) Networks, Systems and Devices	16	65
Specification for Signal Sighting Assessment	13	30
Specification for Signalling Power Supplies	4	49
Specification for Station, Footpath, Bridleway, and User Worked Level Crossings	14	41
Specification for the Assessment and Certification of Protective Coatings and Sealants		
Specification for the Inspection and Minor Maintenance of Lineside S&T Cable Routes		
Specification for the Installation and Operation of Buffer Sections and Permanently Earthed Sections in AC Overhead Line Equipment		
Specification for the Maintenance of Analogue Transmission Systems		
Specification for the Maintenance of Cable Distribution Frames and Location Cases		
Specification for the Maintenance of CCTV Cameras		
Specification for the Maintenance of CCTV Monitoring Equipment.		
Specification for the Maintenance of CCTV Video Recorders.		
Specification for the Maintenance of DOO(P) CCTV, Guard-Assisted CCTV and DOO Mirror Systems		
Specification for the Maintenance of Electro-mechanical Concentrators		
Specification for the Maintenance of Electronic PABX Concentrators		
Specification for the Maintenance of GSM-R Radio BTS, BSC, TCU, Repeater & IVRS Equipment		
Specification for the Maintenance of Comment radio D10, D00, 100, repeated a Wro Equipment		
Specification for the Maintenance of Network Control Processor Systems		
Specification for the Maintenance of Radio Electronic Token Block Telecoms Equipment		
Specification for the Maintenance of Recorded Announcement Equipment.		
Specification for the Maintenance of Telecommunication Earths and Screening Systems	16	67
Specification for the Maintenance of Telecoms Copper Cables	16	62
Specification for the Maintenance of Telecoms Digital Transmission Systems		
Specification for the Maintenance of Telecoms Optical Fibre Cables	16	67
Specification for the Maintenance of UHF Spot Scheme and Marine Radio Systems		
Specification for the Preparation and Implementation of Train Describer System Parameter Tables		
Specification for the Welding of Transformer Tanks and Conservators During Manufacture		
Specification for Tyne and Wear Metro (Sunderland Extension) – OLE Maintenance		
Specification of Batteries and Battery Charging Equipment for Electrification Applications		
Specification of Low Voltage Electrical Installations on Railway Premises (Including Plugs, Sockets, Trailing Leads and Appliances)		
Specification of Maintenance Frequency and Defect Prioritisation of Overhead Line Electrification Equipment Specification of Security Palisade Fencing for Electrical Distribution Installations for AC and DC Electrified Lines		
Specification of Security Palisade Fencing for Electrical Distribution Installations for AC and DC Electrified Lines		
Specification of voltage resung of Figh voltage Electrical Distribution Equipment (including Cables) on AC and DC Electrified Lines		
Specification: Concrete Sleepers and Bearers		
Sponsor's Handbook		
SSI Applications Manual Contents		
SSI Configuration Guide		
SSI Hardware Problems		
SSI Long Line Link Telecommunications		
SSI Program and Data Problems		
SSI Technicians Manual	15	53

Standard for Replacement Components to be Used on Electrification Equipment	
Standard Maintenance Procedure: Ordering of Switch and Crossing Components	
Standard Specification for New and Upgraded Escalators	
Standard Specification for New and Upgraded Lifts	
Standards Challenge - Application Form	
Standby Power Supply Requirements for Telecommunications Equipment	
Station Design Manual	
Station Wayfinding Design and Assurance Procedure	
Steel Keys for Bullhead Rail	
Steel Sleepers	
Stock Rail Bolt Torque Application	
Storage, Installation & Testing of TSR & ESR AWS Magnets	
Strategic Design Manual Structural Expansion Joints - Design, Installation and Maintenance	
Structural Expansion Joints - Design, Installation and Maintenance	
Structures, Tunnels and Operational Property Examinations	
STS Concentrator Auto Line Card	
Supplementary Audible Warning Device (SAWD) for Footpath and Bridleway Level Crossing Systems Protected by a Whistle Board	
Supplementary Audible Warning Device (SAWD) Route Business Process	
Supplementary Audible Warning Devices (AWDs) at Footpath and Bridleway Level Crossings Protected by a Whistle Board	
Supplementary Point Drives and Detection	
Supplier Qualification Requirements	101
Supplier Quality Assurance (SQA)	
Supply and Maintenance of Personal Protective Equipment	
Supply Chain Operations, T&RS and OTM Engineering and Management Manual	
Supply of Optical Fibre Patchcord and Pigtail Assemblies	
Surveillance of Signal Engineering Activities	
Switch & Crossing Assemblies Switches and Crossings Recycling Process	
Switches and Crossings Recycling Process Synchronous Digital Hierarchy Multiplexing Equipment	
Target Earth Calculation Methodology for Signalling Power Systems.	151
Technical Audit Procedure for Plant and Traction and Rolling Stock	
Technical Competency Requirements for Design of Overhead Line Equipment	
Technical Requirements for High Voltage A.C. Switchgear used in Traction and Non-Traction Systems	
Technical Requirements for Transformers, Rectifiers, and Oil Containment Systems Used in A.C. & D.C. Electrification	
Telecom Cable and Route Installation	
Telecom Maintenance Testing & Fault Investigation Process	
Telecommunications Maintenance Work Instructions Handbook	
Telecommunications Optical Fibre Cable	
Telecoms Asset Management	
Telecoms Assurance and Compliance Telecoms Back Up Power Selection Guidance	
Telecoms Design	
Telecoms Installation	
Telecoms Lineside Copper Cable Enclosures	
Telecoms Network Terminating Points	
Telecoms Testing and Commissioning Procedure	
Temporary Insulating Covers for Network Rail Signalling Location Cases	
Temporary Vehicular Level Crossings and Temporary Increased use of Existing Level Crossings	
Testing and Commissioning of Telecommunications Equipment and Systems	
Testing for Drugs and Alcohol	
Testing Requirements – Operational Voice Recorders	
Testing Requirements – Public Emergency Telephone Systems	
Testing Requirements - Security CCTV	
Testing Requirements – Signal Box Concentrator Testing Telephones at Level Crossings	
The Application of the Observational Approach to the Design of Remedial Works to Earthworks	
The Assessment of Underbridge Capacity	
The Collection and Recording of E&P Condition Data	
The Definition and Review of Maintenance Compliance Indicators	
The Design of Car Parks for Railway Stations and Depots	
The Installation and Maintenance of Stretcher Bars	
The Installation of Electric Point Heating	70
The Installation of Switching Station Slab Foundation Bases	
The Maintenance of Processor Controlled Concentrators	
The Management of Buildings and Civils Infrastructure	
The Management of Heat Related Emergency Restrictions of Speed Resulting from High Air Temperatures	
The Management of Rail Defect Removal Timescales The Management of Structures	
The Management of the Movement of Abnormal Road Loads	
The Provision of Track Category and Traffic Data - Procedure	
The Provision of Welfare Facilities	
The Removal and Reporting of OLE Defects by the OCR Team.	
The Reporting, Investigation and Recording of Safety and Sustainable Development Events and Close Calls within Infrastructure Projects	
The Siting of Pantograph Monitoring Equipment	
The Specification and Design of Plain Line Track Renewals	
The Structural Assessment of Underbridges	
The Survey and Design of Telecoms Cable and Route	
The Transmission of Safety Related Information	
The Use of Protective Treatments and Sealants	
Topographic, Engineering, Land and Measured Building Surveying – Strategy and General TPCMS Change Management Process	
TPUNS Change management Process TPWS – Selection of Signals and Other Locations for Provision of Track Sub-system	
TPWS – Track Sub-system Equipment	
TPWS – Track Sub-system Installation Requirements	

TPWS – Transmitter Loop Requirements and Positioning	407
TPWS in Areas Where the Control of Train Movements is by RETB Signalling	127
TPWS Self Powered Overspeed Sensor (SPOSS) Battery Procurement Specification	
TPWS Signalling Interface Design Requirements	
Track Ballast Returned by Automatic Ballast Cleaners	
Track Bed Investigation, Design and Installation	
Track Blanketing Sand	1/4
Track Circuit Assister Interference Detectors	129
	129
Track Circuit Operating Device (TCOD) Identification of Locations for Use	
Track Circuit Operating Device Issue 2; Oct 99	
Track Design Handbook	186
Track Geometry and Rail Ultrasonic Testing Inspection Plans – Compliance Check	199
Track Geometry Recording	
Track Geometry: Management of Recording and of Intervention and Immediate Actions Limits	
Track Lubricants	
Track Maintenance Handbook	
Track Maintenance Renewal or Alteration - Used Ballast and Excavation Waste Handling	
Track Quality Requirements at Wheel Impact Load Detection System Locations	
Track Standard Drawings (RE/PW Series)	
Track Visitor Permits	121
Tracklink 2/HSD2000 Platform Identification Beacon System (PIBS) For Selective Door Operation (SDO)	
Trackside Pantograph Monitoring Equipment	50
Trackworker Protection and Warning Systems	
Traction Power Isolation Documentation	
Train Actuated Disconnector (TAD)	128
Train Borne Monitoring of Traction Power Contact Systems	56
Train Detection	127
Train Protection and Warning System (TPWS) – Failure Indication Unit	
Trainer Approval	
Training Evaluation	
Training, Competence and Assessment in Accident and Incident Investigation	121
Training, Planning and Administration	43
Traumatic Incident Management	
Tunnel Emergency Communication Wire Product Specification	165
Unit Twin Copper Telecommunications Cable	160
Unmanned Aircraft System (Drone / UAS) Operations	109
Urgent Corrective Maintenance of E&P Assets	79
Use of Ballast Gluing to Increase the Lateral Resistance of Track	172
Use of Lookout Operated Warning System (LOWS) Equipment	88
Use of Work Activity Risk Assessment in a Safe System of Work (P&E)	91
VDU Based Signalling Control System	126
Vehicle Lifting Jacks	114
Vehicle Lifting Jacks Video Surveillance Systems (VSS)	
Video Surveillance Systems (VSS)	164
Video Surveillance Systems (VSS) Vital Signalling Timer VT1 Type Relays Inspection	164 126 157
Video Surveillance Systems (VSS) Vital Signalling Timer VT1 Type Relays Inspection Warning and Other Signs for A.C. and D.C. Electrified Lines	164 126 157 52
Video Surveillance Systems (VSS) Vital Signalling Timer VT1 Type Relays Inspection Warning and Other Signs for A.C. and D.C. Electrified Lines	164 126 157 52
Video Surveillance Systems (VSS) Vital Signalling Timer VT1 Type Relays Inspection	164 126 157 52 71
Video Surveillance Systems (VSS) Vital Signalling Timer VT1 Type Relays Inspection Warning and Other Signs for A.C. and D.C. Electrified Lines Waste Management Waterproofing Systems for Underline Bridge Decks	164 126 157 52 71 32
Video Surveillance Systems (VSS) Vital Signalling Timer VT1 Type Relays Inspection Warning and Other Signs for A.C. and D.C. Electrified Lines Waste Management	164 126 157 52 71 32 34
Video Surveillance Systems (VSS) Vital Signalling Timer VT1 Type Relays Inspection Warning and Other Signs for A.C. and D.C. Electrified Lines Waste Management Waterproofing Systems for Underline Bridge Decks Waterproofing Underline Bridge Decks Weather – Managing the Operational Risks	164 126 157 52 71 32 34 105
Video Surveillance Systems (VSS) Vital Signalling Timer VT1 Type Relays Inspection Warning and Other Signs for A.C. and D.C. Electrified Lines Waste Management Waterproofing Systems for Underline Bridge Decks Waterproofing Underline Bridge Decks	164 126 157 52 71 32 34 105 107
Video Surveillance Systems (VSS)	164 126 157 52 71 32 34 105 107 109
Video Surveillance Systems (VSS) Vital Signalling Timer	164 126 157 52 71 32 34 105 107 109 188
Video Surveillance Systems (VSS)	164 126 157 52 71 32 34 105 107 109 188 190
Video Surveillance Systems (VSS) Vital Signalling Timer VT1 Type Relays Inspection Warning and Other Signs for A.C. and D.C. Electrified Lines Waste Management Waterproofing Systems for Underline Bridge Decks Waterproofing Underline Bridge Decks Weather – Managing the Operational Risks. Weather Management Index Weekly Operating Notice - Format and Content Welding Process – Repair of Wheelburns and Squats Welding Process – Use of Welding Tents	164 126 157 52 71 32 34 105 107 109 188 190 190
Video Surveillance Systems (VSS)	164 126 157 52 71 32 34 105 107 109 188 190 129
Video Surveillance Systems (VSS)	164 126 157 52 71 32 34 105 107 109 188 190 129 125
Video Surveillance Systems (VSS)	164 126 157 52 71 32 34 105 107 109 188 190 129 125 113
Video Surveillance Systems (VSS)	164 126 157 52 71 32 34 105 107 109 188 190 129 125 113 27
Video Surveillance Systems (VSS)	164 126 157 52 71 32 34 105 107 109 188 190 129 125 113 27 170
Video Surveillance Systems (VSS)	164 126 157 52 71 32 34 105 107 109 188 190 129 125 113 27 170 176
Video Surveillance Systems (VSS)	164 126 157 52 71 32 105 107 109 188 190 120 125 113 127 176 176 176 176 177 176 177 176 177
Video Surveillance Systems (VSS)	164 126 157 52 71 32 34 105 107 109 108 190 129 125 170 170 176 172 172 172 176 172 176 172 176 177 
Video Surveillance Systems (VSS)	164 126 157 52 71 32 107 109 107 109 107 109 109 107 109 107 109 107
Video Surveillance Systems (VSS) Vital Signalling Timer Warning and Other Signs for A.C. and D.C. Electrified Lines Waster Management Waterproofing Systems for Underline Bridge Decks Weather – Managing the Operational Risks Weather – Managing the Operational Risks Weather Management Index Weekly Operating Notice - Format and Content. Welding Process – Repair of Wheelburns and Squats Welding Process – Use of Welding Tents Welding Process – Use of Welding Tents Westinghouse Signals FS2600 Track Circuits. Westinghouse Signals Style 63 Point Machine (Sigwen 002) Wheelsets and Axle Bearings Manual Wind Loading of Overhead Line Equipment and Structures Wood Sleepers, Bearers and Longitudinal Timbers Work Activity Risk Assessments. Work Activity Risk Management. Work Activity Risk Management.	164 126 157 52 71 32 34 105 107 109 188 190 129 129 129 129 129 129 129 129 129 127 170 
Video Surveillance Systems (VSS)	164 126 157 52 71 32 34 105 107 109 188 190 190 129 129 125 177 176 129 126 127 176 127 176 177 176 176 177 176 177 176 177 176 177 176 177 176 177 176 177 176 177 176 177 176 177 176 176 177 176 177 176 176 177 177
Video Surveillance Systems (VSS)	164 126 157 52 71 32 74 109 109 129 125 113 127 176 122 176 122 87 67 61 168 68
Video Surveillance Systems (VSS)	164 126 157 52 71 32 74 109 109 129 125 113 127 176 122 176 122 87 67 61 168 68
Video Surveillance Systems (VSS)	164 126 157 52 71 32 71 105 107 109 129 125 170 122 170 176 122 87 67 61 68 67 618
Video Surveillance Systems (VSS)	164 126 157 52 71 32 71 105 107 109 129 125 107 128 190 129 125 170 125 176 125 67 61 67 61 67 61 61 67 61 67 61
Video Surveillance Systems (VSS)	164 126 157 
Video Surveillance Systems (VSS)	164 126 157 52 71 32 34 105 107 109 129 188 188 190 129 125 177 170 176 176 61 68 68 167 168
Video Surveillance Systems (VSS)	164 126 157 52 71 32 74 109 188 100 129 113 125 113 122 176 122 67 68 68 167 168 168 167 168
Video Surveillance Systems (VSS)	164 126 157 52 71 32 71 107 109 129 113 125 170 125 170 125 170 168 67 168 67 168 67 168 68 68 32
Video Surveiliance Systems (VSS)	164 126 157 52 71 32 71 105 107 109 129 129 125 107 122 113 27 170 125 168 67 61 67 168 67 168 67 168 67 168 67 168 168 167 168 168 167 168 168 168 167 168 167 168 168 167 168 167 168 167 168 168 167 168 168 167 168 168 167 168 168 167 168
Video Surveiliance Systems (VSS)	164 1266 157 52 71 32 105 107 109 129 1
Video Surveiliance Systems (VSS) Vital Signaling Timer	164 126 157 
Video Surveiliance Systems (VSS)	164 126 157 52 71 32 71 109 188 190 190 199 190 199 190 199 190 199 190 195 190 190 195 190 190 195 190 196 197 190 196 197 190 196 197 190 196 197 190 196 197 190 196 197 196 196 196 198 
Video Surveiliance Systems (VSS)	164 126 157 52 71 32 71 109 188 190 129 113 125 113 27 170 125 113 27 176 122 176 168 67 168 167 168 32 184 167 60 105
Video Surveiliance Systems (VSS)	164 126 157 52 71 32 71 105 107 109 129 125 107 125 107 125 127 170 125 167 168 67 168 60 32 167 60 105 67
Video Surveiliance Systems (VSS)	164 1266 157 52 71 32 71 105 107 109 128 109 129 125 113 125 113 125 113 125 113 125 113 125 116 126 126 168 167 168 167 168 167 168 167 167 168 167 177 177 177 177 177 178 177 178 177 178 177 178 178 177 178 178 178 178 178 177 178 177 178 178 177 178 178 177 178 178 177 178 177 178 177 178 177 178 177 178 177 178 177 177 178 177
Video Surveiliance Systems (VSS) Vital Signaling Timer	164 1266 1577 522 
Video Surveiliance Systems (VSS) Viral Signaling Timer. Washing and Other Signs for A.C. and D.C. Electrified Lines. Washe Management Washe Management Washerproofing Systems for Underline Bridge Decks Washer – Managing the Operational Risks. Weather – Managing the Operational Risks. Weather Management Index Weather Management Index Work Activity Risk Assessements. Work Activity Risk Assessements. Work Instruction for Carring on all Electrified Lines Work Instruction for Carring on all Electrified Lines Work Instruction for Solving I reminating and Testing Optical Fibre Cables. Work Instruction for Network Rali/Euro Tunnel Electrical Interface at Folkestone Operating and Maintenance Procedures. Work Instruction for Network Rali/Euro Tunnel Electrical Interface at Folkestone Operating and Maintenance Procedures. Work Instruction for Network Rali/Euro Tunnel Electrical Interface at Folkestone Operating and Maintenance Procedures. Work Instruction for Maintenance of TeleCommunication Power Plant, Batteries, Inverters and Uninterruptible Power Supplies. Work Instruction for the Maintenance of TeleCommunication Power Plant, Batteries, Inverters and Uninterruptible Power Supplies. Work Instruction for the Maintenance of TeleCommunication Scables. Work Instruction for the Maintenance of TeleCommunication Scables. Work Instruction for DC Electrified Lines on the Northere City Line. Working in structions for DC Electrified Lines on	164 126 157 52 71 71 71 71 105 107 109 129 188 190 129 125 188 190 125 170 

#### By Document Title

Working with Information Classifications - Security	76
Works Planning Using PossMan	82
Worksafe Procedure	123
Worksafe Review Procedure	87
WRSL – Style 63 Point Machine (SIGTAN 002)	152