Catalogue of Network Rail Standards

NR/CAT/STP/001

ISSUE 110 01 December 2018 - 01 March 2019

Copyright © 2018 IHS Global Ltd Designed, Created and Published under licence from Network Rail Infrastructure Ltd.

No part of this document may be reproduced or disclosed to a third party without the written permission of IHS Global Ltd

Network Rail Infrastructure Ltd. is part of the Network Rail Group of Companies.

i. Contacts

Search Support Contacts

Please note that it will help save time if you have available your System Number and Company Name.

IHS Customer Care

For search queries and all other enquiries Phone: 01344 328300 or email customer.support@ihs.com

Other Information

Network Rail Standards Subscriptions IHS Global Ltd Phone: 01344 328000

Network Rail Standards Management Publications Manager Nicole Lockwood

Phone: 01908 782 481

Network Rail Standards Hard Copy Document Centre IHS Retail Phone: 01344 328039 Fax: 01344 328005 or email: emeastore@ihs.com

Railway Group Standards Rail Safety & Standards Board Enquiry Desk Phone: 020 3142 5400 Website www.rssb.co.uk

Network Rail Technical Drawings National Records Group

Email: nrgcivils@networkrail.co.uk





Table of Contents

i. ii.	Contacts		
iii.	Standards Challenge - Application Form		
1.		to Network Rail Standards and Catalogue	
1.	1.1	Quick Find – Using the Index	
	1.2	Network Rail Standards	
	1.3	Network Rail Standards Framework	
	1.4	Types of Network Rail Standards	
	1.5	Other documents associated with Network Rail Standards	
	1.6	The Current NR Numbering Systems	12
	1.7	Compliance Date	14
	1.8	Technical Specifications for Interoperability (TSIs)	14
	1.9	Railway Group Standards	
	1.10 1.11	Referenced Documents	
2.		es in this Issue	
۷.	2.1	New and Up-Issued Standards	
	2.1	Emergency Changes (Also Known As Letters of Instruction)	19
3.		rk Rail Catalogues	
	3.1	Network Rail Catalogues.	
4.		of Network Rail Standards	
	4.1	ASSET INFORMATION	
		Level 1	
		Level 2	
		Level 3	
	4.2	CIVIL ENGINEERING	
	4.2.1	Civil Engineering.	
		Company Standards	
		Level 2.	
		Level 3	
		Guidance Notes (Including Codes of Practice)	
		Special Inspection Notices	
	4.2.2	Railway Estates Policy & Planning	
	4.0	Guidance Notes	
	4.3	COMMERCIAL PROPERTY	
	4.4	COMPANY STANDARDS GROUP	
		Level 2.	
	4.5	COMPETENCE & TRAINING MANAGEMENT	39
		Company Standards	
		Specifications (including Procedures).	
		Level 2	
		Level 3	-
	4.6.	CONTRACTS & PROCUREMENT.	
	4.0.	Level 1.	-
		Level 2.	-
		Guidance Notes	45
	4.7	ELECTRICAL POWER	
		Specifications (including Procedures)	16
		Product Specifications	
		Level 1	
	1	Level 2	
	1	Work Instructions	
		Guidance Notes (including Codes of Practice).	
		Special Inspection Notices	
	4.8	ENVIRONMENT	39
	j.	Company Standards	
		Specifications (including Procedures)	
	: Í	Level 1	
		Level 3	
		Guidance Notes (including Codes of Practice)	

Table of Contents

4.9	ERGONOMICS	. 71
	Specifications (including Procedures)	
	Level 2.	. 71
4.10	FIRE SAFETY POLICY	. 72
	Level 1	
	Level 3	
4.11		. 73
	Level 1	
	Level 2	
	Level 3	. 74
	Guidance Notes	
4.40		
4.12		
	Level 2	. 76
	Level 3	77
	Guidance Notes	
4.13	INTEGRATED RISK	. 92
		92
	Level 2.	-
		-
4.14	INVESTMENT PROJECTS	
	Standard Functional Procedures.	93
	Level 1.	
	Level 2	
	Level 3	. 95
	Guidance Notes	08
4.15	LEVEL CROSSINGS	
	Level 1	. 99
	Level 2	aa
	Special Inspection Notices	
4.16.1	NATIONAL DELIVERY SERVICE	101
	Level 2	101
	Level 3.	
4.16.2	SUPPLY CHAIN OPERATIONS	102
	Level 2	102
	Level 3	
4.17.1	OPERATIONS & CUSTOMER SERVICES	105
	Level 2	105
4 17 2	OPERATIONS PRINCIPLES & STANDARDS	106
7.17.2		
	Company Standards	
	Level 1	106
	Level 2	106
	Level 3	
	Guidance Notes	
4.18	RAIL MOUNTED VEHICLE & PLANT	111
		111
	· · · · · · · · · · · · · · · · · · ·	111
	Level 1	111
	Level 2	111
	Level 3	
	Guidance Notes (including Codes of Practice)	116
4.19	SAFETY & COMPLIANCE	117
4 19 1	Accident Investigation	117
4.10.1		
		117
	Level 3	117
4.19.2	Assurance	118
		118
4.19.3	Health & Safety Systems	118
	Company Standards	118
	Level 1	118
		-
	Level 2.	
4.19.4	Occupational Health & Safety	119
	Company Standards	119
	Specifications (including Procedures).	
	Level 1	-
	Level 2	120
	Level 3	
	Guidance Notes	123

Table of Contents

4.20	SIGNAL ENGINEERING	
	Specifications (including Procedures)	124
	Product Specifications.	128
		130
	Level 2	130
		. 147
	Work Instruction	155
	Guidance Notes (including Codes of Practice)	
	Special Inspection Notices	
4.21	SYSTEM ENGINEERING	
4.21.1	Engineering Programme Management	
	Level 1.	
	Level 2.	
	Level 3.	
1 21 3	3 Railway System Engineering.	
7.21.0	Level 2.	
4.22	TELECOMS ENGINEERING	
4.22	Company Standards	
	Specifications	
	Product Specifications.	
	Level 2	
	Work Instructions	
	Guidance Notes (including Codes of Practice)	
	Special Inspection Notices	
4.23		
	Specifications (including Procedures)	
	Product Specifications	
	Level 1	
	Level 2	
	Level 3	
	Work Instructions	
	Guidance Notes	
	Special Inspection Notices	208
4.24	Documents Archived in the Last 15 Months	209
	Historic 09/17	209
	Historic 12/17	209
	Historic 03/18	210
	Historic 06/18	210
	Historic 09/18	





12th March 2018

Dear Subscriber

Challenging Network Rail Standards

The aim of Network Rail's standards is to achieve a safe, high performing and cost efficient railway system. We know, however, that they are often seen as overly complex and adding unnecessary cost. Our Transformation Plan and response to the Hansford Review identified opportunities to improve by encouraging our suppliers and other stakeholders to proactively challenge our standards to increase innovation and creativity and to reduce costs.

At the end of March 2018 we will be introducing a new process that will enable suppliers and other stakeholders to raise a challenge to a standard where they consider it to be incorrect, not enable the application of best practice, or drive increased cost without comparable benefit. Suppliers and other stakeholders will be able to challenge a standard by completing an application form that will be made available on the websites that host our standards. When reviewing any challenge received we will conduct a rigorous impact assessment across a broad range of output capabilities such as safety, performance, environment and compatibility to make sure the capabilities are not compromised.

Following launch of the process we will be progressively introducing appropriate incentives to encourage challenge to our standards, for example, through providing our corporate recognition of successful applications and within future procurement contracts focusing on the early design stages. As the scope covers our whole portfolio of policies, standards, processes and specifications, including initiating dialogue with RSSB in relation to Railway Group and Industry Standards, we are looking forward to seeing the constraints that can be unlocked and the opportunities that will be enabled through successful challenges to our standards.

For more information please contact: standardsmanagement@networkrail.co.uk


Yours sincerely

Brian Tomlinson Chief Systems Assurance Engineer Safety, Technical & Engineering

Guidance for Completing the Standards Challenge Application Form

The standards challenge application form can be used to submit a challenge to a Network Rail standard, policy, rule, specification, business process or work instruction that is considered to: (i) be incorrect; (ii) not enable the application of modern/best practice; or (iii) drive increased cost without comparable benefit. The form can also be used to initiate dialogue with Network Rail regarding a potential challenge to Technical Standards for Interoperability, Group Standards or Rail Industry Standards.

The form is relatively straightforward to complete. The PURPLE TEXT in the form is intended to provide further guidance or examples relating to the information requested and should be overwritten or deleted if the form field is not used.



Section 4 is focussed on the heart of the challenge seeking details of what is being proposed, why and the benefits it may bring? There are some key questions in this section that will help with further evaluation. It particular the question relating to the potential scale of application is seeking to identify if it is a project specific application and/or whether it could have potential national application. For example could it impact large quantity and/or high cost items such as electrification, track, structure, plant or signalling assets? This section also seeks information on what could potentially be involved in modifying the standard and any subsequent impact on training.

Form ID: STDCHAL-GUIDE-A Version: 1 Date: March 2018 Page 1 of 2

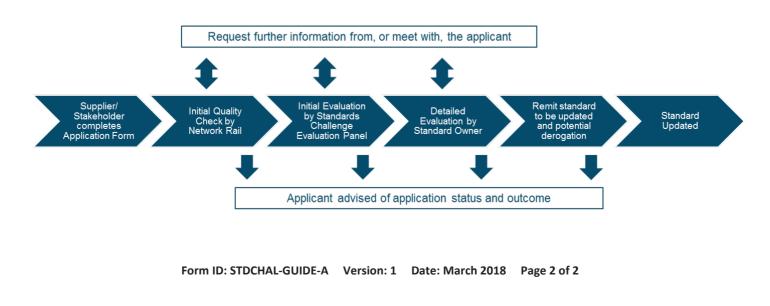
5. Preliminary Impact Assessment What is the potential impact of the proposal on:	Diago include both motiving and appeting impacts as any order. To be	lists a
which is the potential impact of the proposal on:	Please include both <u>positive</u> and <u>negative</u> impacts as appropriate. Try to quantify and provide further explanation/rationale where possible such	and is
	that the overall impact can be evaluated e.g. cost per year, cost per asset, and potential number of assets within scope. Also consider and detail the	and is
	potential timescales for realisation of the impact. Enter 'None' if no impact	provid
Legislative Compliance	or 'Not known' if impact not known. For example any positive or negative impact on compliance.	1'
Health and Safety	For example train accident risk, station safety, workforce safety and/or	would
	public safety. Is it possible to estimate in terms of Fatality & Weighted Injuries (FWI) or Lost Time Injuries per year?	impac
Security	For example physical/personal or cyber/data/information security.	· ·
Environment and Sustainability Customer Experience	For example energy consumption, noise or waste. For example journey time, capacity (frequency and quantum of services) or	accep
· · · · · · · · · · · · · · · · · · ·	passenger/traffic flow.	the ex
People	For example impact on Network Rail or supplier roles such as resource levels, engagement or working conditions.	
Other Stakeholders	For example train operators, station operators, railway neighbours, trade	seekir
Industry or Corporate Reputation	unions or other companies/suppliers. For example public, government or regulator perception.	costs,
Operational Performance and Asset Reliability	For example Public Performance Measure (PPM), Service Affecting Failures, Delay per Incident.	· · ·
Productivity and/or Project Delivery Timescales	For example, efficiency such as production rate or start/finish timescales.	have l
Compatibility Quality and Provision/Receipt of Assurance	For example train infrastructure interfaces, future equipment compatibility. For example quality of materials or work undertaken, improved assurance.	in eva
Asset Life	For example, maintenance, refurbishment, and/or renewal interval.	
Equipment, Systems or Processes Development and Design Costs	For example IT systems, processes or equipment required. Include any costs associated with modifying the standards from Section 4.	chang
Manufacturing and/or Material Costs	For example sourcing, processing and/or supply.	benef
Implementation Costs including Training	For example construction, testing or commissioning. Include any costs associated with training development and delivery from Section 4.	
Operations and Maintenance Costs	Consider resource/material costs including supporting business processes.	times
Renewal/Replacement and/or Disposal Costs	Identify impact on annual and/or life cycle cost. Consider renewal interval and form of disposal e.g. reuse or recycling.	expec
Any potential Cost Avoidance or Opportunity Cost? Other	If so, provide further details - qualitative or quantitative. Please expand if required.	
	r neede se perre in regentee.	is con
 Risks, Assumptions, Issues and Dependencies What the key risks and potential mitigation 	These are the key risks that could be experienced during or following	negat
measures?	implementation of the proposed change and their potential mitigation measures.	
Are the any assumptions, issues or dependencies?	Please identify any relevant to this application.	If the
7. Further Information		exam
Additional information	Please provide any additional information that would assist in reviewing	
	this application.	haves
Please send the completed form, together with	any relev t attachments to: standardsmanagement@networkrail.co.uk	maint
Privacy Natice: Individuals whose personal data is pr	acessed he the right to access their data and the right to ask for their data and data W not be transferred outside Network Rail and will not be	
to be amended (for example, if it is inaccurate). Pers transferred outside the European Economic Area.	anal data III not be transferred outside Network Rail and will not be	know
		respo
8. Standards Management Team Use Only Date application received	dd-mm /yyy formst e.g. 01-Apr-2018	
Initial quality check undertaken by	Enter n ne	
Initial quality check date Entered in to monitoring system by	dd-mm /yyy format e.g. 01-Apr-2018 Enter n	
Date entered in to monitoring system	dd-mm yyyy format e.g. 01-Apr-2018	Sectio
Reference Number assigned in monitoring system	STDCH/ 000000	identi
Form ID: STDCHAL-API	-A Ver an: 1 Date: March 2018 Page 2 of 2	
		during
		of the

Section 7 is available to reference any supporting information that is to be submitted with the application.

is equally important. It nge of output capabilities king the applicant to heir view on whether these positively or negatively if the challenge were to be and to provide details of cted scale of the change uantification, particularly ere possible. Where items en quantified this will assist tion of the business case for benefits vs. cost). For please indicate the es within which they could be realised. Where there ered to be no positive or impact please enter 'None'. pact is not known, for if the applicant does not ficient knowledge of ance costs, please write 'Not or provide a qualitative

requires the key risks to be that could be experienced r following, implementation oposed change and their potential mitigation measures.

The completed form and supporting information should be sent to standardsmanagement@networkrail.co.uk and the application will follow the process below.



Issue 110: 01 December 2018 - 01 March 2019 Licensee=Network Rail/1121233006, User=Whitaker, Neil Not for Resale, 11/28/2018 06:40:50 MST

Standards Challenge – Application Form

Please complete this form to submit a challenge to a Network Rail standard, policy, rule, specification, business process or work instruction currently available via either the IHS or SAI websites or internally via Network Rail's intranet site (Connect) that is considered to: (i) be incorrect; (ii) not enable the application of modern/best practice; or (iii) drive increased cost without comparable benefit. This form can also be used to initiate dialogue with Network Rail regarding a potential challenge to Technical Standards for Interoperability, Group Standards or Rail Industry Standards. See guidance note for more detail on how to complete this form. For further advice relating to standards please contact: standardsmanagement@networkrail.co.uk

Applicant Details 1.

Applicant Name	PURPLE TEXT provides guidance for completing the form and should be overwritten or deleted if the form field is not used.
Position	
Company/Organisation	
Email address	
Telephone Number	
Postal Address including Post Code	
Date form completed	dd-mmm-yyyy format e.g. 01-Apr-2018
Status of applicant	Are you applying on behalf of your company/organisation? If applying on
	behalf of another party please explain further.

Project Details (if applicable) 2.

Is this challenge in connection with an existing	Enter Yes or No. If No please progress to Section 3 of this form.
project?	
If so what is the name of the project?	Enter Programme or Project Name and any other relevant details including
	Project Number if known.
Current project GRIP Stage	Enter current project GRIP stage number (1 to 8).
Who is the Principal Contactor for the project?	Enter the name of the Principal Contractor and also your company's
	relationship to the Principal Contractor.
Who is the primary Network Rail contact for the	Enter the name the Network Rail Project Engineer, Project Manager or
project?	other key contact details.
Are they aware and supportive of this application?	Enter Yes or No and provide more details where necessary.
Are there any other key contacts that need to be	Enter names and contact details e.g. relevant Route Asset Manager.
kept informed of this application?	
Is this application project delivery or time sensitive?	Enter Yes or No. If Yes please explain why including key dates.

Confidentiality 3.

Should this application be treated as confidential?	Enter Yes or No.	
If so please provide further details	Please detail the nature of the sensitivity and any limitations on sharing	
	with others e.g. intellectual property.	

Details of the Challenge Δ

Which standard does the challenge relate to?	Enter standard reference number, issue date and title.	
Which clause/requirement does this challenge	Enter relevant clause/requirement number(s) or enter 'General' if it relates	
relate to:	to the whole standard.	
What is the nature of the challenge?	Provide details of what specifically is being challenged and why e.g. does	
	not reflect latest practice, alternative approach.	
What is being proposed?	Provide details as to how the standard should be amended/updated.	
Does the challenge relate to a specific geographic	If so, provide further details e.g. applicable location(s), line(s) or Network	
area?	Rail Route(s). If not, enter 'National application'.	
What would be the key benefits of the proposal?	Outline the key benefits of the proposal - to be expanded upon in Section 5	
	of this form.	
What is the potential scale of the proposed change?	For example, is it a project specific application, and/or does it have	
	potential national application. The answer to this question is key to enable	
	the potential overall impact to be assessed.	
What could be involved in modifying the standard	For example, time, production cost, specialist resources required, training	
including any supporting material/resources?	material or training development/delivery cost.	

Form ID: STDCHAL-APP-A Version: 1 Date: March 2018 Page 1 of 2

Copyright Network Rail Standards Provided by IHS Markit under license with Network Rail No reproduction or networking permitted without license from IHS

Page 8

Issue 110: 01 December 2018 - 01 March 2019 Licensee=Network Rail/1121233006, User=Whitaker, Neil Not for Resale, 11/28/2018 06:40:50 MST

5. Preliminary Impact Assessment

5. Premimary impact Assessment	Disease is shade to state as sitility and a spectice increase as a super-state. The ta-
What is the potential impact of the proposal on:	Please include both <u>positive</u> and <u>negative</u> impacts as appropriate. Try to
	quantify and provide further explanation/rationale where possible such
	that the overall impact can be evaluated e.g. cost per year, cost per asset,
	and potential number of assets within scope. Also consider and detail the
	potential timescales for realisation of the impact. Enter 'None' if no impact
	or 'Not known' if impact not known.
Legislative Compliance	For example any positive or negative impact on compliance.
Health and Safety	For example train accident risk, station safety, workforce safety and/or
	public safety. Is it possible to estimate in terms of Fatality & Weighted
	Injuries (FWI) or Lost Time Injuries per year?
Security	For example physical/personal or cyber/data/information security.
Environment and Sustainability	For example energy consumption, noise or waste.
Customer Experience	For example journey time, capacity (frequency and quantum of services) or
	passenger/traffic flow.
People	For example impact on Network Rail or supplier roles such as resource
	levels, engagement or working conditions.
Other Stakeholders	For example train operators, station operators, railway neighbours, trade
	unions or other companies/suppliers.
Industry or Corporate Reputation	For example public, government or regulator perception.
Operational Performance and Asset Reliability	For example Public Performance Measure (PPM), Service Affecting Failures,
	Delay per Incident.
Productivity and/or Project Delivery Timescales	For example, efficiency such as production rate or start/finish timescales.
Compatibility	For example train infrastructure interfaces, future equipment compatibility.
Quality and Provision/Receipt of Assurance	For example quality of materials or work undertaken, improved assurance.
Asset Life	For example, maintenance, refurbishment, and/or renewal interval.
Equipment, Systems or Processes	For example IT systems, processes or equipment required.
Development and Design Costs	Also include any costs involved in modifying the standards from Section 4.
Manufacturing and/or Material Costs	For example sourcing, processing and/or supply.
Implementation Costs including Training	For example construction, testing or commissioning. Include any costs
	associated with training development and delivery from Section 4.
Operations and Maintenance Costs	Consider resource/material costs including supporting business processes.
	Identify impact on annual and/or life cycle cost.
Renewal/Replacement and/or Disposal Costs	Consider renewal interval and form of disposal e.g. reuse or recycling.
Any potential Cost Avoidance or Opportunity Cost?	If so, provide further details - qualitative or quantitative.
Other	Please expand if required.
	······································

6. Risks, Assumptions, Issues and Dependencies

What the key risks and potential mitigation	These are the key risks that could be experienced during or following	
measures?	implementation of the proposed change and their potential mitigation	
	measures.	
Are the any assumptions, issues or dependencies?	Please identify any relevant to this application.	

7. Further Information

Additional information	Please provide any additional information that would assist in reviewing	
	this application.	

Please send the completed form, together with any relevant attachments to: standardsmanagement@networkrail.co.uk

Privacy Notice: Individuals whose personal data is processed have the right to access their data and the right to ask for their data to be amended (for example, if it is inaccurate). Personal data will not be transferred outside Network Rail and will not be transferred outside the European Economic Area.

8. Standards Management Team Use Only

Date application received	dd-mmm-yyyy format e.g. 01-Apr-2018
Initial quality check undertaken by	Enter name
Initial quality check date	dd-mmm-yyyy format e.g. 01-Apr-2018
Entered in to monitoring system by	Enter name
Date entered in to monitoring system	dd-mmm-yyyy format e.g. 01-Apr-2018
Reference Number assigned in monitoring system	STDCHAL-000000

Form ID: STDCHAL-APP-A Version: 1 Date: March 2018 Page 2 of 2

Page 9 Issue 110: 01 December 2018 - 01 March 2019 Licensee-Network Rail/1121233006, User-Whitaker, Neil Not for Resale, 11/28/2018 06:40:50 MST

Guide to Network Rail Standards and Catalogue

1. Guide to Network Rail Standards and Catalogue

Welcome to the Catalogue of Network Rail Standards

This document is intended as a guide to Network Rail Standards, current, as of the date of publication.

It does not include historic records, although a simple 15 month archive listing of withdrawals and supersessions is maintained for your convenience.

Whilst we endeavour to keep this content up-to-date from the information provided to us by Network Rail, IHS Markit cannot be held responsible for any errors or omissions.

The content of this catalogue is divided into the following sections:

Section 1	Is this Guide to Contents. It gives the user general information on Network Rail Standards, TSIs and Railway Group Standards.
Section 2	Lists the changes to Standards in this issue of the catalogue
Section 3	Is the listing of Network Rail Catalogues
Section 4	Is the listing of Network Rail Standards by Steering Group
Archive	Contains a simple list of documents withdrawn in last 15 months
Index	Index to this Catalogue

Quick Find – Using the Index 1.1

If you have a document of which you want to find the status, the quickest way to find your document is to look in the Index. All current standards are listed along with the page number where you will find more information on that document.

1.2 Network Rail Standards

"Network Rail standards" is the generic term for the documents that specify requirements and provide guidance directed towards securing the safe and efficient operation of the rail infrastructure. They support the overall company assurance system by specifying how Network Rail controls its principal health and safety risks, and how the organisation complies with Technical Specifications for Interoperability (TSIs), domestic legislation, Railway Group Standards and Network Rail Business Critical Rules.'

Network Rail Standards Framework 1.3

The standards framework, detailed in NR/L2/EBM/STP001, is designed to enable Network Rail Standard Owners to:

- develop requirements that are designed to control and/or help mitigate against identified safety and business risks;
- · align those requirements (risk controls) to the relevant asset management lifecycle stages; and
- describe those requirements within a hierarchy of Network Rail standards.

NOTE 1: A standard might not be needed if there are no identified risks to be controlled. NOTE 2 The Bow-Tie risk methodology may be used to identify risks and their controls.

1.4 Types of Network Rail Standards

A Network Rail standard shall be classified as either:

a) mandatory: 1) Level 1; 2) Level 2: 3) Level 3; b) (non-mandatory) Guidance Note

NOTES

- · Level 1, Level 2 and Level 3 standards are monitored for compliance on the Network Rail non-compliance database.
- Level 1 Network Rail standards shall specify the organisation's objectives, goals, strategies and policy requirements.
- · Level 1 standards provide the framework for business processes, assurance systems and controls specified at Level 2.
- Examples of Level 1 standards include Asset Management Policies and the Network Rail Drugs and Alcohol Policy.
- Level 2 Network Rail standards shall specify "what" is to be achieved.
- Level 2 standards outline business processes, assurance systems and controls.
- They provide the minimum requirements against which Level 3 processes can deliver.
- Examples of Level 2 standards are specifications, process requirements and product specifications.
- · Level 3 Network Rail standards shall specify the "how to" tasks to be followed in order to deliver requirements specified in Level 2 standards.
- · Examples of Level 3 standards are work instructions and process instructions.
- · Guidance Notes shall provide guidance based on best practice.
- Guidance Notes are non-mandatory and are not monitored for compliance.

1.5 Other documents associated with Network Rail Standards

Other documents that are associated with Network Rail Standards are listed below, though not all types are included in this catalogue:

Letter of Instruction	Document directly linked to an existing Network Rail standard, authorised by a Professional Head, that is used to issue mandatory instructions where there is an emergency need not otherwise covered. The Letter of Instruction process is specified in NR/L2/EBM/STP001.
Notice Board	Briefing documents, intended to improve the circulation of information on signalling and associated topics. Enabling the quick briefing of information on incidents, new products, and general information. The contents of Notice Boards are for guidance only and are contained within NR/L2/SIG/11120.
Technical Instruction	A document that details a mandatory specific additional requirement or amplification of one or more requirements in an existing signal engineering company standard.
Permanent Way Special Instruction (PWSI)	A particular form of specification issued by Track Engineering.
Signalling Technical Advice Notice (SIGTANS)	The method by which Network Rail advises its own engineers and contractors about changes to signalling equipment and signalling equipment in service. The requirements of SIGTANS are mandatory. Alternative practices may be accepted where they can be demonstrated to be as good or better than the contents of the SIGTAN.
Signalling Workshop Engineering Notices (SIGWENS)	The method by which Network Rail advises suppliers about additional or revised processes required in the manufacture, repair or servicing of signalling equipment before it is released for use on Network Rail signalling infrastructure. The requirements of these documents are mandatory.
Special Inspection Notices (SINS)	A Letter of Instruction, mandated by Network Rail standard, NR/L2/CSG/10072 Special Inspection Notices, used when defects in control systems or telecommunications are identified that might create a hazard.

1.6 The Current NR Numbering Systems

1.6.1 NR Numbering System in the New Framework (by Standard Level and Steering Group)

The numbering system in the new framework uses the standard level (L1, L2, L3, or GN) and Steering Group to create a unique and logical reference number.

NR / a / b / $c\,$ The general format of a typical standard reference number is as follows

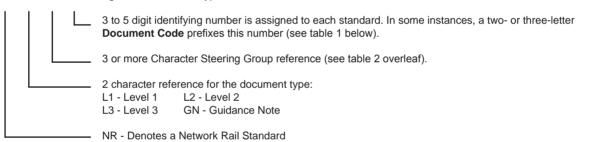


Table 1 - Document Codes

These 2- or 3-letter codes may prefix certain document numbers

Code	Meaning	Code	Meaning
CI	Civils	PG	Program Group
CP	Core Procedure	SE	Safety
EN	Environment	SG	Signalling
EP	Electrical Power	SPC	Signalling, Power & Communications
ME	Mechanical & Electrical Engineering	TE	Telecomms
MG	Management / General	ТК	Track
PL	Planning		

Table 2a - Steering Group Codes (From Issue 76)

This table shows the main steering groups with standards listed in this catalogue (from Issue 76) and the sub groups they cover

Standards Steering Group	Reference	Standards Steering Group	Reference
Asset Information	ADG/AIF	Integrated Risk	RSK
Civils Engineering	CIV	Investment Projects	INI
Commercial Property	PRO	Level Crossings#	XNG
Company Standards Group*	CSG	National Delivery Service	NDS
Competence & Training	СТМ	National Supply Chain	NSC/SCO®
Contracts & Procurement	CPR	Operations & Customer Services	OCS/OPS
Electrical Power	ELP	Rail Mounted Vehicle & Plant	RMVP
Environment	ENV	Safety & Compliance	INV/OHS/HSS
Ergonomics	ERG	Signals	SIG
Fire Safety Policy	FIR	System Engineering	EBM/RSE
Information Management	INF	Telecoms	TEL
Infrastructure Maintenance	MTC	Track	TRK

* New at Issue 99, # New at Issue 100, @ New at Issue 106

Table 2b - Steering Group Codes (Up to Issue 75)

This table shows the main steering groups with standards listed in this catalogue (up to Issue 75) and the sub groups they cover

Steering Group	Ref. Code	Steering Group	Ref. Code
ENGINEERING PROGRAMME MANAGEMENT		NATIONAL DELIVERY SERVICE	NDS
Acceptance	ACC	OPERATIONS & CUSTOMER SERVICES	
Engineering Programme Management	EBM/AMG/BUS	Operations & Customer Services	OCS
Standards Management	STP	Security Specialist	SEC
CIVIL ENGINEERING		OPERATIONS, PRINCIPLES & STANDARDS	OPS
Civil Engineering	CIV	RAIL MOUNTED VEHICLES & PLANT	RVE/RMVP
Fire Safety Policy	FIR	RAILWAY SYSTEMS ENGINEERING	
Railway Estates Policy & Planning	RSE	Railway Systems Engineering	RSE
COMMERCIAL PROPERTY	PRO	RISK & PROGRAMME CONTROL	RSK
COMPETENCE & TRAINING	CTM	SAFETY & COMPLIANCE	
CONTRACTS & PROCUREMENT		Accident Investigation	INV
Contracts & Procurement	CON/CPR	Assurance	ASR
Supplier Accreditation		Health & Safety Systems	RSC/HSS
ELECTRICAL POWER	ELP	Occupational Health & Safety	OHS
ENVIRONMENT	ENV	Safety and Compliance	SAF
ERGONOMICS	ERG	SIGNAL ENGINEERING	SIG
INFORMATION MANAGEMENT	INF	TELECOMS ENGINEERING	TEL
INFRASTRUCTURE INVESTMENT	INI	TRACK ENGINEERING	TRK
INFRASTRUCTURE MAINTENANCE	MTC		

1. Guide to Network Rail Standards and Catalogue

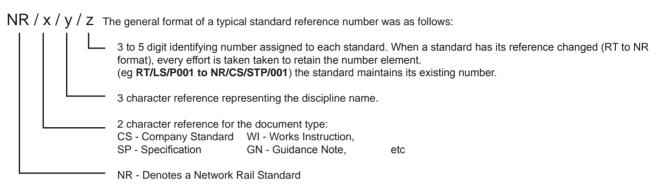
1.6.2 Previous NR Numbering System (by Document Type and Discipline Name)

The numbering system introduced in June 2005 used a document type and discipline name to create a reference number. This numbering system has been superceded by the numbering system in the new framework (1.5.1). Standards will be renumbered as they are migrated into the new framework. From December 2005, additional temporary front sheets were appended to the majority of then-existing standards; this carried the old RT and the replacement Network Rail-branded (NR) reference numbers. The content of the standards was not affected and existing signatures, references, issue numbers and dates were retained.

To minimise confusion, where standards have not yet been up-issued, they are listed under their RT reference numbers. Only new and up-issued standards are listed under the NR numbers.

From June 2005 until June 2007, Network Rail Standards were referenced as follows:

- Company Standards: NR/CS/[discipline name]/[number] e.g. NR/CS/STP/001
- Business Process Documents: NR/[document type]/[discipline name]/[number] e.g. NR/SP/STP/045
- Standard Functional Procedures may have additional descriptive references to align with specific activities, for example: NR/PRC/MTC/ [activity code] [number] e.g. NR/PRC/MTC/MG0011



1.7 Compliance Date

Compliance is the fulfilment of the requirements of a Standard. The Compliance Date is the date at which the Network Rail standard comes into force. **NOTE:** This might not necessarily be the publication date.

1.8 Technical Specifications for Interoperability (TSIs)

TSIs are European-wide standards and set out essential requirements in eight subsystems.

Where applicable, TSIs are mandated in the UK through The Railways (Interoperability) Regulations 2006. TSIs take precedence over all other national standards including Railway Group standards and Network Rail standards.

TSIs are monitored for compliance on the Network Rail compliance database.

1.9 Railway Group Standards

Railway Group Standards are defined by the Railway Group Standards Code as "a standard authorised by the Railway Group Standards Code, being:

- technical standards with which railway assets or equipment used on or as part of railway assets by or on behalf of Railway Group Members must conform; or
- · operating procedures with which the operators of railway assets must comply.

Compliance with which will contribute significantly to the safe operation of the rail network and the safe operation and safe interworking of railway assets used or to be used on or in connection with the rail network."

Railway Group Standards are produced and implemented as specified in the Railway Group Standards Code published by the RSSB and specify what must be done rather than how it should be done. Network Rail, as a member of the Railway Group, has an input to the process of developing these and must consider how it will meet the requirements. This is normally achieved by preparing Network Rail Standards.

Railway Group Standards are subordinate to TSIs.

Railway Group Standards may be accessed online at www.rssb.co.uk or directly from the Network Rail Standards on-line service.

1.10 Referenced Documents

Some Network Rail Standards grant mandatory or advisory status to other documents produced by Network Rail or other organisations. Referenced documents derive their authority from Network Rail Standards and therefore should only be applied in the circumstances and to the extent shown in any relevant Network Rail standard.

1.11 Ordering Standards, Delivery & Prices

Complete suite of Standards in electronic format. Subscription only, from:

IHS Global Ltd
Capitol Building
Oldbury
Bracknell RG12 8FZ
Tel: 01344 404409
Fax: 01344 404421

Paper copies available individually or on subscription from:

Network Rail Document Centre IHS Retail, IHS Global Ltd Capitol Building Oldbury Bracknell RG12 8FZ Tel: 01344 328039 Fax: 01344 328005 Email: emeastore@ihs.com

Most of the Network Rail Standards are priced according to the number of pages in them and are divided into 6 main price bands; these are:

Price Band	A	В	С	D	E	F	Phone
Price (Ex VAT)	£12	£16	£30	£42	£55	£80	Price on Application

Prices quoted above are for hardccopy or printable content. Price list correct at date of publishing. Errors and omissions excepted.

Video, PowerPoint and Excel Files

Some standards contain additional Video 💻 , PowerPoint 💽 or Excel spreadsheets 🛄 which will only be supplied in electronic format. Please phone for details of prices and delivery methods.

Digital (pdf) attracts VAT, no delivery charge.

Paper copies are VAT-free but delivery charges apply (see Delivery & Packaging on Individual Standards Order Form at front of catalogue).

Modular Standards

For modular documents, the following key applies:

- · Standard only Price for Base document plus directly attached printable content including Letters of Instruction.
- Complete Price for the above plus ALL associated modules and printable content
- Individual modules Prices are as in table above. In many cases you will need to phone IHS Retail for a custom pricing.

Orders received will be dispatched within five working days.

When placing an order for Standards, please have the following details to hand:

- Contact and delivery details
- Standard or module Number.
- Title
- Price
- · Quantity required
- · Credit card/payment details.

Excel® and PowerPoint® Are regsitered trademanrks of Microsoft® Inc.



Changes in this Issue

2. Changes in this Issue

2.1 New and Up-Issued Standards

References	Title	Replaces	Page
NR/GN/CIV/208 Issue 1	Ground Investigation	New at Issue 110	36
NR/GN/RMVP/0200 Issue 1	Infrastructure Plant Manual Guidance	New at Issue 110	116
NR/L2/CIV/003 Issue 5	Engineering and Architectural Assurance of Building and Civil Engineering Works	NR/L2/CIV/003 Issue 4	27
NR/L2/ELP/21131 Issue 2	Warning and Other Signage for AC/DC Electrified Lines	RT/E/S/21131 Issue 1	55
NR/L2/INI/EDT/CP0091 Issue 4	Specification for Computer Aided Design	NR/L2/INI/EDT/CP0091 Issue 3	94
NR/L2/MTC/089 Issue 2	Arrangements for the Exchange of Asset Data and the Continuing Maintenance of Assets Undergoing Change	NR/L3/EBM/089 Issue 1 NR/L2/EBM/088 Issue 4 NR/L2/ADG/003 Issue 1 NR/L3/MTC/MG0208 Issue 1	76
NR/L2/RMVP/0200 Issue 10	Infrastructure Plant Manual	NR/L2/RMVP/0200 Issue 9 NR/L2/RMVP/0087 Issue 1	112
NR/L2/SIG/19820 Issue 2	Signalling Product Specifications	NR/L2/SIG/19820 Issue 1	138
NR/L3/CIV/151/F010 Issue 12	Index of Standard Designs and Details for Building and Civil Engineering Works	NR/L3/CIV/151/F010 Issue 11	
NR/L3/ELP/27250 Issue 4	Conductor Rail Equipment Working Instructions	NR/L3/ELP/27424 Issue 1 NR/L3/ELP/27250 Issue 3	63
NR/L3/ELP/29987 Issue 5	Working on or About 25 kV A.C. Electrified Lines	NR/L3/ELP/29987 Issue 4	64
NR/L3/INI/P3M/131 Issue 2	Document Management Manual	NR/L3/INI/P3M/131 Issue 1	98
NR/L3/MTC/II0219 Issue 2	Intelligent Infrastructure Remote Condition Monitoring Manual	NR/L3/MTC/II0219 Issue 1	80
NR/L3/MTC/MG0194 Issue 4	Management of Third Party Complaints	NR/L3/MTC/MG0194 Issue 3	81
NR/L3/MTC/MG0213 Issue 12	Index of Standard Maintenance Forms	NR/L3/MTC/MG0213 Issue 11	82
NR/L3/MTC/MG0214 Issue 2	Critical Asset – Repeat Failure Escalation Process	NR/L3/MTC/MG0214 Issue 1	82
NR/L3/SCO/313 Issue 4	On-Track Machines (OTMs) Driver and Operations Standards Manual	NR/L3/SCO/313 Issue 3	103
NR/L3/SCO/314 Issue 1	Engineering Assurance for T&RS, OTM and OTP Projects	New at Issue 110	104
NR/L3/TRK/003 Issue 28	Index of Track Engineering Forms	NR/L3/TRK/003 Issue 27	190
NR/SIN/162 Issue 2	Inspection of Dorman Classic and CLS LITE LED Signals	NR/SIN/162 Issue 1	161

2.2 Withdrawn, Closed and Superseded Standards

References	Title	Replaced by/Status
NR/GN/ELP/27010 Issue 2	Guidance for Compatibility Between Electric Trains and Electrification Systems	GM/RT2111 & GM/RT2113
NR/L1/INI/EDT/CP0090 Issue 1	Policy for Engineering Design Technology (EDT)	Withdrawn
NR/L2/ADG/003 Issue 1	Asset Data Exchange Plan	NR/L2/MTC/089 Issue 2
NR/L2/CIV/003 Issue 4	Engineering Assurance of Building and Civil Engineering Works	NR/L2/CIV/003 Issue 5
NR/L2/EBM/088 Issue 4	Arrangements for Maintenance of New and Changed Assets (formerly NR/L2/AMG/088)	NR/L2/MTC/089 Issue 2
NR/L2/INI/EDT/CP0091 Issue 3	Specification for Computer Aided Design	NR/L2/INI/EDT/CP0091 Issue 4
NR/L2/OCS/050 Issue 1	Route Crime Risk Management	Withdrawn
NR/L2/RMVP/0087 Issue 1	Management of Portable and Transportable Plant	NR/L2/RMVP/0200 Issue 10
NR/L2/RMVP/0200 Issue 9	Infrastructure Plant Manual	NR/L2/RMVP/0200 Issue 10
NR/L2/SIG/19820 Issue 1	Signalling Product Specifications	NR/L2/SIG/19820 Issue 2
NR/L3/CIV/151/F010 Issue 11	Index of Standard Designs and Details for Building and Civil Engineering Works	NR/L3/CIV/151/F010 Issue 12
NR/L3/EBM/089 Issue 1	Asset Management Plan	NR/L2/MTC/089 Issue 2
NR/L3/ELP/27250 Issue 3	Conductor Rail Equipment Working Instructions	NR/L3/ELP/27250 Issue 4
NR/L3/ELP/27424 Issue 1	750V DC Conductor Rail Equipment Design Manual	NR/L2/ELP/27250 Issue 4
NR/L3/ELP/29987 Issue 4	Working on or About 25 kV A.C. Electrified Lines	NR/L3/ELP/29987 Issue 5
NR/L3/INI/CP0067 Issue 2	Formal Briefing Process Arrangements Within Investment Projects	Withdrawn
NR/L3/INI/P3M/131 Issue 1	Document Management Manual	NR/L3/INI/P3M/131 Issue 2
NR/L3/MTC/II0219 Issue 1	Intelligent Infrastructure Remote Condition Monitoring Manual	NR/L3/MTC/II0219 Issue 2
NR/L3/MTC/MG0194 Issue 3	Management of 3rd Party Complaints	NR/L3/MTC/MG0194 Issue 4
NR/L3/MTC/MG0208 Issue 1	Project Interface Management	NR/L2/MTC/089 Issue 2
NR/L3/MTC/MG0213 Issue 11	Index of Standard Maintenance Forms	NR/L3/MTC/MG0213 Issue 12
NR/L3/MTC/MG0214 Issue 1	Critical Asset – Repeat Failure Escalation Process	NR/L3/MTC/MG0214 Issue 2
NR/L3/SCO/313 Issue 3	On-Track Machines (OTMs) Driver and Operations Standards Manual	NR/L3/SCO/313 Issue 4
NR/L3/TRK/003 Issue 27	Index of Track Engineering Forms	NR/L3/TRK/003 Issue 28
NR/SIN/162 Issue 1	Inspection of Dorman Classic and CLS LITE LED Signals	NR/SIN/162 Issue 2
RT/E/S/21131 Issue 1	Warning and Other Signs for AC and DC Electrified Lines	NR/L2/ELP/21131 Issue 2

2.3 Emergency Changes

2.3 Emergency Changes (Also Known As Letters of Instruction)

To access any active Emergency Change you need to refer to its associated Network Rail Standard. The front page of the standard will provide details of the relevant change. When using the online service there will be an active link to each relevant change.

Historic changes (where text has been crossed out) will be removed next publication. Please note, some changes may stay current after the stated Expiry Date

Reference	Title	Issue	Date
NR/BS/LI/409	Standard/control document affected: NR/L2/OPS/251/1.1 (Issue 1), Unmanned Aircraft System (Drone/UAV) Operations - Managing the Operational Risks	1	18/09/2018
NR/BS/LI/408	Standard/control document affected: NR/L3/ELP/29987 [Working On or About 25 kV a.c Electrified Lines] SUPERSEDED BY NR/L3/ELP/29987 HISTORIC ON 01 JUNE 2019	1	16/07/2018
NR/BS/LI/407	Standard/control document affected: NR/L2/SIG/11704 (Issue 3), Signalling Requirements for the Application Design and Management of Points	1	04/06/2018
NR/BS/LI/406	Standard/control document affected: NR/L3/ELP/29987 (Issue 04), [Working on or about 25 kV A.C. Electrified Lines] SUPERSEDED BY NR/L3/ELP/29987 HISTORIC ON 01 JUNE 2019	1	20/04/2018
NR/BS/LI/405	Standard/control document affected: NR/L2/OPS/250 (Issue 6), [Network Rail National Emergency Plan]	1	09/03/2018
NR/BS/LI/404	Standard/control document affected: NR/L2/TRK/053 (Issue 7), Inspection and Repair Procedures to Reduce the Risk of Derailment at Switches.	1	20/03/2018
NR/BS/LI/401	Standard affected: NR/L3/ELP/29987 (Issue 4), Working on or About 25 kV A.C. Electrified Lines SUPERSEDED BY NR/L3/ELP/29987 HISTORIC ON 01 JUNE 2019	1	21/12/2017
NR/BS/LI/399	Standard affected: NR/L2/ELP/21087 (Issue 07) SUPERSEDED BY NR/L2/ELP/21087 Issue 8 HISTORIC ON 1 DECEMBER 2018	1	08/12/2017
NR/BS/LI/398	Standard Affected: NR/L3/MTC/MG0221 (Issue 4) Network Operations non-operations staff management self- assurance procedure SUPERSED BY NR/L3/MTC/MG0221 Issue 5 HISTORIC ON 1 DECEMBER 2018	1	23/08/2017
NR/BS/LI/397	Standard/control document affected: NR/SP/CTM/016 Issue 1, Competency & Training in Fixed Plant Engineering	1	20/04/2018
NR/BS/LI/393	Standard/control document affected: NR/L3/ELP/29987 (Issue 4). Working on or about 25 kV A.C. Electrified Lines SUPERSEDED BY NR/L3/ELP/29987 HISTORIC ON 01 JUNE 2019	1	19/06/2017
NR/BS/LI/391	Standard/control document affected: NR/L2/SIG/11201 Module B11 (Issue 4). Interlockings â€" Electronic Interlocking Guidelines SUPERSEDED BY NR/L2/SIG/11201 ISSUE 11 HISTORIC ON 01 DECEMBER 2018	1	28/04/2017
NR/BS/LI/389	Standard affected: NR/L2/SIG/30009 (Issue 11). Signalling Principles Handbook	1	13/02/2017
NR/BS/LI/387	/387 Standard/control document affected: NR/L3/ELP/21067 (Issue 5). Instructions for making out. issuing and cancelling- high voltage Permits to Work. Sanctions for Test and Circuit State Certificates Expired – Historic on 31/08/2018		26/07/2017
NR/BS/LI/383	Standard affected: NR/L2/CTM/021 (Issue 4). Competence and Training	2	08/12/2016
NR/BS/LI/372 Standards affected: NR/L2/ELP/27401 (Issue 1), Configuration Management and change to protection and control systems		2	04/12/2017
NR/BS/LI/371 Standard affected: NR/L2/CIV/162 (Issue 2). Platform Extensions. Location of metal structures on Third Rail area Station Platforms		1	02/03/2016
NR/BS/LI/370	NR/BS/LI/370 Standard affected: RT/E/S/21131 (Issue 1). Warning and other signs for a.c. and d.c. electrified lines SUPERSEDED BY NR/L2/ELP/21131 HISTORIC ON 1 June 2019		26/10/2016
NR/BS/LI/367	Standard affected: NR/L3/ELP/29987 (Issue 4). Working On or About 25kV A.C. Electrified Lines SUPERSEDED BY NR/L3/ELP/29987 HISTORIC ON 1 June 2019	1	07/01/2016
NR/BS/LI/366	Standard affected: NR/L2/ELP/27229 (Issue 2). Specification for remote control equipment for electrical distribution systems	2	04/12/2017
NR/BS/LI/365	Standard affected: NR/L3/TRK/4004 (Issue 2). Switch and Crossing Assemblies	2	16/06/2016
NR/BS/LI/349	Standards affected: NR/L2/CIV/003 Engineering Assurance of Building and Civil Engineering Works [Issue 4] SUPERSEDED BY NR/L2/CIV/003 HISTORIC ON 2 March 2019	1	02/02/2015
NR/BS/LI/348	Requirements for undertaking the roles of Lead Examiner and Examining Engineer for the examination of Tunnels.	1	23/02/2015
NR/BS/LI/347	Standard affected: NR/L2/CTM/028 (Issue 2). Competence and Training	1	16/01/2015
NR/BS/LI/342	Standard affected: NR/SP/ELP/21028 (Issue 3). Specification for ancillary wiring of electrical distribution equipment on A.C. and D.C. electrified lines	1	13/04/2016
NR/BS/LI/340	Standards affected: NR/L3/TRK/4004 (Issue 2). Switch and crossing assemblies	1	07/01/2015
NR/BS/LI/331	Requirements for parapet heights on over bridge and footbridge structures spanning overhead line electrification equipment	2	07/08/2015
NR/BS/LI/328	Standard affected: NR/SP/ELP/21104 (ISSUE 2). Design and Installation of Electric Track Equipment for DC Electrified Lines	1	28/03/2014
NR/BS/LI/326	Standard affected: NR/L2/OHS/050 (Issue 4), Sentinel Scheme Rules	1	16/04/2014

2.3 Emergency Changes

Reference	Title	Issue	Date
NR/BS/LI/322	Standards affected: NR/L2/TRK/5100. Issue 2. Management of Fencing and Other Boundary Measures SUPERSEDED BY NR/L2/OTK/5100 HISTORIC ON 1 APRIL 2019	1	28/03/2014
NR/BS/LI/306	Standard affected: NR/L1/CIV/032: The Management of Structures [Issue 2]	2	26/09/2014
NR/BS/LI/305	Standards Affected: NR/L2/TRK/001 Issue 6. NR/L2/TRK/2102 Issue 6. NR/L2/TRK/3038 Issue 5. NR/L2/TRK/0032 Issue 5.NR/L2/TRK/0132 Issue 6. NR/L3/TRK/3510/A01 Issue 1. NR/L3/TRK/3510/B01 Issue 1. NR/L3/TRK/1015 Issue 2	2	31/01/2014
NR/BS/LI/292	NR/L3/TRK/1010 (Issue 2). Management of responses to extreme weather conditions at structures. earthworks and other key locations	1	18/07/2013
NR/BS/LI/283	Standard affected: NR/L3/TRK/4004 (Issue 2). Switch and Crossing Assemblies	2	14/09/2015
NR/BS/LI/282	Standard affected: NR/WI/ELP/3091 (Issue 2). DC Electrified Lines Working Instructions SUPERSEDED BY NR/L3/ELP/3091 ISSUE 4 HISTORIC ON 1 DECEMBER 2018	1	24/01/2013
NR/BS/LI/281	Standard affected: NR/SP/ELP/21060 (Issue 2). Issue of Safety Documentation for Work on 650/750 V dc Apparatus	1	24/01/2013
NR/BS/LI/256	Standard affected: NR/SP/ELP/27243 (Issue 1). Specification for Signalling Power Supplies	2	24/10/2016
NR/BS/LI/217	Standards affected: NR/SP/ELP/27224 [Issue: 2] Specification for the installation of cable routes forming part of the traction distribution system	4	25/01/2016
NR/BS/LI/193	Standards affected: NR/L3/CIV/006 Part 11A: Reporting and recording examinations of Structures in CARRS [Issue 2] SUPERSEDED BY NR/L3/CIV/006 – HISTORIC ON 1 APRIL 2020	2	03/09/2014
NR/BS/LI/185	Standard affected: NR/L2/TRK/5100 (Issue 2). Management of Fencing and Other Boundary Measures SUPERSEDED BY NR/L2/OTK/5100 HISTORIC ON 1 APRIL 2019	3	03/03/2017
NR/BS/LI/174	Standard affected: NR/WI/ELP/3091 (E 2). DC Electrified Lines Working Instructions SUPERSEDED BY NR/L3/ELP/3091 ISSUE 4 HISTORIC ON 1 DECEMBER 2018	1	19/04/2010
NR/BS/LI/163	Standard affected: RT/CE/S/130 (Issue 1). Flash-Welded Rails: Site Welded Strings	2	01/10/2010
NR/BS/LI/154	Standard affected: NR/L2/TRK/3011 (Issue 6) Use Of The Geismar THR542 Lightweight Stressing Equipment In Tandem.	1	18/01/2010
NR/BS/LI/146	Standard affected: NR/L2/TRK/5100 (Issue 2). Management of Fencing and Other Boundary Measures SUPERSEDED BY NR/L2/OTK/5100 HISTORIC ON 1 APRIL 2019		31/10/2009
NR/BS/LI/119	Standard affected: NR/WI/ELP/3091 (Issue E2). DC Electrified Lines Working Instructions SUPERSEDED BY NR/L3/ELP/3091 ISSUE 4 HISTORIC ON 1 DECEMBER 2018		12/12/2008
NR/BS/LI/118	DC Electrified Line Working Instruction - standard affected NR/WI/ELP/3091 SUPERSEDED BY NR/L3/ELP/3091 ISSUE 4 HISTORIC ON 1 DECEMBER 2018		21/04/2011
NR/BS/LI/106	Electric Points Heating - standard affected NR/L2/ELP/40045		01/09/2011
NR/BS/LI/101	Standard affected: RT/CE/S/077 Storage. Installation &Testing of TSR &ESR AWS	1	08/09/2008
NR/BS/LI/097	Standard affected NR/WI/ELP/27052 Work Instructions for DC electrified lines in the Northern city line	1	04/06/2008
NR/BS/LI/095	Standard affected NR/WI/ELP/3091. DC electrified lines and working instructions SUPERSEDED BY NR/L3/ELP/3091 ISSUE 4 HISTORIC ON 1 DECEMBER 2018	1	04/06/2008
NR/BS/LI/091	Use of CEMBRE Rail Web Connection Systems on DC Conductor Rail - standard affected NR/GN/ELP/27020	1	27/05/2008
NR/BS/LI/090	Standard affected: NR/WI/ELP/3091. DC electrified lines working instructions. Issue E2 SUPERSEDED BY NR/L3/ELP/3091 ISSUE 4 HISTORIC ON 1 DECEMBER 2018	4	14/02/2014
NR/BS/LI/084	Project D686: Western Territory 650 V Cable Renewals	1	18/04/2008
NR/BS/LI/083	Rail Defect Classification Codes and Summary of Changes to NR/SP/TRK/057 SUPERSEDED BY NR/L2/TRK/001 ISSUE 12 – HISTORIC ON 1 DECEMBER 2018	1	15/05/2008
NR/BS/LI/074	DC Certificates of Isolation associated with circuit breaker - Affected Standard NR/WI/ELP/3091- SUPERSEDED BY NR/L3/ELP/3091 ISSUE 4 HISTORIC ON 1 DECEMBER 2018	1	25/10/2007
NR/BS/LI/072	STL Auxiliary Transformer Failures at Traction Substations or Switching Stations	4	19/10/2007
NR/BS/LI/061	Dangerous Incident Notification: 11kV indoor switchgear type YSF6 manufactured by Yorkshire Switchgear	1	23/11/2006
NR/BS/LI/060	Standard affected: NR/SP/ELP/21032. Traction electrical distribution sites with compromised earthing due to theft of cables	1	23/11/2006
NR/BS/LI/056	Permali Bushings: Access Restrictions	1	11/09/2006
NR/BS/LI/054	Maintenance and Operation of WS Switchgear HISTORIC ON 1 SEPTEMBER 2018	4	04/08/2006
NR/BS/LI/047 · E&P	Bimold Connections on Rectifier Transformers at DC Traction Substations	1	05/05/2006
NR/BS/LI/040	650 V D.C. Traction Power Cables - Support Systems - affected standard NR/SP/ELP/27224	1	20/12/2005
NR/BS/LI/037	Letter of Instruction re Neutral Section trippings at Hayes Withdrawn - Historic on 01/09/2018	4	10/11/2005
NR/BS/LI/034	Programme to replace components in d.c. circuit breakers comprising asbestos containing materials - affected standard- NR/L3/ELP/00110 Withdrawn - Historic on 01/09/2018	4	31/10/2005
NR/BS/LI/032	Labelling of Track Isolating Switches (T.I.S)	1	17/10/2005

2.3 Emergency Changes

Reference	Title	Issue	Date
NR/BS/LI/028	Segregation of D.C. Track Feed Cables	1	22/08/2005
NR/BS/LI/025	Paralleling of EDFE Supply Points New Cross - Croydon. Wimbledon. Northfleet: Restrictions	3	07/01/2008
NR/BS/LI/011	Substation Entry Restrictions for Locations Containing ASEA Minimum Oil 25 kV Switchgear Withdrawn - Historic on 01/09/2018	6	17/10/2006

Network Rail Catalogues



3.1 Network Rail Catalogues

3. **Network Rail Catalogues**

....

3.1 Network Rai	I Catalogues		
NR/CAT/STP001	Catalogue of Network Rail Standards Issue 110; Dec 18		Replaces NR/CAT/STP001 Iss 109; Sep 18
The Network Rail Star Environment, and Cor	dards Catalogue, formerly known as The Line Standards Catalogue, tract & Supply.	lists Standards iss	ued by Engineering, Safety &
Price: Phone			
RT/LS/CAT004	Index of Network Rail Documents Relating to Signalling and Co Equipment: Part 2 – Signalling Structure Drawings Issue 4; Feb		Replaces Iss 3;
This catalogue lists do	cuments (drawings) relating to signalling equipment – Signalling Strue	cture Drawings.	
Price: Phone			
NR/L2/SIG/CAT003	Index of Network Rail Documents Relating to Signalling Equipment: Mechanical & Electrical Drawings Issue 9; Dec 16	Compliance 04/03/17	Replaces RT/L3/CAT003 Iss 8; Mar 15
This catalogue deals v	vith BRS SM (Mechanical) drawings and BRS SE (Electrical) drawings	5	
Price: Phone			
NR/GN/SIG/CAT005	Index of Network Rail Documents Relating to Signalling & Com Equipment Issue 52; Jun 18	munications	Replaces lss 51; Dec 16
incurred when a desig	andard is to provide signal engineers a standardised approach to sign n solution already exists and assists maintainers when fault finding. a listing of typical circuits for signalling and level crossing application:	0 0	prevents additional costs being
1 1100. L			
NR/GN/SIG/CAT006	Index of NR Documents Relating to Signalling and Communica	tions	Replaces

RT/LS/CAT006 lss 10; Aug 04 Equipment Issue 11; Jun 12 This catalogue lists documents (drawings) relating to signalling equipment - Equipment and Systems Specifications. The standards shown in

catalogue 6 are for reference purposes only, they may not reflect today's requirements nor Network Rail's future asset strategy.

Price: Phone

Listing of Network Rail Standards

Copyright Network Rail Network Rail Standards Provided by IHS Markit under license with Network Rail No reproduction or networking permitted without license from IHS

4.1 ASSET INFORMATION

4. Listing of Network Rail Standards

4.1 ASSET INFORMATION

	Level 1		
NR/L1/ADG/001	Asset Data Policy Issue 1; Dec 16	Compliance	Replaces
NICE I/ADG/001	Asset Data I Oncy issue 1, Dec 10	04/03/17	New at Issue 102

This policy specifies the principles for governance of the Network Rail quality management system for asset-related data and information. In support of Network Rail's objective to treat data as an asset, these principles apply to the asset data estate across all its lifecycle stages. *Price:* C

Level 2

NR/L2/ADG/002	Asset Data Governance Framework Manual Issue 2; Mar 17	Compliance 03/06/17	Replaces NR/L2/ADG/002 Iss 1; Dec 16

These modular standards set out the processes within the quality management system for asset-related data and information and for asset data governance:

- data quality planning the process to define data and information requirements and to set plans to maintain the required accuracy of asset related data;
- data architecture management the process to maintain the asset data architecture and at a conceptual level to meet business information needs;
- data stewardship management the process to define the responsibilities for asset data and deliver a stewardship model;
- data flow management the process to identify where and how asset related data is used and maintained throughout Network Rail;
- · data design the process to translate data requirements into logical and physical designs to store and maintain asset related data;
- data quality criteria set-up the process to define the measures and method to (assess) the accuracy of asset related data;
- data error cause analysis the process to perform root cause analysis of identified errors and issues and to develop remediation plans;
- · data processing the processes to collect, maintain and provide asset related data for reporting and use;
- · data quality measurement the process to measure the accuracy of asset related data;
- data error correction the process to correct / fix asset related data issues and errors;
- verification and validation of asset related data the process to perform self-assurance and cross functional assurance of the accuracy of asset related data and the effectiveness of the asset data governance framework; and,
- operate the asset data governance framework the process to maintain and modify the asset data governance framework.

Price: C Standard only; Complete, F See below for details of modules and individual pricing

NR/L2/ADG/002/	Module	Issue	Issue Date	Price
01	Data Quality Planning	1	Dec 2016	В
02	Data Architecture Management	1	Dec 2016	В
03	Data Stewardship Management	1	Dec 2016	В
04	Data Flow Management	1	Dec 2016	В
05	Data Design	1	Dec 2016	В
06	Data Quality Criteria Set-up	1	Dec 2016	В
07	Data Error Cause Analysis	1	Dec 2016	В
08	Data Quality Measurement	1	Dec 2016	В
09	Data Error Correction	1	Dec 2016	В
10	Data Processing – Collection	1	Dec 2016	В
11	Data Processing – Maintenance	1	Dec 2016	В
12	Data Processing – Presentation for use	1	Dec 2016	В
13	Validation and Verification of Asset Data	1	Mar 2017	С
14	Operate Asset Data Governance Framework	1	Mar 2017	С

	Level 5		
NR/L3/AIF/003	Asset Data Management for Ellipse and GEOGIS Issue 1; Sep 10	Compliance 04/12/10	Replaces See below

Replaces: NR/L2/EBM/MG0027, (NR/L3/MTC/MG0027) Iss 2, NR/L3/EBM/AM0001 Iss 2 This standard specifies the processes that are used to manage changes to data concerning the infrastructure assets of Network Rail.

Price: C

NR/L3/AIF/005	Management of Asset Data and Information in the Rail Vehicle Asset Register Issue 2; Sep 11	Compliance 03/09/11	Replaces NR/L3/AIF/005 lss 1; Sep 10
This standard implama	nto the requirements of ND/L2/ALE/001 Accept data management for	agasta sentainad ir	the Deil Vehicle Accet Degister

This standard implements the requirements of NR/L2/AIF/001, Asset data management for assets contained in the Rail Vehicle Asset Register (RVAR).

Price: B

4.2 CIVIL ENGINEERING

4.2.1 Civil Engineering

4.2 CIVIL ENGINEERING

4.2.1 Civil Engineering

Company Standards

RT/CE/P/044 Managing Structures Works Issue 1; Apr 04

The purpose of this Network Rail Standard is to define the requirements for works to new and existing structures on, over or under Network Rail's infrastructure such that there is no unacceptable risk to safety as a result of their Design or construction. Responds to GC/RT5180, GC/RT5203 and GK/RT0033

Price: D (Contains NR/BS/LI/045 (Expired), NR/BS/LI/187 (Expired), NR/BS/LI/188 (Expired))

	Specifications (including Procedures)			
RT/CE/S/080	Management of Existing Bridges and Culverts Issue 1; Apr 04	Replaces RT/CE/P/023 lss 3; Feb 99 RT/CE/S/222 lss 1; Feb 99		
	The purpose of this Specification is to define the requirements for the management of existing Bridges and Culverts on, over or under Network Rail's infrastructure such that there is no unacceptable risk to safety as a result of their condition, use or location.			
Price: D (Contains N	IR/BS/LI/264 (Expired))			
RT/CE/S/082	Management of Existing Retaining Walls Issue 1; Apr 04	Replaces RT/CE/P/023 lss 3; Feb 99 RT/CE/S/222 lss 1; Feb 99		
	Specification is to define the requirements for the management of existing Retaining Wa unacceptable risk to safety as a result of their condition, use or location.	alls on Network Rail's infrastructure		
RT/CE/S/084	Management of Existing Tunnels Issue 1; Apr 04	Replaces RT/CE/P/023 lss 3; Feb 99 RT/CE/S/222 lss 1; Feb 99		
	Specification is to define the requirements for the management of existing tunnels within ceptable risk to safety as a result of their condition, use or location.	n Network Rail's infrastructure such		
RT/CE/S/087	Management of Existing Buildings and Station Structures Issue 1; Apr 04	Replaces RT/CE/P/023 lss 3; Feb 99 RT/CE/S/222 lss 1; Feb 99		
	Specification is to define the requirements for the management of existing Buildings and tructure such that there is no unacceptable risk to safety as a result of their condition, u			
RT/CE/S/089	Management of Existing Coastal, Estuarine and River Defences Issue 1; Apr 04	Replaces RT/CE/P/023 lss 3; Feb 99 RT/CE/S/222 lss 1; Feb 99		
	Specification is to define the requirements for the management of existing Coastal, Estu such that there is no unacceptable risk to safety as a result of their condition.	uarine and River Defences on Network		
RT/CE/S/091	Management of Existing Ancillary Structures Issue 1; Apr 04	Replaces RT/CE/P/023 lss 3; Feb 99 RT/CE/S/222 lss 1; Feb 99		
	Specification is to define the requirements for the management of existing Ancillary Stru such that there is no unacceptable risk to safety as a result of their condition, use or loc			
RT/ENGP/06	Buildings, Stations & Depots Engineering Policy Issue 2; Dec 01	Replaces		
	ons and Depots (BS&D) engineering policy sets out a proactive and pragmatic asset ma oving ('renewal improvements'), enhancing (new and improved) assets and rationalising			

NR/L1/CIV/04	National Asset Protection and Optimisation Delivery	Compliance	Replaces
	Framework Issue 1; Jun 18	01/09/18	New at Issue 108

This document provides a National framework for Network Rail's Asset Protection and Optimisation function.

Price: C

NR/L1/CIV/032	The Management of Structures Issue 2; Sep 09	Compliance 05/12/09	Replaces RT/CE/P/032 lss 1; Apr 04
		03/12/03	111/0L/1/032 133 1, Apr 04

The purpose of this standard is to define the essential procedures that have to be followed so that no unacceptable risk to the safe use or performance of railway infrastructure will arise from the stability, load-bearing capacity, condition or use of existing structures.

Price: E (Contains NR/BS/LI/176 (Expired), NR/BS/LI/192 (Expired), NR/BS/LI/306 Issue 2)

NR/L1/CIV/094	National Asset Protection and Optimisation Delivery Framework Issue 1; Jun 18	Compliance 01/09/18	Replaces New at Issue 108

This document provides a National framework for Network Rail's Asset Protection and Optimisation function.

Price: C

NR/L2/CIV/003	Engineering Architectural Assurance of Building and Civil	Compliance	Replaces
	Engineering Works Issue 5; Dec 18	02/03/19	NR/L2/CIV/003 lss 4; Jun 12

Level 2

This business process sets out:

• the engineering and architectural assurance of Works to Building and Civil Engineering infrastructure; and

• Entry into (Operational) Service (EIS) requirements for such Works.

Price: F

|--|

Replaces: NR/L3/CIV/005 Iss 2, NR/L3/TRK/002/D08 Iss 1, NR/L3/TRK/002/D18 Iss 1, TWI 2B009 ISS 1, TWI 2B011 ISS 1, TWI 2B012 ISS 1, TWI 2B013 ISS 1, TWI 2B014 ISS 1, TWI 2B017 ISS 1

This Manual helps mitigate the risk of drainage system failure by promoting a co-ordinated approach to the management of railway drainage assets.

Price: D Standard only; Complete, Phone

See below for details of modules and individual pricing

NR/L2/CIV/005/	Title	Issue	Issue Date	Price
01	Drainage Asset Management	1	Jun 2018	С
02	Railway Drainage	1	Jun 2018	D
03	Drainage Management Plans	1	Jun 2018	С
04	Drainage Inspections	1	Jun 2018	D
05	Drainage Surveys	1	Jun 2018	D
06	Drainage Evaluation	1	Jun 2018	С
07	Drainage Intervention	1	Jun 2018	D
08	Drainage Assessment	1	Jun 2018	С
09	Drainage Design	1	Jun 2018	D
10	Drainage Installation	1	Jun 2018	С
11	Drainage Maintenance	1	Jun 2018	С
12	Maintenance of Chambers	1	Jun 2018	С
13	Maintenance of Pipes	1	Jun 2018	С
14	Maintenance of Channels including Ditches	1	Jun 2018	С
15	Maintenance of Culverts	1	Jun 2018	С

NR/L2/CIV/035

Structural Assessments Issue 1; Dec 17

```
Compliance
02/03/19
```

Replaces RT/CE/S/035 Iss 2: Feb 04 (NR/SP/CIV/035)

This document sets out the procedures and defines the methods and requirements for carrying out Structural Assessments. It forms part of the control barrier 'Carry out Structural Assessment and implement actions' to prevent functional failure of the structure.

See below for details of modules and individual pricing Price: C Standard only; Complete, F

NR/L2/CIV/035/	Title	Issue	Issue Date	Price
MOD01	Management of Structural Assessment	1	Dec 2017	D

NR/L2/CIV/035/	Title	Issue	Issue Date	Price
MOD02	Carry Out Structural Assessment	1	Sep 2017	E

NR/L2/CIV/044	Planning, Design and Construction of Undertrack Crossings	Compliance	Replaces
	Issue 3; Jun 17	02/09/17	RT/CE/S/044 Iss 2; Aug 04

This Network Rail Business Process Document defines the requirements for the planning, design and construction of undertrack crossings to maintain:

· safe operation of trains; and / or

• the safe movement and control of people to and from the trains.

It contains requirements supplementary to NR/CS/CIV/044. Compliance with this Specification and the Procedures and Specifications referenced in it, will deliver compliance with the Railway Group Standards in respect of the design and construction of undertrack crossings.

Price: E

NR/L2/CIV/072	Wind Loading of Overhead Line Equipment and Structures	Compliance	Replaces
	Issue 1; Dec 15	05/03/16	NR/GN/ELP/27039 Iss 2; Feb 06

This standard enables Network Rail to achieve economy, safety and performance in the design of overhead line equipment, structures and foundations.

Guidance is provided on the application of design to the structural Eurocodes, as well as supplementary information to the application of BS EN 50119:2009.

Price: E

NR/L2/CIV/073	Design of Overhead Line Structures Issue 1; Dec 15	Compliance	Replaces
		05/03/16	RT/E/S/27215 lss 1; Dec 04

This standard enables Network Rail to achieve economy, safety and performance in the design of overhead line equipment. Guidance is provided on the application of design to the structural Eurocodes, as well as supplementary information to the application of BS EN 50119:2009.

Price: D

NR/L2/CIV/074	Design and Installation of Overhead Line Foundations	Compliance	Replaces
	Issue 1; Dec 17	03/03/18	New at Issue 106

This standard defines the requirements for the design of foundations for Overhead Line Equipment, to achieve economy, safety and performance and mitigate the risk of dewirements.

Guidance is provided to the application of design to the structural Eurocodes, as well as supplementary information to the application of BS EN 50119: 2009.

Price: D

NR/L2/CIV/086 Management of Earthworks Issue 8; Sep 18 Compliance 01/09/18 Replaces NR/L2/CIV/086 Iss 7; Mar 18
--

This process outlines the procedures that manage the geotechnical controls mitigating the risks of:

loss of track support and/or track geometry;

• slope failure leading to loss of kinematic envelope and/or track geometry.

Price: D Standard only; Complete, Phone See below for details of modules and individual pricing

NR/L2/CIV/086/	Title	Issue	Issue Date	Price
Mod01	Earthwork Evaluations	1	Sep 2017	С
Mod02	Earthwork Assessments	1	MAr 2018	С
Mod04	Earthworks Interventions	1	Sep 2017	С
Mod05	Earthwork Mitigations	1	Sep 2017	С
Mod06	Earthworks Monitoring Strategy Selection and Implementation	1	Sep 2017	D
Mod07	Earthworks Operational Restriction Selection and Implementation	1	Sep 2017	В
Mod08	Earthworks temporary restraint selection and implementation	1	Sep 2017	С
Mod09	Earthworks Adverse/Extreme Weather Risk Assessment	1	Sep 2017	С
Mod11	Definition of Earthworks Derailment Models	1	Sep 2017	D
Mod12	Definition of Earthwork Criticality	1	Sep 2017	D
Mod13	Management of Vegetation on Earthworks	1	Sep 2018	D

 NR/L2/CIV/140
 Model Clauses for Civil Engineering Works Issue 12; Mar 17
 Compliance 03/06/17
 Replaces

 NR/L3/CIV/140 Iss 11; Jun 16

The purpose of the standard is to define the requirements for the production and use of Model Clauses for specifying Civil Engineering Works.

Price: C Standard only; Complete, Phone

See below for details of modules and individual pricing

Sections	Title	Issue	Issue Date	Price
10	General	2	Jun 2008	E

Sections	Title	Issue	Issue Date	Price
21	Aerial Survey	1A	Sep 1996	D
22	Land and Trackwork Surveys	1A	Sep 1996	D
23	Structural Repair Survey	2	Jun 2010	
25	Presentation of Survey Data and Information	1A	Sep 1996	D
30 - 35	Ground Investigation	1C	Dec 1996	D
	30:General Requirements for Ground Investigation			
	31:Schedule 1: Information			
	32:Schedule 2: Exploratory Holes			
	33:Schedule 3: Employer's Representative's Facilities			
	34:Schedule 4: Specification Amendments			
	35:Schedule 5: Specification Additions			
40	Demolition and Site Clearance	2	Jun 2008	С
50	General requirements for Earthworks and Excavations	2	Sep 2010	B
51	Excavations	2	Sep 2010	С
52	Earthworks	2	Sep 2010	D
53	Grouting of Embankments	2	Sep 2010	C
70	General Requirements for Piling	2	Mar 2010	C
71	Precast Concrete Piles	2	Mar 2010	B
72	Cast-in-place Piles	2	Mar 2010	B
73	Steel Piles	2	Mar 2010	B
74	Timber Piles	2	Mar 2010	В
74 75	Testing of Piles	2	Mar 2010	B
76		2	Mar 2010	C
77	General Requirements for Embedded Retaining Walls	2	Mar 2010	В
78	Diaphragm Walls	2		B
	Embedded Retaining Walls constructed using Bored Concrete Piles		Mar 2010	
79	Sheet Pile Walls	2	Mar 2010	B
83	Structural Concrete Repairs	2	Aug 2008	D
85	Concrete for Ancillary Purposes	2	Aug 2008	B
93	Structural Steelwork Repairs	1A	Feb 1997	D
100	Bearings	2	Jun 2010	C
100GN	Guidance Note for the specification of bearings	2	Jun 2010	С
110	General requirements for Waterproofing Underline Bridges	2	Dec 2008	С
111	Tightly bonded systems for Underbridge Bridges	2	Dec 2008	В
112	Loose-laid systems for Underline Bridges	2	Dec 2008	A
113	Waterproofing road carrying Bridges	2	Dec 2008	D
114	Tanking	2	Dec 2008	A
120	General Requirements for Bridge Installation Methods and Temporary Works	3	Jun 2008	В
121	Bridge Installation by Sliding or Rolling	3	Jun 2008	С
122	Bridge Installation by Large Capacity Crane	3	Jun 2008	В
123	Bridge Installation Using Self Propelled Lifting Vehicles	3	Jun 2008	С
124	Temporary Works Tunnels Constructed Using a Shield	3	Jun 2008	С
125	Bridge Installation by Thrust Boring	3	Jun 2008	С
126	Temporary Bridges	3	Jun 2008	С
130 - 134	Inspection of New Steelwork, Precast Concrete, Protective Treatment and Waterproofing	1A	Jan 1997	D
	130:General Requirements for Inspection			
	131:Inspection of New Steelwork			
	132:Inspection of Precast Concrete			
	133:Inspection of Protective Treatment			
	134:Inspection of Waterproofing			
150	Brickwork, Blockwork and Masonry	1C	Sep 1994	D
153	Brickwork and Masonry Repairs	1A	May 1997	E
160	General requirements for structural timber	2	Dec 2009	С
160GN	Guidance Note for structural timber	2	Dec 2009	С
161	Design requirements for structural timber	2	Dec 2009	B
162	Workmanship for structural timber	2	Dec 2009	B
163	Maintenance and repair of structural timber	2	Dec 2009	B
164	Timber preservation and fire protection	2	Dec 2009	B
170	General requirements for protective treatments	2	Jun 2009	C
170	Maintenance coating works	2	Jun 2009	A
		-	0011 2003	

Sections	Title	Issue	Issue Date	Price
173	Protective coating of existing structural steelwork and ironwork	2	Jun 2009	В
174	Protective coating of timber surfaces	2	Jun 2009	В
175	Protective coating of concrete and masonry surfaces	2	Jun 2009	В
176	Protective coating systems	2	Jun 2009	С
180 - 182	Building and Structure Drainage	1C	Mar 1996	D
	180:General Requirements for Drainage			
	181:Materials			
	182:Installation			
185 & 186	Track Drainage	1B	Jan 1997	D
	185:Track Drainage			
	186:Maintenance of Track Drainage			
190 & 191	External Service Ducts and Cable Troughing	1C	Feb 1996	D
	190:Ducts			
	191:Cable Troughing			
200	General Requirements for Roads and Pavings	2	Sept 2009	A
200	Subgrade and Formation Works	2	Sept 2009	A
201	Road Pavements	2	Sept 2009	C
203	Kerbs, Footways and Paved Areas	2	Sept 2009	A
203	Traffic Signs and Road Markings	2	Sept 2009	A
210	Permanent Way General	1B	Mar 1997	D
210 211	Permanent Way Design	1B	Mar 1997	C
212	Installation of New and Renewal of Existing Permanent Way	1B	Mar 1997	D
212	Permanent Way Acceptance Standards	1B 1B		C
			Mar 1997	D
214	Inspection of Permanent Way	1B	Mar 1997	E
215	Maintenance of Permanent Way	1B	Mar 1997	
216	Permanent Way Materials	1B	Mar 1997	C
217	Construction Standards for Permanent Way	1B	Mar 1997	C
218	Permanent Way Small Plant, Tools and Equipment	1B	Mar 1997	В
219	Permanent Way Ancillary Equipment	1B	Mar 1997	C
220	Permanent Way Incident Management	1B	Mar 1997	C
221	Permanent Way for Bridgework	1A	Mar 1997	E
225	Permanent Way Particular Specification (Plain Line Renewals)	1B	Mar 1997	С
226	Permanent Way Particular Specification (S&C Renewals)	1A	Mar 1997	С
227	Permanent Way Particular Specification for Bridgeworks	1A	Mar 1997	С
230	General Requirements for Level Crossings	1A	Jan 1997	С
230GN	Level Crossing Guidance Notes for Specifiers	1A	Jan 1997	D
231	Public Vehicular Level Crossings	1A	Jan 1997	D
232	Occupation and Accommodation Level Crossings	1A	Jan 1997	С
233	Footpath, Bridleway and Other Minor Types of Level Crossings	1A	Jan 1997	В
240	Fencing and Gates	2	Jun 2008	D
250 - 253	Landscaping	1C	Mar 1996	D
	250:Preparation of Topsoil			
	251:Grass Seeding and Turfing			
	252:Planting of Shrubs and Trees			
	253:Maintenance of Landscaped Works			
255 - 257	Management of Lineside Vegetation	1 B	Mar 1996	E
	255:General Requirements for the Management of Lineside Vegetation			
	256:Weedkilling			
	257:Tree Felling and Scrub Clearance			
1700	Structural Concrete	1	Mar 2017	Phone
1800	Structural Steelwork	1	Jun 2016	E

NR/L2/CIV/168

Asbestos Management Issue 1; Mar 17

Compliance 03/09/21 Replaces New at Issue 103

This business process sets out the process by which Network Rail will comply with the current Control of Asbestos Regulations (CAR) and associated approved code of practice and guidance L143.

Price: D

4.2.1 CIVII LI	igineering			Level
NR/L2/CIV/171	Examinations, Inspections and Assessments of Buildings & Architecture Assets: Structures and Fabric Issue 1; Dec 17	Complia 03/03/18		aces at Issue 106
	provides detail on the process to instruct and review examinations, inspect entify risk to the safe operation of railway infrastructure associated with Bu			
NR/L2/CIV/172	Buildings and Architecture: Instructing Reactive, Minor Emerging Works and Business Plan Interventions Issue 1; Dec 17	Complia 03/03/18		aces at Issue 106
This document c Electrical (M&E) <i>Price: C</i>	outlines the business process for the planning, investment and maintenanc assets.	e manager	nent of building	fabric and Mechanical and
NR/L2/CIV/177	Monitoring Track Over or Adjeacent to Building and Civil Engineering Works Issue 1; Jun 17	Complia 02/09/17		aces at Issue 104
safe operathe safe m	rocess defines the requirements for monitoring of the track over or adjacen ation of trains; and / or novement and control of people to and from the trains. It contains specific i jineering works.	-	-	-
NR/L2/CIV/295	Scour Assessment of Bridges, Culverts and Retaining Walls Issue 2; Sep 18	Complia 01/12/18		aces 2/CIV/295 lss 1; Jun 17
NR/L3/CIV/006	Level 3 Handbook for the Examination of Structures Issue 8; Jun 17	Complia	nce Repla	2005
NR/L3/CIV/000		01/04/20		3/CIV/006 lss 7; Dec 16
Price: C Standa	this handbook is to define the requirements and provide recommendations rd only; Complete, Phone etails of modules and individual pricing			ictures.
NR/L3/CIV/006/	Document Title	Issue	Issue Date	Price
01A	Part 1A: Purpose, scope and definitions	3	Jun 2010	D Contains NR/BS/LI/167 (Expired)
01B	Part 1B: Types of Examination Regime	2	Jan 2014	С
01C	Part 1C: Determining the Examination Regime	5	Jan 2014	D
01D	Part 1D: Competency, Preparation for Examinations and Other Common Requirements	2	Sep 2015	C
01F	Part 1E: Protective Treatment			
)2A	Part 2A: Bridges	2	Jun 2010	D
)2B	Part 2B: Tenanted Bridge Spans	2	Jun 2010	C
)2C	Part 2C: Condition Marking of Bridges	1	Jun 2010	F
)2D	Part 2D: Hidden Parts of Bridges			
)2E)2F	Part 2E: Fatigue in Bridges Part 2E: Condition Marking of Ecothridges			
	Part 2F: Condition Marking of Footbridges	2	Jun 2009	C
03A 03B	Part 3A: Culverts Part 3B: Condition Marking of Culverts	2	Juli 2009	
03B 04A	Part 4A: Lined Tunnels	1	Sep 2009	C (Contains NR/BS/LI/34
04A 04B	Part 4B: Unlined Tunnels	1	Sep 2009	C (Contains NR/BS/LI/34
04D	Part 4C: Recording of Tunnel Examinations and Condition Marking Index Score	2	Dec 2016	Phone
04D	Part 4D: Unlined Tunnel Geotechnical Risk Assessment Guidance	1	Sep 2009	D; + Excel, Phone
054	Deat 5: Detailer Malle	0		

Part 5: Retaining Walls

Part 7B: Buildings

Part 5B: Condition Marking of Retaining Walls

Part 6: Coastal, Estuarine and River Defences

Part 7C: Condition Marking of Operational Property

Part 7A: Operational Property Structures

05A

05B

06

07A

07B

07C

Jun 2010

Sep 2009

Jun 2010

Jun 2010

2

1

1

1

С

С

В

С

NR/L3/CIV/006/	Document Title	Issue	Issue Date	Price
08	Part 8: Ancillary Structures	2	Jun 2017	В
09A	Part 9A: Earthworks			
09B	Part 9B: Condition Marking of Earthworks			
10	Part 10: Drainage	-	NR/L3/CIV/005	
11A	Part 11A: Reporting and Recording Examinations of Structures in CARRS	4	Jun 2017	D
11B	Part 11B: Reporting and Recording Examinations of Operational Property Structures and Inspections of Buildings in OPAS	1	Jun 2010	E
11C	Part 11C: Reporting and Recording Examinations of Earthworks using GISmo			
11D	Part 11D: Reporting and Recording of Bridge Strikes	-	NR/L3/CIV/176	
12A	Part 12A: Evaluation of Examinations of Structures: Guidance for an Examiner			
12B	Part 12B: Evaluation of Examinations of Operational Structures and Buildings			
12C	Part 12C: Evaluation of Examinations of Structures: Guidance for an Asset Manager			
13A	Guide to use of CARRS			
13B	Guide to use of OPAS			
13C	Guide to use of Earthwork GIS database			

NR/L3/CIV/00012 Road Vehicle Incursions: Risk Assessment of Public and Non-Public Bridge and Neighbouring Sites Issue 1; Jun 15

Compliance 5 05/09/15

Replaces RT/LS/G/00012 lss 1; Jun 03

This standard enables Routes to reduce the risks associated with road vehicle incursions at:

- · Overbridge sites at local roads, dual-carriageways and motorways;
- Neighbouring sites where road and rail run alongside each other

Price: D Additional Excel Content Available: Phone

NR/L3/CIV/020	Design of Bridges Issue 1; Mar 11	Compliance 04/06/11	Replaces RT/CE/S/007 Iss 1; Jun 10

The purpose of the standard is to define the requirements for the structural Design of Bridges and Bridge-like structures

Price: F (Contains NR/BS/LI/331)

NR/L3/CIV/023	Assessment of Footbridges Issue 1; Mar 18	Compliance 02/03/19	Replaces New at Issue 107	
This document provide	es requirements and advice for the assessment of footbridges.			
Price: E				
NR/L3/CIV/024	Assessment of Operational Property Structures Issue 1; Mar 18	Compliance 02/03/19	Replaces New at Issue 107	
This document provide	es requirements and advice for the assessment of Operational Prope	rty structures.		
Price: E				
NR/L3/CIV/028	The Management of Reports of Safety-Related Events on Civil Engineering Infrastructure Issue 5; Sep 15	Compliance 05/09/15	Replaces NR/L3/CIV/028 lss 4; Sep 11	
	rating Safety-Related Events, and s for recording, reporting and reviewing the details of such Events.			
NR/L3/CIV/030	Platform Components and Prefabricated Construction Systems Issue 3; Sep 11	Compliance 03/12/11	Replaces RT/E/PS/00030 Iss 2; Jun 05	
This specification provides specification requirements for manufactured platform components and pre-fabricated platform systems to be installed at Network Rail owned stations.				
Price: D				

NR/L3/CIV/037	Managing the Risk Arising from Mineral Extraction and Landfill Operations Issue 3; Dec 08	Compliance 01/03/09	Replaces NR/SP/CIV/037 lss 2; Apr 04 (RT/CE/P/037)
---------------	--	------------------------	--

The purpose of this standard is to define the procedures and responsibilities for managing the risks that Mineral Extraction and Landfill operations pose to Network Rail's operations and infrastructure

Price: B

	Issue 3; Dec 17)3/03/18			IV/142 lss 2; Sep 10
Price: C NR/L3/CIV/142	The Management of the Movement of Abnormal Road Loa	ads (Complia		Replace	s
 define the req unacceptable ris reduce the ris Bridge and imple reduce train d 	Network Rail standard is to: uirements for the management of Underline and Overline Bridges k to safety as a result of Bridge Strikes; ks to the operational railway from Bridge Strikes, as far as is reas ementing mitigating measures as necessary; elays resulting from Bridge Strikes, as far as is reasonably praction	sonably p	oracticat	le, by as	sessing th	ne safety risks at each
NR/L3/CIV/076	Management of the Risk of Bridge Strikes from Road Vehicles and Waterborne Vessels Issue 4, Sep 10		Complia)4/12/10	nce	Replace NR/L3/C	e s :IV/076 Iss 3, Jun 2008
Price: D						
	tandard is to define the requirements for geotechnical designs ur	ndertake	n for Ne	twork Ra	il.	
NR/L3/CIV/071	Geotechnical Design Issue 4; Jun 11		Complia 3/09/11	nce	Replace NR/L3/C	e s CIV/071 Iss 3; Mar 10
				00p 2017		
Mod03 Mod04	Definition of Rock Slope Hazard Index Definition of Soil Embankment Hazard Index		1	Sep 2017 Sep 2017		F D
Mod02	Definition of Soil Cutting Hazard Index		1	Sep 2017		D
Mod01	Definition of Risk Evaluation Matrix		1	Sep 2017		С
NR/L3/CIV/065/	Title		Issue	Issue Da		Price
Price: D Standard or	nly; Complete, Phone See below for details of modules a	and indiv	ridual pri	cing		
 loss of track s 	ss manages the control, 'earthwork examination', mitigating the four port or track geometry; ading to loss of kinematic envelope or track geometry.	ollowing	risks:			
NR/L3/CIV/065	Examination of Earthworks Manual Issue 6; Sep 17	3	Complia 31/12/17	nce	Replace NR/L3/C	e s IV/065 Iss 5; Dec 14
Price: E						
	ovides the performance criteria for waterproofing systems propos lations for tests to be carried out to prove compliance with the pe				k Rail's ur	derline bridge decks and
NR/L3/CIV/041	Waterproofing Systems for Underline Bridge Decks Issue 3; Aug 08		complia 6/06/09	nce	Replace RT/CE/S	e s 6/041 Iss 2; Aug 01
The purpose of this Network Rail's infras Price: E	standard is to define the requirements for the selection, application tructure.	on and re	eapplicat	ion of pro		baung systems to
NR/L3/CIV/040	Specification for the use of Protective Coating Systems Issue 1; Mar 09	(Complia 05/12/09	1	Replace New at I	ssue 71
sealants for use on I Price: E	Vetwork Rail's infrastructure.					
	Protective Coatings and Sealants Issue 5; Mar 09 standard is to define the procedures and test methods that shall b		05/12/09 red wher			3/039 Iss 4; Feb 02 rtifying coatings and
NR/L3/CIV/039	Specification for the Assessment and Certification of		Complia		Replace	
ollowing this proced	standard is to define the procedure for managing the potential eff ure (a) such effects will not produce an unacceptable risk to the i /orks to manage such effects or for requiring Reservation of Supp	ntegrity,	safe use	e or perfo	rmance o	f the rail infrastructure,
			01/03/09 N (F		(RT/CE/I	,
NR/L3/CIV/038	Managing the Potential Effects of Coal Mining Subsidenc Issue 1: Dec 08				Replace	

The purpose of this document is to define the requirements for the management of the movement of Abnormal Road Loads over Network Rail structures. These procedures form a control barrier against the threat of overloading by live loads to structures.

Price: C

NR/L3/CIV/151	Engineering Assurance of Standard Designs and Details for Building and Civil Engineering Works Issue 6; Mar 12	Compliance 03/03/12	Replaces NR/L3/CIV/151 Iss 5; Mar 11
	Indard is to issue Standard Designs and Details for Building and Civil on in NR/L2/CIV/003 on the process for their application.	Engineering Works	s, along with supplementary
Price: D			
NR/L3/CIV/151/F010	Index of Standard Designs and Details for Building and Civil Engineering Works Issue 12; Dec 18	Compliance N/A	Replaces NR/L3/CIV/151/F010 Iss 11; Mar 18
	es provides lists of Drawings, Engineering Assurance Forms, Technic	al User Manuals an	d Selection Guides.
Price: D			
NR/L3/CIV/160	The Design of Car Parks for Railway Stations and Depots Issue 1; Jun 09	Compliance 05/12/09	Replaces New at Issue 72
The purpose of the sta	ndard is to provide direction and guidance on the design of car parks	s for railway stations	and depots.
Price: F			
NR/L3/CIV/162	Platform Extensions Issue 2; Sep 11	Compliance 03/12/11	Replaces NR/L3/CIV/162 Iss 1; Mar 10
This Standard provide Trains Programme.	s requirements and guidance on works to extend existing platforms a	t stations; for exam	ple, those involved in the Longer
Price: D (Contains NR	/BS/LI/371)		
NR/L3/CIV/164	Legionnaires' Disease — The Control of Legionella Bacteria in Water Systems Issue 1; Sep 11	Compliance 03/12/11	Replaces New at issue 81
	andard is to raise awareness of legionella risks and obligations of err uirements provided to reduce the growth of legionella and subsequer		
Price: C			
NR/L3/CIV/176	Management of Reports on Bridge Strikes Issue 4; Sep 10	Compliance 04/12/10	Replaces NR/L3/CIV/176 Iss 3; Jun 06
	etwork Rail standard is to define the processes and the responsibilitie	es for reporting infor	mation on Bridge Strikes.
Price: C			
NR/L3/CIV/185	Management of Reports of Safety Related Geotechnical Incidents Issue 1; Sep 17	Compliance 31/12/17	Replaces New at Issue 105
staff and earthworks re loss of track sup	es the control, 'the receipt of ad-hoc reports from train operating con eporting procedures', relating to the risks of: oport and/or track geometry ding to loss of kinematic envelope and/or track geometry.	npanies, freight ope	rating companies, Network Rail
Price: C			
NR/L3/CIV/190	Developing Extreme Weather Plans Issue 1; Dec 17	Compliance 03/03/19	Replaces New at Issue 106
An Extreme Weather F • identifies structu • outlines the mar	cument is to define a standard approach for the development of Extr Plan (Structures) (EWPS): ures at risk from extreme weather; nagement actions to protect the structures under these conditions; ar dure for receiving and acting upon notifications of extreme weather.		for Structures assets.
NR/L3/CIV/300	Managing Complaints About Pigeons Issue 1; Jun 07	Compliance	Replaces

The purpose of this Work Instruction is to define:

The procedure for managing complaints and Legal Notices concerning the nuisance caused by pigeons
The roles and responsibilities of Network Rail employees in managing such complaints and Notices.

The procedure is designed to deliver an amicable, timely and cost-effective solution that satisfies all legal obligations.

Price: D

02/06/07

CIV/RES Guidance

Guidance Notes (Including Codes of Practice) NR/GN/CIV/001 Waterproofing Underline Bridge Decks Issue 3; Aug 08 Replaces RT/CE/C/001 Iss 2: Aug 01 The purpose of this standard is to supplement NR/GN/CIV/041: Waterproofing systems for Underline Bridge decks by providing information on; · the types of Waterproofing Systems, and their components, · the selection of a Waterproofing System for a particular bridge deck, • the detailing of a Waterproofing System, · the application of a Waterproofing System, • the performance criteria for a Waterproofing System. Price: D NR/GN/CIV/002 The Use of Protective Treatments and Sealants Issue 5; Mar 09 Replaces RT/CE/C/002 Iss 4; Feb 02 The purpose of this standard is to support NR/L3/CIV/040: Specification for the use of protective coating systems by providing guidance and information on the selection, application and reapplication of such systems to Network Rail infrastructure. Price: F NR/GN/CIV/025 The Structural Assessment of Underbridges Issue 3: Jun 06 Replaces RT/CE/C/025 Iss 2; Feb 04 The purpose of this document is to provide recommendations for applicable standards and analytical methods which may be used to determine the load carrying capacity of existing Network Rail underbridges. Price: Phone NR/GN/CIV/163 Management of Water Supply Issue 1: Dec 10 Replaces New at Issue 78 The purpose of this document is to establish roles and responsibilities for the monitoring, reporting, tracking and repair of water leaks, as well as the process for claims resulting from water leaks, leading to the proactive management of water consumption. Price: C NR/GN/CIV/165 De-icing of Operational Property Assets Issue 1: Dec 10 Replaces New at Issue 78 This Guidance Note provides recommendations and guidance on the use of de-icing products on all Network Rail Operational Property. This includes both Franchised Stations and Managed Stations, Depots and lineside buildings. Price: B NR/GN/CIV/166 R22 Refrigerant Systems - Phasing out Issue 1: Dec 10 Replaces New at Issue 78 This guidance is provided for phasing out of R22 refrigerant systems currently in use on all Network Rail Operational Property, in accordance with EU Regulations for reduction of greenhouse gases and gases which are likely to cause damage to the ozone layer. Guidance is provided for suitable cost effective alternatives to R22. This guidance applies to all R22 refrigerant systems present in Stations, Depots and all lineside buildings. Price: C NR/GN/CIV/201 Managing bridge strike incidents - Good Practice Guide for Bridge Strike Replaces NR/GN/CIV/201 Issue 3; Apr 06 Nominees Issue 4: Jun 2008 The purpose of NR/GN/CIV/201 is to provide guidance and additional information on the processes to be followed by Bridge Strike Nominees during examinations of Bridges following a reported bridge strike, and gives examples showing the damage limits to a bridge following a bridge strike up to which Bridge Strike Nominees are authorised to permit train movements. Price: C NR/GN/CIV/202 Management of the Risk of Bridge Strikes Issue 3; Sep 10 Replaces NR/GN/CIV/202 Issue 2; Jun 2008 The purpose of this Guidance Note is to provide guidance and information to those within Network Rail, and its suppliers, contractors and consultants who have responsibilities for complying with the requirements of NR/L3/CIV/076 Management of the risk of Bridge Strikes from road vehicles and waterborne vessels. Price: Phone NR/GN/CIV/203 Evaluation and Assessment of Earthworks Issue 1; Oct 07 Replaces The purpose of this document is to provide guidance on the Evaluation and Assessment of Earthworks. The objectives of these key activities of the asset management cycle are (a) to determine or confirm the stability of existing Earthworks, and (b) to assess the risk posed by the continued use of an Earthwork. The information from (a) and (b) may be used in the design of remedial works to the Earthwork.

Price: B

4.2 CIVIL ENGINEERING 4.2.2 Railway Estates Policy & Planning

CIV/RES CIV SINs; RES Guidance

Replaces New at Issue 110

Replaces

NR/GN/CIV/208 Ground Investigation Issue 1; Dec 18

The purpose of this guidance note is to provide guidance, information and best practice on the design and implementation of ground investigations.

This document provides guidance on railway specific aspects of ground investigation, including ecological surveys, contaminated land, buried services, operational railway restrictions and mining.

Price: D

NR/GN/CIV/801	The Application of the Observational Approach to the Design of Remedial Works to Earthworks Issue 3; Mar 09	Replaces NR/L3/CIV/801 Iss 2; Apr 07			
The purpose of this Guidance Note is to supplement NR/SP/CIV/071: Design of earthworks, earthwork remediations and geotechnical aspects of					
foundations for structures by providing advice on the application of the Observational Approach (OA) to the design of remedial works to					
embankments and so	bil cuttings.				

Price: C

RT/CE/C/015 The Assessment of Underbridge Capacity Issue 1; Nov 95

Defines parameters and methods for the assessment of underbridges owned by Network Rail. Responds to GC/RT5100

Price: F

Special Inspection Notices

NR/SIN/143	Special Inspection of Architectural Features Attached to	Compliance	Replaces
	Station Building Assets Issue 3; Apr 15*	30/04/16	New at Issue 97

This Special Inspection Notice (SIN) applies to all station building assets which have decorative or functional architectural features attached to them. This SIN is issued following an incident at Bath Spa Station and requires Route Asset Managers (RAMs) responsible for station buildings as part of the Operational Property portfolio to:-

· Identify if the above features are present on Station buildings

• Instruct and manage a detailed additional inspection / examination of these features by utilising the current CEFA contractor or a competent surveyor.

* Issues 1 & 2 were not formally published

Price: C

4.2.2 Railway Estates Policy & Planning

	Guidance Notes	
RT/LS/G/00002	Responsive Maintenance Issue 3; Jun 05	Replaces RT/LS/G/00002 lss 2; Apr 01

This guidance note has been developed to provide practical advice for use at an operational level to maximise the value for money spent on common responsive maintenance repairs.

Price: D

4.3 COMMERCIAL PROPERTY

NR/L2/PRO/001	Property Clearance Process Issue 1; Dec 09	Compliance 06/03/10	Replaces New at Issue 74		

This Network Rail standard specifies the application process to be followed for Stage 1 (Business) Clearance and Stage 2 (Technical) Clearance and defines the type of proposals and schemes which are subject to or exempt from the clearance process.

4.4 COMPANY STANDARDS GROUP

4.4 COMPANY STANDARDS GROUP

Level 2

NR/L2/CSG/STP001 Standards and Controls Management Manual Issue 7; Mar 18 Compliance 02/06/18

The purpose of this manual and its modules is to:

- · support the control of risks throughout Network Rail;
- help maintain a consistent, safe and coherent company-wide set of standards and control documents;
- provide structure and consistency to the management of the Network Rail standards and control documents change process; and
- provide structure and consistency to the management of variations to standards and control documents; and
- provide structure and consistency to the production and use of bowties in support of the development of standards and control documents.

Price: B Standard only; Complete, E See below for details of modules and individual pricing

NR/L2/CSG/STP001	Title	Issue	issue Date	Price
01	Principles of Standard and Control Management	7	Mar 2018	С
02	Managing Standard and Control Document Change Projects	7	Mar 2018	D
03	Drafting Criteria for Standards and Control Documents	3	Dec 2016	С
04	Managing Variations to Network Rail Standards and Control Documents and Railway Group Standards	6	Dec 2016	С
05	Producing Bowties and Using Them to Support the Management of Standards and Control Documents	1	Dec 2016	D

NR/L2/CSG/10072	Business Process for Special Inspection Notices	Compliance	Replaces
	Issue 1; Mar 16	04/06/16	NR/L2/SIG/10072 lss 6; Dec 10

This purpose of this standard is to provide a consistent approach to the development, implementation and closure of special inspection notices (SINs).

Price: C

Replaces

NR/L2/CSG/STP001 Iss 6; Dec 16

	Company Standards		
NR/CS/CTM/001	Competence Management Issue 1; Dec 06	Compliance 31/12/07	Replaces

This standard sets out the requirements for a management system that ensures people involved in work or provision of services that may affect the operational safety and/or performance of Network Rail controlled infrastructure, are competent to perform the work. It defines processes to ensure Network Rail maintains a robust Competence Management System.

Price: D

Specifications (including Procedures) NR/SP/CTM/011 **Competence and Training in Track Engineering** Compliance Replaces Issue 1; Dec 06 31/12/08 This specification sets out the minimum requirements for the training and assessment of people who undertake track engineering work on Network Rail controlled infrastructure. It defines processes that shall be implemented to ensure that people who undertake track engineering work are competent to perform the work. Price: E NR/SP/CTM/015 **Competence and Training in DC Conductor Rail Engineering** Compliance Replaces Issue 1; Dec 06 31/03/09

This specification sets out the minimum requirements for the assessment of personnel who undertake DC Conductor Rail maintenance and/or isolation work on Network Rail controlled infrastructure. It defines processes that shall be implemented and the standards that shall be achieved to ensure that personnel who undertake d.c. conductor rail maintenance and/or isolation work are competent to perform the work.

Price: E

NR/SP/CTM/016	Competence and Training in Fixed Plant Engineering	Compliance	Replaces
	Issue 1; Dec 06	31/03/09	

This specification sets out the minimum requirements for the assessment of people who undertake Fixed Plant engineering work on Network Rail controlled infrastructure. It defines processes that shall be implemented and the standards that shall be achieved to ensure that people who undertake Fixed Plant engineering tasks are competent to perform the work. Where a person is required to isolate or work near electrical equipment reference should be made to NR/SP/CTM/018 Training & Competence in Traction Power Distribution Engineering

Price: Phone (Contains NR/BS/LI/397)

NR/SP/CTM/017 Competence and Training in Civil Engineering Issue 1; Jun 06 Compliance Replaces

This Specification sets out the minimum requirements for the training and assessment of people who undertake Civil Engineering work that may affect the operational safety of Network Rail controlled infrastructure. It defines processes that shall be implemented and the standards that shall be achieved to ensure that personnel who undertake Civil Engineering work are competent to perform the work.

Price: E

NR/SP/CTM/032	Training, Competence and Assessment in Accident and	Compliance	Replaces
	Incident Investigation Issue 1; Jun 07	02/06/07	

This specification sets out the minimum requirements for the training and assessment of Network Rail employees who are required to undertake accident and incident investigations. It defines processes that shall be implemented and standards that shall be achieved to ensure that personnel who undertake such duties are competent to perform the work.

Price: C

NR/L2/CTM/012	Competence and Training in Signal Engineering Issue 3; Sep 11	Compliance 02/06/12	Replaces NR/L2/CTM/012 Iss 2; Mar 10

Level 2

This specification sets out the minimum requirements for the training and assessment of people who undertake signal engineering work on Network Rail managed infrastructure. It defines processes that shall be implemented and the standards that shall be achieved to confirm that people who undertake signal engineering work are competent to perform the work.

Price: D Standard only; Complete, Phone

See below for details of modules and individual pricing

NR/L2/CTM/012/	Document Title	Issue	Issue Date	Price
001	Sig. 1: Undertake Preventative Maintenance of Track Circuits	1	Mar 2010	A
002	Sig. 2: Undertake Preventative Maintenance of Electrical Signals and AWS	1	Mar 2010	A
003	Sig. 3: Undertake Preventative Maintenance of Signalling Power Supplies	1	Mar 2010	A
004	Sig. 4: Undertake Preventative Maintenance of Signalling Cables	1	Mar 2010	A
005	Sig. 5: Undertake Corrective and Preventative Maintenance of Track Circuits	1	Mar 2010	В
006	Sig. 6: Undertake Corrective and Preventative Maintenance of Axle Counters	1	Mar 2010	В

NR/L2/CTM/012/	Document Title	Issue	Issue Date	Price
007	Sig. 7: Undertake Corrective and Preventative Maintenance of Electrical Signals Including AWS and TPWS	1	Mar 2010	В
008	Sig. 8: Undertake Corrective and Preventative Maintenance of Mechanical Signals and AWS Equipment	1	Mar 2010	В
009	Sig. 9: Undertake Corrective and Preventative Maintenance of Mechanically Operated Points	1	Mar 2010	В
010	Sig. 10: Undertake corrective and Preventative Maintenance of Electro–Mechanical Point Machines	1	Mar 2010	В
D11	Sig. 11: Undertake Corrective and Preventative Maintenance of Pneumatically Operated Point Machines	1	Mar 2010	В
012	Sig. 12: Undertake Corrective and Preventative Maintenance of Rail Clamp Point Lock Point Machines	1	Mar 2010	В
013	Sig. 13: Undertake Corrective and Preventative Maintenance of Signalling Power Supplies	1	Mar 2010	В
014	Sig. 14: Undertake Corrective and Preventative Maintenance of Signalling Cables	1	Mar 2010	В
015	Sig. 15: Undertake Corrective and Preventative Maintenance of Level Crossing Systems	1	Mar 2010	В
016	Sig. 16: Undertake Corrective and Preventative Maintenance of Lever Frames And Locks And Circuit Controllers	1	Mar 2010	B
017	Sig. 17: Undertake Corrective and Preventative Maintenance of Absolute Block Systems	1	Mar 2010	В
018	Sig. 18: Undertake Corrective and Preventative Maintenance of Relay Based Interlocking	1	Mar 2010	B
019	Sig. 19: Undertake Corrective and Preventative Maintenance of Flectronic Based Interlocking	1	Mar 2010	B
020	Sig. 19. Undertake Corrective and Preventative Maintenance of Control Systems	1	Mar 2010	B
020	Sig. 20. Undertake Corrective and Preventative Maintenance of Control Systems Sig. 21: Undertake Corrective and Preventative Maintenance of Train Describer Systems	1	Mar 2010	B
022	Sig. 21: Undertake Corrective and Preventative Maintenance of Hot Axle Box Detector Systems	1	Mar 2010	В
-		1	Mar 2010	
023 024	Sig. 23: Undertake Initial Diagnosis of Failures to Determine the Necessary Course of Action Sig. 24: Effective Progression of Work and Use of Resources During Signalling Testing, Maintenance or Installation Activities	1	Mar 2010	A
225		1	Mar 2010	•
025 026	Sig. 25: Take And Relinquish Responsibility for Signalling Equipment Sig. 26: Implement And Monitor Safe Working Systems for Signal Engineering Maintenance and Renewal Activities	1	Mar 2010 Mar 2010	A
027	Sig. 27: Assemble System and Sub System Component Parts	1	Mar 2010	A
028	Sig. 28: Install and Terminate Wires and Cables	1	Mar 2010	A
029	Sig. 29: Install and Configure Track Circuits	1	Mar 2010	A
030	Sig. 30: Install and Configure Axle Counters	1	Mar 2010	A
030	Sig. 30: Install and Adjust Electro–Mechanical Point Operating Systems	1	Mar 2010	A
032	Sig. 32: Install and Adjust Electro-Mechanical Point Operating Systems	1	Mar 2010	A
033		1	Mar 2010	A
	Sig. 33: Install and Adjust Mechanical Signals			
034	Sig. 34: Install and Adjust Rail Clamp Point Locks	1	Mar 2010	A
035	Sig. 35: Install and Configure Signalling Power Supply Systems	1	Mar 2010	A
036	Sig. 36: Control Planned and Staged Alterations to Existing Signalling Systems	1	Mar 2010	A
037	Sig. 37: Inspect Level Crossings	1	Mar 2010	A
038	Sig. 38: Special Inspection of S&T Equipment	1	Mar 2010	В
039	Sig. 39: Undertake Corrective and Preventative Maintenance of Points Fittings	1	Mar 2010	В
040	Sig. 40: Undertake Corrective And Preventative Maintenance of Intelligent Infrastructure Systems	1	Mar 2010	A
041	Sig. 41: Undertake Corrective And Preventative Maintenance of Rail Mounted Treadles	1	Mar 2010	В
042	Sig. 42: Work Safely on Signalling Power Supplies	1	Mar 2010	A
043	Sig. 43: Joint and Terminate Cables and Wires	1	Mar 2010	A
044	Smth (Core): Confirm That Signalling Systems Have Been Tested to Signal Maintenance Testing Handbook Requirements Following Maintenance /Defect Repair or Renewal	1	Mar 2010	В
045	SWT Mod 1: Tester in Charge	1	Mar 2010	С
046	SWT Mod 2: Principles Tester	1	Mar 2010	В
)47	SWT Mod 3: Signalling Verification Tester	1	Mar 2010	В
048	SWT Mod 4: Signalling Functional Tester	1	Mar 2010	В
049	SWT Mod 5: Undertake Tests/Checks Under Direction of a Qualified Tester	1	Mar 2010	A
050	SWT Mod 6: Configure, Test and Introduce Electronic Systems & Equipment into Service	1	Mar 2010	В
)55	Sig. 55: G1 10 Tester / Lead Tester	1	Mar 2010	В
056	Sig. 56: G1 10 Test Schedule Author / Checker	1	Mar 2010	A
-	u			A

 NR/L2/CTM/013
 Training and Competence in Telecommunication Engineering Issue 2; Sep 10
 Compliance 03/09/11
 Replaces NR/L2/CTM/013 Iss 1; Jun 08

 This document sets out the minimum requirements for the training and assessment of individuals who undertake Telecoms engineering activities

on Network Rail managed infrastructure. It defines processes that are to be implemented and the standards that are to be achieved to confirm that individuals who undertake Telecoms engineering work are competent to perform the work.

Price: F

NR/L2/CTM/014	Competence and Training in Overhead Line Engineering	Compliance	F
	Issue 2; Mar 10	05/06/10	1
			1

NR/SP/CTM/014 Iss 1; Dec 06 NR/L2/ELP/24001 Iss 5; Aug 08 NR/L2/ELP/21070 Iss 5; Aug 08

Replaces

This specification sets out the minimum requirements for the assessment of personnel who undertake OLE engineering, isolation and/or switching and object removal activities on Network Rail managed infrastructure. It defines processes to be implemented and the standards to be achieved to confirm that personnel who undertake OLE engineering, isolation and/or switching and object removal activities are competent to perform the work.

Price: F

NR/L2/CTM/018	Competence and Training in Traction Power Distribution	Compliance	Replaces
	Issue 2; Mar 10	05/03/11	NR/SP/CTM/018 lss 1; Dec 06
T 1 : : : : : : :			

This specification sets out the minimum requirements for the assessment of personnel who undertake Traction Power Distribution work on Network Rail controlled infrastructure. It defines processes to be implemented and the standards to be achieved to confirm that personnel who undertake Traction Power Distribution work are competent to perform the work.

Price: E

NR/L2/CTM/021	Competence and Training in Track Safety	Compliance	Replaces
	Issue 4; Dec 10	04/12/10	NR/L2/CTM/021 Iss 3; Sep 10

This specification sets out the minimum requirements for the training and assessment of individuals who undertake Track Safety activities on Network Rail managed infrastructure. It defines the processes that are to be implemented and the standards that are to be achieved to confirm that individuals who are required to go on or near the line are competent.

Price: F (Contains NR/BS/LI/383)

NR/L2/CTM/022	Competence and Training in the Loading and Load	Compliance	Replaces
	Examination of Infrastructure Wagons (Including Special	01/09/12	NR/L2/CTM/022 lss 1; Jun 07
	Vehicles) Issue 2; Jun 12		

The purpose of this standard is to set out the minimum requirements for the training and assessment of individuals who undertake loading and load examination of infrastructure wagon activities on Network Rail managed infrastructure. It defines processes to be implemented and the standards to be achieved to confirm that individuals who undertake loading and examination of loading of infrastructure wagons activities are competent.

Price: D

NR/L2/CTM/025	Competence & Training in On Track Plant Operation	Compliance	Replaces
	Issue 1; Sep 08	31/12/10	New at issue 69

This standard sets out the minimum requirements for the training and competence assessment of persons who operate On Track Plant on Network Rail managed infrastructure. It defines processes that shall be implemented and the standards that shall be achieved to confirm that persons who operate On Track Plant are competent to do so.

Price: Phone

NR/L2/CTM/028	Competence and Training In OLE Construction Engineering	Compliance	Replaces
	Issue 2; Jun 10	01/07/10	NR/L2/CTM/028 Iss 1; Mar 09

This specification sets out the minimum requirements for the assessment of personnel who undertake OLE construction, renewals, enhancement and/or modification project activities on Network Rail Managed Infrastructure. It defines the processes to be implemented and the standards that are to be achieved to confirm that personnel undertaking these activities are competent to perform their tasks.

Price: E (Contains NR/BS/LI/347)

NR/L2/CTM/201	Competence Management Issue 2; Mar 12	Compliance	Replaces
		02/06/12	NR/L2/CTM/001 Iss 1; Dec 10

This standard sets out the requirements for managing the competence of Network Rail employees involved in work that can affect the operational safety and/or performance of Network Rail managed infrastructure. It defines the processes that Network Rail implements and maintains as part of its Competence Management System.

Price: D

NR/L2/CTM/202	Quality Assurance in Training & Assessment Issue 2; Dec 11	Compliance 03/03/12	Replaces NR/L2/CTM/202 Iss 1; Jun 10
---------------	---	----------------------------	--

This standard is required as part of the Network Rail Competence Management System to confirm that training organisations use approved trainings, training materials and have sufficient resources and appropriate processes in place to deliver specific Network Rail approved training and that assessment organisations use approved assessors, techniques and have appropriate processes in place to undertake competence assessment of people who undertake work on Network Rail managed infrastructure.

Price: D

NR/L2/CTM/205 **Competence and Training for the Maintenance of Traction** and Rolling Stock and On-track Machines Issue 1; Jun 11

Compliance 02/06/12

Replaces New at Issue 80

The purpose of this document is to define the minimum requirements for the training and assessment of individuals required to undertake maintenance and/or overhaul work on Traction and Rolling Stock (T&RS) and On-track machine (Including modules on-track plant, which have been deemed to be T&RS assets in order to reduce ambiguity and complexity), which are owned, hired and/or leased by Network Rail, or where Network Rail has an engineering responsibility.

Price: E

NR/L2/CTM/206	Competence and Training in Lookout Operated Warning	Compliance	Replaces
	Systems Issue 1; Sep 11	03/12/11	New at Issue 81

This standard sets out the minimum requirements for the training and assessment of personnel who operate or control the operation of Lookout Operated Warning Systems (LOWS) equipment on the Network Rail Managed Infrastructure

Price: D

NR/L2/CTM/207	Competence and Training in Planning	Compliance	Replaces
	Issue 2; Jun 12	01/06/13	NR/L2/CTM/207 Iss 1; Sep 11

The purpose of this standard is to set out the minimum requirements for the training and review/assessment of individuals who undertake the planning of work activities that takes place on, or that affects the Network Rail managed infrastructure. It defines processes that are to be implemented and the standards that are to be achieved to confirm that people who are required to undertake these activities are competent. Price: D

NR/L2/CTM/209	Competence and Training in Safe System of Work Planner	Compliance	Replaces
	Issue 1; Dec 10	04/06/11	New at Issue 78

The purpose of this standard is to set out the minimum requirements for the training and assessment of individuals who plan a safe system of work (SSOW) on the Network Rail managed infrastructure. It defines processes that are to be implemented and the standards that are to be achieved to confirm that people who are required to a plan a SSOW for individuals or groups that go on or near the line are competent.

Price: D

NR/L2/CTM/220	Competence and Training in Portable Transportable and	Compliance	Replaces
	Mobile Plant Operation Issue 1; Jun 12	02/06/13	New at Issue 84

The purpose of this standard is to set out the minimum requirements for the training and assessment of individuals who operate and/or use portable, transportable and/or mobile plant on Network Rail managed infrastructure. It defines processes that are to be implemented and the standards that are to be achieved to confirm that individuals who operate and/or use portable, transportable and/or mobile plant are competent.

Price: F

NR/L2/CTM/222	Competence and Training in Track Welding, Weld Inspection	Compliance	Replaces
	and Ancillary Processes Issue 1; Dec 10	04/06/11	New at Issue 78

This standard sets out the minimum requirements for the training and competence assessment of individuals who undertake track welding activities on Network Rail managed infrastructure. It defines processes to be implemented and the standards to be achieved to confirm that individuals who undertake track welding activities are competent to do so.

Price: E

NR/L2/CTM/223	Competence and Training in Managing Site Safety	Compliance	Replaces
	Issue 1; Jun 11	04/06/14	New at Issue 80

This standard sets out the minimum requirements for the training and assessment of people who manage site safety on Network Rail managed infrastructure. It defines processes that shall be implemented to confirm that people who manage site safety are competent to perform the work. Price: D

NR/L2/CTM/229	Competence and Training for Emergency Evacuation	Compliance	Replaces
	Wardens and Persons Responsible for Fire Safety	31/10/12	New at Issue 83
	Issue 1; Mar 12		

This standard sets out the minimum requirements for the training and assessment of Network Rail employees who are required to undertake the roles of Emergency Evacuation Wardens and Persons Responsible for Fire Safety.

	Level 3			
NR/L3/CTM/131	IRSE Assessing Agency Network Rail Watford Issue 1; Sep 09	Compliance 05/09/2009	Replaces New at Issue 73	
This Standard defines	how Competence and Training Management operate the Maintenand	ce IRSE Assessing	Agency located at Watford.	

Price C

NR/L3/CTM/132	Awarding Body Issue 3; Sep 09	Compliance 05/09/09	Replaces New. Not formerly published as a Network Rail Standard
---------------	-------------------------------	------------------------	--

This procedure sets out the processes to be followed by the Network Rail Awarding body in order to satisfy the following responsibilities:

- Liaise with Key stakeholders to develop the gualification structure for Network Rail
- Liaise with content developers to create new qualifications
- To act as the implementers of qualifications developed in house against the National Qualifications framework
- Liaise with Training delivery to assure quality in delivery and assessment
- To award qualifications to Network Rail employees after successful completion of accredited training programmes and maintain the learning record of achievement
- Manage any appeals and/or high level processes arising from the work of the Awarding Body
- Agree and develop key processes for the operation of the Awarding body

Price: C

NR/L3/CTM/301	Management Review & Advisory Visit Process Issue 1; Jun 10	Compliance 04/09/10	Replaces NR/L3/CTM/108 Iss 4 NR/L3/CTM/111 Iss 3

This procedure defines the information required and the processes necessary to conduct management reviews and briefs across all Network Rail C&T teams and the responsibilities, scope, methods and processes required to check/confirm the status of the compliance of Network Rail Competence and Training to required standards and the Network Rail Assurance Framework NR/SP/ASR/036.

Price: C

NR/L3/CTM/302	Production and Maintenance of Training and Assessment	Compliance	Replaces
	Solutions Issue 2; Sep 18	01/12/18	NR/L3/CTM/302 lss 1; Jun 10

This work instruction provides guidance and direction for Network Rail employees, and those acting on their behalf, so that training is appropriate, efficient, effective and safe.

This work instruction:

- Controls the risk of unsafe and inefficient working practices due to the implementation of unsuitable training and assessment solutions (T&AS):
- Provides a uniform, logical process to be applied to the production and maintenance of all training and assessment solutions.

Price: D

NR/L3/CTM/303 Trainer Approval Issue 1; Jun 10 Compliance Replaces 04/09/10 NR/L3/CTM/105 Iss NR/L3/CTM/106 Iss

This specification establishes the process to be followed to approve andmaintain trainer competence to deliver training modules. It provides a framework whereby professional and vocational competence requirements are satisfied prior to unobserved delivery of training courseware, thereby providing an auditable guality control process to maintain safe and effective delivery of training.

Price: C

NR/L3/CTM/304	Training, Planning and Administration Issue 1; Jun 10	Compliance	Replaces
		04/09/10	See below

Replaces: NR/L3/CTM/101 Iss 4, NR/L3/CTM/102 Iss 3, NR/L3/CTM/103 Iss 4, NR/L3/CTM/104 Iss 3, NR/L3/CTM/114 Iss 3 This procedure sets out the process to be followed for establishing prioritised statement of training requirements, and subsequent planning, administration and delivery of these requirements, including the provision for the procurement of training services and development of resources. Price: D

NR/L3/CTM/305	Training Evaluation Issue 1; Jun 10	Compliance	Replaces
		04/09/10	NR/L3/CTM/104 Iss 3
			NR/L3/CTM/114 Iss 3

This standard defines the processes required to evaluate Network Rail training programmes at immediate (assessments) and reaction level (as per the Kirkpatrick model) and intermediate level evaluation (as per Network Rail's methodology). In addition it defines the process to be followed for complaints associated with Network Rail's training events.

NR/L3/CTM/306 Skills Assessment Scheme Issue 2; Dec 15 Con

Compliance 11/10/16 Replaces NR/L3/CTM/306 Iss 1; Sep 10

The Skills Assessment Scheme is a competence assurance process based on risk. It applies a methodology to attain, maintain and renew competence based on the activity being performed by an individual

Price: C Standard only; Complete, E See below for details of modules and individual pricing

NR/L3/CTM/306/	Title	Issue	Issue Date	Price
01	Competence Assurance Process	1	Dec 2015	D
02	Assessor Competence	1	Dec 2015	В
03	Verification and Audit	1	Dec 2015	С

NR/L3/CTM/307	Advanced Apprenticeship Scheme and Foundation Degree	Compliance	Replaces
	(Part-time) Programme Administration Issue 1; Sep 10	04/12/10	NR/L3/CTM/133 Iss 1

The purpose of the document - NR/L3/CTM/307 - is to define the administrative processes to be followed in regard to the Advanced Apprenticeship (AA) Scheme and the Foundation Degree (FD) (part-time) programme.

Price: D

	Guidance Notes		
NR/GN/CTM/401	Mentoring & Learning Support Issue 1; Mar 10	Compliance n/a	Replaces New at Issue 75

This procedure sets out the process to be followed for establishing prioritised statement of training requirements, and subsequent planning, administration and delivery of these requirements, including the provision for the procurement of training services and development of resources. *Price: D*

NR/GN/CTM/402 Verification Protocol for Assessment in The Line (AiTL)	Compliance	Replaces
Issue 1; Sep 10	n/a	New at Issue 77

The purpose of this document is to provide guidance on the Verification methods applied to Network Rail's internal Competence Assurance process – Assessment in The Line (AiTL).

It will support NR/L3/CTM/306 by adding detail and clarity relating to the verification process.

Price: D

Page 44 Issue 110: 01 December 2018 - 01 March 2019 Licensee=Network Rail/121233006, User=Whitaker, Neil Not for Resale, 11/28/2018 06:40:50 MST

4.6 CONTRACTS & PROCUREMENT

4.6. CONTRACTS & PROCUREMENT

	Level 1		
NR/L1/CPR/101	Sourcing and Purchasing Policy Issue 2; Dec 10	Compliance 04/12/10	Replaces NR/L1/CPR/101 lss 1; Mar 08
This Standard sets ou	t the policy and necessary controls for the procurement of	goods, works and services fr	om third parties.
Price: C			
NR/L1/CPR/102	Sourcing and Supplier Governance Policy Issue 2; D	ec 10 Compliance 04/12/10	Replaces NR/L1/CPR/102 Iss 1; Mar 08
The purpose of this po	blicy is to specify the high level sourcing and supplier gove	mance structure and process	ses within Network Rail.
Price: C			
NR/L1/CPR/103	Supplier Assurance Framework Issue 1; Mar 08	Compliance 01/03/08	Replaces RT/LS/P/052 Iss 1 RT/LS/G/00014 Iss 2
This standard specifies key high level management processes that describe the embedded relationship between Strategic Sourcing and Network Rail's Supplier Assurance Framework.			
Price: B			
	Level 2		
NR/L2/CPR/201	Supplier Qualification Issue 2; Dec 11	Compliance 03/12/11	Replaces NR/L2/CPR/201 Iss1; Mar 08
	ocument is to specify the arrangements for the 'qualification k. See NR/L1/CPR/103 Supplier Assurance Framework.	activity within the Network	Rail Strategic Sourcing and Supplier
Price: B			
NR/L2/CPR/302	Supplier Qualification – Core Requirements Issue 2;	Sep 11 Compliance 03/09/11	Replaces NR/L3/CPR/302 lss 1; Mar 08
This revised document sets out the core management system and management process requirements for suppliers of products, works and services that may import risk onto Network Rail Managed Infrastructure.			
Price: D			

Guidance Notes

NR/GN/CPR/401	Guidance on Contractual Health and Safety Requirements	Compliance	Replaces
	Issue 1; Dec 08	n/a	NR/SP/CPR/008 lss E14

The purpose of this document is to show how the process and requirements specified in the obsolete standard Contract Requirements Safety (NR/SP/CPR/008) are dealt with in revised company standards and other documents.

Price: B Additional Excel Content Available: Phone

Specifications (including Procedures) NR/SP/ELP/21014 Specification of Voltage Testing of High Voltage Electrical Distribution Replaces Equipment (Including Cables) on AC and DC Electrified Lines Issue 2; Dec 05 RT/E/S/21014 Iss 1; Nov 97 This specification states the Directorate's requirements for voltage testing (pressure testing) of major items of electrical distribution equipment, in the range 3.3kV to 66kV, 50Hz, on AC and DC Electrified Lines when the performance of insulation has been affected by refurbishment, modification, repair or relocation. The test voltage values and acceptance criteria are included. Price: D NR/SP/ELP/21018 Specification of Indoor Switchgear for 11, 22, 33kV Distribution Systems for DC Replaces Traction Substations Issue 2; Dec 05 RT/E/S/21018 Iss 1 Aug 96 This specification states the requirements for the design, manufacture and testing of indoor 12 kV, 24 kV and 36 kV rated ac switchgear for use in DC traction substations. The switchgear is used to control, protect and distribute three phase ac electrical supplies at a nominal system voltage of 11 kV, 22 kV and 33 kV respectively. Please see caution below Price: D NR/SP/ELP/21019 Specification for Transformer/rectifier Equipments for DC Traction Substations Replaces Issue 2; Dec 05 RT/E/S/21019 Iss 1; Aug 96 This specification states the requirements for the design, manufacture and testing of transformer/rectifier equipments for use in dc traction substations for the conversion of the high voltage, three phase ac supply to dc having a nominal voltage in the range 650 to 750V. A Please see caution below Price: D NR/SP/ELP/21020 Specification for 11, 22, 33 kV Aux. Transformer up to and Including 500kVA for Replaces DC Traction Substations Issue 2; Dec 05 RT/E/S/21020 Iss 1; Aug 96 This specification states the directorate's requirements for 11, 22 & 33kV oil/synthetic filled or dry type auxiliary transformers up to and including 500 kA for DC traction substations. The specification states requirements for overall performance and technical details including testing. Please see caution below Price: D NR/SP/ELP/21021 Specification for Step-down 3-phase Transformers and Earthing Resistors for Replaces Power Distribution in DC Traction Systems Issue 2; Dec 05 RT/E/S/21021 Iss 1: Aug 96 This specification states the requirements for the design, manufacture and testing of stepdown three phase transformers and their associated earthing resistors in the range: 33/11 kV up to 10 MVA; and 33/22 kV up to 15 MVA. They are used for power distribution in dc traction systems where incoming supplies are at 33 kV and distribution to traction substations is at 11 kV or 22 kV. A Please see caution below Price: D NR/SP/ELP/21024 Specification for Impedance Protection Relay for 650/750V DC Track Feeder Replaces Circuit Breakers Issue 2; Dec 05 RT/E/S/21024 Iss 1; Mar 97 This specification states the requirements for the design, manufacture and testing of an impedance protection relay for use in association with new or existing 650/750V dc track feeder circuit breakers. When the relay is installed on existing switchgear, as a replacement for an existing protection device, this specification shall also apply to circuit breaker operation, wiring modifications external to the relay and accessories. Price: D NR/SP/ELP/21026 Specification for 415V and 440V Changeover Switchboards for DC Traction Replaces Substations Issue 2; Dec 05 RT/E/S/21026 Iss 1; Mar 98 This specification states the requirements for the design, manufacture and testing of low voltage changeover switchboards used in DC traction substations for the control and distribution of 400 V or 440 V, 50 Hz auxiliary supplies for substation domestic and for signalling and other trackside purposes. Price: D A CAUTION: The requirements for protective treatments materials and their application referred to in this specification have been superseded by: NR/L3/CIV/039 - Specification for the Assessment and Certification of Protective Coatings & Sealants;

ELP Specs

NR/SP/ELP/21028 Specification for Ancillary Wiring of Electrical Distribution Equipment on AC Replaces NR/SP/ELP/21028 Iss 2; Dec 05 and DC Electrified Lines Issue 3; Feb 06 This specification states the requirements for the design, manufacture, installation and testing of ancillary wiring between main items of electrical distribution equipment including SCADA outstation equipment on ac and dc Electrified Lines together with the preparation of associated documentation. Where required, the requirements for wiring within an item of electrical distribution equipment will be specified in the procurement specification. Price: D (Contains NR/BS/LI/342) NR/SP/ELP/21030 Specification for Prefabricated and Modular Steel Housings for Electrical Replaces Distribution Equipment on DC Electrified Lines Issue 2; Dec 05 RT/E/S/21030 Iss 1; Nov 97 This specification states the Directorate's requirements for secure and weatherproof prefabricated and modular housings of steel construction for indoor electrical distribution equipment for dc electrified Lines. The specification states requirements for overall performance and technical details including construction and testing. A Please see caution below Price: D NR/SP/ELP/21032 Earthing Systems for DC Traction Substations, Track Paralleling Huts and Replaces RT/E/S/21032 Iss 1; Oct 96 Similar Equipment Locations Issue 2; Apr 06 This specification states the requirements for the design, manufacture, installation and testing of equipotential bonding of equipment and earth electrode systems for d.c. traction substations, track paralleling huts and similar equipment locations (except for metal enclosures around controlled track switches) Price: C (Contains NR/BS/LI/060) NR/SP/ELP/21033 Specification for the Welding of Transformer Tanks and Conservators During Replaces Manufacture Issue 2; Dec 05 RT/E/S/21033 Iss 1; Dec 96 This specification states the requirements for the control of welding, including supervision, materials, welding procedures, inspection, testing and also the approval of welders and operators, to achieve the appropriate quality level during the manufacture of power transformer tanks and conservators Price: C NR/SP/ELP/21036 Specification for 25kV Booster Transformers for AC Electrified Lines Replaces Issue 2; Dec 05 RT/E/S/21036 Iss 1; Mar 98 This specification states the requirements for the design, manufacture and testing of outdoor type 25kV booster transformers for use as part of a return conductor system for the suppression at source of electromagnetic interference on ac electrified lines in order to reduce the level of interference induced into adjacent signalling and communication circuits. Price D NR/SP/ELP/21041 Specification of Batteries and Battery Charging Equipment for Electrification Replaces RT/E/S/21041 Iss 1; Nov 97 Applications Issue 2: Dec 05 This specification states the requirements for the design, manufacture and testing of batteries and battery charging equipment for use in substations and at other similar locations to provide supplies for tripping, closing, protection and control of electrical switchgear and associated electrical distribution equipment. Please see caution below Price: D NR/SP/ELP/21046 Examination of DC Traction Electrification Equipment in Light Maintenance Replaces RT/E/S/21046 Iss 2; Sep 97 Depots Issue 3; Apr 06 This specification states the requirements for the periodic examination, to determine the general condition, of dc electrification equipment installed in light maintenance depots for the purpose of supplying traction power to rolling stock. Price: C NR/SP/ELP/21051 Specification for Calculation of Protection Settings for DC Circuit Breakers Replaces Issue 2; Dec 05 RT/E/S/21051 Iss 1; Oct 98 This specification states the requirements for the calculation of settings for protection against short circuit faults between the positive and negative circuits of track feeder sections. Price: C A CAUTION: The requirements for protective treatments materials and their application referred to in this specification have been superseded by: NR/L3/CIV/039 - Specification for the Assessment and Certification of Protective Coatings & Sealants; NR/GN/CIV/002 - The use of Protective Treatments & Sealants

4.7 ELECTRICAL POWER NR/SP/ELP/21060 Issue of Safety Documentation for Work on 650/750VDC Apparatus Replaces Issue 2: Feb 06 RT/E/S/21060 Iss 1; Mar 98 This specification sets out the issuing of safety documentation to prevent injury or danger to persons working on or near 650/750Vdc apparatus. Price: D (Contains NR/BS/LI/281) NR/SP/ELP/21066 Restrictions on Entry into Substations Equipped with GEC Type KC 33kV Replaces

ELP Specs

RT/E/S/21066 Iss 3; Jun 99 Switchgear Issue 4; Apr 06 This specification details the special arrangements necessary for persons requiring entry into certain substations equipped with GEC type KC 33kV switchgear.

Price: B

NR/SP/ELP/21073	The Siting of Pantograph Monitoring Equipment Issue 2; Apr 06	Replaces RT/E/S/21073 lss 1; Nov 97
This specification states the requirements for siting of trackside pantograph monitoring equipment defined in Network Rail specification NR/PS/ELP/21072, "Trackside pantograph monitoring equipment".		

Price B

NR/SP/ELP/21075	Specification for DC Immune 25kV Single Phase Isolating Transformers for	Replaces
	Interfaces Between AC and DC Electrified Lines Issue 2; Dec 05	RT/E/S/21075 lss 1; Nov 97

This specification states the requirements for the design, manufacture and testing of outdoor, dc immune, 25kV, single phase, isolating transformers for use at interfaces between ac and dc electrified lines. The transformers provide electrical isolation between the two systems thereby preventing dc traction current entering the ac system.

A Please see caution below

Price: D

NR/SP/ELP/21081	Specification of Security Palisade Fencing for Electrical Distribution	Replaces
	Installations for AC and DC Electrified Lines Issue 2; Dec 05	RT/E/S/21081 Iss 1; Mar 98

This specification states the requirements for the design, manufacture and installation of perimeter palisade fencing of the security type for use, when specified, around electric traction distribution installations.

Price: C

NR/SP/ELP/21082	25kV Overhead Line Equipment Insulators Issue 2; Feb 06	Replaces RT/E/S/21082 Iss 1; Mar 98
		,

This specification states the requirements for the design, manufacture and testing of insulators for overhead line equipment used on 25 kV ac Electrified Lines.

Price: D

NR/SP/ELP/21085	Design of Earthing and Bonding Systems for 25kV AC	Compliance	Replaces
	Electrified Lines Issue E3; Apr 07	07/04/07	NR/SP/ELP/21085 Iss 2; Apr 06

This specification states the requirements for the design of the earthing and bonding necessary to provide a continuous return circuit for traction load current and return path for fault current back to feeder stations and to ensure that accessible voltages and touch voltages of unacceptable levels do not occur on 25 kV ac electrified lines.

Price: D

NR/SP/ELP/21104	Design and Installation of Electric Track Equipment for DC Electrified Lines	Replaces
	Issue 2; Apr 06	RT/E/S/21104 Iss 1; Mar 98

This specification states the requirements for the design, manufacture, installation and testing of electric track equipment, including conductor rail and negative bonding, for use on the existing third rail dc traction system areas and where extensions are proposed. Price: D (Contains NR/BS/LI/328)

|--|

This specification states the requirements for system protection calculations for 25 kVac traction installations to cater for overloads and short circuit faults having negligible impedance at the point of fault.

Price: C

A CAUTION: The requirements for protective treatments materials and their application referred to in this specification have been superseded by: NR/L3/CIV/039 - Specification for the Assessment and Certification of Protective Coatings & Sealants; NR/GN/CIV/002 - The use of Protective Treatments & Sealants

4.7 ELECTRIC	AL POWER	ELF Specs
NR/SP/ELP/21107	Bolted Running Rail Connections for Traction Bonding on AC and DC Electrified Lines Issue 2; Apr 06	Replaces RT/E/S/21107 Iss 1; Mar 98
	es the requirements for the design, manufacture and testing of bolted electrical connection sed for: a) traction bonding; b) signal track circuit connections.	ons for attachment to running rails
NR/SP/ELP/21112	Calculation of Protection Settings for 3-phase H.V. Distribution Systems Issue 2; Apr 06	Replaces RT/E/S/21112 Iss 1; Dec 98
	es the requirements for the calculation of settings on 3 phase h.v. distribution systems for fied in the procurement specification, overloads.	r protection against short circuit
NR/SP/ELP/21130	Technical Competency Requirements for Design of Overhead Line Equipment Issue 2; Feb 06	Replaces RT/E/S/21130 Iss 1; Dec 98
This specification state Network Rail. <i>Price: C</i>	is the requirements for technical competency and accreditation for the supply of overhea	ad line equipment design to
NR/SP/ELP/27021	Electric Track Equipment Layout Design for DC Electrified Lines Issue 2; Apr 06	Replaces RT/E/C/27021 Iss 1; Mar 98
	tes the best practice for electric track equipment layout design on Network Rail dc Elect rd current' and 'high current'.	rified Lines including those which
NR/SP/ELP/27030	Overhead Line Equipment as Installed Data Records Issue 2; Apr 06	Replaces RT/E/C/27030 lss 1; 1 Dec 04
	the record of parameters which need to be produced and kept up to date. The data rec automated checking of the electrified system parameters for acceptance and maintena	,
NR/SP/ELP/27044	Allocation of Designations for Switching Stations, Auxiliary Supply Points, Electrical Sections, Overhead Line Switches, Circuit Breakers and the Like, for AC Electrified Lines Issue 2; Apr 06	Replaces RT/E/C/27044 Iss 1; Dec 04
The principles laid dow <i>Price: C</i>	n in this document give the preferred method of determining designations for use on all	future electrification schemes.
NR/SP/ELP/27169	Isolation of Switching Stations at Electrical Control Room Boundaries to Comply with issue of Permits-to-work and Sanctions-for-test Certificates Issue 2; Apr 06	Replaces RT/E/P/27169 Iss 1; Dec 04
	here the high voltage equipment is part or dual controlled from two different Electrical C this specification will apply for isolation of the high voltage equipment and issue of Perm	
NR/SP/ELP/27175	Acceptance of High Mast Winching Mechanisms and Associated Equipment Issue 2; Dec 05	Replaces RT/E/P/27175 Iss 1; Dec 04
	itten to ensure a common policy and assist in the fulfilment of statutory obligations for th n mast winching mechanisms and associated equipment.	e acceptance, registration, testing
NR/SP/ELP/27176	Design of Retention Toilet Servicing Installations Issue 2; Feb 06	Replaces RT/E/P/27176 lss 1; Dec 04
The specification RT/E Price: C	/P/27176 has been re-issued as a SAF3 Business Process Document NR/SP/ELP/2717	76.
NR/SP/ELP/27178	Examination of Pressure Vessels Issue 2; Dec 05	Replaces RT/E/P/27178 Iss 1; Dec 04
This specification sets <i>Price: B</i>	down the requirements for pressure vessels.	

4.7 ELECTRIC	AL POWER	ELP Specs
NR/SP/ELP/27183	50 Cycle Single Phase AC Electrification Overhead Line Equipment Issue 2; Apr 06	Replaces RT/E/S/27183 Iss 1; Dec 04
in sufficient detail to p	s drawings, descriptions, loading diagrams, calculations and instructions appertaining to ermit efficient manufacture, erection and maintenance in "polluted" and "clean" areas, of /stem of railway electrification.	
Price: C		
NR/SP/ELP/27192	Design and Installation of Negative Bonding and Associated Equipment on High Current DC Electrified Lines Issue 2; Apr 06	Replaces RT/E/S/27192 Iss 1; Dec 04
This specification deta which are designated <i>Price:</i> C	ails the engineering requirements for the design and installation of negative bonding on N "High Current".	Network Rail dc Electrified Lines
NR/SP/ELP/27193	Specification for Earthing and Bonding for Dollands Moor International Freight Yard Issue 2; Feb 06	Replaces RT/E/S/27193 Iss 1; Dec 04
This document details	the specific earthing and bonding requirements for Dollands Moor International Freight	Yard.
Price: B		
NR/SP/ELP/27195	Earthing and Bonding at North Pole International Depot Issue 2; Feb 06	Replaces RT/E/S/27195 Iss 1; Dec 04
Mitre Bridge Junction,	nding specification is unique to the North Pole Depot area and the section of the West Lo it should be read in conjunction with NR/SP/ELP/21085 which contains general informa , use of spider plates etc.	
NR/SP/ELP/27200	Track Datum Markers on all Overhead Electrified Lines Issue 2; Feb 06	Replaces RT/E/S/27200 Iss 1; Dec 04
	struction to define the track tolerances and the two types of markers to ensure that the go antograph is maintained at all times.	eometrical relationship between the
NR/SP/ELP/27202	Concrete for Overhead Line Equipment Structures Issue 2; Feb 06	Replaces RT/E/S/27202 Iss 1; Dec 04
This Specification per Price: D	tains to every aspect of the use of concrete for overhead line electrification foundations a	and associated concrete structures.
NR/SP/ELP/27203	Provision of Isolation, Earthing and Indication Facilities Where Local Isolations are Permitted on AC Electrified Lines Issue 2; Apr 06	Replaces RT/E/S/27203 Iss 1; Dec 04
	the provisions necessary to enable the procedures to be followed within those areas ar apply. It amplifies, but in no way modifies the requirements of NR/L3/ELP/29987.	nd for those tasks to which local
NR/SP/ELP/27205	Specification for the Installation and Operation of Buffer Sections and Permanently Earthed Sections in AC Overhead Line Equipment Issue 2; Apr 06	Replaces RT/E/S/27205 Iss 1; Dec 04
This document details equipment. <i>Price: B</i>	the installation and operational requirements for buffer sections and permanently earthe	ed sections on ac overhead line
NR/SP/ELP/27210	Maintenance of Electro-mechanical Supervisory Equipment Issue 2; Apr 06	Replaces RT/E/S/27170 Iss 1; Dec 04
	nes the minimum planned periodic maintenance that shall be carried out on electro mec afety of the electrical system.	hanical supervisory equipment in
NR/SP/ELP/27217	Emergency Disconnection of Grid Supply Feeders for DC Electrification Issue 2; Apr 06	Replaces RT/E/S/27217 Iss 1; Dec 04
This standard lays do telephone circuits. Price: B	wn the arrangements to be adopted following the removal of emergency tripping facilities	,

		34
NR/SP/ELP/27224	Specification for Installation of Cable Routes Forming Part of The Traction Distribution System Issue 2; Apr 06	Replaces RT/E/S/27224 Iss 1; Aug 05
cable routes for high	s the requirements for the design, refurbishment and construction of new cable routes an voltage ac power distribution cables and associated pilot supervisory cables, signalling suction cables and other cables used on electrical distribution systems.	
Price: D (NR/BS/LI/	040, NR/BS/LI/217)	
NR/SP/ELP/27228	Specification for New and Upgraded Lifts Issue 1; Oct 05	Replaces
This specification des	cribes the technical requirements that must be met by any lift installed on Network Rail ir	nfrastructure.
Price: F		
NR/SP/ELP/27234	Specification for Design and Maintenance of Hydraulic Fluid Power Systems Issue 1; Dec 05	Replaces
This specification has	been prepared to control the design and maintenance of hydraulic fluid power systems.	
Price: C		
NR/SP/ELP/27242	Specification of Low Voltage Electrical Installations on Railway Premises (Including Plugs, Sockets, Trailing Leads and Appliances) Issue 1; Dec 05	Replaces
This specification has	been prepared to control the design and maintenance of hydraulic fluid power systems.	
Price: C		
NR/SP/ELP/27243	Specification for Signalling Power Supplies Issue 1; Aug 06	Replaces
the different types of	ies Network Rail's requirements for signalling power supply trackside distribution systems distribution feeder that can be used and the applicability of BS7671. These requirements ctricity at Work Regulations 1989. This specification references supporting standards who <i>IR/BS/LI/256</i>)	ensure that the system design
NR/SP/ELP/27300	Specification for Computer Aided Design Formats for Electrification and Plant Documentation Issue E1; Sep 05	Replaces
	ocument is to ensure that Cad documentation is consistent in appearance and format. Th applied to 'drawings' which includes any document that is wholly or primarily graphical in	•

Price: D

4.7 ELECTRICAL POWER

NR/SP/ELP/40041	Core Maintenance Specification for Overhead Trolley Jumper Systems Issue 2; Apr 06	Replaces RT/E/S/40041 Iss 1; Mar 96
This document is the Technical Specification for the maintenance of Overhead Trolley Jumper Systems. The document is to be read in		

conjunction with the relevant Contract Documentation.

Price: C

NR/SP/ELP/40042	Periodic Inspection and Testing of Electrical Installations, Appliances and	Replaces
	Equipment Issue 3; Feb 06	RT/E/P/40042 Iss 2; Dec 01

This procedure defines the process for determining the frequency of testing and examination and the minium standard of testing that the installations, equipment and appliances shall undergo in order to ensure continued safe usage.

Price: C

NR/SP/ELP/40067	The Installation and Upgrading of Escalators and Passenger Conveyors Issue 2; Apr 06	Replaces RT/E/S/40067 lss 1; Oct 01

The Specification has been developed to ensure that escalators and passenger conveyors are suitable for the public service application associated with stations and large volumes of passenger flow. In all cases equipment is specified and rated suitable for a minimum 25 years service in compliance with the remit from Network Rail.

Price: D

RT/E/S/27223	Specification for Tyne and Wear Metro (Sunderland Extension) – OLE Maintenance Issue E1; Jun 05	Replaces

This specification states the minimum requirements in order to ensure the safety and reliability of the Tyne and Wear Metro (Sunderland Extension) overhead line electrification energised at 1500V dc.

Price: C

ELP **Specs**

heater

for use at electrical co	ontrol rooms by electrical control operators to ensure that adequate and correct procedu rification and plant equipment under their jurisdiction.	
Price: F		
RT/E/P/24010	Management of Warnings and Alarms Received from Trackside Pantograph Monitoring Equipment Issue 1; Nov 97	Replaces
	or the reporting and investigating pantograph uplift exceedances detected by trackside particle and line electrification equipment managed by Network Rail.	antograph monitoring equipment
RT/E/P/27180	Operating & Maintaining Escalator Trolleys at London Victoria Issue 1; Dec 04	Replaces formerly SP-PM-66
Former BRB standard Price: D	d, migrated to Network Rail template, December 04	
	Product Specifications	
NR/PS/ELP/00003	Resistive Type Live Line Indicators Issue 2; Feb 06	Replaces
This Product Specific line and switching sta <i>Price: B</i>	ation states the minimum performance requirements for a resistive type live line indicatir	ng device for use on the overhead
NR/PS/ELP/00006	Portable DC Short Circuiting Devices Issue 2; Apr 06	Replaces RT/E/PS/00006 Iss 1; Apr 00
This Product Specific devices to be used or <i>Price: D</i>	ation gives the minimum performance requirements for the design, manufacture and tes n d.c. electrified lines.	ting of portable short circuiting
NR/PS/ELP/00007	Product Specification for Uninterruptible Power Supplies (UPS) Issue 3; Oct 05	Replaces RT/E/PS/00007 lss 2; Jun 03
This product specifica Rail's operational infra <i>Price: D</i>	ation states the requirements for Uninterruptible Power Supply (UPS) units when installe astructure.	d to provide power for Network
NR/PS/ELP/00008	Product Specification for High Voltage Cables and Accessories for Traction Supplies Issue 3; Dec 05	Replaces RT/E/PS/00008 lss 2; Dec 01
	ation states the Directorate's requirements for polymeric insulated 6.35/11 kV, 12.7/22 k' ectrified Lines and 25 kV two-core concentric and single-core cables and accessories fo	0
NR/PS/ELP/00021	Product Specification for Standby Diesel Generators for Signalling Supplies Issue 2; Oct 05	Replaces RT/E/PS/00021 lss 1; Oct 01
	ation states the minimum requirements for diesel generating sets installed as fixed install gnalling equipment on Network Rail's operational infrastructure.	ations in order to provide standby
NR/PS/ELP/00022	400V 3-phase AC Shore Supply Equipment for use in non Electrified Areas Issue 2; Feb 06	Replaces RT/E/PS/00022 lss 1; Apr 01

This product specification states the requirements for the design, manufacture, testing, installation and commissioning of 400 V, 3 phase, 3 wire, 50 Hz shore supply equipment for use in non electrified areas in depots etc, to provide power supplies for train auxiliaries when the train is stabled and the on-board auxiliary power supplies are not in service.

Price: D

4.7 ELECTRICAL POWER

RT/E/P/24000

Content and Preparation of Control Room Instructions Issue 3; Dec 02

Replaces RT/E/P/24000 Iss 2; Aug 02

This procedure states the mandatory requirements for the content and preparation of electrical control room instructions by Network Rail zones for use at electrical control rooms by electrical control operators to ensure that adequate and correct procedures are followed in the control and

Copyright Network Rail Network Rail Standards Provided by IHS Markit under license with Network Rail No reproduction or networking permitted without license from IHS

4.7 ELECTRICAL POWER

This specification states the Directorate's performance requirements for equipment to monitor the dynamic performance of pantographs fitted to passing trains.

Trackside Pantograph Monitoring Equipment Issue 2; Apr 06

Track Cable for DC Electrified Lines Issue 2: Apr 06

Price: D

NR/PS/ELP/21072

NR/PS/ELP/21101

NR/PS/ELP/21101	Track Cable for DC Electrified Lines Issue 2; Apr 06	Replaces RT/E/S/21101 Iss 1; Mar 98
use on d.c. traction sys	es the requirements for the design, manufacture, testing at works and at site, and d stems to provide, the 650/750 V d.c. supply from traction substations and track par tions and, where appropriate, bonding.	
NR/PS/ELP/27182	Insulating Shroud for Foot of Conductor Rail Issue 2; Apr 06	Replaces RT/E/S/27182 Iss 1; Dec 04
	ion covers the design, manufacture and testing of a conductor rail shroud for use in other than the dc Electrified lines in the Liverpool area.	
NR/PS/ELP/27184	25kV Rotating Post Type Isolators Issue 2; Apr 06	Replaces RT/E/S/27184 Iss 1; Dec 04
	r the design, manufacture and testing, of outdoor overhead line isolators and asso 0 Hz single phase overhead conductor system.	ciated equipment for isolating and
NR/PS/ELP/27185	25kV Power Transformers and Voltage Regulators for Auxiliary Supplies Issue 2; Apr 06	Replaces RT/E/S/27185 Iss 1; Dec 04
25 kV single phase 50 signalling and other au <i>Price: D</i>	Hz power transformers and associated voltage regulators are used to provide star xiliary equipment.	ndby supplies from the overhead line to
NR/PS/ELP/27187	Product Specification for Fused Isolators Issue 2; Apr 06	Replaces RT/E/S/27187 Iss 1; Dec 04
The Specification cove testing and earthing on <i>Price: B</i>	rs the design, manufacture and testing of silicone-rubber covered "primary" live-lin a electrified lines.	e insulated poles for use in live-line
NR/PS/ELP/27188	Silicone–Rubber Covered Primary Live Line Insulated Poles Issue 2; Apr 06	Replaces RT/E/S/27188 Iss 1; Dec 04
The Specification cove testing and earthing on <i>Price: D</i>	rs the design, manufacture and testing of silicone-rubber covered "primary" live-lin electrified lines.	e insulated poles for use in live-line
NR/PS/ELP/27189	Ancillary Equipment Enclosures for 25kV Structure Mounted Outdoor Switchgear Issue 2; Feb 06	Replaces RT/E/S/27189 Iss 1; Dec 04
	rs the requirements for the design, manufacture and installation of these types of es, manuals, provision of certain electrical fittings and their installation.	enclosures together with the preparation
Price: D		
NR/PS/ELP/27196	Specification for Outdoor Ancillary Cubicles for 25kV AC Isolation Transformers Issue 2; Feb 06	Replaces RT/E/S/27196 Iss 1; Dec 04
commissioning of outdo	rs the electrical supply and pilot cables to the isolating transformers, from outdoor oor ancillary cubicles and the electrical equipment housed within the cubicle. This factory & site testing/commissioning and for the supply and installation testing/cor	specification includes the design,

NR/PS/ELP/27185	25kV Power Transformers and Voltage Regulators for Auxiliary Supplies Issue 2; Apr 06	Replaces RT/E/S/27185 lss 1; Dec 04

This specification covers the electrical supply and pilot cables to the isolating transformers, from outdoor ancillary cubicles, ir
commissioning of outdoor ancillary cubicles and the electrical equipment housed within the cubicle. This specification include
manufacture, erection, factory & site testing/commissioning and for the supply and installation testing/commissioning of the c

Replaces RT/E/S/21072 Iss 1; Nov 97

Replaces

Replaces

RT/E/S/27219 Iss 1; Dec 04

NR/PS/ELP/27219 750V DC Track Voltage Relays Issue 2; Apr 06

This general specification covers the design and manufacture of track voltage relay systems, based on solid state technology, for use on 750V dc third rail electrification systems. The system specified in this document are to be used for indicating the state of energisation of a track section and to trip the associated dc circuit breakers in the event of a fault that creates low voltage conditions. Price: C

|--|

This specification details the requirements for paired core compound filled supervisory cables for modem based supervisory systems operating in the VF range 300 to 3000 Hz.

Price: C

NR/PS/ELP/27236	25kVAC Single Phase Switchgear and Ancillary Equipment Issue 2; Dec 05	Replaces RT/SEL/04 lss 1; Oct 00
This work of an effection states the very inspect for index and suitebre suitebres and excillent environment for OC 10/cs suitebres stations		

This product specification states the requirements for indoor and outdoor switchgear and ancillary equipment for 25 kVac switching stations. Price: D

NR/L1/ELP/27000

Level 1

- Asset Management Policy for Electrical Power Assets Compliance Replaces Issue 2; Mar 17 03/06/17 NR/L1/ELP/27000 Iss 1; Jun 11
- The purpose of the electrical power (EP) asset policy within Network Rail is to provide reliable and safe operation of the network to: Provide for the safety of employees, contractors, users of the infrastructure and third parties,

 - Meet and maintain statutory obligations,
 - Optimise the life and performance of assets and the network,
 - Maintain quality of service by minimising disruption to customers.

Price: Phone

Level 2

NR/L2/ELP/1007	Specification for 25kV Disconnectors, Earthing Switches	Compliance	Replaces
	and Switches Issue 2; Mar 17	03/06/17	NR/SPEC/1007 Iss 1; Dec 15

The purpose of this document is to define the specific requirements for Network Rail's 25 kV A.C. single-pole and two-pole disconnectors, earthing switches and switches for on-load applications, following as closely as possible those identified within the applicable British Standard BS EN 50152-2:2012

Price: C

NR/L2/ELP/21015	Maintenance of Negative Traction Cables and Bonding for	Compliance	Replaces
	DC Conductor Rail Systems Issue 4; Sep 17	02/12/17	NR/L2/ELP/21015 Iss 3; Jun 15

The purpose of this standard is to specify the planned periodic maintenance for negative traction cables and bonding on DC conductor rail traction power electrified lines.

Price: C

NR/L2/ELP/21048	Maintenance of Positive Conductor Rail and Traction Cables	Compliance	Replaces
	for DC Conductor Rail Systems Issue 2; Sep 17	02/12/17	NR/L2/ELP/21048 lss 1
			NR/SP/ELP/27048 Iss 2

The purpose of this standard is to specify the planned periodic maintenance for positive conductor rail and associated cables on DC conductor rail traction power electrified lines

Price: B

	on of Maintenance Frequency and Defect on of Overhead Line Electrification Equipment	Compliance 01/12/18	Replaces NR/L2/ELP/21087 Iss 7; Mar 17
--	---	----------------------------	--

This specification defines the required delivery frequency of maintenance work activities on Overhead Line Electrification Equipment by detailing the asset technical requirements to produce the optimum frequencies for inspection and defect removal, maximising availability through Risk **Based Maintenance**

Additional Excel Content Available: Phone Price: F

NR/L2/ELP/21088

General Maintenance Parameters for Overhead Line Electrification Equipment Issue 3; Dec 15

Compliance 01/03/16

Replaces NR/SP/ELP/21088 Iss 2; Apr 06

This standard defines the general maintenance parameters for all OLE systems currently in use on Network Rail controlled infrastructure. The maintenance parameters for each OLE system are detailed within the modules which support this standard.

Price: C Standard only; Complete, Phone

See below for details of modules and individual pricing

NR/L2/ELP/21088/	Title	Issue	Issue Date	Price
01	Glossary	1	Dec 2015	A
02	Mark 1 Maintenance Parameters	1	Dec 2015	С
03	Mark 2 Maintenance Parameters	1	Dec 2015	В
04	Mark 3 Maintenance Parameters	1	Dec 2015	В
05	Mark 3A Maintenance Parameters	1	Dec 2015	С
06	Mark 3B Maintenance Parameters	1	Dec 2015	С
07	Mark 3C Maintenance Parameters	1	Dec 2015	В
08	Mark 3D Maintenance Parameters	1	Dec 2015	С
09	Mark 5 Maintenance Parameters	1	Dec 2015	В
10	BBC Maintenance Parameters	1	Dec 2015	В
11	GE-MSW Maintenance Parameters	1	Dec 2015	С
12	SCS Maintenance Parameters	1	Dec 2015	В
13	Sunderland Direct Maintenance Parameters	1	Dec 2015	В
14	SICAT Maintenance Parameters	1	Dec 2015	В
15	UK1 Maintenance Parameters	1	Dec 2015	С
16	Series 1 Maintenance Parameters	1	Dec 2015	С
17	Series 2 Maintenance Parameters	1	Dec 2015	С

NR/L2/ELP/21120	E&P Records Management Process Issue 1 Jun 08	Compliance	Replaces New at Issue 68
This document describe Group are custodians	es the management of new and altered Electrification and Plant Bu	siness Critical record	s for which the Network Records
Price: C			
NR/L2/ELP/21131	Warning and Other Signs for AC and DC Electrified Lines Issue 2: Dec 18	Compliance 01/06/19	Replaces RT/E/S/21131 Iss 1; Nov 97

The purpose of this document is to provide a specification for the design and display of signs on Network Rail infrastructure to warn and provide safety information to persons on or near a.c and/or d.c electrified lines.

Price: E

NR/L2/ELP/24011	Booster Transformer Outages Issue 3; Jun 08	Compliance	Replaces
			NR/SP/ELP/24011 Iss 2; Dec 05

This specification defines the process for managing the outages of booster transformers on Network Rail's 25 kV a.c., 50 Hz electrified lines. It details the actions required to be taken. Further and more detailed information on booster transformer outages can be found in the Network Rail guidance notes NR/GN/ELP/24015

Price: C

NR/L2/ELP/24013	Notification of Energisation of New AC and DC Electrified	Compliance	Replaces
	Lines Issue 4; Dec 10	05/03/11	NR/SP/ELP/24013 Iss 3; Apr 06

This procedure states the requirements for the design and the display of posters, the publication of notices and the provision of advice concerning the energisation of new, or extensions to ac and dc electrified lines and distribution equipment forming part of the traction distribution system.

Price: C

NR/L2/ELP/25001	Electrical Safety Principles for New Electrification	Compliance	Replaces
	Issue 1; Sep 17	02/10/17	New at Issue 105

This document provides design principles for new electrification projects that will mitigate the risks of working on or near electrified railways.

Price: C

NR/L2/ELP/27009	Overhead Line Equipment Campaign Changes	Compliance	Replaces			
	Issue 3; Mar 17	03/06/17	NR/L2/ELP/27009 Iss 2; Dec 11			
This standard is a cat	bis standard is a catalogue of all approved campaign changes which apply to overhead line equipment (QLE) installed on the Network Rail					

infrastructure. It enables improved OLE asset performance by achieving a clear understanding of the extent of the risk of the overhead contact system (OCS) failing

Price: C Standard only; Complete, Phone

See below for details of modules and individual pricing

Mod	Title	Issue	Issue Date	Price
C01	Replacement of Cam Type 753 Copper Loop Droppers.	1	Dec 2011	А
C02	Replacement of BICC Double Ceramic Bead Skidded Neutral Sections.	1	Dec 2011	A
C03	Replacement of Solid 3/16" Copper 'V' Droppers Prone to Fatigue Failure.	1	Dec 2011	A
C04	Replacement of Solid 3/16" Copper Windstay Droppers prone to Fatigue Failure.	1	Dec 2011	А
C05	Replacement of Illegible Structure Number Plates (Stencilled Types).	1	Dec 2011	A
C06	Replacement of Illegible Structure Number Plates (Self Adhesive Plastic Types).	1	Dec 2011	A
C07	Upgrading of In-Span Catenary to Contact Wire Jumpers to Minimise Current Related Dropper / Catenary Burning.	1	Dec 2011	A
C08	Replacement of Solid Core Porcelain Insulators in Terminations Vulnerable to Vandalism Catastrophic Failure.	1	Dec 2011	A
C09	Replacement of Claw Type Copper Return Conductor Support Insulators Prone to Damaging Return Conductor Stranding.	1	Dec 2011	A
C10	Damage to Stranded Catenary from Bird Initiated Short Circuits at Portal Structure Supports.	1	Dec 2011	A
C11	Replacement of Plastic Dropper Sleeves Prone to Ultra Violet Degradation.	1	Dec 2011	A
C12	Modification of Seized Mechanically Independent Registration (MIR) Hinge Assemblies.	1	Dec 2011	A
C13	Replace PTFE Spacer Ceramic Beads	1	Dec 2011	A
C14	Replacement of Bearings In Termination & Support Pulleys Prone to Seizure due to Insufficient Clearance.	1	Dec 2011	В
C15	Replacement of Roller Bearings in Termination Pulleys.	1	Dec 2011	A
C16	Replacement of Butyl Rubber U/Br and in Span Rod Insulation Prone to Ultra Violet Degradation.	1	Dec 2011	A
C17	Replace Copper Ply Span and Tail Wire	1	Dec 2011	A
C18	Replacement of Taylor Tunnicliff Gas Filled Hollow Support Insulators Prone to Failure.	1	Dec 2011	A
C19	Replacement of Steatite and Porcelain Products Insulators Prone to Failure.	1	Dec 2011	A
C20	Catenary Wear at Pulley Wheel Supports.	1	Dec 2011	A
C21	Rapid Wear of the Steady Arm Eye Due to Normal Movement of the Wind Stay Dropper.	1	Dec 2011	В
C22	Fouling of Deep Curved Steady Arm Anti-Wind Stirrups / Protective Saddles.	1	Dec 2011	В
C23	Replacement of 'Dunted' Porcelain Insulators	1	Dec 2011	A
C24	Replacement of 19/3.2Mm Copper Dead End Grips	1	Dec 2011	В
C25	Rapid Wear of Aluminium & Copper Dropper Saddles in Awac & 19/2.1mm Catenary.	1	Dec 2011	В
C26	Burning at 'Tee Off' Bi-Metal Termination Feeder Connections	1	Dec 2011	A
C27	Failure of Cross Span Wire to Tube Clamps When Disturbed.	1	Dec 2011	A
C28	Modification of Cross - Contact Bridge Assemblies.	1	Dec 2011	В
C29	Removal of 'Goal Post' Uplift Stop Assemblies for Flat Registrations	1	Dec 2011	A
C30	Replacement of PTFE Rod Insulators With 'O' Ring End Fitting Seals.	1	Dec 2011	A
C31	Damage to Stranded Catenary From Bird Initiated Short Circuits at Overbridges.	1	Dec 2011	A
C32	Damage to Contenary or Contact Wire From Short Circuits at to Concrete / Non Metallic Overbridges.	1	Dec 2011	A
C33	Damage to Stress Graded Bridge Arm End Fittings From Bird Related Short Circuits at Overbridges	1	Dec 2011	A
C34	Modification of LEL (BPE) Tubular Blade Isolators Prone To Current Burning / Loose Blade - Jaw Fit.	1	Dec 2011	A
C35	Modification of South Wales (LEL) Tubular Blade Isolators.	1	Dec 2011	A
C36	Modification of Morris Line Type Isolator Jaw Connection Plate.	1	Dec 2011	A
C37	Replacement of BICC High Speed Section Insulator Armour Plate Glass Insulation.	1	Dec 2011	A
C38	Skidded Neutral Sections and Skidless Ceramic Beads for Class 373 Pantographs	1	Dec 2011	A
C39	Revised Stagger and Mid Span Offset Criteria for Enhanced Sway Characteristics.	1	Dec 2011	A
C40	Replacement of 'Pea Shooter' Type Bi Metal Connections to AWAC Catenary	1	Dec 2011	A
C41	Replacement of 10.5Mm Deformed Type Bi Metal Connections To Awac Catenary	1	Dec 2011	A
C42	Failure of In-Span Jumper Support Straps 'White Arrow' Type.	1	Dec 2011	A
C43	Replacement of 'Cad Weld' Traction Bond Rail Connections.	1	Dec 2011	A
C44	Replacement of 4mm Stainless Steel Solid Droppers.	1	Dec 2011	A
C45	Replacement of Adjustable 'Rat Trap' Type Dropper Assemblies in Bridge Approach Spans.	1	Dec 2011	A
C46	Flashover Damage to Ceramic Beads 'Earth End' in Skidless Neutral Section Assemblies.	1	Dec 2011	A
C47	Removal of Contact Wire Splices Installed Next to Registrations or in 1St Dropper Panels.	1	Dec 2011	A
C48	Replacement of Porcelain Insulators Prone to Vandalism Damage.		Dec 2011	A
C49	Damage to Catenary from Bird Short Circuits to Return Conductor.	1	Dec 2011	A
C50	Replacement of Corroded 'Steel Stranded' Type Structure to Rail Bonds.	1	Dec 2011	A
C51 C52	General Wire Creep Compensation Work. Conversion of Obsolete Mark 2 Equipment.	1	Dec 2011 Dec 2011	A
C52	Revised Return Conductor Support Design at Booster Transformer Connection Locations.	1	Dec 2011	A
C53	Revised Return Conductor Support Design at Booster Transformer Connection Educations.	1	Dec 2011 Dec 2011	A
C54	Modification of Morris Line Type Motorised Mechanisms.	1	Dec 2011 Dec 2011	A
C55	Modification of Morris Line Type Motorised Isolators Prone to Blade Misalignment.	1	Dec 2011 Dec 2011	A
C56	Loosening of Siemens Elasticated Bridge Support Arm.	1	Dec 2011 Dec 2011	A
C57	Insulator Flashover Damage to Stainless Steel Bridles at O/Lap Anchor Terminations.	1	Dec 2011	A
C58	Modification of Cross Track Feeder Wire Electrical Separation.	1	Dec 2011	A
C59 C60	Modification of Track Feeder Wire Swith >3M Unsupported Wire.	1	Dec 2011 Dec 2011	A
	Modification of Arthur Flury Section Insulators Prone To Premature Skid Failure.	1	Dec 2011 Dec 2011	A
C61				

Mod	Title	Issue	Issue Date	Price
C63	Renew High Risk Porcelain Insulators (Spanwire, Tensile And A682) Prone to Failure due to Discing.	1	Dec 2011	А
C64	Renew Awac Catenary Prone to Failure Due to Corrosion of the Stainless Steel Inner Cores.	1	Dec 2011	A
C65	Renew 'Korean' Style Registrations in Tunnel Assemblies.	1	Dec 2011	В
C66	Renew Arc Damaged Registrations in Headspan Assemblies.	1	Dec 2011	A
C67	Modify Balance Weight Anchor Tubes in Balfour Beatty Sunderland Direct OLE Equipment.	1	Dec 2011	A
C68	Renew Half-Flying-Duck Insulators in Overlap Spans.	1	Dec 2011	А
C69	Renew Slow Speed 'Symmetrical' Section Insulators.	1	Dec 2011	А
C70	Renew Dep Stalks Without End Nuts.	1	Dec 2011	A
C71	Balance Weight Anchor Guide Tube Supports	1	Dec 2011	A
C72	Replacement of A653 Registrations	1	Dec 2011	A
C73	Insufficient Radial Loading on Uk1 Registrations	1	Dec 2011	A
C74	Damage To Bridle Wire Due to Current Transfer Through Bridle Wire and Pulley Wheel	1	Dec 2011	A
C75	Modification of Refurbished MIR Swivel Brackets	1	Dec 2011	A
C76	Level Arm Modification to Arthur Flury Neutral Sections	1	Dec 2011	A
C80	Earth Wire Failure due to Water Ingress/Corrosion in Tunnels	1	Mar 2017	A
C86	Reposition Contact Wire Knuckle	1	Mar 2017	A
C87	Replace Worn Stainless Steel Bridles	1	Mar 2017	A
C90	Metallic Bridge Porcelain Insulator Replacement	1	Mar 2017	A
C91	Removal of Auxiliary Catenary	1	Mar 2017	A

NR/L2/ELP/27032 Management of Incidents Involving Damage to the OLE

Issue 1; Jun 15

Compliance 01/06/16

Replaces NR/GN/ELP/00003 Iss 2; Apr 06

This procedure mandates the response by Network Rail staff when damaged overhead line equipment (OLE) has to be restored following an incident. This includes:

Route Operations and Control staff

Maintenance recovery teams ٠

Route asset management teams

It is intended principally for those cases where the severity of damage requires the appointment of a Rail Incident Officer (RIO) on site in accordance with NR/L2/OCS/250 - Network Rail National Emergency Plan

Price: D

NR/L2/ELP/27212	Maintenance of Mark I Overhead Line Equipment	Compliance	Replaces
	Issue 3; Aug 08	26/08/08	NR/SP/ELP/27212
			lss 2; Apr 06

This specification details the maintenance tolerances for mark i design overhead line equipment and shows the background information and method of formulation.

Price: D

NR/L2/ELP/27213	Maintenance of Mark Illa Overhead Line Equipment	Compliance	Replaces
	Issue 3; Aug 08	26/08/08	NR/SP/ELP/27213
			lss 2: Apr 06

This specification details the maintenance tolerances for mark iiia design overhead line equipment and shows the background information and method of formulation.

Price: D

NR/L2/ELP/27214	Maintenance of Mark IIIb Overhead Line Equipment	Compliance	Replaces
	Issue 3; Aug 08	26/08/08	NR/SP/ELP/27214
			lss 2. Apr 06

This specification details the maintenance tolerances for mark iiib design overhead line equipment and shows the background information and method of formulation.

Price: E

27229 Specification for Remote Control Equipment for Electrical Distribution Systems Issue 2; Aug 08 Compliance 26/08/08 Replaces See below
--

Replaces: NR/L2/ELP/27229 Iss 1; Oct 05; RT/E/WI/27124 Iss 1; Dec 04; RT/E/WI/27129 Iss 1; Dec 04; RT/E/WI/27222 Iss 1; Dec 04 This specification states the directorate's minimum requirements for remote control equipment (also known as supervisory control and data acquisition, SCADA equipment) and systems for remote monitoring and control to electric traction power supply equipment on ac and dc traction systems from Electrical Control Rooms.

Price: F (Contains NR/BS/LI/366)

NR/L2/ELP/27238 Maintenance

Maintenance Specification for Fixed Plant Equipment Issue 7; Jul 14 Compliance

Replaces NR/L2/ELP/27238 Iss 6; Sep 11

This Network Rail standard specifies the general requirements and specific tasks to be performed upon on Network Rail's mechanical and electrical fixed plant.

Price: C Standard only; Complete, F See below for details of modules and individual pricing

NR/L2/ELP/27238/	Title	Issue	Issue Date	Price
APP-A	Standby Generators	Issue 6	Sep 2011	В
APP-B	Electrical Points Heating Installations	Issue 7	Sep 2011	В
APP-C	Gas/Oil Fired Heating Systems	Issue 6	Sep 2011	В
APP-D	Air Conditioning and Ventilation Equipment	Issue 6	Sep 2011	А
APP-E	Electrical Installations and Equipment	Issue 6	Sep 2011	А
APP-F	Lighting Installations	Issue 6	Sep 2011	А
APP-G	Emergency Lighting Equipment	Issue 6	Sep 2011	А
APP-H	Water Distribution Systems	Issue 6	Sep 2011	А
APP-I	Fire Alarm Systems	Issue 6	Sep 2011	А
APP-J	Sewage Disposal Plant	Issue 6	Sep 2011	А
APP-K	Building Maintenance Platforms	Issue 6	Sep 2011	В
APP-L	Winches	Issue 6	Sep 2011	А
APP-M	Hydraulic Buffer Stops	Issue 6	Sep 2011	В
APP-N	Maintenance of Uninterruptible Power Supply Equipment	Issue 6	Sep 2011	В
APP-O	Non-traction High Voltage Electrical Equipment	Issue 6	Sep 2011	А
APP-P	Pumping Installations	Issue 6	Sep 2011	А
APP-Q	Signalling and Safety Related Power Supplies	Issue 6	Sep 2011	В
APP-R	Moving Bridges	Issue 6	Sep 2011	А

NR/L2/ELP/27239	Maintenance Specification for Electrification Distribution	Compliance	Replaces
	Equipment Issue 2; Jun 08	26/08/08	NR/SP/ELP/27239 Iss 1; Oct 05

This specification states the Directorate's general requirements that apply to all maintenance undertaken on Network Rail's electrical and plant equipment.

Price: D (Contains NR/BS/LI/026 (Expired), NR/BS/LI/384)

NR/L2/ELP/27275	A.C. Electric Traction Energy Subsystems - System Design	Compliance	Replaces
	Principles Issue 1; Dec 17	03/03/18	New at Issue 106

The purpose of this standard is to:

- describe the design principles for a.c. electric traction power systems that would lead to compliance with the legislative requirements of Commission Regulation (EU) No. 1301/2014 of 18 November 2014 on the technical specifications for interoperability relating to the 'energy' subsystem of the rail system in the Union;
- allow equipment to be specified so as to prevent danger (as required by the Electricity at Work Regulations 1989);
- provide a standardised approach for the design, dimensioning and assessment of a.c. traction power systems and the provision of economically efficient system designs.

Price: E

NR/L2/ELP/27307	Management of M&EE Safety Related Event Reports	Compliance	Replaces
	Issue 4; Dec 17	03/03/18	NR/L2/ELP/27307 lss 3; Sep 17

This standard provides a common safety related event (SRE) reporting process for M&EE comprising Power Distribution HV/LV, Contact Systems AC/DC, Traction and Rolling stock (T&RS) and Plant.

Price: C Additional Excel Content Available: Phone

NR/L2/ELP/27311	Engineering Assurance Requirements for Design and	Compliance	Replaces
	Implementation of Electrical Power Engineering Infrastructure	03/09/11	NR/SP/ELP/27311 Iss 3; Jun 10
	Projects Issue 4; Jun 11		

The purpose of this standard is to control the risk to Network Rail's infrastructure and railway operations that may arise as a result of any changes to electrical power assets by mandating an engineering assurance process.

NR/L2/ELP/27314	Testing and Commissioning of New or Modified Overhead Contact Systems Issue 1; Dec 17	Compliance 03/03/18	Replaces New at Iss	ue 106	
The purpose of this document is to define the requirements to test and commission new or modified Overhead Contact System (OCS). This document sets out the procedures and process controls necessary to confirm that new OCS installations and alterations to existing installations, are tested in a manner that assures: Compliance with legislation, standards, the project specifications and approved Design Details; and Fitness for purpose before they are offered for Entry Into Operational Service. 					
Price: E					
NR/L2/ELP/27320	Fixed Plant Equipment Reporting Issue 2; Aug 08	Compliance 26/08/08	Replaces	P/27320 lss 1;	Jun 07
This specification d	etails the information required to be reported on Network Rail's fixed pla	nt equipment.			
Price: B					
NR/L2/ELP/27325	Train Borne Monitoring of Traction Power Contact Systems Issue 1; Mar 16	Compliance 03/12/16	Replaces New at Iss	ue 99	
	fies the requirements for train borne monitoring of Traction Power Conta e improvements in safety, economy and performance.	act Systems. The p	ourpose is to	standardise mo	onitoring
Price: D					
NR/L2/ELP/27400	Specification for 25-0-25kV Traction Autotransformers Issue 2; Sep 11	Compliance 03/12/11	Replaces	P/27400 1; Sep	09
This product specifi	cation states the requirements for use on the 25-025 kV electrification s	ystem.			
Price: D					
NR/L2/ELP/27401	Configuration Management and Change to Protection and Control Systems Issue 1; Dec 09	Compliance 05/06/10	Replaces New at Iss	sue 74	
This standard state	s the requirement for the management of hardware and software config	uration of electrical	fault protect	ion and control	devices.
Price: D (Contains	NR/BS/LI/372)				
NR/L2/ELP/27402	Specification for Protection and Control Devices for Electrical Systems Issue 1; Dec 09	Compliance 05/06/10	Replaces NR/SP/EL Iss 2; Dec		
This specification st	ates the requirements for the design, manufacture and type testing of p	rotection and contr	ol devices.		
Price: B					
NR/L2/ELP/27411	Product Specification for Polymeric Insulators for Top- Contact Conductor Rails Issue 1; Mar 12	Compliance 03/06/12	Replaces New at Iss	ue 83	
	efines technical and performance requirements for polymeric insulators Network Rail infrastructure.	for support of conc	luctor rails fo	r third and four	th rail
NR/L2/ELP/27428	Product Specification for National Procurement of OLE Components Issue 1; Dec 16	Compliance 04/03/17	Replaces New at Iss	ue 102	
	ication has been prepared to supplement the provisions of the relevant r the purchase, quality control and inspection of OLE components for us			,	nd
Price: B Standard c	only; Complete, Phone See below for details of modules and in	dividual pricing			
NR/L2/ELP/27428/	Module		Issue	Issue Date	Price
01	Fixings for Railway Electrification Equipment		1	Dec 2016	С
02	25kV A.C. Discrete Sectioning Devices for Railway Electrification Equipment		1	Dec 2016	D
03	25kV A.C. Tensioning Devices for Railway Electrification Equipment		1	Dec 2016	D
04	25kV A.C. Insulators for Railway Electrification Equipment		1	Dec 2016	D
05	25kV A.C. Clips and Clamps for Railway Electrification Equipment		1	Dec 2016	D
06	25kV A.C. Overhead Contact Line Droppers for Railway Electrification Equipment	nt	1	Dec 2016	D
					_

25kV A.C. Overhead Contact Line Cantilever Assemblies for Railway Electrification Equipment

07

1

Dec 2016

D

4.7 ELECTRICAL POWER	ELP
	Level 2

NR/L2/ELP/27500	Production of Comprehensive Track Diagrams and	Compliance	Replaces
	Operations Diagrams Issue 2; Dec 17	03/03/18	NR/L2/ELP/27500 lss 1; Mar 10

This standard sets out the detailed requirements necessary for all Comprehensive Track Diagrams (CTDs) and Operations Diagrams .produced by or on behalf of Network Rail to maintain a consistent standard in terms of content, format and overall appearance. *Price: C*

NR/L2/ELP/27550	Traction Power Isolation Documentation Issue 1; Dec 17	Compliance	Replaces
		03/03/18	NR/L3/MTC/EP0203 Iss 2; Mar 11

This standard sets out the detailed requirements necessary for all Traction Power Isolation documentation produced by or on behalf of Network Rail to maintain a consistent standard in terms of content, format and overall appearance.

Price: B Standard only; Complete, E See below for details of modules and individual pricing

NR/L2/ELP/27550/	Module	Issue	Issue Date	Price
01	Production and control of Isolation Diagrams and Instructions	1	Dec 2017	D
1A	Layout and Technical Content of Isolation Diagrams and Instructions	1	Dec 2017	D

NR/L2/ELP/27715	Overhead Contact System Design Specification	Compliance	Replaces
	Issue 3; Sep 18	01/09/18	NR/L2/ELP/27715 lss 2; Mar 18

The purpose of this standard is to specify the Network Rail requirements to achieve safety, economy and performance when developing Overhead Contact System design for an electrified railway

Price: D Standard only; Complete, F See below for details of modules and individual pricing

NR/L2/ELP/27715/	Module	Issue	Issue Date	Price
01	Fundamental Design Requirements	1	Mar 2018	D
02	Allocation Design Principles	1	Mar 2018	D
03	Design of Auto Transformer Feeder and Ancillary Conductors	1	Mar 2018	С
04	Electrical and Mechanical Clearances and Separation	3	Sep 2018	D
05	Engineering Deliverables	1	Mar 2018	С
06	Governance of Overhead Contact System Design Ranges	1	Mar 2018	В

NR/L2/ELP/27730	Specification for 750V dc Switchgear Issue 2; Mar 18	Compliance	Replaces
		03/03/18	NR/L2/ELP/27730 lss 1, Jun 17

The purpose of this document is to define the specific requirements for Network Rail's 750 V d.c. switchgear, following as closely as possible those identified within the applicable British Standard BS EN 50123 parts 1 - 4, 6, 7 Railway applications – Fixed installations – D.C. Switchgear. *Price: E*

NR/L2/ELP/40045	Electric Point Heating Issue 6; Aug 08	Compliance	Replaces
		26/08/08	NR/SP/ELP/40045 Iss 5; Dec 05

This Specification states the minimum requirements for the components and systems comprising the electric point heating installations for use on Network Rail infrastructure

Price: E (Contains NR/BS/LI/106)

NR/L2/ELP/40068 Principal Supply Point (DNO + DG) Specification Issue 1; Aug 07	Compliance 06/10/07	Replaces
--	------------------------	----------

This specification describes the requirements for a 'DNO and DG' (Distribution Network Operator and Diesel Generator set) based principal supply points.

Price: C

NR/L2/ELP/40069	Specification for Railway Pumping Installations	Compliance	Replaces
	Issue 1; Aug 07	06/10/07	

This Network Rail standard specifies the fundamental requirements for all railway pumping installations on Network Rail Infrastructure.

	Level 3				
NR/L3/ELP/3091	DC Electrified Lines Working Instructions Issue 4; Sep 18	Compliance 01/12/18	Replaces NR/WI/ELP/3091 lss E2; Dec 06 RT/E/WI/00109 lss E1; Feb 04		·
This work instruction sets out the requirements for persons working on or near to 3rd rail DC electrified lines to allow them to carry out their duties without risk of danger to themselves or other persons.					
Price: E					
NR/L3/ELP/00110	Maintenance of Electrification, Plant, Signalling and Telecommunications Equipment, Incorporating Asbestos Materials or Components Issue 2; Jun 08	Compliance 26/08/08	Replaces RT/E/WI/0	00110 Iss E1; N	May 04
	n supplements existing maintenance instructions with asbestos related equipment incorporating asbestos materials or components to ensure of				ng and
Price: D (Contains I	NR/BS/LI/034)				
NR/L3/ELP/21067	Instructions for Making out Issuing and Cancelling High Voltage Permits to Work, Sanctions for Test and Circuit State Certificates Issue 5; Dec 11	Compliance 03/12/11	Replaces NR/L3/EL	P/21067 lss 4;	Jun 11
This Level 3 Standard gives instructions for the making out, issuing and cancelling of Permits-to-Work, Sanctions-for-Test and Circuit State Certificates for work on high voltage equipment as detailed in Section 2. It forms part of a set of Network Rail Standards which govern safe working on or near all its electrical equipment, distribution systems and traction supply systems.					
Price: D (Contains I	NR/BS/LI/387) Additional Excel Content Available: Phone				
NR/L3/ELP/22001	Procedure and Competence Requirements for Persons Undertaking Works in the Vicinity of High Voltage Cables Issue 1; Aug 08	Compliance 26/08/08	Replaces		
This standard is to c cables and the envir <i>Price: C</i>	confirm works undertaken in the vicinity of High Voltage cables are cond conment.	ucted in a manner	r which minir	nises risk to pe	ersons,
NR/L3/ELP/27051	Working Instructions for DC Electrified Lines in the Liverpool Area Issue 5; Dec 17	Compliance 03/03/18	Replaces NR/WI/EL	P/27051 Iss 4	; Jun 07
enable use of eincorporate prev	ard updates previously published instructions for 3rd rail d.c. electrified li quipment for delivering conductor rail isolations more safely and more ra- riously authorised changes that were published as Letters of Instruction a modular format that clarifies where variation may be permitted.	apidly and	ool area to:		
Price: C Standard o	nly; Complete, F See below for details of modules and individual pri	icing			
NR/L3/ELP/27051/	Module		Issue	Issue Date	Price
01	General Instructions for Working On or Near Conductor Rail Equipment		1	Dec 2017	В
02	Isolation of Conductor Rails		1	Dec 2017	D
03	Working of Trains		1	Dec 2017	С
04	Additional instructions in respect of Mersey, link and loop sections		1	Dec 2017	D
05	Fire and dangerous substances, liquids etc.		1	Dec 2017	С
NR/L3/ELP/27077	Single to Three Phase Converter Installations Issue 3; Aug 08	Compliance 26/08/08	Replaces NR/WI/EL	P/27077 lss 2;	Feb 06
This document desc Supplies.	ribes the periodic maintenance requirements for all Single to Three Pha	ase Converter inst	allations ass	ociated with Si	gnalling

Price: C

NR/L3/ELP/27078	Routine Inspection and Maintenance of Diesel and Electrically	Compliance	Replaces
i de la companya de la	Driven Compressed air Installations Issue 3; Aug 08	26/08/08	NR/WI/ELP/27078 Iss 2; Feb 06

This document describes the periodic maintenance requirements for all diesel and electrically driven compressed air installations associated with signalling supplies.

4.7 ELECTRIC			EL Level
NR/L3/ELP/27115	Arrangements for Isolation of the Conductor Rail for Pre- planned Possessions of the Line Issue 4; Sep 18	Compliance 01/12/18	Replaces NR/L3/ELP/27115 Iss 3; Aug 08
	ecify the actions and documentation required for staff undertaking isola ant the requirements of the DC Electrified Lines Instructions, NR/L3/ELF		with possessions. These
NR/L3/ELP/27122	Loss of High Voltage Supply to, or the Tripping of, a High Voltage Circuit Breaker for no Known Reason in a Substation Building Containing Metal Clad Switchgear With Bitumastic Compound Filled Busbar Chambers Issue 3; Jun 08	Compliance 26/08/08	Replaces NR/WI/ELP/27122 Iss 2; Apr 06
no known reason in a that location, the follo	is to switchgear operating at 11kV and above. If the High Voltage (HV) building equipped with metal clad switchgear with bitumastic compoun wing instructions shall be carried out. A list of substations where this instalable in the appropriate electrical control room instructions.	nd filled busbar cha	ambers and staff are present at
NR/L3/ELP/27134	Reporting of Electric Track Equipment Defects Issue 3; Aug 08	Compliance	Replaces NR/WI/ELP/27134 Iss 2; Feb 06
This work instruction of Price: B	details the procedures to be adopted for reporting defects found during	inspections of ele	,
NR/L3/ELP/27135	Recording Method for DC Safe Setting Calculations Issue 3; Jun 08	Compliance 26/08/08	Replaces NR/WI/ELP/27135 Iss 2; Apr 06
	defines the responsibilities of the Area Electrification and Plant (E&P) E d.c. section "safe" settings and carrying out all future d.c. section "safe"		
NR/L3/ELP/27140	Application of Short Circuits for Conductor Rail Isolations Issue 3; Sep 18	Compliance 01/12/2018	Replaces NR/WI/ELP/27140 Iss 2; Apr 06
rail isolations as requithe D.C. Electrifie	specifies the actions necessary for the application of and removal of sl red by:- d Lines Instructions (NR/L3/ELP/3091) a DC Lines Operating Instructions (NR/L3/ELP/27051)	hort circuits requin	ed for the protection of conductor
NR/L3/ELP/27218	Preparation or Modification of Comprehensive Track Diagrams Issue 3; Aug 08	Compliance 26/08/08	Replaces NR/SP/ELP/27218 Iss 2; Apr 06
diagrams issued as fr	ovide a basis for the preparation or modification of comprehensive track om the date of this document. Each diagram completed to this standard this endorsement may contain dual standards for an interim period.		
NR/L3/ELP/27232	Work Instruction for Defect Reporting Issue 2; Aug 08	Compliance 26/08/08	Replaces NR/WI/ELP/27232 lss 1; Dec 05
a) Substation plant, re	s the procedure to be adopted for written reporting of defects found on: emote control and protection equipment using the standard defect repo visory cables and associated equipment using a standard tick box repo	rt form TPS/P/155	
NR/L3/ELP/27237	Overhead Line Work Instructions Issue 16; Sep 18	Compliance 01/12/18	Replaces NR/L3/ELP/27237 Iss 15; Mar 1
The OLE work instruc Price: Phone	tions are provided to establish the approved standard methods for ove	rhead line work.	
NR/L3/ELP/27240		Compliance 31/12/17	Replaces NR/L3/ELP/27240 lss 6; Mar 17
This document contai Price: Phone	ns Distribution Work Instructions for use by competent persons to carry		

NR/L3/ELP/27241 Fixed Plant Work Instructions Issue 4; Sep 11

Compliance 03/09/2011

Replaces NR/L3/ELP/27241 Iss 3; Aug 08

This specification details the particular actions to be undertaken during maintenance activities performed on Network Rail's fixed plant equipment.

Price: C Standard only; Complete, Phone (Contains NR/BS/LI/258) See below for details of modules and individual pricing

Ref	Title	Issue	Issue Date	Price
NR/FP A002	Exam Codes	4	Sep 2011	A
NR/FP C001	Points Heating - Electric	4	Sep 2011	В
NR/FP C005	Condition of Points Heating - Electric	4	Sep 2011	A
NR/FP C020	Signalling Principal Supply Point Switchgear and Control Gear	4	Sep 2011	В
NR/FP C021A	Bender IRDH265 (RS2) Readings & Test Instructions	4	Sep 2011	Α
NR/FP C022A	Portable Insulation Monitoring Tester – Operating Instructions	4	Sep 2011	A
NR/FP C040	Fixed Standby Diesel Generators	4	Sep 2011	В
NR/FP C060	Uninterruptible Power Supplies (10 kVA & above)	4	Sep 2011	В
NR/FP C100	Functional Supply Points (FSPs)	4	Sep 2011	A
NR/FP C101	SIGNET Automatic Recloser	4	Sep 2011	A
NR/FP C140	Non-Traction High Voltage Apparatus & Substations/Compounds	4	Sep 2011	В
NR/FP C180	Electricity Supply Points, Distribution Cabinets Switchboards & Associated Cables Except Signalling Supplies	4	Sep 2011	В
NR/FP C181	Periodic Inspection & Testing of Fixed 'Low Voltage' Electrical Installations	4	Sep 2011	A
NR/FP C200	Banavie Moving Bridge	4	Sep 2011	A
NR/FP C202	Goole Moving Bridge	4	Sep 2011	D
NR/FP C203	Selby Moving Bridge	4	Sep 2011	D
NR/FP C204	Hull River Moving Bridge	4	Sep 2011	D
NR/FP C205	Keadby Moving Bridge	4	Sep 2011	С
NR/FP C220	External Fixed Lighting Installations	4	Sep 2011	A
NR/FP C221	Internal Fixed Lighting Installations	4	Sep 2011	A
NR/FP C270	Maintenance of Pumping Equipment	4	Sep 2011	A
NR/FP C300	Unmanned Lineside Building Services	4	Sep 2011	A
NR/FP C400	Maintenance of Electrical Installation & Transducer Connections for WheelChex Installations	4	Sep 2011	В
NR/FP C400/F001	WheelChex Electrical Testing Results	1	Sep 2011	A
NR/FP C400/F002	WheelChex Electrical Inspection Record	1	Sep 2011	A
NR/FP C500	Shore Supplies	4	Sep 2011	A

NR/L3/ELP/27250	Conductor Rail Equipment Working Instructions Issue 4; Dec 18	Compliance 02/03/2019	Replaces NR/L3/ELP/27250 Iss 3; Mar 18

This standard holds the index for the conductor rail work instructions modules which control a range of risks to staff, equipment and trains associated with working on conductor rail equipment.

Price: Phone

NR/L3/ELP/27404	Management of Request for Extended DC Feeding	Compliance	Replaces
	Arrangements Issue 1; Dec 09	05/06/10	New at Issue 74
	-		

The purpose of this procedure is to define the method to be followed on receipt of a request for extended d.c. feeding.

Price: B

NR/L3/ELP/27406	Engineering Deliverable Requirements for Electrical Power	Compliance	Replaces
	Asset Design Issue 2; Dec 11	03/03/12	NR/L3/ELP/27406 Iss 1; Jun 11

The purpose of this specification is to provide the requirements for the engineering deliverables required to support the stages of assurance defined in NR/L2/ELP/27311

Price: C Standard only; Complete, E See below for details of modules and individual pricing

NR/L3/ELP/27406/	Tiitle	Issue	Date	Price
MOD A	Generic Requirements	2	Dec 2011	A
MOD B	Contact Systems – OLE	2	Dec 2011	А
MOD C	Contact Systems – Conductor Rail	1	Dec 2011	А
MOD D	SCADA	1	Dec 2011	A
MOD E	Signalling Power Supplies	1	Dec 2011	В
MOD F	Points Heating	1	Dec 2011	В
MOD G	Lighting	1	Dec 2011	А
MOD H	AC Networks (25kV AC)	1	Dec 2011	А
MOD I	Protection (25kV AC)	1	Dec 2011	А
MOD J	DC Networks (DC and 3 Phase)	1	Dec 2011	А
MOD K	Protection (DC and 3 Phase)	1	Dec 2011	А

NR/L3/ELP/27406/	Tiitle	Issue	Date	Price
MOD L	AC/DC Traction Power Supply Interfaces	1	Dec 2011	А

NR/L3/ELP/29987	Working on or About 25kV AC Electrified Lines	Compliance	Replaces
	Issue 5; Dec 18	01/06/19	NR/SP/ELP/29987 Iss 4; Sep 15

This modular standard will produce a consistent approach to working on or about 25 kV electrified lines in relation to the dangers arising from proximity to live equipment. This overarching standard for the modules will provide an introduction to the suite of modules and produce consistent use of terminology in the application of the standard.

Price: D Standard only; Complete, Phone See below for details of modules and individual pricing

NR/L3/ELP/29987/	Tiitle	Issue	Issue Date	Price
1	General Requirements	5	01/12/2018	С
2	Assessment of Electrical Risks	5	01/12/2018	В
3	Management of Electrical Risks	5	01/12/2018	С
4	Maintaining the Integrity and Safe Operation of 25 kV A.C. Electrified Lines	5	01/12/2018	С
5	Particular Actions to be Taken by the Infrastructure Maintainer	5	01/12/2018	В
6	Planning of Isolations	5	01/12/2018	С
7	Isolation and Earthing of Overhead Line Equipment	5	01/12/2018	E
8	Local Isolation and Earthing of Overhead Line Equipment	5	01/12/2018	В
9	Isolation and Earthing when Constructing or Dismantling Overhead Line Equipment	5	01/12/2018	A
10	Use of Voltage Testing Devices, Portable Earthing Equipment and Temporary Continuity Jumpers	5	01/12/2018	В
11	Working On Overhead Line Equipment	5	01/12/2018	С
12	Management of Local Isolation Instructions for Overhead Line Equipment	5	01/12/2018	С
Х	Securing of points of disconnection for earthed isolations on new electrification infrastructure	2	01/12/2018	С
Y	Isolation and Earthing of Sheffield Tram Train D.C. Overhead Electrified Lines.	2	01/12/2018	С

Work Instructions

NR/WI/ELP/27052	Working Instructions for DC Electrified Lines on the Northern	Compliance	Replaces
	City Line Issue 4; Jun 07	02/06/07	NR/WI/ELP/27052 Iss E3; Apr 06

This document contains the working instructions for the dc electrified lines on the Northern City line.

Price: E (Contains NR/BS/LI/097)

NR/WI/ELP/27096	Work Instruction for Production of Mean and Peak Current Profiles for 25kV AC Electrification Issue 2; Dec 05	Replaces RT/E/S/27096 Iss 1; Dec 04
This instruction sets o electrification system. <i>Price: C</i>	ut the methods followed when producing mean and peak current profiles for the 25 kV a	c, 50 Hz overhead line

NR/WI/ELP/27114	Work Instruction for Carrying out Testing on all Electrified Lines Issue 2; Dec 05	Replaces RT/E/WI/27114 Iss 1; Dec 04
This instruction sets ou	t the requirements for carrying out testing of electrification systems and equipment.	
Price: B		

NR/WI/ELP/27116	Standard for Replacement Components to be Used on Electrification	Replaces
	Equipment Issue 2; Apr 06	RT/E/WI/27116 lss 1; Dec 04

This instruction defines the requirements of replacement components to be used on electrification equipment.

Price: B

NR/WI/ELP/27127	Work Instruction for Network Rail/Euro Tunnel Electrical Interface at	Replaces
	Folkestone Operating and Maintenance Procedures Issue 2; Dec 05	RT/E/WI/27127 Iss 1; Dec 04

This instruction sets out the electrical operating and maintenance procedures for work on the overhead catenary system, permanent way and distribution equipment at the interface between Network Rail and Eurotunnel at Folkestone.

Price: C

NR/WI/ELP/27171	Issue, Storage, Routine Inspection and Testing of Rubber Gloves Issue 2; Apr 06	Replaces RT/E/WI/27171 Iss 1; Dec 04
This we do in struction of	even the increase terms of increasting and testing of all where increasting players used for	

This work instruction covers the issue, storage, inspection and testing of all rubber insulating gloves used for electrical purposes. Price: C

4.7 ELECTRIC	AL POWER	ELP Guidance
NR/WI/ELP/27173	Application of a BR Standard Short Circuiting Bar in an Emergency Issue 2; Apr 06	Replaces RT/E/WI/27173 Iss 1; Dec 04
	jives details of the short circuiting bars provided for use in an emergency to isolate the c systems between Richmond and Gunnersbury or Wimbledon and East Putney, in certai	
NR/WI/ELP/27231	Work Instruction for the Operation of 11kV Supplies at Slade Green Depot, Ashford IECC and Victoria Station Issue 1; Dec 05	Replaces
This instruction covers <i>Price:</i> C	the working arrangements for the above named sites and should be read in conjunction	n with the appropriate drawings.
RT/E/WI/00112	Isolation and Earthing Instructions for Cauldwell Depot TSC Issue E1; Sept 04	Replaces
	bly specifically to Cauldwell Depot TSC for the isolation and earthing of Cauldwell Depot E/CL and outgoing feeder cable CL/635.	TSC complete including
RT/E/WI/27130	Local Operation Instruction – Weymouth Station Alternative Track Feeding Arrangements Issue 1; Dec 04	Replaces TPS/O/805
Former BRB standard. Price: C	, migrated to Network Rail template, December 04	
	Guidance Notes (including Codes of Practice)	
NR/GN/ELP/00004	AC Electrified Lines Earthing and Bonding Issue 2; Apr 06	Replaces RT/E/G/00004 lss 1; Aug 00
This guidance note is a ac electrified lines.	intended to help explain Network Rail's requirements for earthing and bonding when inst	alling plant and equipment on 25kV
Price: B		
NR/GN/ELP/00011	Guidance Note for Uninterruptible Power Supply (UPS) Equipment Issue 3; Oct 05	Replaces RT/E/G/00011 lss 2; Aug 02
Power Supplies (UPS)	are intended to advise Network Rail staff about the principal considerations regarding th) for railway infrastructure. This document is aimed at UPS systems with a rating of 20kV nuch of the guidance is applicable to smaller units and other installations.	
NR/GN/ELP/00015	Guidance Note for Signalling Power Supply Design Issue 4; Feb 07	Replaces NR/GN/ELP/00015 Iss 3; Oct 05
	ovides advice to Network Rail engineers, principal contractors and designers about the p y for railway Infrastructure. The principles contained within this guide should be applied	
NR/GN/ELP/24015	Guidance for the Technical Management of Booster Transformer Outages Issue 2; Dec 05	Replaces RT/E/G/24015 lss 1; Feb 02
	support the Network Rail Company procedure for managing the outages of booster transists the Zone Electrification and Plant Engineer in assessing the actions required to be t	
NR/GN/ELP/27006	Calculation of Protection Settings for DC Track Feeders Issue 2; Apr 06	Replaces RT/E/C/27006 lss 1; Oct 98
	It approved procedures and data for the calculation of protection settings for track feede est available practice in order to meet the requirements of Network Rail Business Proces	
NR/GN/ELP/27010	Guidance for Compatibility Between Electric Trains and Electrification Systems Issue 2; Dec 05	Replaces RT/E/C/27010 lss 1; Nov 97
	s for guidance when considering the evaluation process detailed in Railway Group Stand and electrification systems.	dard, GM/RT1000 – Compatibility

NR/GN/ELP/27019 Design and Installation of Composite Aluminium/stainless Steel Conductor Replaces Rail and Associated Equipment on DC Electrified Lines Issue 2; Apr 06 RT/E/C/27019 Iss 1; Mar 98 This guidance note states the best practice for the design, manufacture, installation and testing of aluminium/stainless steel composite conductor rail and associated equipment on Network Rail dc electrified lines. This document is to be read in conjunction with the electric track equipment drawings and NR/SP/ELP/21104 'Design and installation of electric track equipment for dc electrified lines'. Price: D Design and Installation of Steel Conductor Rail and Associated Equipment for NR/GN/ELP/27020 Replaces DC Electrified Lines Issue 2; Apr 06 RT/E/C/27020 Iss 1; Mar 98 This guidance note states the best practice for the design and installation of steel conductor rail and associated electric track equipment on Network Rail dc electrified lines including those which are designated 'standard current' and 'high current' This document is to be read in conjunction with the electric track equipment drawings and NR/SP/ELP/21104 'Design and installation of electric track equipment for dc electrified lines'. Price: D (Contains NR/BS/LI/091) NR/GN/ELP/27022 Design and Installation of Negative Bonding and Associated Equipment on DC Replaces Electrified Lines Issue 2; Apr 06 RT/E/C/27022 Iss 1 Mar 98 This specification states the best practice for the design, manufacture, installation and testing of negative bonding and associated equipment on Network Rail dc electrified lines including those which are designated 'standard current' and those designated 'high current'. This document is to be read in conjunction with the electric track equipment drawings and NR/SP/ELP/21104 'Design and installation of electric track equipment for dc electrified lines' Price: C NR/GN/ELP/27036 Guidance for Electric Cable Installations Associated With Plant and Machinery Replaces in B.R. Underground and Other Specified Locations Issue 2; Dec 05 RT/E/C/27036 lss 1; Dec 04

The objective of this document is to give guidance to plant and machinery and BES engineers who are responsible for the design and installation of cable systems in BR underground and other specified locations.

Price: C

NR/GN/ELP/27040	Overhead Electrified Lines – Passage of High Vehicles or Loads, or Those With Large Overhangs, over Accommodation and Occupation Level Crossings Issue 2; Feb 06	Replaces RT/E/C/27040 lss 1; Dec 04
RT/E/C/27040 has bee	en re-issued as a SAF3 Business Process Document NR/GN/ELP/27040.	
Price: C		
NR/GN/ELP/27041	Winching Overhead Line Conductors Issue 2; Apr 06	Replaces RT/E/C/27041 Iss 1; Dec 04
0	scribes the conditions under which the winching of overhead line conductors may be can oment approved for the purpose.	rried out, the method of operation to
NR/GN/ELP/27043	Protection Standards and Methods of Calculation for 25kV AC Electrified Lines Issue 2; Feb 06	Replaces RT/E/C/27043 lss 1; Dec 04
RT/E/C/27043 has bee	en re-issued as a SAF3 Business Process Document NR/GN/ELP/27043.	
Price: D		
NR/GN/ELP/27138	DC Electrified Track, Electrical Protection Arrangements for Work on or Near Conductor Rails Issue 2; Feb 06	Replaces RT/E/WI/27138 lss 1; Dec 04
	een re-issued as a SAF3 Business Process Document NR/GN/ELP/27138. This guidanc ts when working on or near the conductor rail.	e note details the electrical
NR/GN/ELP/27186	The Installation of Switching Station Slab Foundation Bases Issue 2; Feb 06	Replaces RT/E/S/27186 lss 1; Dec 04
This guidance note de	scribes the method of installation of concrete slab bases for switching stations.	

Price: D

This guidance note has	s been prepared to control the design and maintenance of hydraulic huld power systems	•
Price: D		
NR/GN/ELP/27244	Guidance for Signalling Power Supplies Issue 1; Aug 06	Replaces
This document support its counterpart standard <i>Price: D</i>	s NR/SP/ELP/27243: Specification for signalling power supplies. This document provide d.	es guidance on the requirements
NR/GN/ELP/27247	Guidance for Electrical Installations on Rail Premises (Including Plugs, Sockets, Trailing Leads and Appliances) Issue 1; Dec 05	Replaces
trailing leads and asso	s guidance on the requirements to be adopted for electrical installations on railway prem ciated appliances). It should be used in conjunction with the current edition of the BS 76 ther relevant Regulations and Legislation.	
NR/GN/ELP/27310	Management of Signalling Power Supplies Issue 1; Apr 06	Replaces
	s guidance on the responsibilities associated with the management of signalling power signeering function understand their responsibilities within the current organisation.	supplies. The document ensure
NR/GN/ELP/27312	Impedances of 25kV AC Overhead Lines for Classic System Issue 1; Dec 06	Replaces
This guidance note cor	tains information on the impedances of the 25 kV ac overhead lines and related items, the line voltage drops or the settings of the feeder protection relays.	•
NR/GN/ELP/27313	Management of Building Services Issue 1; Dec 06	Replaces
	s guidance on the responsibilities associated with the management of building services. ering function understand their responsibilities within the current organisation.	The document ensures that
NR/GN/ELP/27315	Management of Power Supplies to Telecomms Equipment Issue 1; Aug 07	Replaces
•	s guidance on the responsibilities associated with the management of telecomms power gineering function understand their responsibilities within the current organisation	r supplies. The document ensur
NR/GN/ELP/27319	Fixed Plant Standards Maps Issue 2; Aug 07	Replaces NR/GN/ELP/27139 Iss 1; Jun
	dance note is to provide information on the standards which apply to different areas with maps for individual topic areas.	nin fixed plant. The guidance is

NR/GN/ELP/27233 **Characteristics of Railway Electrification Traction Power Supplies**

Network Rail Issue 2; Apr 06

Issue 1; Dec 05

NR/GN/ELP/27230 Guidance Note for New and Upgraded Lifts Issue 1; Oct 05 Replaces

Identification of Bonds on all Electrified Lines Except the Southern Areas of

damaged or defective. Reports of damaged and defective bonding must be reported to the E.C.O. by patrolling staff.

This guidance note offers additional information that will enable those wishing to specify new, or upgrade existing lifts, to identify and evaluate the most cost effective options and tenders.

This document assists all staff patrolling the track who are required to report the location and identity of bond cables which they regard as being

Price: D

Price: C

NR/GN/ELP/27198

4.7 ELECTRICAL POWER

This document describes the electrification traction power systems forming part of the Network Rail's railway infrastructure.

Price: B

NR/GN/ELP/27235 Guidance for the Design, Specification and Maintenance of Hydraulic Systems Replaces Issue 1; Dec 05

This guidance note has been prepared to control the design and maintenance of hydraulic fluid power systems

Replaces

Replaces

RT/E/S/27198 Iss 1; Dec 04

4.7 ELECTRIC	AL POWER	ELF Guidance / SINs
NR/GN/ELP/27407	Guidance on Taking Possession of Withdrawable DC Circuit Breakers Issue 1; Mar 11	Replaces New at Issue 79
	ill provide all areas where DC circuit breakers are used with access to the best prace wable DC circuit breakers under routine maintenance	ctise procedure for taking and clearing
NR/GN/ELP/27415	Calculation and Analysis of Overhead Contact System Geometry Issue 1; Dec 15	Replaces New at Issue 98
	pes the basic Overhead Contact System geometry calculations that are required to a R/L2/ELP/21087 Specification of Maintenance of 25kV Overhead Line Electrification	
NR/GN/ELP/27600	Index of Standard Electrical Power Forms Issue 2; Mar 17	Replaces NR/L3/ELP/27600 lss 1; Sep 10
	s the index and version control for standard electrical power forms. These forms are power asset base. In particular, their use will reduce the risks associated with misur rminology.	
RT/E/C/27003	Identification of Component Failures in 25kV Overhead Line Equipment Issue 2; Feb 1998	Replaces RT/E/C/27003 Iss 1; Oct 96
This code of practice of <i>Price: E</i>	offers assistance in identification of the generic cause of overhead line equipment co	omponent failure.
RT/E/C/45002	The Installation of Electric Point Heating Issue 4; Jun 2003	Replaces RT/E/C/45002 Iss 3; Oct 01
This document states heating systems. Price: D	the best practice for the design, layout, installation and commissioning requirements	s of generic types of electric point
RT/E/G/27225	Guidance Manual for Stations and Depots – Equipment Maintenance Issue 1; Jun 05	Replaces See below

Replaces: RT/E/S/40002 – 04, 07, 08, 10, 11, 13, 15, 16, 18, 19, 21, 23, 26, 27, 32, 33, 36, 44 This guidance manual describes maintenance practices, including minimum maintenance attention, for station and depot plant and equipment, and is to be read in conjunction with the relevant contract documentation.

Price: Phone

Special Inspection Notices

NR/SIN/113	Special Inspection of Bonding at Bridges, Tunnels and Other Overline Structures Issue 2; Nov 17	Compliance 23/05/18	Replaces New at Issue 107	

This Special Inspection Notice applies to the electrical bonding at all bridges, tunnels and other overline structures to check that:

all exposed metal is properly bonded and •

• all bridges, tunnels and other overline structures constructed of masonry, concrete

Price: B

4.8 ENVIRONMENT

ENV Co. Stds / Specs / Level 1 / 2

4.8 ENVIRONMENT

4.8 ENVIRONI	/IEN I	
	Company Standards	
NR/CS/ENV/001	Environment Management Standard Issue 1; Apr 06	Replaces
This standard sets o	out the process which Network Rail shall use to manage the environme	ental risks associated with its operations.
Price: B		
	Specifications (including Procedu	ures)
NR/SP/ENV/001	Corporate Environment Manual Issue 1; Apr 06	Replaces
	define the Environmental Management System (EMS) framework use t management standard for Network Rail Functions and is supported b ronmental risks.	
Price: C		
RT/D/P/003	Noise and Vibration Complaints Issue 2; Apr 04	Replaces RT/D/P/003 Iss 1; Jul 94
	ribes how complaints arising from noise and vibration, and how the ha the Control of Pollution Act 1974 and common law noise nuisance act	
Price: C		
RT/LS/P/007	Project Management and the Environment Issue 2; Apr 04	Replaces RT/LS/P/007 Iss 1; Jun 97
management proces	bribes the process that shall be followed to ensure that environmental is ss. It requires the environment to be addressed at the remit stage and isified times. A management plan to an appropriate level shall be develo	for an appraisal to be carried out at the feasibility stage
Price: E		
	Level 1	

NR/L1/ENV/100 Environment and Social Performance Policy Issue 1; Sep 17 Compliant 03/03/19	ce Replaces New at Issue 105	

This policy mandates requirements to improve Network Rail's environment and social performance through the mitigation of risks and improved delivery of environment and social management to leave a sustainable legacy for future generations..

Price: C

	Level 2		
NR/L2/ENV/050	Environmental Performance Indicators Issue 1; Mar 09	Compliance 01/04/09	Replaces New at Issue 71

The purpose of this standard is to describe how data is collected and collated as Environmental Performance Indicators (PIs) and brought together to feed into the Environmental Sustainability Index which is part of the Company's Key Performance Indicator (KPI) Programme. The standard also aims to outline the roles & responsibilities around environmental data collection and collation.

Price: C

NR/L2/ENV/115	Environment and Social Management System Requirements	Compliance	Replaces
	Issue 1; Mar 18	03/03/19	New at Issue 107

This business process provides the framework requirements for Network Rail's business units to implement and maintain an Environment and Social Management System (ESMS), which relates to the management of risks associated with Environment and Social activities.

Price: D

Level 3

NR/L3/ENV/044	Track Maintenance Renewal or Alteration - Used Ballast and	Compliance	Replaces
	Excavation Waste Handling Issue 4; Jun 18	01/09/18	NR/L3/ENV/044 Iss 3; Sep 11

This work instruction sets out the process to:

· correctly identify and handle used ballast and other excavated infrastructure waste when disposing of it from rail worksites; and

• comply with the requirements of waste management legislation.

Price: D

NR/L3/ENV/305 How to Change Utility Supplies Issue 2; Mar 18 Compliance Replaces 02/06/18 NR/L3/CPR/305 Iss 1; Dec 11	NR/L3/ENV/305	How to Change Utility Supplies Issue 2; Mar 18	Compliance 02/06/18	
---	---------------	--	------------------------	--

The purpose of this Network Rail standard is to:

· reduce the likelihood of supply disconnections which would disrupt the operational railway;

- identify the Network Rail approved supplier for new utility supplies;
- identify the correct type of metering to minimise Network Rail's utility cost;
- · reduce the lead times in developing and implementing new utility connections;
- identify available utility capacity for new utility connections and requirements for increased capacity at other locations;

• improve the accuracy of the asset information held in Network Rail Energy Database (Energylink).

Price: D Additional Excel Content Available: Phone

Guidance Notes (including Codes of Practice)

NR/GN/ENV/004 Waste Management Manual Issue 1; Jun 06 Replaces

This Manual provides a toolkit to help Network Rail comply with waste legislation and to outline best practice for waste management. • It clearly outlines obligations under UK law.

It gives details on managing specific waste streams.

Price: E

RT/E/G/00007	Generic Environmental Management for Light Maintenance Depots Issue 2; Apr 04	Replaces RT/E/G/00007 Iss 1; Apr 01
This guidance note is	intended for use by Network Rail and its tenants at Light Maintenance Depots, to p	provide generic general advice on

environmental management. It is not intended to be exhaustive nor does it constitute part of the Depot Access conditions or any other lease condition.

Price: D

RT/LS/G/00022	Construction Noise Mitigation Through Section 61 Consent Process Issue 2; Apr 04	Replaces RT/LS/G/00022 Iss 1A, Jul 03
The summer of the second	the second second to be a second down and second to be at the state of the second second second second second s	a search a set the stand has a bit of a factor of a second

The purpose of this guidance document is to provide an overview of how the risks from construction noise can be mitigated by obtaining consent under Section 61 of the Control of Pollution Act, 1974 (COPA) and in particular the benefits of this approach and a recommended course of action for securing a Section 61 consent.

Price: E

Operations Issue 2: Apr 04 RT/LS/G/00023 Iss 2:	
	vpr 03

The purpose of this environmental guidance note is to provide a reference for Network Rail managers and contractors wishing to implement best practicable means (BPM) in controlling noise and vibration on construction sites.

4.9 ERGONOMICS

4.9 ERGONOMICS

NR/SP/ERG/00005	Signalling Centre Desks Issue 1; Apr 07	Compliance 07/04/07	Replaces	

Specifications (including Procedures)

Signalling centre desks are an important component in ensuring that signalling staff can perform their required tasks efficiently and safely. The desk supports access to the VDU-based Signalling Control System (VSCS) and to a variety of telecommunication and information systems. The purpose of this product specification is to ensure that desks for VSCS and for related equipment support safe and efficient signalling operations for the duration of their design life.

Price: E

RT/E/S/24017	Control Room Design Specification, Process and Guidance Issue 2; Apr 04	Compliance	Replaces RT/E/S/24017 Iss 1; Apr 03

This standard, recognises the industries increased awareness of the implication of ergonomics on the effective, safe and reliable performance delivery. This draws on the ISO Standard, but sets specific requirements appropriate to the railway environment using recent research findings. *Price: E*

 Level 2

 NR/L2/ERG/24020
 Engineering Assurance Requirements for Ergonomics Within Design and Development Projects Issue 3; Dec 11
 Compliance 03/03/12
 Replaces NR/SP/ERG/24020 (RT/E/P/24020) Iss 2; Apr 04

The purpose of this standard is to support the structured application of ergonomics in the development or modification of railway infrastructure and supporting systems.

Price: D

Associated Document

NR/L2/ERG/24020/	Module	Issue	Issue Date	Price
F003	Project Classification Tables	1	Dec 2011	А

4.10 FIRE SA	FETY POLICY		FIF Level 1/3
.10 FIRE SAFE			
	Leve	11	
NR/L1/FIR/100	Fire Safety Policy Issue 6; Sep 10	Compliance 04/12/10	Replaces
	Safety Policy mandates requirements applicable to the ers, assets and business activity		NR/CS/FIR/100 Iss 5; Oct 06 the safety of Network Rail workforce
	Leve	3	
NR/L3/FIR/101	Fire Safety – Managed Stations Issue 7; Sep 10	Compliance 04/12/10	Replaces NR/GN/FIR/101 Iss 6; Aug 06
This standard sets t Price: D	he minimum standard required to meet the requirement	ts of Fire Safety Policy NR/L1/FIR/	100.
NR/L3/FIR/102	Fire Safety – Operational Estate Issue 7; Sep 10	Compliance 04/12/10	Replaces RT/GN/FIR/102 Iss 6; Aug 06
This standard sets t Price: D	he minimum standard required to meet the requirement	ts of Fire Safety Policy NR/L1/FIR/	, 6
NR/L3/FIR/103	Fire Safety – Offices and Competency and Train Centres Issue 5; Sep 10	ing Delivery Compliance 04/12/10	Replaces NR/GN/FIR/103 Iss 4; Aug 06
This standard sets t <i>Price: C</i>	he minimum standard required to meet the requirement	ts of Fire Safety Policy NR/L1/FIR/	100.
NR/L3/FIR/105	Fire Safety – Property: Business Space, Freight Miscellaneous Portfolios Issue 4; Sep 10	Compliance 04/12/10	Replaces NR/GN/FIR/105 Iss 3; Aug 06
	des guidance to all staff with responsibility for the mana olios ("the Portfolio"). The standard sets out guidance for any NR/L1/FIR/100.		
NR/L3/FIR/106	Fire Safety – Maintenance Issue 2; Sep 10	Compliance 04/12/10	Replaces NR/GN/FIR/106 lss 1; Aug 06
This standard sets t <i>Price: C</i>	he minimum standard required within Maintenance to n	neet the requirements of Fire Safe	ty Policy NR/L1/FIR/100.
NR/L3/FIR/107	Fire Safety – Fire Risk Assessment Issue 3; Sep	10 Compliance 04/12/10	Replaces NR/GN/FIR/107 Iss 2; Aug 06
This Standard detai Network Rail premis Price: D	Is the procedure to be taken by the Person Responsible ses.	e for Fire Safety (PRFS) when und	-
NR/L3/FIR/108	Fire Safety – Fire Extinguishers Issue 3; Sep 10	Compliance 04/12/10	Replaces NR/GN/FIR/108 lss 2; Aug 06
	des information on fire extinguishers to all staff with the r implementation of the fire safety policy deliverables co	responsibility for the management	of fire safety. The document sets
NR/I 3/FIR/109	Fire Safety - Fire I on Book Issue 3: Sen 10	Compliance	Renlaces

NR/L3/FIR/109	Fire Safety – Fire Log Book Issue 3; Sep 10	Compliance	Replaces
		04/12/10	NR/GN/FIR/109 Iss 2; Aug 06

The fire logbook is used to record details of fire safety training, inspections, maintenance and incidents etc. as required by fire safety legislation and regulations.

Price: D

4.11 INFORMATION MANAGEMENT

	Level 1		
NR/L1/INF/02232	Information Security Policy Issue 2; Mar 16	Compliance 07/06/16	Replaces NR/L1/INF/02232 lss 1; Dec 09
	tandard is to set Network Rail's policy and priorities for Informating the information it requires to achieve these. Network Rail ha		
Price: C			
	Level 2		
NR/L2/INF/02018	Specification for the Management of Safety Related Infrastructure Records Issue 6; Dec 10	Compliance 05/03/11	Replaces NR/L2/INF/02018 Iss 5; Aug 08
Specification for the	production and alteration of safety related records.		
Price: D			
NR/L2/INF/02202	Records Management of Health and Safety Files Issue 6; Mar 16	Compliance 05/06/16	Replaces NR/L2/INF/02202 Iss 5; Jun 11
	es the records management requirements for the management (Design and Management) Regulations 2015 (CDM Regulatio	5 (S) files. This standard is complian
Price: D			

Price: B

NR/L2/INF/02220	Document and Records Management Issue 1; Mar 09	Compliance

Replaces

This Network Rail Standard specifies requirements to fulfil the Document Management Policy and the Records Management Policy Price: C

NR/L2/INF/02223	Information Classifications - Security Issue 3; Jun 18	Compliance	Replaces
		07/12/19	NR/L2/INF/02223 lss 2; Mar 10

This standard specifies how Network Rail is aligned to the 'Government Security Classifications' policy. The classification of Network Rail data and information, and its associated special handling instructions and security controls, help to mitigate the risk of failing to protect the organisation from incidents which might lead to the loss of confidentiality, integrity or availability of data and information. Price: C

NR/L2/INF/02230	Corporate Archive Policy Issue 2; Jun 15	Compliance 31/12/15	Replaces NR/L2/INF/02230 lss 1; Sep 10
		51/12/15	NR/LZ/INI /02230 155 1, 3ep 10

To provide a policy which establishes the remit under which the Network Rail Corporate Archive will operate, by establishing how records that are to be kept permanently for legal and regulatory reasons will be acquired, catalogued and managed. Price: C

NR/L2/INF/02237	Electronic Signatures Issue 1; Mar 12	Compliance	Replaces
		01/09/12	New at Issue 83

The intent of this standard is to allow the use of electronic signature solutions within Network Rail that are practical, secure and that balance risk and cost and provides a framework for regulating the use of electronic signatures.

4.11 INFORMATION MANAGEMENT

NR/L2/INF/02242 Information Security Manual Issue 4; Dec 16

Compliance 03/06/17 Replaces NR/L2/INF/02242 Iss 3; Sep 16

The purpose of this manual is to:

- support the consistent identification, understanding and assessment of information security risks;
- provide up to date information against government guidelines, legislation, information security industry best practise and relevant ISO standards; and

provide guidance to those impacted to help them make the changes necessary to people, process and technology.

Through consistent identification, understanding and assessment of information security risks, Network Rail is able to apply appropriate controls in order to manage information security risk at the appropriate level for the company.

Price: C Standard only; Complete, E See below for details of modules and individual pricing

Module	Title	Issue	Issue Date	Price
01	Acceptable use of Information and Information Systems	3	Sep 16	D
02	Information Access Management	2	Sep 16	В
03	Password Requirements for System Development and System Architecture	1	Sep 16	В
04	Security Management and Backup of Information Systems	1	Dec 16	В
05	Cloud Computing Security Principles	1	Dec 16	В

	Level 3			
NR/L3/INF/02204	Controlled Publications - Process and Accountabilities Issue 3; Dec 11	Compliance 03/03/12	Replaces NR/L2/INF/02204 Iss 2; Jun 08	
This standard provides a process to demonstrate that recipients have been issued with, received and acknowledged Controlled Publications. Price: C				
NR/L3/INF/02221	Document Creation and Approval Issue 1; Mar 09	Compliance 01/10/09	Replaces New at Issue 71	
This Network Rail Standard is part of a suite of standards published to support the Document Policy and the Records Management Policy Price: C				
NR/L3/INF/02222	Metadata for Documents and Records Issue 1; Mar 09	Compliance 01/10/09	Replaces New at Issue 71	
This Network Rail standard specifies the corporate Network Rail core metadata for documents and records. <i>Price: B</i>				
NR/L3/INF/02224	Sharing Framework for Information Issue 1; Mar 09	Compliance 01/10/09	Replaces New at Issue 71	
This Network Rail sta Price: C	indard specifies the process by which access to information is cor	ntrolled and managed		
NR/L3/INF/02225	Records Management Issue 1; Mar 09	Compliance 01/10/09	Replaces New at Issue 71	
This Network Rail sta	indard specifies the minimum required process for managing Netw	ork Rail corporate rec	cords.	

Price: C

NR/L3/INF/02226 Corporate Records Retention Schedule Issue 3; Dec 17	Compliance Replaces 03/03/18 See below
--	--

Replaces: NR/L3/INF/0226 Iss 2 Sep 10, NR/L3/INF/0226/Schedules Iss 3; Jun 17

Implementation of a Corporate Records Retention Schedule will allow Network Rail to:

- retain records for no longer than necessary
- implement a consistent approach across Network Rail
- promote the prompt and auditable disposal of records when they are no longer required
- to be compliant with legislation and regulation relevant to the business of Network Rail including in relation to personal data the Data
- Protection Act and its principles see Network Rail's Data Protection Policy
- protect Network Rail's rights and interests and those of its employees, customers, suppliers and the general public affected by its operations.

4.11 INFORMATION MANAGEMENT	II

INF Guidance

NR/L3/INF/02231	Disposal of Records Issue 1; Sep 10	Compliance	Replaces
		03/03/11	New at Issue 77

To provide a standard approach to the disposal of records no longer required by Network Rail in line with the Corporate Records Retention Schedule.

Price: E

NR/L3/INF/02236	Scanning of Documentation Issue 2; Mar 12	Compliance	Replaces
		02/06/12	NR/L3/INF/02236 lss 1; Mar 10

Large quantities of Network Rail's records collection remain, as they were created, in hard copy. This is particularly the case with Engineering documentation such as drawings. These drawings are progressively being scanned to enable the image to be loaded and viewed on electronic systems such as CCMS and eB.

This standard provides a process to enable any future scanning activity to be carried out consistently and according to corporately-agreed principles.

Price: D

NR/L3/INF/02245	Working with Information Classifications - Security	Compliance	Replaces
	Issue 1; Jun 18	07/12/2019	New at issue 108

This standard sets out how users apply information security classifications to all of Network Rail data and information, and covers the marking and protection of artefacts, including those held in IT systems, and the security controls that are to be followed and provides a process to comply with NR/L2/INF/02223.

Price: D

	Guidance Notes	
NR/GN/INF/00850	Controlled Publications - Document Control Handbook Issue 4; Mar 11	Replaces NR/GN/INF/00850 Iss 3; Dec 09

The purpose of this document is to update the Document Control Handbook to include latest information and publish the handbook as a Network Rail "Guidance Note"

Price: E

4.12 INFRASTUCTURE MAINTENANCE

	Level 2				
NR/L2/MTC/006	Maintenance and Contents of the National Hazard DirectoryCompliaIssue 6; Dec 0801/03/05			'006 Iss 5; Ju	ın 08
	provides the minimum content of the National Hazard Directory and stipulates the r hazard notification process so that contractors and others can be supplied with cur				
Price: D					
NR/L2/MTC/089	Arrangements for the Exchange of Asset Data and the Continuing Maintenance of Assets Undergoing ChangeComplia 01/04/19Issue 2; Dec 1801/04/19	n ce Repl a See b			
This document p	2/ADG/003 Iss 1; Dec 16, NR/L2/EBM/088 Iss 1; Jun 09, NR/L3/EBM/089 Iss 1; Jun ovides a process for introducing new assets or affecting existing assets on Network on of an asset management plan (AMP).		re throu	ugh the devel	opment
Price: D 🛄 A	dditional Excel Content Available: Phone				
NR/L2/MTC/0202	20 Ellipse for Network Rail Work Management Issue 7; Jun 08 Complia 26/08/08)2020 lss 5; C	Oct 05
This standard ma Price: C	ndates the use of Ellipse and its associated processes and procedures.				
NR/L2/MTC/1066	2 Process for the Implementation of New or Revised Complia Maintenance Regimes Using Reliability Centred Maintenance 01/09/18 (RCM) Issue 11; Jun 18			10662 lss 10;	Dec 17
using Reliability of operability, with	Active the minimum requirements for the development and implementation of new of Centred Maintenance (RCM) analysis techniques to develop scheduled maintenance of an acceptable level of risk, in an efficient and cost effective manner.				
NR/L2/MTC/10662/	Document Title Training and Mentoring for Reliability Centred Maintenance (RCM)		Issue 1	Jun 2018	Price B
02	Generic end to end Process		1	Jun 2018	C
03	Contact Systems end to end Process		1	Jun 2018	D
04	Signalling end to end Process		1	Jun 2018	С
05	Track end to end Process		1	Jun 2018	D
NR/L2/MTC/II021	8 Intelligent Infrastructure Remote Condition Monitoring Process Issue 1; Sep 10 Complia 04/12/10		aces at Issue	e 77	
standard approad was signed off. T	nber of Remote Condition Monitoring systems and approaches have been implement to equipment, systems and processes. In December 2009, the Intelligent Infrastru- nis has been put in place because of a need for a standard approach to Remote Co- tion Monitoring implementations will comply with the strategy, and with these associ	icture Remote C ndition Monitorir	onditior	n Monitoring S	Strategy
NR/L2/MTC/MG	O12 Route Business (Non-Operations) Briefing Process Complia Issue 6; Sep 18 01/12/18	NR/L		MG0012	
 This standard describes the process for the briefing of general, safety and technical information to: Staff in Network Rail's Route Businesses within the scope of this document; and Maintenance contractors employed in contracts administered in Route Businesses. The process is designed to achieve a thorough and consistent approach to briefing to mitigate the risk of staff (including contractors) not being made aware of key safety messages and changes to standards and controls. Price: C 					
NR/L2/MTC/MG0	042 The Definition and Review of Maintenance Compliance Indicators Issue 5; Sep 18 Compliance 01/12/18	B NR/L		MG0042)	
Compliance Indic	is standard is to explain and mandate the process for defining and reporting the me ators. This is to enable the business to report on issues that are aligned to risk in re the measure has been specified and agreed by the relevant Professional Head.				

MTC Level 3

NR/L2/MTC/PL0175 Infrastructure Maintenance Planning Handbook Issue 6; Mar 18

Compliance

02/06/18

Replaces NR/L3/MTC/PL0175 Iss 5; Jun 17

This manual with its modules comprises issue 5 of the Infrastructure Maintenance Planning Handbook The handbook establishes consistent national planning rules and guidance for Infrastructure Maintenance.

Price: C Standard only; Complete, F See below for details of modules and individual pricing

NR/L2/MTC/PL0175/	Document Title	Issue	Issue Date	Price
01	Handbook – Planning Introduction and Guidance	2	Mar 2018	D
02	Maintenance Processes for Planning	2	Mar 2018	С
03	Weekly Section Planning Meeting	2	Mar 2018	С
04	Daily and Weekly Visualisation Control Room Meetings	2	Mar 2018	В
05	Planning Line Blockages	2	Mar 2018	С
06	Guidance on Safety Critical Roles in Possessions or Worksite	2	Mar 2018	В

NR/L2/MTC/SE0117	Planned Assurance Inspections and Site Surveillance	Compliance	Replaces
	Issue 4; Sep 18	01/12/18	NR/L3/MTC/SE0117
			les 3. Dec 11

This document defines the process for planning and reporting of planned assurance inspections and site surveillance which form part of the Level 1 assurance regime and are carried out to check that formal controls are being implemented correctly and unsafe acts or conditions are identified and corrected in order to deliver compliance and continual improvement for the business function.

Price: C

	Level 3				
NR/L3/MTC/EN0098	Leaks and Spills Incident Response Issue 4; Sep 11	Compliance 03/12/11	Replaces NR/L3/MTC/EN0098 Iss 3; Jun 08		
The purpose of this procedure is to detail how leaks and spillages are managed, thereby reducing risk of pollution to sensitive environmental receptors. The procedure acts in accordance with Network Rail's operational agreement with the environment agency. The procedure does not					

receptors. The procedure acts in accordance with Network Rail's operational agreement with the environment agency. The procedure does not deal with the handling and course of action upon encountering protected flora/fauna, which can be found in NR/L2/MTC/EN0099 "Protected sites and species management."

Price: C

NR/L3/MTC/EN0099	Protected Sites and Species Management Issue 2; Jun 08	Compliance 26/08/08	Replaces NR/PRC/MTC/EN0099 Iss 1; Jul 06

The purpose of this procedure is to define operational requirements to ensure compliance with legislation and to prevent damage to both protected sites and species. This document complements Network Rail's biodiversity action plan that provides practical guidance on good management practices that maintain biodiversity.

Price: C

NR/L3/MTC/EN0100	Waste Management Issue 3; Jun 12	Compliance 01/09/12	Replaces NR/L3/MTC/EN0100 Iss 2; Jun 08

Almost all Maintenance activities produce some form of waste, which needs to be identified, stored, transported and disposed of according to specific legislation.

This standard provides a means of compliance with waste legislation for England, Scotland and Wales.

Price: D

NR/L3/MTC/EN0101	Managing Discharges to Sewers and Controlled Waters Issue 3; Jun 12	Compliance 01/09/12	Replaces NR/L3/MTC/EN0101
			lss 2; Jun 08

Works within Infrastructure Maintenance create a risk of contamination to sewer and controlled waters. Infrastructure Maintenance has a responsibility to manage discharges produced as a result of maintenance works. This standard provides a means of compliance with:

environmental legislation for England, Wales and Scotland;

NR/L3/MTC/EN0225, Network Rail's Environmental Management System.

MTC Level 3

NR/L3/MTC/EN0102	Graffiti, Litter and Fly-tipping Management Issue 2; Jun 08	Compliance 26/08/08	Replaces NR/PRC/MTC/EN0102
			lss 1; Jul 06

The purpose of this procedure is to provide guidance on how graffiti, litter and fly-tipping issues shall be managed to ensure compliance with relevant legislation.

Price: B

NR/L3/MTC/EN0103	Noise and Vibration Management from Maintenance	Compliance	Replaces
	Activities Issue 2; Jun 08	26/08/08	NR/PRC/MTC/EN0103
			lss 1: Jul 06

The purpose of this procedure is to define the maintenance business units responsibilities with regard to addressing noise and vibration nuisance from maintenance activities and ensure compliance with legislation and standards.

Price: B

NR/L3/MTC/EN0104	Chemical and Oil Management Issue 2; Jun 08	Compliance	Replaces
		26/08/08	NR/PRC/MTC/EN0104
			lss 1; Jul 06

The purpose of this procedure is to define requirements to ensure compliance with legislation and to prevent damage to the environment from stored chemicals and oils.

Price: B

NR/L3/MTC/EN0105	Pest Management Issue 2; Jun 08	Compliance 26/08/08	Replaces NR/PRC/MTC/EN0105 Issue 1; Jul 06

The purpose of this procedure is to outline the management mechanisms for the types of pests commonly encountered on Network Rail land by the maintenance function.

Price: B

NR/L3/MTC/EN0225	Environment Management System for Infrastructure	Compliance	Replaces
	Maintenance Issue 1; Jun 12	01/09/12	NR/L3/MTC/EN0123
			Issue 2: Jun 08

The purpose of this standard is to outline how to comply with Network Rail's Environment Management System as specified in NR/SP/ ENV/001 Corporate Environment Manual and also meets the requirements of BS EN ISO 14001: 2004 Environmental Management Systems – Requirements with guidance for use.

Price: D

Associated Document

NR/L3/MTC/EN0225/	Module		Issue	Issue Date	Price
DEP	Environment Management System for Infrastructure Maintenance : Depot Environment Pack			Jun 2012	С
NR/L3/MTC/EP0036	Distribution, ETE and ETM Assets Issue 2; Aug 08 26/08/08	Replace NR/PR	C/MTC	/EP0036	

The purpose of this document is to define the roles and responsibilities in the planning of routine maintenance activities of operational plant, 25kV distribution, Electric Track Equipment (ETE) and Electric Track Maintenance (ETM) assets to fit in with the national planning process and timescales in accordance with NR/SP/MTC/0056 "Specification for: Work and possession planning for the railway infrastructure (meetings management pack)".

Price: C

NR/L3/MTC/EP0037	Review and Commit Planned Work Issue 2; Aug 08	Compliance	Replaces	
1		26/08/08	NR/PRC/MTC/EP0037	
			lss 1; Dec 06	

This procedure describes the process of obtaining the outline work plan from Ellipse, reviewing the outline plan and confirming what tasks are to be carried out during the week under review.

Price: B

NR/L3/MTC/EP0038	Do Maintenance Task Issue 2; Aug 08	Compliance	Replaces	
		26/08/08	NR/PRC/MTC/EP0038 Iss 1: Dec 06	

The purpose of this document is to describe what must be done by any person carrying out a maintenance task on any of Network Rail's operational electrification and plant assets.

Price: B

4.12 INFRASTI	RUCTURE MAINTENANCE		L	MTC _evel 3	
NR/L3/MTC/EP0039	Urgent Corrective Maintenance of E&P Assets Issue 2; Aug 08	Compliance 26/08/08	Replaces NR/PRC/MTC/EP0039 Iss 1; Feb 07		
The purpose of this door Price: C	cument is to define the process for urgent corrective maintenance of	f Network Rail elect	rification & plant assets.		
NR/L3/MTC/EP0140	Procedure for Creating a Technical Query Issue 2; Aug 08	Compliance 26/08/08	Replaces NR/PRC/MTC/EP0140 Iss 1; Jul 06		
The purpose of this door <i>Price: B</i>	cument is to describe the procedure for managing the creation and r	esponse of technic	al queries.		
NR/L3/MTC/EP0141	3 Phase High Voltage Outage Management Issue 2; Aug 08	Compliance 26/08/08	Replaces NR/PRC/MTC/EP0141 Issue 1; Apr 07		
high voltage electrical	cument is to define the roles and responsibilities in the planning and equipment to ensure supplies are maintained to the operational railw Network Rail's contractual obligations to its electricity suppliers to be	ay whilst traction p			
NR/L3/MTC/EP0143	Inspection and Maintenance of OLE Issue 2; Jun 08	Compliance 26/08/08	Replaces NR/PRC/MTC/EP0143 Iss 1; Dec 05		
Overhead Line Equipm	cument is to define the roles and responsibilities in the planning of re- ent assets to fit in with the national planning process and timescale: planning for the railway infrastructure (meetings management pack).	s as described in NI			
NR/L3/MTC/EP0152	Working on or Adjacent to Conductor Rail Issue 5; Dec 11	Compliance 01/03/14	Replaces NR/L3/MTC/EP0152 Iss 4	4; Mar 1	
This standard details th conductor rail(s). <i>Price: D (Contains NR/</i>	ne process for planning safe access for Infrastructure Maintenance s /BS/LI/291 (Expired))	staff and / or contrac	ctors working on or adjacen	it to	
NR/L3/MTC/EP0184	The Removal and Reporting of OLE Defects by the OCR Team Issue 1; Jun 08	Compliance 26/08/08	Replaces New at Issue 68		
have full visibility of all	the procedure to be followed to make sure that in any Overhead Col associated high level OLE defects in the Ellipse maintenance job ba recorded and formally closed out.				
NR/L3/MTC/EP0185	OCR Incident Support for LNW Route E&P Engineers Issue 1; Jun 08	Compliance 26/08/08	Replaces New at issue 68		
This document details OHL equipment <i>Price: C</i>	London North Western Route's strategy to deliver level 3 and 4 incid	lent support by the	OCR team to incidents invo	olving	
NR/L3/MTC/EP0187	The Collection and Recording of E&P Condition Data Issue 2; Jun 08	Compliance 26/08/08	Replaces NR/L3/MTC/EP0187 Iss 1; Sep 07		
This document details the procedure to be followed to ensure that electrification and plant assets undergo condition assessments at the correct frequency and in accordance with the methodology specified in work instructions NR/L3/ELP/27237, NR/L3/ELP/27240 and NR/L3/ELP/27241. <i>Price: B</i>					
NR/L3/MTC/EP0189	Overhead Condition Renewals (OCR) - Allocation Design Issue 1; Jun 08	Compliance 26/08/08	Replaces New at issue 68		
	cument is to detail the extent of design activities undertaken by the operation with these activities.	OCR team and the o	design control procedures e	employe	

MTC Level 3

NR/L3/MTC/EP0196	Management and Control of Projects by the OCR Team	Compliance	Replaces		
	Issue 1; Jun 08	26/08/08	New at Issue 68		
The purpose of this procedure is to detail the systems and processes utilised for the management and control of renewal projects delivered by the Overhead Condition Renewals (OCR) team.					

Price: B

NR/L3/MTC/EP0232	OCR Team Materials Process Issue 1; Sep 10	Compliance	Replaces
		04/09/10	New at Issue 77

This document details the procedure to be followed to make sure that correct materials are made available for specific worksites *Price: B*

NR/L3/MTC/II0219	Intelligent Infrastructure Remote Condition Monitoring	Compliance	Replaces
	Manual Issue 2; Dec 18	02/03/19	NR/L3/MTC/II0219 lss 1; Sep 10

This document provides a process for installation, use and management of II RCM remote condition monitoring systems of infrastructure assets so they are used in a correct and consistent manner to:

• enable proactive maintenance of Network Rail assets to be undertaken based on historic performance data so that the performance of the asset continues to meet its specified level; and

• deliver improved fault finding on failed or failing assets through identifying in specific cases the system or component that has failed, thereby directing the fault staff to this component, resulting in reduced unavailability of the system or equipment.

Price: B Standard only; Complete, D See below for details of modules and individual pricing

NR/L3/MTC/II0219/	Module	Issue	Issue Date	Price
1	Design, Configuration, Installation, Commissioning and Calibration of Intelligent Infrastructure Remote Condition Monitoring	2	Dec 2018	С
2	Management of Alerts and Alarms from Remote Condition Monitoring	2	Dec 2018	В
3	Maintenance of Assets Fitted with Remote Condition Monitoring	2	Dec 2018	В

NR/L3/MTC/MG0020	Management of Amey 3rd Line HABD Support Contract	Compliance	Replaces
	Issue 2; Aug 08	26/08/08	NR/PRC/MTC/MG0020
			les 1: Eob 06

This document is to ensure that the Amey 3rd line HABD support contract is reviewed both commercially and technically within the year. *Price:* C

NR/L3/MTC/MG0021 Corrective Maintenance (Faulting) of Operational Telecoms Assets Issue 2; Aug 08 Compliance 26/08/08 NR/PRC/MTC/MG0021 Iss 1; Oct 05

The purpose of this document is to define the process for corrective maintenance of Network Rail operational telecoms assets. It applies to all maintenance technical disciplines.

Price: C

NR/L3/MTC/MG0043	Audit Protocol Preparation Within Maintenance Organisation Issue 3; Dec 08	Compliance 01/03/09	Replaces See below			
Replaces: NR/L3/MTC/MG0043 Iss 2; Jun 08, NR/L3/MTC/MG0044 Iss 2; Jun 08, NR/L3/MTC/MG0045 Iss 2; Jun 08 The procedure establishes arrangements for managing the biennial audits of the Maintenance Delivery Units which are part of Network Rail's National Core Audit Programme. <i>Price:</i> C						
NR/L3/MTC/MG0063 Procedure for the Requisitioning of Railway Spares Compliance Replaces Issue 2; Jun 08 02/08/08 NR/PRC/MTC/MG0063 Iss 1; Apr 06						
This procedure details the processes to be followed when requisitioning railway spares and consumables via the Exel Integrator system.						

Price: C

NR/L3/MTC/MG0082	Managing Claims Within Maintenance Organisation	Compliance	Replaces
	Issue 2; Jun 08	02/08/08	NR/PRC/MTC/MG0082
			lss 1; Jun 06

To ensure when damage to the infrastructure is caused by a third party, the incurred cost of remedial work, plant and materials is recorded and collated so that claims can be processed by Network Rail for re-imbursement. Third party incidents are identified from the Integrated Fault Control (IFC) log.

Price: B

MTC Level 3

NR/L3/MTC/MG0164 Exploiting New Technology Issue 2; Jun 08 Compliance 02/08/08 NR/PRC/MTC/MG0164 Iss 1; Jun 07

This procedure sets out the process and controls for the introduction of new technology into the Maintenance Function within Network Rail, including sponsorship, research and development.

Price: C

NR/L3/MTC/MG0173	Monitoring of Spoken Safety Communications	Compliance	Replaces
	Issue 2: Mar 18	01/09/18	NR/L3/MTC/MG0173
	····· -, ·····		lss 1; Dec 10

This document supports the delivery of NR/L2/OPS/037 and provides a process to mitigate risks to Network Rail caused by inadequate communication.

Price: C

NR/L3/MTC/MG0176	Ellipse Management Handbook Issue 5; Mar 17	Compliance	Replaces
		04/03/17	NR/L3/MTC/MG0176
			lss 4: Sep 10

Ellipse is Network Rail's primary asset register and Maintenance Work Management system. It is used by the Maintenance function to record details of cyclic tasks, work arising and other work.

Price: C Standard only; Complete, F	See below for details of modules and individual	oricina
		Jilonig

NR/L3/MTC/MG0176/	Title (and any applicable Letters of Instruction)	Issue	Issue Date	Price
01	Purpose, Scope, Definitions and Abbreviations	4	Sep 2010	W/d*
02	Business Rules for the use of Ellipse	5	Mar 2017	В
03	Ellipse Data Requirements for WAIFs	4	Mar 2017	A
05	Key Performance Indicator Reports	3	Sep 2010	В
06	Weekly Compliance Reporting	3	Sep 2010	A
07	KPI Reports - Examples	2	Sep 2010	D
08	Work Management Reporting Tools	3	Sep 2010	С
09	Work Management Reporting Tools – Report Examples	3	Sep 2010	В
10	Assets Out of Use Recording and Reporting	1	Mar 2017	В
11	Prioritisations, Reprioritisations and Cancellations	1	Mar 2017	A

* = Withdrawn

NR/L3/MTC/MG0180	Maintenance Compliance Indicator Reporting Issue 3; Sep 18	Compliance	Replaces
		01/12/18	NR/L3/MTC/MG180 2; Jun 09

The purpose of this document is to provide a process for the reporting of the maintenance compliance indicators at all levels throughout the business. Maintenance compliance indicators are defined by each Professional Head [Discipline] to manage areas of significant risk to the business

Price: C

NR/L3/MTC/MG0183	Maintenance Timesheet process Issue 2; Jun 08	Compliance 26/08/08	Replaces NR/L3/MTC/MG0183 Iss 1; Mar 08			
The purpose of this procedure is to improve the quality and consistency in timesheet reporting provided by frontline Maintenance staff in support of the Productivity Framework. It does this by identifying who is responsible for the various stages during the submission and processing of timesheets and when they need to do this by						
Price: B						
NR/L3/MTC/MG0194	Management of Third Party Complaints Issue 4; Dec 18	Compliance 02/09/19	Replaces NR/L3/MTC/MG0194 Iss 3; Mar 12			
The purpose of this document is to provide a process for Infrastructure Maintenance (IM) to assist in delivering Network Rail's Contacts & Communities Key Performance Indicator relating to managing Service Requests arising from third party enquiries received by the National Helpline.						

Price: C

NR/L3/MTC/MG0197	Power Supply Outage Management Issue 2; Jun 12	Compliance 02/06/12	Replaces NR/L3/MTC/MG0197 Iss 1; Sep 11

The purpose of this Network Rail standard is to specify the key activities within the power outage management process.

MTC Level 3

NR/L3/MTC/MG0208	Project Interface Management Issue 1; Jun 09	Compliance	Replaces
		05/09/09	New at Issue 72

This document describes the procedure for managing critical and scarce resource, identifying works which import a level of possession overrun risk and how this risk is mitigated or controlled to prevent or reduce their impact.

Price: B

NR/L3/MTC/MG0210	Management of Maintenance Work Within a Worksite to	Compliance	Replaces
	Prevent a Possession Overrun Issue 2; Sep 10	04/12/10	NR/L3/MTC/MG0210
			lss 1; Dec 09

This document describes the procedure for identifying works which import a level of risk and how this risk is mitigated or controlled to prevent or reduce the impact of a possession overrun.

Price: D

NR/L3/MTC/MG0213	Index of Standard Maintenance Forms Issue 12; Dec 18	Compliance 01/12/18	Replaces NR/L3/MTC/MG0213
			lss 11; Sep 18

This standard provides the index and version control to the Standard Maintenance Forms

Price: D

NR/L3/MTC/MG0214	Critical Asset – Repeat Failure Escalation Process	Compliance	Replaces
	Issue 2; Dec 18	02/03/19	NR/L3/MTC/MG0214
			les 1: Doc 00

This procedure mandates the escalation process for managing the repeat failure of designated critical assets within a Route Delivery Unit. *Price: D*

NR/L3/MTC/MG0217	Infrastructure Maintenance Engineering Management Plan	Compliance	Replaces
	for Projects Issue 1; Dec 10	05/03/11	New at Issue 78

This document specifies how Infrastructure Maintenance comply with NR/L2/INI/02009 Engineering Management for Projects. It shall be read in conjunction with NR/L2/INI/02009

Price: C

NR/L3/MTC/MG0221	Network Operations Non-Operations Staff Management Self Assurance Procedure Issue 5; Sep 18	Compliance 01/12/18	Replaces NR/L3/MTC/MG0221
			lss 4; Jun 16

To mandate the arrangements and set out the framework of self-assurance in the Network Operations function for non-operations staff.

Price: B

NR/L3/MTC/MG0224	Infrastructure Maintenance Process for the Management	Compliance	Replaces
	of Fatigue and Control of Working Hours for Employees	03/09/11	NR/L3/ERG/004 Iss 1; Mar 09
	Undertaking Safety Critical Work Issue 1; Jun 11		NR/L3/ERG/07 lss 1; Dec 10

This standard defines the requirements for managing fatigue and working hours for Infrastructure Maintenance employees, and those employed under contract by Infrastructure Maintenance, who undertake safety critical work. Its purpose is to reduce the risks to health and safety that are associated with working patterns, shift work and excessive working hours.

Price: D

NR/L3/MTC/MG0229	Infrastructure Maintenance Restructure - Cross Boundary	Compliance	Replaces
	Working for S&T Response Issue 2; Sep 10	05/03/11	

The Maintenance function restructure (Phase 2bc) has included a review and optimisation of the national signalling maintenance response organisation. Signalling maintenance response teams shall now be required to respond to failures on areas where they may not be currently familiar.

This standard is principally aimed at Infrastructure Maintenance Delivery Managers, Infrastructure Maintenance Engineers, Signalling & Telecoms Maintenance Engineers (S&TME), Route Control Managers, Incident Controllers, Section Manager [Signalling], Section Supervisor [Signalling], and Signalling Maintenance Response Team Leaders.

NR/L3/MTC/MG0230	Infrastructure Maintenance Restructure – Competency Matrix Issue 2; Dec 10	Compliance 05/03/11	Replaces NR/L3/MTC/TE0230 lss 1 (Not formally issued)
roles within their sectio	s Line Managers to review the master competency matrix and creat n. This shall be based on the requirements of master competency r ofile shall be used to denote the required competencies against whi	natrix, company star	ndards and business needs. The
NR/L3/MTC/MG0231	Infrastructure Maintenance Restructure - Implementing Hosting Issue 2; Sep 10	Compliance 05/03/11	Replaces NR/L3/MTC/TE0230 lss 1 (Not formally issued)
	es details of the process to be followed to introduce a hosting arrange extension/renewals activities.	gement between del	livery units or specialist suppliers
NR/L3/MTC/PL0067	Highways Interface Planning in Infrastructure Maintenance Issue 3; Mar 09	Compliance 07/03/09	Replaces NR/L3/MTC/PL0067 Iss 2; Jun 08
This procedure defines highways. <i>Price: C</i>	the process for complying with highways legislation for maintenance	ce work that occupie	s or closes publicly maintained
NR/L3/MTC/PL0095	Planning of Overhead Line Condition Renewals Issue 2; Aug 08	Compliance 26/08/08	Replaces NR/L3/MTC/PL0095 Iss 1; Jun 08
	cument is to standardise the process, roles and responsibilities for t twork Rail Infrastructure.	he planning of Overl	head Line Condition Renewals
NR/L3/MTC/PL0151	Works Planning Using PossMan Issue 3; Jun 09	Compliance 05/09/09	Replaces NR/L3/MTC/PL0151 Iss 2; Aug 08
PossMan software tool Infrastructure Maintena	ance procedure describes the national process for planning of work I. In this document, 'track access' refers to possessions that affect the ance to plan the work within access and secure the required resource of manual intervention.	ne running of booked	d services. PossMan allows
Price: C			
NR/L3/MTC/PL0159	Short-term Works Planning in Infrastructure Maintenance Issue 3; Jun 09	Compliance 05/09/09	Replaces NR/L3/MTC/PL0159 Iss 2; Aug 08
	ance procedure describes the national process for short-term planni esponsibilities from the issuing of the Confirmed Period Possession		
NR/L3/MTC/PL0160	Medium-term works planning in Infrastructure Maintenance Issue 3; Jun 09	Compliance 05/09/09	Replaces NR/L3/MTC/PL0160 Iss 2; Aug 08
and details individual re 38 to the issue of the q	ance procedure describes the national process for medium-term pla esponsibilities from the briefing of the Annual Integrated Work Plan uarterly plan on or beforeT-26		
Price: C			
NR/L3/MTC/PL0211	Planning of Engineering Access & NDS-Supplied Resource for Infrastructure Maintenance Delivery Units Issue 1; Jun 09	Compliance 05/09/09	Replaces NR/L3/TRK/3220 Iss 3; Aug 08
	now Infrastructure Maintenance Delivery Units apply, negotiate, cor NDS-Supplied Resource in accordance with NDS standard NR/L2/N		quests for the Planning of
	,,		

NR/L3/MTC/PL0215 Communicating with the Public Issue 1; Mar 10

Compliance 05/06/10 Replaces New at Issue 75

This document details the process and requirements for public communication associated with infrastructure work that may cause public enquiries or complaints. Work that can cause a nuisance to the public in the immediate vicinity of the work or access points include:

- · High Visual Impact e.g. fencing erection, structure erection, depot alterations, vegetation removal
- High Nuisance e.g. noise, light, heavy plant movement
- · High Environmental Impact e.g. vegetation removal, permanent lighting

Price: C

NR/L3/MTC/RCS0216 Risk Control Manual Issue 13; Sep 18	Compliance 01/12/18	Replaces NR/L3/MTC/RCS0216
		lss 12; Jun 18

This standard provides the index and version control of Risk Control Sheets for General Activities, General Hazards, Small Plant, Mobile Plant, Live Working and Functional activities (Track/Signalling/etc) within Maintenance.

Each Risk Control Sheet provides in a consistent format (described in NR/L3/MTC/SE0116, Work Activity Risk Management) a summary of the key hazards and controls identified within a standard Work Activity Risk Assessment. They standardise safe working arrangements across Network Rail's Maintenance function.

The RCS format is the preferred means to communicate risk controls to work teams

Price: D Standard only; Complete, Phone See below for details of modules and individual pricing

NR/L3/MTC/RCS0216/	Title (and Sections, if applicable)	Issue	Issue Date	Price
DP01	Working On High Voltage Distribution Equipment Section A – Working on or Near High Voltage Distribution Equipment – General Requirements Section B – Accessing HV Substations Section C – Working Near HV Distribution Equipment Section D – Switching HV Distribution Equipment Section E – Testing and Earthing HV Distribution Equipment Section F – Maintaining HV Distribution Equipment	3	Sep 2017	В
DP02	Working on Protection and SCADA Control Systems Section A – General Requirements Section B – Working on Protection Section C – Working on SCADA Control Systems	3	Sep 2017	A
DP10	Working on Low Voltage Electrical equipment Section A – All Tasks Section B – Isolated Working Section C – Live Working Section D – Points Heating Section E – Fire Protection Systems Section F – Uninteruptable Power Supplies	5	Mar 2018	A
DP20	Working on Mechanical Equipment Section A – All Tasks Section B – Diesel Alternating Sets/Pumps/Moving bridges Section C – Air Systems Section D – Air Conditioning Section E- Lifting Machines and winches	2	Mar 2012	A
DP21	Lowering and Raising Hinged Columns	2	Mar 2012	A
DP30	Working on Gas Systems	2	Mar 2012	A
GA01	Work On Or Near The Line Section $A - All$ risks working on or near the line Section $B - Adverse$ Weather Section $C - Work$ in Green Zone Section $D - Work$ in Red Zone Section $E - Cab Riding$	4	Mar 2012	A
GA02	Incident Response Section A – All Response Activities Section B – Removal of Dead/Live Animals Section C – Attending Fatalities Section D – Attending Environmental Issues	2	Mar 2012	A
GA03	LOWS - Use of the back pack aerial harness and ZPW or ZFH units. Use of Booster Aerial.	3	Jun 2014	A
GA04	Work In or Near Public Places	2	Mar 2012	A
GA05	Lone Working (IWA)	4	Sep 2017	А
GA06	Assisted Lifting Section A – Use of Lifting Tackle Section B – Use of Lift Trucks	2	Mar 2012	A
GA07	Loading/Unloading Wagons and Vehicles	3	Jun 2014	А
GA08	Ground Penetration and Excavations	3	06/13	А
GA09	Entry Into Confined Spaces	2	Mar 2012	A
GA10	Working Over or Near Water	2	Mar 2012	А
GA11	Working with and Mixing Concrete	2	Mar 2012	А
GA12	Working on or near batteries	2	Mar 2012	А
GA13	Young Persons (aged 16-18), New Recruits & New & Expectant Mothers	2	Mar 2012	A

NR/L3/MTC/RCS0216/	Title (and Sections, if applicable)	Issue	Issue Date	Price
GA14	Attendant and Manual Operation of Level Crossings (Including Road Traffic Management) Section A –Attendance at Level Crossings Section B – Highways and Road Traffic	2	Mar 2012	A
GA15	Operation of Manual/Powered Ground Frames and Manual/Powered Points	2	Mar 2012	A
GA16	Storage, transport and use of detonators	2	Mar 2012	A
GA17	Decanting Fuel and Fuelling Small Plant	3	Jul 2013	A
GA18	Working with on Track Machines	2	Mar 2012	A
GA19	Working with or near Mobile Plant	2	Mar 2012	A
GA20	Working Adjacent to DC Electrified Rails Risk Level 1-3 Section A – All risk Levels Section B – Risk Level 1 Mandatory Isolation Section C – Risk Level 2 Working Live <300mm Section D – Risk Level 3 Work >300mm	3	Dec 2013	A
GA21	Working Near Electrical Overhead Line Equipment	3	Jun 2017	A
GA22	Removal of Discarded Needles and Syringes	2	Mar 2012	A
GA23	Jet washing of level crossings	2	Mar 2012	A
GA24	Installation of troughing	2	Mar 2012	A
GA25	Line Sde Materials and Equipment	5	Jun 2015	A
GA26	Working on Network Rail Infrastructure between Pelaw and South Hylton (All Disciplines)	1	Mar 2012	A
GA27	Use of Jafco Concrete Lid Tilter	1	Mar 2012	A
GH01	Manual Handling	3	Mar 2012	A
GH02	Underfoot Conditions	3	Mar 2012	A
GH03	Biological & Chemical Hazards Section A – Biological Hazards Section B- Chemical Hazards	3	Jun 2014	A
GH04	Working at Height Section A – All Risks Working at Height Section B – Work on Roofs Section C – Portable Ladders Section D – Fixed Ladders Section E – Portable and Trolley Mounted Scaffold Section F – Mobile Elevated Work Platform Boom or Scissor	7	Jun 2014	В
GH05	Asbestos	2	Mar 2012	A
GH06	Working on or near HV/DC Cables/Cable Routes Section A – Working within 1m of HV cables/cable routes Section B – Working on or near DC traction power cables/cable routes	1	Sep 2017	A
GHE01	Environmental – Invasive and Injurious Plants	2	Mar 2012	A
GHE02	Waste Storage and Segregation	2	Mar 2012	A
GHE03	NOISE - Working near homes / schools / hospitals	2	Mar 2012	A
GHE04	Working in or near Protected Sites	2	Mar 2012	A
GHE05	Refuelling	2	Mar 2012	A
GHE06	Storage of Oil, Lubricants and Chemicals	2	Mar 2012	A
GHE07	Work that may Kill, damage animals and plants	2	Mar 2012	A
GHE08	Discharge to water	2	Mar 2012	A
LW01	Live Booster Transformer Oil Sampling	2	Mar 2012	A
LW02	Work on Signals Near Live OLE: CE45 & CE46	2	Mar 2012	A
LW03	Work on OLE Near to Live OLE	2	Mar 2012	A
LW04	Working Under Live OLE: Dumper Mounted RRV Cranes – Lifting Operations	3	Mar 2012	A
LW05	Working Under Live OLE: Dunper Modified Rive Oranes – Lining Operations	2	Mar 2012	A
LW05	Working Under Live OLE: 360 RRV Excavators	4	Jun 2017	A
MP01	Use and Control of On Track Plant Section A – All Tasks Section B – Pre Use Checks Section C – Machine Controller Duties Section D – Crane Operator Duties	4	Jun 2017	B
MP02	Delivery and Safe Storage of OTP and Transit from storage Point to ON/OFF Tracking Point	2	Mar 2012	A
MP03	ON/OFF Cross Tracking Self Propelled OTP, RMMM, Trailers and Attachments	2	Mar 2012	A
MP04	Load / Unloading Materials and People onto OTP	2	Mar 2012	A
MP05	Transit of OTP With/Without Machine Controller Present Section A – All Risks Section B – Additional Requirement for Transit without machine Controller	2	Mar 2012	A
MP06	Lifting and Thimbling Operations Section A – All Risks Section B – Risks for Tandem Lifting Section C – Risks for Thimbling	2	Mar 2012	A
MP07	Use of OTP with Attachments	2	Mar 2012	A

NR/L3/MTC/RCS0216/	Title (and Sections, if applicable)	Issue	Issue Date	Price
MP08	Use of OTP for Excavation	2	Mar 2012	A
MP09	Use of Mobile Elevated Work Platform - Boom	4	Jun 2014	A
MP10	Use of Mobile Elevated Work Platform - Scissor	3	Mar 2012	A
MP11	Use of OTP with Drainage/Jetting Units	2	Mar 2012	A
MP12	Use of Motorised Trolleys	3	Mar 2012	A
MP13	Use of OTP for Flailing Operations	2	Mar 2012	A
MP14	Use of OTP Lorry	2	Mar 2012	A
MP15	Use of OTP for Piling	2	Mar 2012	A
MP16	Driving and Operating a Flash Butt Welding Road/Rail machine	3	Mar 2012	A
MP17	Use of Rastic MK3 Rail Staightener Machine	2	Mar 2012	A
MP18	Use of Mini Tamper	2	Mar 2012	A
MP19	Use of Mini Stoneblower	2	Mar 2012	A
MP20	Use of Rozzi R53/LE Pincer Grab to Lift rails and Sleepers	2	Mar 2012	A
MP21	Use of Quick Hitch	2	Mar 2012	A
MP22	Use of Harsco Technologies Rail mover	3	Jun 2014	A
MP23	Use of Vacuum Lifting Device	2	Mar 2012	A
MP24	Machine Operator acting as a Machine Controller whe operating OTP	2	Mar 2012	A
MP25	Use of Rail Croppers for Scrap Rail recovery	2	Mar 2012	A
MP26	Use of Road Rail Drainage Machine	2	Mar 2012	A
MP50	Delivery and working Non rail Mounted Mobile Plant and Vehicles at Site of work	2	Mar 2012	A
		2		A
MP51	Delivery and Working Non rail Mounted Plant to Depots		Mar 2012	A
MP52	Working of Non Rail Mounted Dumpers	2	Mar 2012	
OCR01	Recovery and Running Out of Catenary and Contact Wire, Preparation and Clipping In of Catenary and Contact Wire	3	Mar 2012	A
OCR02	Inspection of Catenary and Contact wire	2	Mar 2012	A
OCR03	Supporting of Balance Weights	2	Mar 2012	A
OCR04	Autotransformer Bridge Drilling, Construction Tasks Using OTP	2	Mar 2012	A
OCR05	Construction work Within Tunnels using RRV/Wiring Train	2	Mar 2012	A
OCR06	Autotransformer Conductor Installation Tasks On OLE Using OFF TRACK PLANT	2	Mar 2012	A
OCR08	Construction Preparation work on OLE Using RRV	2	Mar 2012	A
OCR09	Construction Work On OLE Using RRV	2	Mar 2012	A
OCR10	Safe Access for Isolation of OLE	2	Mar 2012	A
OCR11	Unloading ballast from Sidetipper or Autoballaster	1	Jun 18	A
OCR12	Switch and Crossing Panel Vehicles (SPVC Tilting Wagons)	1	Jun 18	A
OCR12	Rail Milling and Grinding Truck	1	Jun 18	A
OCR14	Continuous Welded Rail (CWR) delivery by Rail Delivery Train (RDT)	1	Jun 18	A
OCR15	Working with On Track Machines, Tamper, Ballast Regulator, Stoneblower	1	Jun 18	A
	Working with On Track Machines, Tamper, Bailast Regulator, Stonebiower			
OCR16		1	Jun 18	A
OCR17	Working with On Track Machines, Rail Grinders	1	Jun 18	A
OCR18	Continuous Welded Rail (CWR) delivery/recovery by Long Welded Rail Train (LWRT)	1	Jun 18	A
OLE01	Ground Level Work with OLE Live, Replacement of APC Magnet, ground Level Bonding	2	Mar 2012	A
OLE02	Working on Red Bonds/Impedance Bonds	2	Mar 2012	A
OLE03	Isolation and Earthing of OLE	3	Jun 2017	A
OLE04	Removal of obstacles from Live OLE (including icicles)	2	Mar 2012	A
OLE05	Taking Heights and Staggers with OLE Live	2	Mar 2012	A
OLE06	High Level OLE Work Section A – All Tasks	3	Mar 2012	A
	Section B – Use of MEWP			
	Section C – Using Scaffold Tower			
	Section D – Using Ladder	2	Mar 2012	•
OLE07	Dismantling of OLE and Work Under Tension	3	Mar 2012	A
OLE08	Running Out of OLE Conductors	2	Mar 2012	A
OLE09	Vegetation Clearance	3	Mar 2012	A
OLE10	Rapid Response to Damaged OLE	4	Sep 2017	A
OLE11	Temporary Bonding	2	Mar 2012	A
OLE12	OLE Insulator Replacement	2	Mar 2012	A
OLE13	OLE Balance weight Fault Rectification	2	Mar 2012	A
OLE14	Use of Pole Mounted Equipment (Cameras/Cutter etc.)	5	Jun 2017	A
OLE15	Use of Stranded Conductor Clamp	1	Mar 2012	A
OLE16	Use of Powered Tirfor & Dynafor	2	Jun 2014	A
OLE17	Work associated with the Sunderland Direct Metro System when there are impedance and/or continuity	1	Mar 2012	A

Issue 110: 01 December 2018 - 01 March 2019

Page 86

NR/L3/MTC/RCS0216/	Title (and Sections, if applicable)	Issue	Issue Date	Price
OLE18	OLE Lifting Activities	2	Oct 2014	А
OLE19	On/Off Tracking, Travelling and Working under a LOAC	1	Jun 2017	А
OT01	Inspect Vegetation	2	Mar 2012	А
OT02	Inspect, Maintain, Repair, Renew Fencing and Other Boundary Measures	2	Mar 2012	A
OT03	Inspect, maintain Cess path, walking Route, Access Point	2	Mar 2012	A
OT04	Inspect, maintain, Repair Level crossing	2	Mar 2012	A
OT05	Inspect, Maintain Drainage Including Rodding and Jetting	2	Mar 2012	A
OT06	Maintain Vegetation – Mechanised Flailing, Mowing, Mulching, Cutting	3	Mar 2012	A
OT07	Maintain Vegetation – Mechanised Weedspraying	3	Mar 2012	A
OT08	Maintain Vegetation – Motor Manual Chipping	5	Jun 2018	A
OT09	Maintain Vegetation – Motor Manual – Brush Cutting/Scrub Clearance	4	Mar 2012	А
OT10	Maintain Vegetation – Manual Weed Spraying	2	Mar 2012	A
OT11	Maintain Vegetation – Manual Tree Climbing	3	Mar 2012	A
OT12	Maintain Vegetation – Motor Manual Stump Grinding	3	Mar 2012	A
OT13	Maintain Vegetation – Motor Manual Tree Felling	3	Mar 2012	A
OT14	Maintain Vegetation – Motor Manual Cutting/Pruning	5	Mar 2012	A
OT15	Maintain Painting, Clearing Graffiti	2	Mar 2012	A
OT16	Maintain Litter Clearance, Fly Tipping Collection Clearance	2	Mar 2012	A
OT17	Maintain Vermin Control	2	Mar 2012	A
OT18	Maintain/Renew Signage	2	Mar 2012	A
OT19	Scrap removal Manual and Mechanised	2	Mar 2012	A
OT20	Access Improvement using Tarmac	1	Mar 2012	A
OT21		1	Mar 2012	A
OT22	Maintain Vegetation – Mechanised BRACKE 16A/ Cutting shredding/chipping	1	Mar 2012	A
	Use of LUF Bushfighter	2		A
PR01	Bitumen Boiler Usage		Mar 2012	-
PR02	Carpentry and Joinery	2	Mar 2012	A
PR03	Demolition of Structure	2	Mar 2012	A
PR04	Dry Lining	2	Mar 2012	A
PR05	Falsework	2	Mar 2012	A
PR06	Glazing	2	Mar 2012	A
PR07	Lead Work	2	Mar 2012	A
PR08	LPG/Gas Welding Use and Storage	2	Mar 2012	A
PR09	Painting	2	Mar 2012	A
PR10	Plumbing	2	Mar 2012	A
PR11	High Pressure/Steam Washing	2	Mar 2012	A
PR12	Stonwork/Brickwork/Blockwork	2	Mar 2012	A
PR13	Drainage/Toilets/septic Tanks	2	Mar 2012	A
PR14	Access/Egress	2	Mar 2012	A
PR15	Fixed Scaffolding/Platform	2	Mar 2012	A
SIG01	Working on Signals (Semaphore & Coloured Light), includes working on Signal Post and Gantry	3	Jul 2013	A
SIG02	Working on Point Equipment(Powered and Mechanical)	4	Jul 2013	А
SIG03	Working on Train Detection, Track Circuits and Bonds	2	Mar 2012	А
SIG04	Working on Train Protection Equipment	2	Mar 2012	A
SIG05	Working on Electrical apparatus (relay Rooms, REBs, IECCs and location cases	2	Mar 2012	А
SIG06	Working in Signal boxes	2	Mar 2012	A
SIG07	Working on Oil Lamps	2	Mar 2012	A
SIG08	Working on Ground Frames	2	Mar 2012	A
SIG09	Working on Level Crossings	2	Mar 2012	A
SIG10	Working on Signal wire Runs, Rodding, Treadles and Plungers	3	Jul 2013	A
SIG11	Working on Control and Interface Systems	2	Mar 2012	A
SIG12	Working on Hot Axle Box Detectors	2	Mar 2012	A
SIG13	Repairing and Jointing Cables	2	Mar 2012	A
SIG14	Working on CCTV Equipment	2	Mar 2012	A
SIG15	Working on Lineside Services, Cable Routes and Troughing	3	Jul 2013	A
SIG16	Working on Miscellaneous Signalling Equipment	2	Mar 2012	A
SP01	Use of Abrasive Wheels and Angle Grinders	3	Jun 2014	A
SP02	Use of Chainsaws	3	Mar 2012	A
SP02	Use of Cartridge Tools	2	Mar 2012	A
0.00		2		A
SP04	Use of Hand Held Power Tools	1.0	Mar 2012	

NR/L3/MTC/RCS0216/	Title (and Sections, if applicable)	Issue	Issue Date	Price
SP06	Use of Cobra TT / Hilti TE905 Tamping Hammers	3	Mar 2012	A
SP07	Use of Iron Men	2	Mar 2012	A
SP08	Use of Manual Trolleys / Rail Skate / Scooter	2	Mar 2012	A
SP09	Use of Impact Wrench	2	Mar 2012	A
SP10	Use of Rail & Non-Rail Disc Cutters	4	Jun 2014	A
SP11	Use of Jacks	2	Mar 2012	A
SP12	Use of Portable and Welding Generators	2	Mar 2012	A
SP13	Use of Permaquip / Geismar THR542 Stressing Equipment	3	Mar 2012	A
SP14	Use of Rail Grinders	3	Sep 2018	A
SP15	Use of Rail / Sleeper Drill	2	Mar 2012	A
SP16	Use of Site Lights	3	Mar 2012	A
SP17	Use of Rail Mounted Coachscrewing Machines	2	Mar 2012	A
SP18	Use of Rail Mounted Clipping Machines	3	Mar 2012	A
SP19	Use of Hydraulic Crimping Equipment	2	Mar 2012	A
SP20	Use of Weld Trimmer	2	Mar 2012	A
SP21	Use of Brush Cutter / Strimmer / Hedge Trimmer / Mechanised Pole Saw	4	Mar 2012 Mar 2012	A
SP22	Use of Electrode Ovens	2	Mar 2012	A
SP23	Use of Cold Bolt Expansion Equipment	2	Mar 2012	A
SP24	Use of Huck Gun	2	Mar 2012	A
SP25		2	Mar 2012	A
	Use of Hydraulic Power Packs			
SP27	Use of Trolley Mounted Gas Cylinder Frames	2	Mar 2012	A
SP28	Use of Weld Alignment Devices	2	Mar 2012	A
SP29	Use of Power Liner	1	Mar 2012	A
SP30	Use of Leaf Blower	1	Jun 2014	A
TEL01	Cable Routes	3	Jul 2013	A
TEL02	Copper, Fibre Optical Cables	2	Mar 2012	A
TEL03	PETS	2	Mar 2012	A
TEL04	Radio Systems	2	Mar 2012	A
TEL05	Concentrators/Power Systems	2	Mar 2012	A
TEL06	Cable Distribution Frames and Location cases	2	Mar 2012	A
TEL07	Earth and Screening Systems	2	Mar 2012	A
TEL08	Control Systems	2	Mar 2012	A
TEL09	Lineside, non linesidephones, Plug Points and Tunnel Emergency Communication Systems (Pinch Wires)	2	Mar 2012	A
TEL10	Digital Transmission systems	2	Mar 2012	A
TEL11	Equipment Rooms, REBs and FTN Sites	2	Mar 2012	A
TEL12	Station Information & Security Systems (SISS) and DOO Systems	2	Mar 2012	A
TEL13	Working in Attics and Roof Spaces	2	Mar 2012	A
TEL14	Climbing/Working up masts, Aerials or Poles	2	Mar 2012	A
TEL15	Staple gun	2	Mar 2012	A
TEL16	Water pumps	2	Mar 2012	A
TEL17	Grease Filled Joints	2	Mar 2012	A
TK00	Generic Track Risks	2	Mar 2012	A
TK01	Track Patrol – Foot and Mechanical Section A – All Patrolling Section B – Foot Patrol Section C - Mechanical Patrol	2	Mar 2012	A
TK02	Track Inspections – Includes Longitudinal Timber and Flood	2	Mar 2012	A
TK10	Unloading Ballast – Manually, from Train or OTP Section A – All Unloading Section B – Unloading Ballast from Train Section C – Unloading Ballast from OTP	2	Mar 2012	A
TK11	Working with Ballast - Regulate, Glue, Shoulder Clean, Contaminate, & Wet Beds	3	Mar 2012	A
TK12	Use of Automatic Ballast Sampler	1	Mar 2012	A
TK20	Fix/Fit/Remove Guage Stop Ends, restraint Plates and Tie and Stretcher Bars	3	Jun 2014	A
TK30	Ultrasonic Testing	3	Jun 2014	A
TK31	Magnetic Particle/Liquid Penetrant Testing	2	Mar 2012	A
TK40	Working with Rail- Jointed, Check and CWR Section A – All tasks Section B – Additional Requirements for CWR Section C – Additional Requirements for Insulated Block Joints Section D - Additional Requirements for Fish Plate Renewal	3	Mar 2012	A
		+		-
TK41	Adjust Rail Expansion Gap and Switch	2	Mar 2012	A

Page 88

NR/L3/MTC/RCS0216/	Title (and Sections, if applicable)	Issue	Issue Date	Price
TK43	Pull Through and Plug Timber	2	Mar 2012	A
TK44	Stone Blowing Hand Held	2	Mar 2012	A
TK45	Rail Mounted Lubricators and Cold Bolt hole Expansion	2	Mar 2012	А
TK46	Track Geometry marking - Paint	2	Mar 2012	A
TK48	Cold Bolt Hole Expansion	1	Mar 2012	А
TK49	Use of Panpuller – Remove Frozen Clips	3	Mar 2012	А
TK50	Working with Switches and Crossings Section A – All tasks Section B – Work only to be Undertaken in a Green Zone	4	Jun 2014	A
TK51	S&C Cast Crossing Crack Monitoring	2	Mar 2012	A
TK52	Renew Crossing, Half Set of Switches and Check Rails	2	Mar 2012	A
TK53	Change Bearers Timber and Concrete	2	Mar 2012	A
TK54	Change Sleepers Timber and Concrete Section A – All Tasks Timber and Concrete Section B – Wooden Sleepers Plain Line	3	Mar 2012	A
TK55	Switch Diamond – White Paint	3	Jun 2014	A
TK60	Welding	3	Mar 2012	А
TK61	Alumino Thermic Welding	2	Mar 2012	А
TK62	Electric Arc Welding	2	Mar 2012	Α
TK63	Erection, Dismantling and Use of Welding Tents/Umbrella and Support clamp	2	Mar 2012	A
TK64	Oxygen Fuel Gas Cutting and Heating	2	Mar 2012	A

NR/L3/MTC/SE0089

New Starters Mentoring (Passport Scheme) Issue 2; Jun 08

Compliance 26/08/08

Replaces NR/PRC/MTC/SE0089 Iss 1; May 06

The purpose of this procedure is to ensure that the Maintenance function:

· fully understands the implications of new employees' perception of risk.

understands and manages the needs of new employees.

correctly incorporates new employees into the workforce, allowing them the time and variety of work to increase their experience levels. identifies inability within a new or transferred member of staff to comply with the requirements of company and Railway Group requirements in •

an environment which exposes them to the minimum of risk.

Price: C

NR/L3/MTC/SE0090 Health & Safety Notice Boards Issue 3; Jun	Compliance 04/09/10	Replaces NR/L3/MTC/SE0090 Iss 2; Jun 08
---	-------------------------------	--

This document details the minimum requirements for Health & Safety Notice Boards and offers a standardised approach to the content of Health and Safety Notice Boards. The document aims to provide a consistency of approach to the presentation of Health and Safety information to Network Rail Maintenance staff

Price: C

NR/L3/MTC/SE0091	Worksafe Review Procedure Issue 2; Jun 08	Compliance 26/08/08	Replaces NR/PRC/MTC/SE0091
			lss 1; Jun 06

This document is to provide maintenance staff, either directly employed by Network Rail or via a third party, with a mechanism to deal with the review of situations where staff had felt that they or others may have been in serious or imminent danger and have used the Network Rail worksafe procedure NR/SP/OHS/00112.

Price: B

This procedure defines the actions and controls to be applied before entering any Confined Space, to ensure the work can be carried out safely and without risk of injury or death.

Price: C

NF	R/L3/MTC/SE0116	Work Activity Risk Management Issue 2; Jun 08	Compliance 26/08/08	Replaces NR/L3/MTC/SE0116 Issue 1; Dec 07	
ТЬ		and the management to which the Meintersen of American will.			

This procedure describes the process by which the Maintenance function will:

· assess new risks for routine and non-routine work activities carried out in Maintenance

document and make available the findings from those risk assessments to Maintenance employees

[·] ensure the principles described in NR/SP/OHS/00102 are applied when carrying out Risk Assessments for new tasks in Maintenance

NR/L3/MTC/SE0120	Supply and Maintenance of Personal Protective Equipment Issue 2; Jun 08	Compliance 26/08/08	Replaces NR/PRC/MTC/SE0120 Iss 1; Dec 06
	cument is to describe how Network Rail complies with the Personal F nables managers to ensure that suitable PPE is provided where staf		
NR/L3/MTC/SE0195	Hand Arm Vibration Management Issue 3; Mar 10	Compliance 01/12/08	Replaces NR/L3/MTC/SE0195 Iss 2; Dec 08
 Assess the risks to potential to cause Identify Infrastructure 	the process by which Infrastructure Maintenance: Infrastructure Maintenance function employees performing tasks wi Hand Arm Vibration Syndrome (HAVS) or carpal tunnel syndrome; Ire Maintenance employees affected into the prescribed level of nece quirements described in NR/L2/OHS/00113 are applied when carryin	essary health surve	illance;
FIICE. C			
NR/L3/MTC/SE0206	Introduction and Management of Lookout Operated Warning System (LOWS) Equipment Issue 1; Mar 09	Compliance 06/06/09	Replaces New at Issue 71
Warning Sytems (LOW delivery functions.	ocedure is to detail the arrangements to manage the safe, consistent (S) equipment into operational use on Network Rail infrastructure by		
Price: D			
NR/L3/MTC/SE0207	Use of Lookout Operated Warning System (LOWS) Equipment Issue 1; Mar 09	Compliance 06/06/09	Replaces New at Issue 71
The purpose of this wour use on the infrastructure	rk instruction is to detail the consistent set up and operation of Looke	out Operated Warni	ng System (LOWS) equipment in
Price: C (Contains NR	/BS/LI/242 (Expired))		
NR/L3/MTC/SE0212	Management of Contractors Issue 2; Mar 12	Compliance 02/06/12	Replaces NR/L3/MTC/SE0212 Iss 1; Sep 09
	Indard is to describe the controls to be applied in the safety manager ice) function in order to manage the imported safety risk.	ment of Contractors	undertaking work for the Network
NR/L3/MTC/SE0220	Working Safely at Height Manual Issue 1; Dec 10	Compliance 04/03/12	Replaces New at Issue 78
	he processes to be followed within Network Rail Infrastructure Maint , and within the requirements of the Network Rail Policy NR/L2/OHS/		mployees who carry out work at
NR/L3/MTC/SG0019	Failure Escalation of Servo Type Hot Axle Bearing Detector (HABD) Equipment Issue 2; Aug 08	Compliance 26/08/08	Replaces NR/PRC/MTC/SG0019 Iss 1; Feb 06
This document covers	the failure escalation process for failures of HABD equipment on Net	twork Rail infrastruc	sture.
Price: C			
	Inspection and Surveillance of Telecoms Activities Issue 2; Aug 08	Compliance 26/08/08	Replaces NR/PRC/MTC/TE0066 Iss 1; Oct 06

NR/GN/MTC/00011 Stock Rail Bolt Torque Application Issue 1; Aug 05 Replaces This guidance note concentrates primarily on stock rail bolts specifically. The principles for effective torgue application can also however be adopted for some other switch and crossing bolts. Price B NR/GN/MTC/MG0226 Infrastructure Maintenance Restructure - Guidance on the Track and Off Track Replaces Organisation Issue 2; Sep 10 This guidance note is principally aimed at Track Maintenance Engineers, Section Managers and the Section Supervisors who assist them. However, it should also be a useful reference document for Planners, Administrators, and other front line employees and contractors. The purpose of this document is to: 1. Explain how the new organisation (Maintenance Restructure Phase 2bc) is designed to operate. 2. Communicate how productivity is measured and detail ways in which it can be maximised Price D NR/GN/MTC/MG0227 Infrastructure Maintenance Restructure - Guidance on the Electrification & Replaces Plant Organisation Issue 2; Sep 10 This guidance note is principally aimed at Electrification and Plant Engineers, Section Managers and the Section Supervisors who assist them. However, it should also be a useful reference document for Planners, Administrators, and other front line employees and contractors. The purpose of this document is to: 1. Explain how the new organisation (Maintenance Restructure Phase 2bc) is designed to operate. 2. Communicate how productivity is measured and detail ways in which it can be maximised Price: D NR/GN/MTC/MG0228 Infrastructure Maintenance Restructure - Guidance on the Signalling Replaces Organisation Issue 2; Sep 10

This guidance note is principally aimed at Signalling & Telecommunication Maintenance Engineers, Section Managers and the Section Supervisors who assist them. However, it should also be a useful reference document for Planners, Planner/Administrators, Administrators, and other front line employees and contractors.

The purpose of this document is to:

1. Explain how the new organisation (Maintenance Restructure Phase 2bc) is designed to operate.

2. Communicate how productivity is measured and detail ways in which it can be maximised

Price[•] D

Guidance Notes

4.13 INTEGRATED RISK

4.13 INTEGRATED RISK

NR/L1/RSK/001	Network Rail Risk Policy Issue 2; Mar 18	Compliance 03/03/2018	Replaces NR/L1/RSK/001 lss 1; Dec 15
This document outlin	hes the mandated requirements for the management of risk (t	hreat and opportunity) withi	n Network Rail. It provides an

This document outlines the mandated requirements for the management of risk (threat and opportunity) within Network Rail. It provides an overview of the risk management processes and procedures in place and what is required to satisfy corporate governance requirements. This policy is in place as part of the Enterprise Risk Management Framework (ERMF).

The ERMF has been developed to support the successful delivery of Network Rail's business objectives and regulatory obligations.

Price: C

	Level 2		
NR/L2/RSK/001	Enterprise Risk Management Issue 2; Sep 18	Compliance 01/12/2018	Replaces NR/L2/RSK/001 Iss 1; Mar 16

This standard sets out a principle based approach for the management of Enterprise Risks in Network Rail to enable:

• the effective and consistent management of all risks to strategic objectives;

• risks to be managed in accordance with the Risk Management Policy and Board approved corporate risk appetite statements;

• the identification, prioritisation and management of interrelated risks to support successful delivery of the Company's strategic objectives; and

• strategic objectives to be managed in accordance with the UK Corporate Governance Code and governance requirements under licence condition 15 of the Network Licence.

Price: D

4.14 INVESTMENT PROJECTS

4.14 INVESTMENT PROJECTS

Standard Functional Procedures

NR/PRC/MPI/CP0037	Use of Work Activity Risk Assessment in a Safe System Work (P&E). Issue 1; Jul 06	of Compliance 09/06	Replaces New; Issue 1 not released.		
This Standard Project Procedure describes how work activities are assessed in line with NR/SP/OHS/00102 "Work Activity Risk Assessment" and how the resulting control measures from Work Activity Risk Assessments (WARA) are to be used when setting up a Safe System of Work. <i>Price: C</i>					
NR/PRC/MPI/ST0029	Signalling Scheme Plan Number Controls Issue 2; Apr 06	6 Compliance	Replaces New; Issue 1 not released.		
This document is designed to provide a clear guide to the process for allocation of signalling scheme plan numbers to be adopted in respect of all schemes that make alterations or otherwise impact on the functionality of signalling installations on Network Rail Controlled infrastructure. <i>Price: B</i>					
NR/PRC/MPI/TK0022	Critical Rail Temperature (CRT) Management Plan Issue 1; Dec 05	Compliance	Replaces		
The purpose of this document is to define procedures that are to be followed for the identification, recording and management of sites requiring CRT management by MP&I track Renewals. This procedure does not have precedence over the requirements of RT/CE/S/011. <i>Price:</i> C					
	Level 1				

Network Rail delivers in excess of £2.5bn of CAPEX investment into use on the operation railway every year; this investment is delivered through projects and programmes initiated through our internal Long Term Planning process undertaken by the Systems Operator or directly remitted by an external Client/Funder.

Compliance

31/03/18

Replaces

New at Issue 105

Clarity of requirements, control and transparency in delivery, and the capability to provide assurance to our stakeholders that funding is being effectively managed provides confidence that the benefits, outcomes, and outputs remitted will be delivered.

Network Rail achieves this level of control through the project, programme and portfolio management (P3M) framework, implementation of which will reduce the reputational and financial risk related to the delivery of complex projects.

Price: C

NR/L1/INI/P3M/100

	Level 2		
NR/L2/INI/02009	Engineering Management for Projects Issue 6; Sep 15	Compliance 05/03/16	Replaces NR/L2/INI/02009 lss 5; Jun 11
This issue primarily seeks to align Network Rail engineering practices with UK and EU legislative instruments specifically the Construction			

(Design and Management) Regulations and the Common Safety Methods for Risk Evaluation and Assessment.

Price: E Standard only; Complete, F Additional Excel Content Available: Phone See below for details of modules and individual pricing

Project, Programme and Portfolio Management (P3M)

Framework Policy Issue 1; Sep 17

NR/L	2/INI/02009/	Module	Issue	Issue Date	Price
01		Roles, responsibilities and accountabilities	1	Sep 15	D
02		Authority to Work (AtW) Competence Requirements	1	Sep 15	С
	ř.				

NR/L2/INI/CP0043	Management of Third Party Works on Network Rail	Compliance	Replaces
	Infrastructure Issue 3; Dec 08	01/03/09	NR/SP/OHS/043 Iss 2; Feb 05
			(RT/LS/P/043)

This Standard sets out the requirements to be followed when external bodies (often referred to as "Third Parties") wish to specify, manage and/or deliver infrastructure projects upon Network Rail's managed infrastructure. The provisions of this standard are to mandate equivalent controls and processes are applied to the safety management of infrastructure projects when undertaken by Third Parties.

Price: D

NR/L2/INI/CP0061	Access Through Land Belonging to an Outside Party	Compliance	Replaces
	Issue 1; Mar 09	06/06/09	New at Issue 71

This Standard is applicable to all Infrastructure Investment disciplines and should be adhered to when an outside party has been identified as having an interest in the delivery of any project. The standard identifies how the delivery team will manage outside interests, what is required from the delivery team during the life cycle of the project and finally where and when the standard must be used.

Price: D

4.14 INVESTMENT PROJECTS

NR/L2/INI/CP0070 Principal Contractor Licensing Scheme Issue 5; Jun 17 Compliance 02/09/17 NR/L2/INI/CP0070 Iss 4; Jun 14

The implementation of this standard enables Network Rail to:

- verify that organisations/internal duty holders have the capability to discharge Principal Contractor (PC) duties when undertaking construction
 work where Network Rail is the client; and
- provide ongoing assurance that the organisations/internal duty holders capabilities are maintained or improved.

Price: D

NR/L2/INI/CP0075	Procedure for the Entry into Operational Service of Railway	Compliance	Replaces
	Infrastructure Issue 1; Mar 11	04/06/11	New at Issue 79

This procedure demonstrates how Network Rail as Infrastructure Manager, undertakes Entry Into Operational Service (EIS) of new or altered Railway Infrastructure. This is achieved by the demonstration that the assets provided, whether new, temporary or legacy assets, are suitable, sufficient and correctly configured to provide for the safe functional operational requirements of the Railway Infrastructure. This procedure provides the requirements for a project to plan in advance of EIS activities starting, how new or altered Railway Infrastructure shall be Entered into Operational Service. The requirements for EIS are also described, including the relationship with discipline specific EIS standards and the roles and responsibilities of people involved with the process.

Price: C Additional Excel Content Available: Phone

NR/L2/INI/EDT/CP0091	Specification for Computer Aided Design	Compliance	Replaces
	Issue 3; Dec 17	02/12/17	NR/L2/INI/EDT/CP0091
			lss 3; Dec 17

The purpose of this standard is to specify requirements relating to the production of Computer Aided Design (CAD) files for models and drawings representing railway infrastructure and property.

Price: E Additional Excel Content Available: Phone

NR/L2/INI/PG114	Implementation of the Network Rail Project Control Cycle	Compliance	Replaces
	Issue 3; Jun 12	02/06/12	NR/L2/INI/PG114 Iss 2; Jun 10

This standard forms part of the suite of documents comprising the Planning and Programme Controls standard. The purpose of this document is to define the minimum mandatory Project Control Cycle (PCC) processes and instructions that can be followed by all programmes and projects within Network Rail Infrastructure Investment and how compliance with these instructions shall be monitored. *Price: C*

NR/L2/INI/P3M/101	Governance for Railway Investment Projects (GRIP) –	Compliance	Replaces
	Projects (formerly NR/L1/INI/PM/GRIP/100) Issue 5; Sep 17	31/03/18	NR/L1/INI/PM/GRIP/100 Iss 4
			NR/L3/INI/PG115/PS/001 les 3

"Governance for Railway Investment Projects" (GRIP) describes how Network Rail manages and controls projects that enhance or renew the national rail network. It forms part of the project, programme and portfolio (P3M) framework and outlines the six Level 3 standards for projects. *Price: D*

 NR/L2/INI/P3M/102
 Governance for Railway Investment Projects (GRIP) –
 Compliance
 Replaces

 Programmes (formerly NR/L1/INI/PM/GRIP/102) Issue 2; Sep 17
 31/03/18
 NR/L1/INI/PM/GRIP/102 Iss 1

"Governance for Railway Investment Projects" (GRIP) describes how Network Rail manages and controls projects that enhance or renew the national rail network.

Price: C

NR/L2/INI/P3M/104	Network Rail Requirements (formerly NR/L1/INI/CP0095)	Compliance	Replaces
	Issue 2; Sep 17	31/03/18	NR/L1/INI/CP0095 Iss 1

The purpose of this standard is to further Network Rail's commitment to embedding consistent requirements practice across its business; not only to improve project and programme outcomes, but to reduce costs, and to meet client expectations, legislative governance and assurance requirements.

Price: C

NR/L2/INI/P3M/105	Assurance of Project, Programme and Portfolio (P3M)	Compliance	Replaces
	Investment Issue 1; Dec 17	31/03/18	New at Issue 106

The purpose of this standard is to describe the Network Rail assurance activities undertaken in relation to the project, programme and portfolio (P3M) framework and identify who is accountable for carrying out the activities. The assurance activities provide Network Rail with oversight and confidence in the progress of its infrastructure portfolio.

NR/L3/INI/Cl0029	Project Procedure for Land Negotiations (Temporary and Permanent) Issue 2; Jun 08	Compliance 26/08/08	Replaces NR/PRC/MPI/Cl0029 Iss 1; Sep 05
This SPP sets out the	evised approach is to provide a consistent, cost effective and transp procedures to be adopted in negotiations on future land deals, rec easonable terms through negotiation.		
Price: C			
NR/L3/INI/CP0028	Contract Requirements - Quality Issue 3; Jun 12	Compliance 01/09/12	Replaces NR/L3/INI/CP0028 Iss 2; Mar 09
The purpose of this do <i>Price: D</i>	ocument is to specify the minimum contract requirements for Qualit	y, which are to be add	dressed by the Contractor.
NR/L3/INI/CP0036	The Provision of Welfare Facilities Issue 4; Aug 08	Compliance 26/08/08	Replaces NR/L3/INI/CP0036 Iss 3; Mar 08
	nt of this document is to ensure all personnel working on P&E sites itained and fit for purpose.	are provided with we	lfare facilities that are clean,
NR/L3/INI/CP0063	Piling Adjacent to the Running Line Issue 1; Mar 10	Compliance 05/06/10	Replaces New at Issue 75
It is also intended to a	fine the minimum standards which must be adopted for all piling we ssist the designers and operational teams of both Network Rail and nstraints which may be imposed on the design solution selected.		
NR/L3/INI/CP0064	Delivering Works Within Possessions Issue 5; Jun 17	Compliance 02/12/17	Replaces NR/L3/INI/CP0064 Iss 4; Sep 14
railway. The processes	ommitted to reducing the number of possession overruns and their s and controls contained within NR/L3/INI/CP0064 are key to achie		avelling public and operational
Price: E			
NR/L3/INI/CP0074	Project Advice Note (PAN) Process Issue 1; Sep 10	Compliance 04/12/10	Replaces New at Issue 77
	andard is to provide a mechanism by which formal advice and instr me, an engineering discipline or an engineering team within a Prog		nunicated rapidly in a consistent
Price: C Associated Documen	t		
NR/L3/INI/CP0074//	Module		Issue Issue Date Price

NR/L3/INI/CP0074//	Module	Issue	Issue Date	Price
F0030	PAN (Project Advice Note) Register	23	Jun 2018	А
<u></u>				

NR/L3/INI/CP0077	Signalling Pre-Commissioning Verification Requirements	Compliance	Replaces
	Issue 1; Mar 11	04/06/11	New at Issue 79

This standard describes the requirements for undertaking pre-commissioning verification prior to commencing a major signalling commissioning. The standard identifies documentation required to be produced prior to commissioning, details responsibilities for production and associated timescales which are clearly linked to points in time prior to the commissioning date in order that workload can be prioritised in a timely manner. This standard is required to be read in conjunction with NR/L3/INI/CP0064 and specifies additional requirements regarding Delivering Work within Possessions.

Price: D

4.14 INVESTMENT PROJECTS

NR/L3/INI/PG115 Planning & Programme Controls Standard Issue 5; Jun 12

Compliance 02/06/12

Replaces NR/L3/INI/PG115 Iss 4; Jun 11

This Network Rail standard with its individual modules comprises the Infrastructure Projects and Asset Management (Renewals) Planning and Programme Controls standard.

This Network Rail standard provides the index and version control for the modules in the Planning and Programme Controls standard.

Price: B Standard only; Complete, Phone

See below for details of modules and individual pricing

Module	Title	Issue	Issue Date	Price
Functional – Instructions & Guid	ance			
NR/L3/INI/PG115	Planning and Programme Controls standard	5	Jun 2012	В
NR/L3/INI/PG115/FO/002	Project Closeout (Formerly NR/L3/INI/PG115/BM/002)	2	Jun 2010	С
Project Planning Services – Instr	uctions & Guidance		1	
NR/L3/INI/PG115/PS/002	Mandated Primavera Codes and Milestones (Formerly NR/L3/INI/PG115/P/002)	4	Jun 2011	В
NR/L3/INI/PG115/PS/004	Guidance on the Interface with Contractor Plans	1	Jun 2010	С
NR/L3/INI/PG115/PS/005	Guidance on Network Rail Oracle Projects and Primavera Interface (Formerly NR/GN/INI/PG115/P/005)	2	Jun 2010	С
NR/L3/INI/PG115/PS/006	Guidance on Work Breakdown Structure (Formerly NR/L3/INI/PG115/P/006)	2	Jun 2010	В
NR/L3/INI/PG115/PS/010	Profiling of OLE Wiremen Demand	1	Jun 2010	С
NR/L3/INI/PG115/PS/011	Requesting Engineering Access to the Rail Network within Investment Projects & Asset Management (Renewals)	Withdrawn – please refer to NR/L3/INI/CP0064, Delivering Work Within Possessions		elivering
NR/L3/INI/PG115/PS/012	Guidance on Project Schedule Model Evaluation	1	Jun 2010	A
NR/L3/INI/PG115/PS/013	Guidance on Project Schedule Model Baseline Management	1	Jun 2010	В
NR/L3/INI/PG115/PS/014	Guidance on Project Schedule Model Change Control	1	Jun 2010	A
NR/L3/INI/PG115/PS/015*	Use of Earned Value Reporting in Investment Projects-	2-	Dec 2010	е
NR/L3/INI/PG115/PS/016*	Earned Value Reporting - Guidance on definitions and acceptable practices-	2	Dec 2010	e
NR/L3/INI/PG115/PS/017*	Earned Value Reporting - Guidance on Set Up and Maintenance of Primavera Schedules	1-	Jun 2010	е
NR/L3/INI/PG115/PS/018	Management of Change to Authorised Baselines	1	Jun 2012	D
Project Cost Management Service	es			
NR/L3/INI/PG115/CMS/002	Guidance on Estimated Final Cost (Formerly NR/L3/INI/PG115/BM/003)	2	Jun 2010	A
Business Information Services				
NR/L3/INI/PG115/BIS/001*	Document Management (Formerly NR/L3/INI/PG115/DM/001)	2-	Jun 2010	е
NR/L3/INI/PG115/BIS/002 **	Corporate KPIs – Generation of the IPI Measures for Investment Projects- (Formerly NR/L3/INI/PG115/RC/002, Corporate KPIs – Generation of the IPI Measures for- Infrastructure Investment)-	2-	Jun 2010	e

* Withdrawn by the publication of NR/L3/P3M/130 Iss 1 and NR/L3/INI/P3M/131 Iss 1.

** Withdrawn by the publication of NR/L3/INI/P3M/129 lss 1

NR/L3/INI/P3M/120	Governance for Railway Investment Projects (GRIP) –	Compliance	Replaces
	Starting a Project Issue 1; Sep 17	31/03/18	New at Issue 105

The overall purpose of this standard is to record the activities to be undertaken when supporting development on behalf of a Sponsor. This is in accordance with the Clienting Principles.

Price: C

NR/L3/INI/P3M/121	Governance for Railway Investment Projects (GRIP) –	Compliance	Replaces
	Initiating a Project Issue 1; Sep 17	31/03/18	New at Issue 105

The purpose of this standard is to mandate that all projects define core project management activities for the management of the project and assessment of its overall success.

Price: C

NR/L3/INI/P3M/122	Governance for Railway Investment Projects (GRIP) -	Compliance	Replaces
	Leading a Project Issue 1; Sep 17	31/03/18	New at Issue 105

This standard describes how Network Rail sponsors capital investment in the railway infrastructure across all lifecycle stages. Price: C

NR/L3/INI/P3M/123	Governance for Railway Investment Projects (GRIP) -	Compliance	Replaces
	Controlling a Stage Issue 1; Sep 17	31/03/18	New at Issue 105

The purpose of this standard is to define and mandate the processes for controlling individual project stages from initial concept to close out. *Price:* C

4.14 INVESTMENT PROJECTS INI (MPI) Level 3 NR/L3/INI/P3M/124 Governance for Railway Investment Projects (GRIP) - Compliance Managing a Stage Boundary Issue 1; Sep 17 S1/03/18 New at Issue 105

The purpose of this standard is to:

• provide a fixed point at which acceptance for the project product is confirmed; or

• confirm that the project has nothing more to contribute by continuing.

Price: C

NR/L3/INI/P3M/125	Governance for Railway Investment Projects (GRIP) - Closing	Compliance	Replaces
	a Project Issue 1; Sep 17	31/03/18	New at Issue 105

The purpose of this standard is to:

• provide a fixed point at which acceptance for the project product is confirmed;

recognise that objectives set out in the original Project Initiation Documentation (PID) have been achieved/approved changes to these
objectives have been achieved; or

confirm that the project has nothing more to contribute by continuation.

Price: C

NR/L3/INI/P3M/126	Network Rail Requirements Manual Issue 1; Sep 17	Compliance	Replaces
		31/03/18	New at Issue 105

This manual and its associated modules provide details on how the requirements principles set out in NR/L2/INI/P3M/104 are to be implemented.

Price: C Standard only; Complete, E See below for details of modules and individual pricing

NR/L3/INI/P3M/126/	Module	Issue	Issue Date	Price
01	The Network Rail Requirements Framework	1	Sep 17	С
02	Requirements Development and Management	1	Sep 17	С
03	Project Delivery Standard Specification (PDSS)	1	Sep 17	В

NR/L3/INI/P3M/127	Peer Reviews of Project, Programme and Portfolio (P3M)	Compliance	Replaces
	Investment Issue 1; Dec 17	31/03/18	New at Issue 106

The purpose of this standard is to describe where Peer Reviews fit into Network Rail's assurance activities as described in NR/L2/INI/P3M/105. The assurance activities provide Network Rail with an oversight and confidence in the progress of its infrastructure portfolio. *Price: D*

NR/L3/INI/P3M/128	Project, Programme and Portfolio (P3M) Professions	Compliance	Replaces
	Assurance Issue 1; Dec 17	31/03/18	New at Issue 106

The purpose of this standard is to describe the Network Rail assurance activities undertaken in relation to the project, programme and portfolio framework (P3M), and to identify who is accountable for carrying out the activities. *Price: D*

NR/L3/INI/P3M/129	Planning and Scheduling Manual Issue 1; Jun 18	Compliance 01/09/18	Replaces NR/L3/INI/PG115/BIS/002 lss 2
		01/03/10	NIT(/L0/IIN// 0110/DI0/002 133 Z

This manual provides guidance and mandated requirements for planning and scheduling. The modules with this manual define and mandate the schedule requirements to develop and maintain quality project schedules.

Price: C Standard only; Complete, D See below for details of modules and individual pricing

NR/L3/INI/P3M/129/	Module	Issue	Issue Date	Price
01	Schedule Adherence	1	Jun 2018	С

|--|

Replaces: NR/L3/INI/PG115/PS/015 Iss 2, NR/L3/INI/PG115/PS/016 Iss 2, NR/L3/INI/PG115/PS/017 Iss 1

The purpose of this manual and its modules is to define and mandate the processes for controlling individual project stages from initial concept to close out. It supports NR/L3/INI/P3M/123 which is included in the P3M Framework, NR/L2/INI/P3M/101.

Price: B Standard only; Complete, D See below for details of modules and individual pricing

NR/L3/INI/P3M/130/	Module	Issue	Issue Date	Price
01	Earned Value Management	1	Mar 18	С

Network Rail Standards Copyright Network Rail Provided by IHS Markit under license with Network Rail No reproduction or networking permitted without license from IHS

Page 98 Issue 110: 01 December 2018 - 01 March 2019 Licensee=Network Rail/1121233006, User=Whitaker, Neil Not for Resale, 11/28/2018 06:40:50 MST

4.14 INVESTMENT PROJECTS

NR/L3/INI/P3M/131

Document Management Manual Issue 2; Dec 18 02/03/19

This manual specifies the Document management procedures. This manual and its modules define how documentation of all kinds should be managed from conception to close out.

Price: C Standard only; Complete, E See below for details of modules and individual pricing

NR/L3/INI/P3	/131/ Module	Issue	Issue Date	Price
01	Document Management Procedure	1	Mar 18	С
02	Document Referencing	1	Dec 18	D

NR/L3/INI/P3M/132 Portfolio Integration Manual Issue 1; Mar 18 Compliance

This manual specifies the Consolidated Planning and the Prioritisation Processes. This manual and its modules provides visibility of planned requirements for key resources to inform the future resourcing needs of the business and provides a prioritisation process to identify the methods to be followed in order to identify the key projects to take place.

Price: C Standard only: Complete, D See below for details of modules and individual pricing

Test and Inspection Plan Issue 2; Jun 08

01 Consolidated Planning 1 Mar 18 C	NR/L3/INI/P3M/132/	Module	Issue	Issue Date	Price
	01	Consolidated Planning	1	Mar 18	
02 Prioritisation Process 1 Mar 18 C	02	Prioritisation Process	1	Mar 18	С

26/08/08 NR/PRC/MPI/TK0027 Iss 1; Jan 06 This document defines the procedures that must be followed and the documentation that must be used for recording hidden works compliance to NR Standards, site particular specifications and the contract technical specification, on track renewal sites delivered by the MP&I (Track) Programme

Price: B

NR/L3/INI/TK0027

NR/L3/INI/TK0040	Reporting of Track Unit Rates (part of the Network Rail Cost	Compliance	Replaces
	Analysis Framework) Issue 2; Jun 08	26/08/08	NR/PRC/MPI/TK0040
			lss 1; May 06

Unit costs and output measurements are required for:

- Monitoring and reviewing efficiency
- Providing cost data for developing the Business Plan.
- Measuring contractor performance
- . Benchmarking contractors and Business Units

Price: C

Guidance Notes

NR/GN/INI/001	Guidance on the Management of Door to Door Work and	Compliance	Replaces
	Travel Time Issue 1; Dec 08	n/a	New at Issue 70

Excessive work and travel time can import risk to the infrastructure and the workforce. This Guidance Note identifies Network Rail's minimum expectations with regards to employers discharging their duty of care under the Health & Safety at Work Act 1974 relating to the management of work and travel time.

Price: B

NR/GN/INI/P3M/150	Sponsor's Handbook Issue 1; Mar 18	Compliance	Replaces
		n/a	New at Issue 107

This guidance note describes how Network Rail sponsors capital investment in the railway infrastructure across all lifecycle stages. It should be read in conjunction with NR/L3/INI/P3M/122.

This guidance note has been developed to mitigate the risk of investment being made or used inappropriately at any stage in the lifecycle. The aim is to protect tax payers or other party's capital investment which is being managed by Network Rail.

Price: C

INI (MPI) Guidance

Compliance

01/09/18

Compliance

Replaces NR/L3/INI/P3M/131 Iss 1; Mar 18

Replaces

Replaces

New at Issue 107

4.15 LEVEL CROSSINGS

4.15 LEVEL CROSSINGS

	2010.1			
NR/L1/XNG/100	Level Crossing Asset Management Policy Issue 1; Jun 16	Compliance 01/04/19	Replaces New at Issue 100	

The purpose of this document is to specify the asset management policy for the whole of the Network Rail Level Crossing estate. The Level Crossing asset management policy seeks to optimise the performance, risk and cost of ownership of the Level Crossing estate across all of its life cycle stages from concept to disposal to deliver minimum whole life cost.

Price: E Standard only; Complete, F See below for details of modules and individual pricing

NR/L1/XNG/100	Module	Compliance	Issue	Issue Date	Price
01	Workbank Planning	01/04/19	1	Sep 2017	D
02	Level Crossing Technology Strategy	01/04/19	1	Sep 2016	С
06	Level Crossing Asset Data and Information	01/04/19	1	Jun 2018	С

	Level 2			
NR/L2/XNG/200	Supplementary Audible Warning Device (SAWD) for Footpath and Bridleway Level Crossing Systems Protected by a Whistle Board Issue 1; Dec 16	Compliance 04/03/17	Replaces New at Issue 102	
	roduct specification is to define the requirements of a supplementary ing systems protected by a whistle board.	Audible Warning D	evice (SAWD) for footpath and	
NR/L2/XNG/300	Supplementary Audible Warning Device (SAWD) Route Business Process Issue 1; Jun 17	Compliance 02/09/17	Replaces New at Issue 104	
The purpose of this standard is to support the wider roll out and installation of Supplementary Audible Warning Devices (SAWDs) by setting out the maintenance arrangements that have been agreed for this product. This supports management of the risk associated with footpath and bridleway level crossings that are protected by whistle boards. <i>Price: C</i>				
NR/L2/XNG/310	Product Specification for an Obstacle Detection System at Level Crossings Issue 1; Sep 18	Compliance 01/12/18	Replaces New at Issue 109	
(MCB-OD) level cross	ines the requirements of an Obstacle Detection System for use at Ma sings and any similar crossing type that might be introduced later. It a used at level crossings, in particular MCB-OD with minimum changes a d.	llows the procurem	ent of an Obstacle Detection	
	Special Inspection Notices			
NR/SIN/158	Level Crossing Pedestal Trunion Bolts Issue 1; Nov 16	Compliance 09/12/17	Replaces New at Issue 102	
The purpose of this S Price: C	Special Inspection Notice (SIN) is to inspect and replace all pedestal tr	runnion bolts fitted t	to BR985 hydraulic barrier packs.	
NR/SIN/160	Covtec Supplementary Audible Warning Device (SAWD) Issue 1; Dec 16	Compliance 30/04/17	Replaces New at Issue 103	
	on Notice (SIN) is issued to obtain confirmation that all Supplementary it selection criteria set out in NR/L2/SIG/30038 and have faulting and			

Price: C

NR/SIN/165	Special Inspection of AOCL/AOCL+B and ABCL Level	Compliance	Replaces
	Crossings Including Power Supplies Issue 1; Sep 17	16/03/18	New at Issue 105

The purpose of this Special Inspection Notice (SIN) is to:

a) Review the power supply arrangements in place at all types of automatic locally monitored level crossings.

b) Evaluate the practicality of remote condition monitoring of the power supply system, and key sub-systems whose failure can have the same effect as loss of power supply, at all locally monitored level crossings, so that prompt action can be taken to manage the failure.

4.15 LEVEL CROSSINGS

NR/SIN/166	Inspection of Howells Re-Engineered Level Crossing Power Packs Issue 1; May 17	Compliance 22/10/17	Replaces New at Iss		
 Inspect a 	this Special Inspection Notice (SIN) is to: Ill top trunnion coupling arrangements on Howells Re-Engineered BR985 lev ction to eliminate the risk of binding on the external damping assembly.	vel crossing power	packs; and		
Price: C	Additional Excel Content Available: Phone				
NR/SIN/173	Management of Risk at User Worked Level Crossings Equipped with Power Gate Openers (POGOs) or with Barriers and Miniature Stop Lights (MSLs) Issue 1; Apr 18	Compliance 31/7/18	Replaces New at Iss		
 there are product have POGOs until known 	spection Notice (SIN) has been issued to confirm: no further installations of POGO or commissioning into service of any previ- ve been addressed; are only operational at sites where users fully understand how to operate cro issues with signage and site layout are rectified; age and instructions at crossings where POGO remains operational are clear	ossing equipment a	and can safe	ly traverse the	
Price: C Stan Complete, D	dard (includes Spreadsheet Appendix B); See below for details of modules and individual pricing	Ū			
IR/SIN/173/	Title		Issue	Issue Date	Price
	Title Urgent Safety Advice 03/2017 Signs at Level Crossings		Issue 1	Issue Date Apr 2018	A Price
Appendix C Appendix D	Urgent Safety Advice 03/2017 Signs at Level Crossings Network Rail's Response to the RAIB's POGO USA		1	Apr 2018 Apr 2018	A C
Appendix C Appendix D Appendix E	Urgent Safety Advice 03/2017 Signs at Level Crossings Network Rail's Response to the RAIB's POGO USA Certificate of Acceptance Suspension PA05/05508		1 1 1 1	Apr 2018 Apr 2018 Apr 2018 Apr 2018	A C B
Appendix C Appendix D Appendix E	Urgent Safety Advice 03/2017 Signs at Level Crossings Network Rail's Response to the RAIB's POGO USA		1	Apr 2018 Apr 2018	A C
Appendix C Appendix D Appendix E Appendix F	Urgent Safety Advice 03/2017 Signs at Level Crossings Network Rail's Response to the RAIB's POGO USA Certificate of Acceptance Suspension PA05/05508	Compliance 31/12/18	1 1 1 1	Apr 2018 Apr 2018 Apr 2018 Apr 2018 Apr 2018	A C B
 assess the closure time 	Urgent Safety Advice 03/2017 Signs at Level Crossings Network Rail's Response to the RAIB's POGO USA Certificate of Acceptance Suspension PA05/05508 POGO Update February 2018 FAQ Manage Risk of Extended Closure Times at Automatic Level	31/12/18	1 1 1 1 1 Replaces New at Iss	Apr 2018 Apr 2018 Apr 2018 Apr 2018 Apr 2018 sue 108	A C B A
Appendix C Appendix D Appendix E Appendix F NR/SIN/180 This Special In: • assess th closure tim • develop	Urgent Safety Advice 03/2017 Signs at Level Crossings Urgent Safety Advice 03/2017 Signs at Level Crossings Network Rail's Response to the RAIB's POGO USA Certificate of Acceptance Suspension PA05/05508 POGO Update February 2018 FAQ Manage Risk of Extended Closure Times at Automatic Level Crossings Issue 1; Mar 18 spection Notice (SIN) mandates the process to: ne risk of automatic level crossings which present with excessive warning times for the user; and	31/12/18	1 1 1 1 1 Replaces New at Iss	Apr 2018 Apr 2018 Apr 2018 Apr 2018 Apr 2018 sue 108	A C B A
Appendix C Appendix D Appendix E Appendix F NR/SIN/180 This Special In: • assess the closure tim • develop Price: C	Urgent Safety Advice 03/2017 Signs at Level Crossings Urgent Safety Advice 03/2017 Signs at Level Crossings Network Rail's Response to the RAIB's POGO USA Certificate of Acceptance Suspension PA05/05508 POGO Update February 2018 FAQ Manage Risk of Extended Closure Times at Automatic Level Crossings Issue 1; Mar 18 spection Notice (SIN) mandates the process to: ne risk of automatic level crossings which present with excessive warning times for the user; and	31/12/18	1 1 1 1 1 Replaces New at Iss	Apr 2018 Apr 2018 Apr 2018 Apr 2018 Apr 2018 sue 108 ed level crossir	A C B A
Appendix C Appendix D Appendix E Appendix F NR/SIN/180 This Special In: • assess the closure tim • develop Price: C NR/SIN/180 The purpose of	Urgent Safety Advice 03/2017 Signs at Level Crossings Network Rail's Response to the RAIB's POGO USA Certificate of Acceptance Suspension PA05/05508 POGO Update February 2018 FAQ Manage Risk of Extended Closure Times at Automatic Level Crossings Issue 1; Mar 18 spection Notice (SIN) mandates the process to: he risk of automatic level crossings which present with excessive warning times for the user; and a plan of action to manage these risks.	31/12/18 ne, thus manifestin Compliance 31/03/19	1 1 1 1 1 Replaces New at Iss g as extended Replaces New at Iss New at Iss New at Iss	Apr 2018 Apr 2018 Apr 2018 Apr 2018 sue 108 ed level crossir	A C B A

4.16 NATIONAL DELIVERY SERVICE / NATIONAL SUPPLY CHAIN 4.16.1 NATIONAL DELIVERY SERVICE

4.16.1 NATIONAL DELIVERY SERVICE

	Level 2				
NR/L2/NDS/203	Loading and Securing of Infrastructure Traffic Issue 3; Mar 12	Compliance 03/03/12	Replaces NR/L2/NDS/203 Iss 2; Jun 07		
Network Rail produce loading patterns for infrastructure traffic loaded by Network Rail contractors, suppliers and their sub-contractors and carriers by any freight operating company with a relevant Railway Safety Certificate, contracted to Network Rail for that purpose. These are published in the Loading Manual for Infrastructure Traffic Employees. Loading patterns for the safe loading and securing of infrastructure traffic are one aspect of the overall requirements for safe train operation. <i>Price: B</i>					
NR/L2/NDS/205	Rail Delivery and Recovery Systems Overview Issue 2; Dec 10	Compliance 04/12/10	Replaces NR/L2/NDS/205 lss 2; Sep 10		
and collection requirem This Company Standar	mpany Standard is to detail to Network Rail staff and applicable sup tents associated with Network Rail rail delivery systems planning tim d will also standardise the methodology associated with planning de e planning time scales and responsibilities in the process for the plan ns.	lescales. elivery and collectior	of rail by Network Rail rail delivery		
Price: D (Contains NR/	BS/LI/210 (Expired) Additional Excel Content Available	: Phone			
	Level 3				
	20101.0				
NR/L3/NDS/006	NDS Process for the Management of Fatigue and Working Hours for Employees Undertaking Safety Critical Work Issue 1; Sep 11	Compliance 03/12/11	Replaces NR/L2/ERG/006 lss 1; Jun 10		
This standard defines to employed under contra	NDS Process for the Management of Fatigue and Working Hours for Employees Undertaking Safety Critical Work	03/12/11 al Delivery Service (NR/L2/ERG/006 Iss 1; Jun 10 NDS) employees, and those		
This standard defines the employed under contra with working patterns, so <i>Price: D</i>	NDS Process for the Management of Fatigue and Working Hours for Employees Undertaking Safety Critical Work Issue 1; Sep 11 he requirements for managing fatigue and working hours for Nationa ct by NDS, who undertake safety critical work. Its purpose is to redu shift work and excessive working hours.	03/12/11 al Delivery Service (ice the risks to healt	NR/L2/ERG/006 Iss 1; Jun 10 NDS) employees, and those h and safety that are associated		
This standard defines to employed under contra with working patterns, s	NDS Process for the Management of Fatigue and Working Hours for Employees Undertaking Safety Critical Work Issue 1; Sep 11 he requirements for managing fatigue and working hours for Nationa ct by NDS, who undertake safety critical work. Its purpose is to redu	03/12/11 al Delivery Service (NR/L2/ERG/006 Iss 1; Jun 10 NDS) employees, and those		
This standard defines the employed under contra with working patterns, so <i>Price: D</i> NR/L3/NDS/305 The purpose of this Con and collection requirem This Company Standar	NDS Process for the Management of Fatigue and Working Hours for Employees Undertaking Safety Critical Work Issue 1; Sep 11 he requirements for managing fatigue and working hours for Nationa ct by NDS, who undertake safety critical work. Its purpose is to redu shift work and excessive working hours. Rail Delivery and Recovery Issue 2; Dec 10 mpany Standard is to detail to Network Rail staff and applicable sup tents associated with Network Rail rail delivery systems planning tim d will also standardise the methodology associated with planning the mandate planning time scales and responsibilities in the process for	03/12/11 al Delivery Service (ice the risks to healt Compliance 04/12/10 port service contract tescales. e delivery and colled	NR/L2/ERG/006 Iss 1; Jun 10 NDS) employees, and those h and safety that are associated Replaces NR/L3/NDS/305 Iss 1; Sep 10 tors the responsibilities of delivery ction of rail by Network Rail rail		
This standard defines the employed under contra with working patterns, se <i>Price: D</i> NR/L3/NDS/305 The purpose of this Con and collection requirem This Company Standar delivery systems. It will	NDS Process for the Management of Fatigue and Working Hours for Employees Undertaking Safety Critical Work Issue 1; Sep 11 he requirements for managing fatigue and working hours for Nationa ct by NDS, who undertake safety critical work. Its purpose is to redu- shift work and excessive working hours. Rail Delivery and Recovery Issue 2; Dec 10 mpany Standard is to detail to Network Rail staff and applicable sup ients associated with Network Rail rail delivery systems planning tim d will also standardise the methodology associated with planning th- mandate planning time scales and responsibilities in the process for ry systems.	03/12/11 al Delivery Service (ice the risks to healt Compliance 04/12/10 port service contract tescales. e delivery and colled	NR/L2/ERG/006 Iss 1; Jun 10 NDS) employees, and those h and safety that are associated Replaces NR/L3/NDS/305 Iss 1; Sep 10 tors the responsibilities of delivery ction of rail by Network Rail rail		
This standard defines the employed under contrading with working patterns, so <i>Price: D</i> NR/L3/NDS/305 The purpose of this Contradic collection requirem This Company Standard delivery systems. It will Network Rail rail delivery	NDS Process for the Management of Fatigue and Working Hours for Employees Undertaking Safety Critical Work Issue 1; Sep 11 he requirements for managing fatigue and working hours for Nationa ct by NDS, who undertake safety critical work. Its purpose is to redu- shift work and excessive working hours. Rail Delivery and Recovery Issue 2; Dec 10 mpany Standard is to detail to Network Rail staff and applicable sup ients associated with Network Rail rail delivery systems planning tim d will also standardise the methodology associated with planning th- mandate planning time scales and responsibilities in the process for ry systems.	03/12/11 al Delivery Service (ice the risks to healt Compliance 04/12/10 port service contract tescales. e delivery and colled	NR/L2/ERG/006 Iss 1; Jun 10 NDS) employees, and those h and safety that are associated Replaces NR/L3/NDS/305 Iss 1; Sep 10 tors the responsibilities of delivery ction of rail by Network Rail rail		

National Delivery Service (NDS) department to check that formal controls are being implemented and unsafe acts or conditions are identified. The aim is also to check the management system is effective and to identify changes to be made that will improve and develop the business *Price: D*

NR/L3/NDS/307	NDS Waste Management Issue 1; Mar 12	Compliance	Replaces
		02/06/12	New at Issue 83

This Standard describes the process for using National Delivery Service as a broker for the management of waste in order to comply with Duty of Care and other waste management requirements including the Network Rail commitment to the WRAP Construction Halving Waste to Landfill programme.

4.16 NATIONAL DELIVERY SERVICE / NATIONAL SUPPLY CHAIN 4.16.2 SUPPLY CHAIN OPERATIONS

4.16.2 SUPPLY CHAIN OPERATIONS

	ECTCIE		
NR/L2/SCO/306	Disposal of Redundant Assets Issue 3; Jun 18	Compliance 01/09/18	Replaces NR/L2/CPR/306 lss 2; Jun 17
This desumant proce	as asta aut the rules governing the Dispacel of Dedundant Asa	ata Itanahlaa Natwark F	ail to do this officiantly and

Loval 2

This document process sets out the rules governing the Disposal of Redundant Assets. It enables Network Rail to do this efficiently and effectively to meet its safety, regulatory, financial and HM Treasury obligations.

Price: D

NR/L3/SCO/308	The Loading Manual for Infrastructure Traffic Issue 2; Dec 17	Compliance 02/12/17	Replaces NR/L3/NDS/308 Iss 1; Mar 12

Level 3

This standard provides the index and version control of the modules contained within The Loading Manual for Infrastructure Traffic. It also provides modules that contain all loading patterns applicable to infrastructure traffic.

Price: C Standard only; Complete, Phone See below for details of modules and individual pricing

NR/L3/NDS/308/	Title		Issue	Issue Date	Price
Section A					
LMA1	Basic Principles of Loading		1	Mar 2012	А
LMA2	Load Restraint Equipment		1	Mar 2012	A
LMA3	Dunnage		1	Mar 2012	A
LMA4	Preparation for the re-use of wagons aff	ter discharge / unloading	1	Mar 2012	A
LMA5	Bolsters and Floors		1	Mar 2012	Α
LMA6	Overhanging Loads		1	Mar 2012	Α
LMA7	Distribution of weight		1	Mar 2012	A
LMA8	The Loading Gauge		1	Mar 2012	A
LMA9	Load Criteria Levels		1	Mar 2012	Α
NR/L3/SCO/308/ A10	Certificate of Readiness		1	Dec 2017	A
NR/L3/NDS/308/	Wagon Type	Commodity	Issue	Issue Date	Price
Section B					
B1	Bulk / Materials				
B1.1	Bulk Loading	Bulk Materials	1	Mar 2012	В
B1.2	Wagons with side doors	Materials	1	Mar 2012	A
B1.3	Solid Sided	Loose Materials	1	Mar 2012	A
B1.4	OBA Bass	Lighting Towers	1	Mar 2012	Α
B2	Sleepers				
B2.1	YWA Salmon/FDA twin (flatbeds)	Sleepers	1	Mar 2012	A
B2.2	YQA Parr	Sleepers	1	Mar 2012	A
B2.3	Flat wagons	Returning dunnage	1	Mar 2012	A
B2.4	Bolstered wagon	Lifting Beam	1	Mar 2012	A
B2.5	KRA / FEA (Balfour Beatty Rail)	Sleepers	1	Mar 2012	В
B2.6	IFA / YXA	Sleepers	1	Mar 2012	A
B2.7	Slinger Trains 1 to 3	Sleepers	1	Mar 2012	A
B2.8	Slinger Train 4	Sleepers and Long Rails	1	Mar 2012	A
B2.9	Slinger Train 5	Sleepers	1	Mar 2012	A
B3	Track Panels				
B3.1	YWA Salmon / FDA twin (Flatbed)	Track Panels (including Bullhead Panels fitted with Bolt through Sleepers and check rail guard rail panels)	1	Mar 2012	A
B3.2	YWA Salmon	Breather / Adjustment panel	1	Mar 2012	A
B3.4	FDA	Steel Sleeper Track Panel	1	Mar 2012	A
B3.5	YKA Osprey	Track Panels	1	Mar 2012	A
B3.6	IFA (Switch & Crossing Panel Vehicle)	Modular S&C Panels	1	Mar 2012	В
B3.7	YWA Salmon / YKA Osprey	Modular Plainline Panels	1	Mar 2012	A
B4	Rail				
B4.1	YLA Mullet	18.3 m Rails	1	Mar 2012	A
B4.2	YFA Salmon Stumec	18.3 m Rail	1	Mar 2012	A
B4.3	YLA Mullet	18.3 m S&C	1	Mar 2012	A
B4.4	FZA Super Salmon / YLA Mullet	up to 35 m S&C	1	Mar 2012	A
B4.5	YLA Mullet	36 m Rails	1	Mar 2012	A
B4.6	RRT (Rail Recovery Train)	91 m Rails	1	Mar 2012	A
		91 m – 216 m Rails	1	Mar 2012	В

4.16 NATIONAL DELIVERY SERVICE / NATIONAL SUPPLY CHAIN 4.16.2 NATIONAL SUPPLY CHAIN

NR/L3/NDS/308/	Wagon Type	Commodity			Issue	Issue Date	Price
B4.8	YEA Perch LWRT	Rail up to 216 m			1	Mar 2012	В
B4.8.1	YEA Perch LWRT (Short set)	91 m – 93 m Rails			1	Mar 2012	В
B4.9	RDT (Rail Delivery Train)	180 m - 216 m Rails			1	Mar 2012	В
B4.10	YEA Putler	108 m Rails			1	Mar 2012	В
B4.11	YEA Stock Rail Carriers	108 m Rails			1	Mar 2012	A
B5	Plant & Machinery	i					
B5.1	KWA Fastrol	Bulldozers & Excavators			1	Mar 2012	A
B6	Special Vehicles						
B6.1	FKA (with Cable Module)	Cable Drums			1	Mar 2012	A
B6.2	YVA	Cable Drums			1	Mar 2012	A
B6.3	YWA Salmon	KIROW Sleeper Beam			1	Mar 2012	A
B6.4	YWA Salmon	KIROW Crane S&C			1	Mar 2012	A
B6.5	SPA Pike	Concrete Platform Sections			1	Mar 2012	А
NR/L3/NDS/308/	Title		Issue	Date	P	rice	
Section C							
C1	Wagon Details		1	Mar 2012	D		

NR/L3/SCO/311	Supply Chain Operations, T&RS and OTM Engineering and	Compliance	Replaces
	Management Manual Issue 3; Jun 18	02/06/2018	NR/L3/NSC/311 Iss 2; Apr 14

This manual provides requirements and procedures to enable Supply Chain Operations (SCO) to comply with ROGS, with the requirements of NR/L1/RMVP/0001 and NR/L2/RMVP/0090 (where specified) and enables the implementation of an ISO 55001 compliant Asset Management System (AMS) within SCO.

Price: D Standard only; Complete, Phone

See below for details of modules and individual pricing

NR/L3/SCO/311/	Title	Issue	Issue Date	Price
	Management Function			
01	Entity in Charge of Maintenance	1	June 2018	В
02	Risk, Competence and Asset Management System	1	June 2018	В
03	Technical Asset Management Meeting	1	June 2018	В
04	Engineering Change	1	June 2018	D
05	Contractual Arrangements	1	June 2018	В
06	Safety Performance Monitoring	1	June 2018	В
	Maintenance Development			
07	Maintenance Document Control, Review and Revision	1	June 2018	В
	Maintenance Management			
08	Removal and Release of Trains to Traffic	1	June 2018	В
09	Deferral of Maintenance or Repair	1	June 2018	С
10	Post-Accident and Incident	1	June 2018	В
11	Level 1 Inspection	1	June 2018	В
12	Maintenance Programme	1	June 2018	В
	Maintenance Delivery			
13	Planning and Supervision of Maintenance	1	June 2018	С
14	Maintenance Recording	1	June 2018	В
15	Tools and Equipment	1	June 2018	В
16	Handling and Storage of Safety Related Components	1	June 2018	С
17	Asset Configuration Management	1	June 2018	В
18	Reporting of Corrective Maintenance and Repairs	1	June 2018	В
	Operations			
19	Operational Requirements for SCO Fleet	1	June 2018	В

NR/L3/SCO/313

13 On-Track Machines (OTMs) Driver and Operations Standards Manual Issue 4; Dec 18

Compliance Replaces 01/09/18 NR/L3/SC

NR/L3/SCO/313 Iss 3; Jun 18

This standard provides a central reference point of:

• Safety Management System (Transport Undertaking) and the supporting safety procedures to support the Mainline Certificate; and

• information, operational and procedural requirements for the operation of OTMs.

Price: C Standard only; Complete, Phone

one See below for details of modules and individual pricing

NR/L3/SCO/313/	Title	Issue	Issue Date	Price
SP-1.01	Professional OTM Driver Policy	1	Dec 15	В
SP-1.02	Recruitment and Selection of OTM Driver Operators	2	Jun 18	В
SP-1.03	Medical Standards for OTM Driver Operators	2	Jun 18	С

4.16 NATIONAL DELIVERY SERVICE / NATIONAL SUPPLY CHAIN 4.16.2 NATIONAL SUPPLY CHAIN

NR/L3/SCO/313/	Title	Issue	Issue Date	Price
SP-1.03/AA	Employee List of Visual Correction Measures	2	Jun 18	А
SP-1.04	Training Needs Analysis for OTM Driver Operators	1	Dec 15	В
SP-1.04/AA	Training Needs Analysis Flowchart	1	Dec 15	А
SP-1.04/AB	Standards (Example)	1	Dec 15	А
SP-1.04/AC	Training Method Guidance	1	Dec 15	А
SP-1.06	Initial OTM Driver Training	1	Dec 15	D
SP-1.07	Transfer of OTM Drivers	1	Dec 15	В
SP-1.08	OTM Driver Competence Standards	2	Mar 18	D
SP-1.09	OTM Driver Development Plan	2	Jun 18	В
SP-1.10	OTM Driver Route Knowledge	2	Dec 18	С
SP-1.10/FA	Route Risk Assessment	2	Dec 18	В
SP-1.10/FB	Form B Route Refresher Request Form	2	Dec 18	А
SP-1.10/FC	Form C Record of Signed Route Knowledge	2	Dec 18	А
SP-1.10/FD	External Route Conductor - Fitness & Competence Check Form	2	Dec 18	А
SP-1.11	OTM Type Knowledge (Traction)	1	Dec 15	В
SP-1.12	OTM Driver Licence Certificate	1	Dec 15	В
SP-2.01	Cab Access	1	Dec 15	В
SP-2.01/AA	Cab Access: Examples of Cab Passes	1	Dec 15	А
SP-2.01/AC	Cab Access: Information to Driving Compartment Visitors	1	Dec 15	А
SP-2.01/AD	Cab Access: Information Brief for Other FOC/OTM Drivers	1	Dec 15	А
SP-2.02	Urgent Safety Related Operating Advice	1	Dec 15	А
SP-2.03	Adhesion Preparation	1	Dec 15	В
SP-2.04	OTM Driver Personal Electronic Devices Protocol	2	Dec 18	А
SP-2.04/AA	OTM Driver Mobile Communications and Personal Electronic Devices Brief	2	Dec 18	А
SP-2.04/AB	OTM Driver Mobile Communications and Personal Electronic Devices Brief Acknowledgement form	2	Dec 18	А
SP-2.04/AC	Non-OTM Crew / Safety Critical Staff or Manager, Mobile Communications and Personal Electronic Devices Brief	2	Dec 18	A
SP-2.05	Defective OTM Equipment	2	Mar 18	В
SP-2.05/AA	Defective OTM Equipment – List of OTM Equipment and Action To Be Taken	2	Mar 18	D
SP-2.06	Safety of The Line Investigations	1	Dec 15	В
SP-3.01	OTM Speed Management	1	Dec 15	С
SP-3.01/AC	OTM Speed Management – Approved Radar Speed Checking Equipment	1	Dec 15	А
SP-3.02	On Train Data Recorder (OTDR) Operating Requirements	1	Dec 15	В
SP-3.03	Managing Fatigue In Safety Critical Workers	1	Dec 15	В
SP-3.04	Managing OTM Incidents	1	Dec 15	А
SP-3.04/AA	Managing OTM Incidents: NR Guidance Table	1	Dec 15	А
SP-3.05	Chain of Care	2	Jun 18	D
SP-3.06	Management of Signing On Points	2	Mar 18	D
SP-4.05	Operation of Vehicles Fitted With Wheelskates	1	Dec 15	А
SP-4.11	Protection Arrangements for Working on OTMs	1	Dec 15	А

NR/L3/SCO/314	Engineering Assurance for T&RS, OTM and OTP Projects	Compliance	Replaces
	Issue 1; Dec 18	02/03/19	New at Issue 110

This standard defines the minimum project engineering assurance arrangements for all Supply Chain Operations (SCO) capital programmes for the enhancement and renewal of Traction & Rolling Stock (T&RS), On-Track Machines (OTMs) and On Track Plant (OTP). This standard defines the best practices and processes that should be used so that project engineering assurance is correctly managed.

Price: D

NR/L3/SCO/320	Supplier Quality Assurance (SQA) Issue 1; Sep 18	Compliand
		01/12/18

Replaces New at Issue 109

This document describes the framework for completion of Supplier Quality Assurance (SQA) activities to reduce the risk and likelihood of product failure potentially attributed to safety incidents or train delay posed by the introduction of poor quality material and product lines, provided from External Suppliers/Manufactures managed by Supply Chain Operations (SCO), Route Service (RS), into the Network Rail managed infrastructure.

4.17.1 OPERATIONS & CUSTOMER SERVICES

	Level 2			
NR/L2/OCS/009	Network Capability Management Procedure Issue 1; Mar 10	Compliance 06/03/10	Replaces New at Issue 75	

This standard sets out requirements for the management of Network Capability, so as to meet the company's regulatory and commercial obligations to its stakeholders. It defines procedures for making changes to the capability of the network and highlights that physical changes to the network shall not be made unless the correct procedure(s), including Network Change, where applicable, have been followed and completed. It also requires that the published capability of the network is amended concurrently with the completion of any physical change.

Price: D

NR/L2/OCS/031	Risk Assessment and Briefing of Timetable Change	Compliance	Replaces
	Issue 9; Sep 14	06/09/14	NR/L2/OCS/031 Iss 8; Mar 11

This standard describes the risk review and briefing of timetable change process

Price: D

NR/L2/OCS/042	Railway Operational Code Implementation, Variation and	Compliance	Replaces
	Review Process Issue 3; Mar 11	05/03/11	NR/L2/OCS/042 lss 2; Dec 08

This specification describes the sections of the Railway Operational Code, how reviews will be conducted and the arrangements and processes for dealing with variations.

Price: C

NR/L2/OCS/060	Customer requirements for the Provision of Train Running	Compliance	Replaces
	Information on Stations Issue 1; Dec 08	01/12/08	New at Issue 70

This standard provides customers at the railway station with a consistency as to the provision of information screens. The standard describes the type of screen (in terms of the content shown) and the location of each type of screen. This is provided for each type of station based on the station size standard A - F classification and applies to new and enhancement systems, as well as renewals where sufficient funding is available.

Price: D

NR/L2/OCS/070	Major Infrastructure Changes – the Provision of Staff Briefing Material to Train Operators Issue 4; Mar 11		Replaces NR/SP/OPS/070 Iss 3; Jun 06
To define the process by which Natwork Bail ansures that suitable and sufficient briefing materials are supplied to Train Operators to ansure a			

To define the process by which Network Rail ensures that suitable and sufficient briefing materials are supplied to Train Operators to ensure a safe transition following significant infrastructure changes. Infrastructure Projects shall have adequate procedures in place to ensure compliance with the requirements of this procedure. This will normally be covered by the 'Guide to Railway Investment Projects'.

Price: B

NR/L2/OCS/095 High Risk Sites for Wrong Side Track Circuit Failures in Leaf Fail Areas and for Low Rail Adhesion Issue 5; Sep 15 Compliand 05/12/15	ce Replaces NR/L2/OCS/095 lss 4; Jun 15
---	--

To establish a process to identify, risk rank and create a removal plan for any location which may be classified as a high risk site in respect of likely occurrences of wrong side track circuit failures (WSTCFs) under leaf fall contamination conditions.

Price: C Additional Excel Content Available: Phone

NR/L2/OCS/098	Management of Short-term Network Change Issue 2; Jun 09	Compliance	Replaces
		06/06/09	NR/L2/OCS/098 lss 1; Dec 07

This document advises local managers of a change in procedure covering network capability whereby a reduced level of maintenance can be applied to sections of route commensurate with a reduced capability or temporary cessation of traffic. This arrangement shall be formalised through a revised Maintenance Regime Agreement and shall be conditional upon the satisfactory conclusion of Network Change consultation, including the arrangements for re-instatement.

Price: D

4.17.2 OPERATIONS PRINCIPLES & STANDARDS

	Company Standards	
RT/LS/P/200	Network Rail Security Manual Issue 2; Apr 05	Replaces RT/LS/P/020 Iss E1; Aug 04
The purpopse of this standard is to mandate the use of the Network Rail security manual and to describe the processes that shall be used to control the issue, use and amendment of the content. Price: C		
RT/I S/P/250	Emergency Response Manual Issue 2: Apr 05	Replaces

R1/LS/P/250 Emergency Response Manual Issue 2; Apr 05 Replaces RT/LS/P/250 Iss 1; Aug 04

This purpose of this standard is to mandate the use of the Network Rail Emergency Response Manual and to describe the processes that shall be used to control the issue, use and amendment of the content.

Price: C

	Level 1		
NR/L1/OPS/010	Signals Passed at Danger and Signal Reversions Issue 12; Mar 10	Compliance 06/03/10	Replaces Iss 11; Aug 08
The second of O'	ala Bassad At Davida and O'mail Bassadiana dia in ang davida	and the state of the second second second	Paralela da la fuera fuera fuera Maria a servi

The purpose of Signals Passed At Danger and Signal Reversions, is in accordance with the requirements applicable to an Infrastructure Manager in Railway Group Standard GO/RT3252, to provide a consistent and structured process for the immediate actions required in dealing with a Category A, B, C or D SPAD, gathering evidence following a SPAD incident and subsequent management of SPAD issues within Network Rail and in conjunction with Railway Undertakings. Signal reversions not resulting in Category B SPADs are also covered. Signals Passed At Danger and Signal Reversions shall be supplemented by detailed functional procedures.

Price: C

NR/L1/OPS/290	Network Rail Business Continuity Management	Compliance	Replaces
	Issue 1; Jun 17	02/09/17	New at Issue 104

This document outlines the mandated requirements for the management of Business Continuity within Network Rail. It provides an overview of the Business Continuity Management (BCM) processes and procedures in place and what is required to satisfy corporate governance requirements. This policy is in place as part of the Business Continuity Management Framework (BCMF).

Price: C

NR/L2/OPS/015	Working of Passenger Trains Over Non-Passenger Lines Issue 1; Dec 08	Compliance 01/12/08	Replaces GO/RT3201	

Level 2

The purpose of this Company Standard is to detail the arrangements to be put in place by Network Rail Routes for safe working of passenger trains over non-passenger lines.

Price: B

NR/L2/OPS/021	Weather – Managing the Operational Risks Issue 7; Sep 17	Compliance 02/12/17	Replaces NR/L2/OCS/021 Iss 6; Mar 16

The Railway Operational Code outlines the industry requirements to:

sustain the operation of train services on the network in accordance with the working timetable;

· restore operations following a disruption in accordance with the working timetable, taking into account

1. the interests of safety and security

2. the needs of passengers and freight customers

3. the efficient and economical operation of the network and of trains operating on it.

Price: D

NR/L2/OPS/033	Radio Communications for the Control Of Trains (Including	Compliance	Replaces
	On Track Machines and On- Track Plant) in Possessions	06/06/09	NR/L2/OPS/033 lss 1: Dec 08
	Issue 2; Mar 09		,

This protocol describes the arrangement that shall be in place for radio communication between drivers, On Track Plant (OTP) operators and those in control of train movement within an Engineering Supervisor's worksite when specified as an output of the work planning process that radios are to be used.

Price: B

4.17 OPERATIONS & CUSTOMER SERVICES / PRINCIPALS & STANDARDS

OPS Level 2

NR/L2/OPS/034	Management of Rule Book Change Issue 2; Jun 17	Compliance 02/09/17	Replaces NR/L2/OPS/034 lss 1; Dec 09
	s provides a framework for Network Rail to review proposed changes 3 Traffic Operations Management Standards Committee.	s and additions to th	e GE/RT8000 Rule Book prior to
NR/L2/OPS/035	Dissemination of Urgent Operating Advice Issue 4; Aug 08	Compliance 26/08/08	Replaces NR/L2/OPS/035 lss 3; Apr 07
This documents how I <i>Price: C</i>	Network Rail shall initiate or receive urgent operating advices and ho	w these shall be dis	stributed.
NR/L2/OPS/037	Management of Spoken Safety Communication Issue 2; Dec 07	Compliance 01/12/07	Replaces RT/LS/P/037 lss 1; Oct 01
This document details Price: B	Network Rail's arrangements for the management of spoken safety	communications.	
NR/L2/OPS/060	The Management of Heat Related Emergency Restrictions of Speed Resulting from High Air Temperatures Issue 3; Mar 10	Compliance 06/03/10	Replaces NR/L2/OPS/060 Iss 2; Aug 08
forecast of Hot Weath	ocument is to set the procedure for the management of heat related l er. The purpose of the standard is to maintain operational safety yet he procedure supports NR/CS/OPS/021.		
NR/L2/OPS/100	Provision, Risk Assessment and Review of Level Crossings Issue 2; Jun 08	Compliance 26/08/08	Replaces NR/SP/OPS/100 lss 1; Dec 06
	ut the requirements that must be complied with for Network Rail to have a second to have a		
NR/L2/OPS/101	Temporary Vehicular Level Crossings and Temporary Increased use of Existing Level Crossings Issue 3; Mar 10	Compliance 06/03/10	Replaces NR/L2/OPS/101 Iss 2; Jun 08
	andard is to set out the protection requirements and safety precautic mporary special use of existing private vehicular crossings. It sets or arrangements.		
NR/L2/OPS/104	Planning and Control of Steam Locomotive Operation Issue 1; Oct 07	Compliance 06/10/07	Replaces RT/D/S/009 Iss 3 RT/D/C/087 Iss 1
This standard has bee Infrastructure. <i>Price: C</i>	en created to enable Network Rail functions to correctly plan for stea	m locomotive/train o	operation on Network Rail Manage
NR/L2/OPS/110	Requirements for the Weekly Operating Notice, Periodical Operating Notice and Local Operating Instructions (incl. Sectional Appendix) Issue 3; Dec 16	Compliance 04/03/17	Replaces NR/L2/OPS/110 Iss 2; Jun 08
	ates requirements for the production of information related to engined local Operating Instructions.	ering work, alteratio	ns to track and signalling
NR/L2/OPS/202	Principles, Timescales and Functional Responsibilities for Engineering Work, Access and Heavy Resource Planning Issue 7; Jun 17	Compliance 02/09/17	Replaces NR/L2/NDS/202 Iss 6; Mar 12
undertake inspection,	s defines the business planning process that enables engineering ac maintenance, renewal and enhancement of the network in complian and business risks associated with arrangements for engineering acc	ce with the Network	

NR/L2/OPS/250	Network Rail National Emergency Plan
	(formerly NR/L2/OCS/250) Issue 6: Mar 16

Issue 1; Dec 17

Compliance 04/06/16

03/03/18

Replaces NR/L2/OCS/250 Iss 5; Sep 11

New at issue 106

This document describes the arrangements in place to provide an effective response to accidents, incidents and other emergencies on or affecting Network Rail controlled infrastructure across Great Britain. It describes the responsibilities of Network Rail, and it also outlines the responsibilities of passenger / freight operating companies and other interfacing organisations in relation to this plan. It is intended to implement the requirements of the Railway Group and Network Rail Company Standards and other applicable codes and legislation.

Price: E (Contains NR/BS/LI/405)

NR/L2/OPS/251	Air Operations Manual Issue 1; Dec 16	Compliance 03/12/16	Replaces New at issue 102

This document describes the arrangements in place to provide an effective response to accidents, incidents and other emergencies on or affecting Network Rail controlled infrastructure across Great Britain. It describes the responsibilities of Network Rail, and it also outlines the responsibilities of passenger / freight operating companies and other interfacing organisations in relation to this plan. It is intended to implement the requirements of the Railway Group and Network Rail Company Standards and other applicable codes and legislation.

Price: C Standard only; Complete, D (Contains NR/BS/LI/409) See below for details of modules and individual pricing

NR/L2/OPS/251/	Section 1 - Rules & Procedures		Issue	Issue Date	Price
1.1	Unmanned Aircraft System (Drone / UAV) Operations - Managing the Operationa	l Risks	1	Dec 2016	В
NR/L2/OPS/254	Manual for the Principles of Operational Simulation	Compliance	Replac	es	

This business process states the principal requirements for operational simulation to test the operability of systems, deliver training and manage ongoing competence. The document provides a framework that matches levels of simulation to the delivery of operational competence outcomes. The document provides clarity on the level of simulation required to provide competent staff and reduce the risk of operational errors in safety critical roles.

Price: C Standard only; Complete, D See below for details of modules and individual pricing

NR/L2/OPS/254/	Title		Issue	Issue Date	Price
01	Signalling Simulation Operational Specification		1	Dec 2017	С
	Dusiness Continuity Mononement leave 4: Mon 40	Compliance	Daulaa		

NR/L2/OPS/290	Business Continuity Management Issue 1; Mar 18	Compliance 01/09/18	Replaces New at issue 107

This standard is aligned to BS ISO 22301:2012 and BS EN ISO 22313:2014, and sets out a principles-based approach for effective BCM to enable:

• The effective and consistent identification of organisational priorities, asset criticality, and the risks they face;

· Appropriate strategies and plans to be developed to manage disruption and restoration of services within the organisation's risk appetite;

• The effective governance and assurance of BCM, and consideration of BCM in the wider management and strategy decisions of Network Rail.

Price: C

	Level 3		
NR/L3/OPS/002	Driving Cab Passes (formerly NR/L2/OCS/002) Issue 7; Sep 18	Compliance 01/12/18	Replaces NR/L2/OCS/002 Iss 6; Mar 11
infrastructure from th	s Network Rail employees and its contract employees to con e driving cab of a train. ork Rail to meet its cab access control obligations under Dep		Ũ
	or duty holders who are responsible for the safety critical drivi	•	

Price: D Additional Excel Content Available: Phone

NR/L3/OPS/009 Track Circuit Operating Device (T-COD) Identification of Locations for use Issue 3; Aug 08 Compliance 26/08/08 Replaces	NR/L3/OPS/009			
---	---------------	--	--	--

The purpose of Track Circuit Operating Device (T-COD) identification of locations for use is to specify the issues to be considered by Network Rail Routes when determining where T-COD may be applied in order to comply with the Rule Book.

Price: B

· · · · · · · · · · · · · · · · · · ·	· · · · · ·	Replaces NR/L3/OPS/045 lss 4; Jun 18

This standard provides an index of the National Operating Procedures (NOPs) manual which contains a mandatory and unified suite of procedures for all Network Rail with operational responsibilities.

Price: C Standard only; Complete, Phone See below for details of modules and individual pricing

NR/L3/OPS/045	Title	Issue	Issue Date	Price
Section 1	Location Management & Self-Assurance			
1.01	Quarterly Health, Safety & Welfare Inspections of Staffed Operational Locations	1	Sep 2017	С

4.17 OPERATIONS & CUSTOMER SERVICES / PRINCIPALS & STANDARDS

			Price
Self-Assurance	2	Jun 2018	А
People, Training & Competence			
Quality Assurance in Operational Competence	2	Jun 2018	С
Controller Competence Assessment Process	2	Jun 2018	D
Electrical Control Operator Competence and Assessment Framework	3	Jun 2018	D
Train Dispatch Competence – Assessment Process	2	Jun 2018	D
Competence Standard and Assessment Framework for Operating Signalling Equipment	2	Jun 2018	D
Level Crossing Manager Competence Framework	1	Sep 2017	С
Safety Critical Work	1	Sep 2017	A
Operational Development Day and Safety Briefings	1	Sep 2017	A
Control of Excessive Working Hours for Persons Undertaking Safety Critical Work	2	Jun 2018	С
Additional Monitoring of Employees and Support Procedure	1	Sep 2017	В
Mandatory and Additional Visits to Employees at Operating Locations	2	Jun 2018	С
Monitoring the Quality Of Spoken Communications	2	Jun 2018	С
Signalling Location Training Plans	1	Sep 2017	С
Manual Signalling Level Force Management	2	Sep 2018	D‡
Customer Service Assistance Competence Assessment Process	1	Jun 2018	D
System Operations			
Level Crossings – Keeping a Record of Telephone Calls	1	Sep 2017	В
Preparation and Distribution of Local Instructions	2	Jun 2018	В
Preparation and Distribution of Blocked to Electric Trains (BTET) Instructions	1	Sep 2017	С
Signalling and Permanent Way Alterations Preparation of Supplementary Signalling Notices	1	Sep 2017	В
Radio Communication Failures	1	Sep 2017	С
Dynamic Risk Assessment Process	1	Sep 2017	В
Signalling System Failures, Lineside Safety Equipment Failures, Track Defects and Receiving and Responding to RT3185 Forms	2	Jun 2018	С
Risk Assessing Level Crossings	1	Sep 2017	С
	1		В
	1		A
	2	Jun 2018	В
	1	Sep 2017	A
	1		В
	1		A
	1		А
	1	-	A
	1	-	D‡
	1		C
	2		В
			В
			С
			A
	1	-	В
	1	-	А
	2	-	С
	1		В
			A
			В
Ground Frame Local Instructions	1		A
Detailed Assessment for Determining Suitability of Single Lines for Modified Working and Authorising the Use	2	Jun 2018	C‡
	1	Sep 2017	B‡
	1		A
	1	-	A
			C
	1	-	В
	1	-	C
	2	Jun 2018	С
			D
			A
		-	D
	1	Sep 2017 Sep 2017	A
	Quality Assurance in Operational Competence Controller Competence Assessment Process Electrical Control Operator Competence and Assessment Framework Train Dispatch Competence – Assessment Process Competence Standard and Assessment Framework for Operating Signalling Equipment Level Crossing Manager Competence Framework Safety Critical Work Querational Development Day and Safety Briefings Control of Excessive Working Hours for Persons Undertaking Safety Critical Work Additional Monitoring of Employees and Support Procedure Mandatory and Additional Visits to Employees at Operating Locations Monitoring the Quality Of Spoken Communications Signalling Location Training Plans Manual Signalling Location Training Plans Manual Signaling Level Force Management Customer Service Assistance Competence Assessment Process System Operations Level Crossings – Keeping a Record of Telephone Calls Preparation and Distribution of Local Instructions Preparation and Distribution of Locked to Electric Trains (BTET) Instructions Signalling System Failures, Lineside Safety Equipment Failures, Track Defects and Receiving and Responding to RT3185 Forms Raik Assessment Process Signalling System Failures, Lineside Safety Equipment Failures, T	Quality Assurance in Operational Competence 2 Controller Competence Assessment Process 2 Electrical Control Operator Competence and Assessment Framework 3 Train Dispatch Competence - Assessment Process 2 Controllers Competence Stamework for Operating Signalling Equipment 2 Level Consing Manager Competence Framework 1 Operational Development Day and Safety Brielings 1 Control of Excessive Working Hours for Persons Undertaking Safety Critical Work 2 Additional Minitoring of Employees and Support Procedure 1 Monitoring the Outpil-O Sampation Communications 2 Signalling Location Training Plans 1 Monitoring the Orace Management. 2 Customer Sorvice Assistance Competence Assessment Process 1 Symation and Distribution of Blocked to Electric Trains (BTET) Instructions 1 Preparation and Distribution of Blocked to Electric Trains (BTET) Instructions 1 Signalling and Permanent Way Alterations Proparation of Supplementary Signalling Notices 1 Radio Communication Failures 1 1 Signalling and Permanent Way Alterations Proparation of Supplementary Signalling Notices 1 <	Quilty Assume in Cyanatomal Competence 2 Jun 2018 Electrical Control Operator Competence and Assessment Framework 3 Jun 2018 Train Deparkin Competence Assessment Framework for Operating Signalling Equipment 2 Jun 2018 Construct Construct Operator Competence Framework 1 Sep 2017 Staty Critical Work 1 Sep 2017 Control of Excessing Manager Competence Framework 2 Jun 2018 Control of Excessing Working Hours on Pravors Undersking Safety Critical Work 2 Jun 2018 Additional Working on Pravors Undersking Safety Critical Work 2 Jun 2018 Menitoring of Employees and Operang Locations 2 Jun 2018 Signalling Level Force Management 1 Sep 2017 Menitoring the Ousling Of Spoken Communications 1 Sep 2017 System Operations 1 Jun 2018 Evel Cossings – Keeping a Record of Tatephone Calls 1 Sep 2017 Preparation and Distribution of Locations Framework (BET) Instructions 1 Sep 2017 Reparation and Distribution of Locations Framework (BET) Instructions 1 Sep 2017 Reparation and Distribut

4.17 OPERATIONS & CUSTOMER SERVICES / PRINCIPALS & STANDARDS

NR/L3/OPS/045	Title	Issue	Issue Date	Price
4.06	Station Overcrowding and Special Events	1	Sep 2017	А
4.07	Taking Samples of Railhead Contamination	1	Sep 2017	С
4.08	Reporting of Dangerous Goods Events	1	Sep 2017	A
4.09	Fires	1	Sep 2017	А
4.10	Emergency Services Personnel On or Near the Line	2	Jun 2018	В
4.11	Reporting and Risk Assessing Railway Crime	1	Sep 2017	С
4.12	Gas Escapes and Gas Emergencies	1	Sep 2017	А
4.13	Air Traffic Incidents	1	Sep 2017	А
4.14	Control of Environmental Incident Procedures	2	Dec 2017	В
4.15	Managing Stranded Trains and Train Evacuation	2	Jun 2018	В
4.16	Person Struck by Train and Fatality Management	2	Jun 2018	A
4.17	Security and Storage of Detonators	1	Sep 2017	В
4.18	Management of Station Security and Crime	2	Jun 2018	В
4.19	Station Incident Response and Event Plans	2	Jun 2018	А
Section 5	Station Operations			
5.01	Planned General Inspections and Management of Faults and Defects	1	Sep 2017	С
5.02	Management of Escalators, Lifts and Other Station Equipment	1	Sep 2017	В
5.03	Management of Station Vehicles and Other Plant	1	Sep 2017	D
5.04	Management of Station Works	1	Sep 2017	D
5.05	Management of Access and Restricted Areas	1	Sep 2017	В
5.06	Management of the Operational Railway Interface	1	Sep 2017	В
5.07	Management of Filming, Photography, Exhibition Sites, Promotions and Charities	1	Sep 2017	В
5.08	Management of Retail Activities	1	Sep 2017	А
5.09	Management of Station Safety Briefing	1	Sep 2017	С
5.10	Management of Environmental Arrangements	1	Sep 2017	С
5.11	Management of Adverse Weather at Stations	1	Sep 2017	А
5.12	Management of Risk and Change	1	Sep 2017	В

‡ = 🔳 Additional Excel Content Available: Phone

NR/L3/OPS/084	Line Clear Arrangements Following Engineering Works	Compliance	Replaces	
	in Axle Counter Areas – Line Clear Verification Process	01/12/18	NR/L3/OCS/084 lss 3; Dec 11	
	(formerly NR/L3/OCS/084) Issue 4; Sep 18			

This document describes the Line Clear Verification Process (LCV) process. The LCV process is able to support the safe interim and final handback of a possession by providing a means of assessing that the line is clear in addition to conventional line clear procedures (as defined in GE/RT8000 or NR/OPS/NOI.

Price: D

NR/L3/OPS/111	Weekly Operating Notice - Format and Content Issue 4; Dec 16	Compliance 04/03/17	Replaces NR/L3/OCS/111 Iss 3; Mar 11

To mandate how Network Rail shall manage the format, content and production of the Weekly Operating Notice (WON) to give consistency. *Price:* C

NR/L3/OPS/303	Possession of the Line for Engineering Work Delivery	Compliance	Replaces
	Requirements Issue 4; Jun 17	02/09/17	NR/L3/NDS/303 Iss 3; Jun 10

The purpose of this work instruction is (in conjunction with GE/RT8000/T3 Possession of the line for engineering work and associated Handbooks), to inform Network Rail staff and applicable support services contractors the responsibilities and delivery requirements associated with taking a possession of the line for engineering work. The work instruction reduces the potential for conflict between possessions and the operational railway during engineering work.

Price: D

Guidance Notes

Issue 2; Jun 09 RT/LS/C/005 Iss 1; Aug 02	NR/GN/OPS/005	Control and Testing with Rolling Stock Using Special Operating Instructions Issue 2; Jun 09	Replaces RT/LS/C/005 lss 1; Aug 02
---	---------------	--	---------------------------------------

This document provides guidance for controlling, so far as is reasonably practicable, the hazards and risks arising from the testing using rolling stock without taking an absolute possession of the line in accordance with the Rule Book Module T3.

Price: C

RMVP (RVE) Specs / Prod Specs / Level 1 / 2

4.18 RAIL MOUNTED VEHICLE & PLANT Specifications (including Procedures) RT/E/S/40017 Core Maintenance Specification for Powered Scrubber/ Sweeper Replaces Issue 1: Feb 1996 This is a generalised maintenance specification for powered scrubbers/sweepers Price: C **Product Specifications** RT/E/PS/00016 Lineside Hot Axle Bearing Detectors Issue 1; Oct 02 Replaces This product specification states the technical requirements for hot axle bearing detector systems to be installed on Network Rail's operational infrastructure. Their purpose is to observe the rolling stock and identify and provide warning of an overheating axle bearing. Price: C Level 1 NR/L1/RMVP/0001 Plant and Traction and Rolling Stock (T&RS) Policy Compliance Replaces Issue 4; Sep 17 02/10/17 NR/L1/RMVP/0001 Iss 3; Jun 12 The implementation of this policy ensures Network Rail assets are properly managed to mitigate the following risks: Non Compliance with current legislation and regulatory requirements; and the · Operational safety risks on Network Rail Managed Infrastructure. Price: D NR/I 2/RMVP/0001 Compliance Design, Acquisition and Engineering Change for Rail Replaces Vehicles and On-track Plant Issue 3; Jun 17 02/09/17 NR/L2/RVE/0001 Iss 2; Jun 11 The implementation of this standard helps to mitigate the following risks: ordering or hiring in of vehicles or supply of safety critical products and services as defined in L1/RMVP/0001 that are not fit for purpose; · engineering change on rail vehicles not properly managed; and · inability to get NoBo/DeBo/AB/PAB approval of new vehicles or vehicle upgrades. Price D NR/L2/RMVP/0002 **Operation and Use of Rail Vehicles and On-track Plant** Compliance Replaces 02/09/17 NR/L2/RVE/0002 Iss 1; Dec 10 Issue 2: Jun 17 The implementation of this standard helps to mitigate the following risks: dangerous use of Network Rail owned or hired in vehicles due to incorrect work planning: operation of rail vehicles without the correct documentation in place; and lack of accident management process in place for rail vehicle accidents. Price: D NR/L2/RMVP/0090 Management of Maintenance for Traction and Rolling Stock, Compliance Replaces NR/L2/RMVP/0090 Iss 2; Sep 11 On Track Machines and On Track Plant Issue 3; Jun 12 02/06/12 This Standard defines the engineering and management control requirements for the maintenance of all Traction and Rolling Stock (T&RS). On Track Machines (OTM) and On Track Plant (OTP) and associated equipment owned by Network Rail for use on Network Rail Managed Infrastructure Price: D NR/L2/RMVP/0131 Design and Installation of Fuelling, Lubrication Oil and Compliance Replaces Coolant Storage and Delivery Systems Issue 1; Dec 09 06/03/10 New at Issue 74 This standard defines the technical requirement for the Design and Installation of Fuelling, Lub oil and Coolant Storage and Delivery Systems to ensure the equipment achieves its intended design life and maintains the required levels of availability and reliability.

Price: D

NR/L2/RMVP/0139	Design and Installation of Traversers Issue 1; Dec 09	Compliance 06/03/10	Replaces New at Issue 74

This standard defines the technical requirements for the Design and Installation of Traversers to ensure the equipment achieves its intended design life and maintains the required levels of availability and reliability.

Price: C

NR/L2/RMVP/0140 Design and Installation of Turntables Issue 1; Dec 09 Compliance

06/03/10

Replaces New at Issue 74

This standard defines the technical requirements for the Design and installation of Turntables to ensure the equipment achieves its intended design life and maintains the required levels of availability and reliability.

Price: C

NR/L2/RMVP/0142	Refurbishment of Underfloor Wheel Lathes Issue 1; Dec 09	Compliance	Replaces
		06/03/10	New at Issue 74

This standard defines the technical requirements for undertaking refurbishment of fixed underfloor wheel lathes to ensure the equipment achieves its intended design life and maintains the required levels of availability and reliability.

Price: D

NR/L2/RMVP/0172	Management of the Control and Calibration of Inspection, Measuring and Test Equipment Issue 2; Sep 11	Compliance 03/12/11	Replaces NR/L2/RMVP/0172 lss 1; Mar 11
and specific tools are:Track level gaugesSignalling measuring	s for the control and calibration of inspection, measuring and tes instruments t height and stagger gauges	t equipment (IMTE) an	d specific tools. Examples of IMTE

Price: D

NR/L2/RMVP/0200	Infrastructure Plant Manual Issue 10; Dec 18	Compliance	Replaces
		02/03/19	NR/PLANT/0200 Iss 9; Jun 17

This manual details requirements and guidance when using plant for the installation, renewal and maintenance of Network Rail's Managed Infrastructure.

Price: D Standard only; Complete, Phone See below for details of modules and individual pricing

NR/L2/RMVP/0200/ **Module Title** Issue Issue Date Price P100 Reporting and Investigation of Plant Related Events 3 Dec 2018 R P101 Dec 2018 Monitoring Plant Activities 3 В P102 Dec 2018 С Hand Arm Vibration Management 3 P300 Plant Approval and Design 4 Dec 2018 С P301 С Road Rail Access Points 3 Dec 2018 P302 Approval and Review of Plant Suppliers 2 Jun 2017 R P500 Competence and Fitness 3 Dec 2018 в P501 Systems of Work 4 Dec 2018 С P502 2 В Planning for Use Jun 2017 P503 4 Dec 2018 D Lifting Operations P504 2 Jun 2017 Plant Documentation and Marking В P505 Safe Working With Plant 3 Dec 2018 С P506 **On-Track Machines** 3 Dec 2018 В P507 **On-Track Plant** 2 Jun 2017 С P508 Mobile Elevating Work Platforms (MEWPS) 3 Dec 2018 В P509 Trailers and Attachments 3 Dec 2018 D P510 Safe Use of Quick Hitch Systems Jun 2017 2 С P511 Vegetation Management 3 Dec 2018 С P512 Jun 2017 Powered Cutters and Saws 2 В P513 Mobile Plant (Non-Rail Mounted) and Road Vehicles 3 Dec 2018 С P514 Hand-Controlled Trolleys 4 Dec 2018 С P515 Portable and Transportable Plant 3 Dec 2018 В P516 Undertaking Lifting Operations 2 Jun 2017 С P517 Handling Rail 3 Jun 2017 С P518 Loading Trailers 2 Jun 2017 С P519 Planning for the use of On-Track Plant 2 Jun 2017 С Alert Notification System for Network Rail Owned Unimog U400 MEWP P520 1 May 2014 С P521 **On-Track Plant Operations Scheme** 3 Dec 2018 D P700 Dec 2018 D Plant Maintenance 3 Jun 2017 P701 **On-Track Plant Maintenance** 2 С Portable and Transportable Plant Maintenance P702 2 Jun 2017 В

			Level 2
NR/L2/RMVP/1332	Wheelset and Axle Bearings Manual Issue 4; Jun 17	Compliance 02/09/17	Replaces NR/L2/RMVP/1332 lss 3; Jun 12
 non-compliance 	f this standard helps to mitigate the following risks: with current legislation and regulatory requirements; and ety risks on Network Rail managed infrastructure.		
NR/L2/RMVP/27701	Management of Industrial Rail Vehicles Issue 1; Jun 17	Compliance 31/01/18	Replaces New at Issue 104
 non-compliance 	f this standard helps to mitigate the following risks: with current legislation and regulatory requirements; and ety risks on Network Rail managed infrastructure.	31/01/16	New at Issue 104
NR/L2/RVE/0003	Assurance, Performance and Monitoring of Rail Vehicles Issue 1; Dec 10	Compliance 05/03/11	Replaces NR/L1/RVE/0003 Iss 2; Jan 09
This company standal OTP owned by Netwo Price: D	rd describes the engineering technical requirements for the assu rk Rail.	rance, performance an	d monitoring of Rail Vehicles and
NR/L2/RVE/0130	Design and Installation of Carriage Washing Machines Issue 1; Dec 08	Compliance 01/03/09	Replaces RT/E/C/27031 lss 1; Dec 04
	the technical requirements for carriage washing machines and s for renewal and enhancement schemes.	shall be referenced whe	en compiling project remits and
nce. C			
NR/L2/RVE/0132	Design and Installation of Cranes Issue 1; Dec 08	Compliance 01/03/09	Replaces New at Issue 70
when producing proje	nes the technical requirements to be considered when procuring ct remits and technical workscopes for the installation of cranes. undertaking the procurement.		
Price: D			
NR/L2/RVE/0133	Design and Installation of Underfloor Wheel Lathes Issue 1; Dec 08	Compliance 01/03/09	Replaces New at Issue 70
wheelsets whether att workscopes for under	down the technical requirements for the design and installation ached to the rolling stock or individually. The standard shall be re- floor wheel lathe projects		
Price: C			
NR/L2/RVE/0134	Shunting Vehicles for use with Underfloor Wheel Lathe Facilities Issue 1; Dec 08	Compliance 01/03/09	Replaces New at Issue 70
ail vehicles. The shur or capstan winch sys	the technical requirements for battery operated shunting vehicle nting vehicles are to be used solely for the haulage of rolling stoc tems that have been used historically.		
Price: C			
NR/L2/RVE/0135	Mobile Wheel Reprofiling Machines Issue 1; Dec 08	Compliance 01/03/09	Replaces New at Issue 70
technical workscopes Light Maintenance De	the technical requirements for mobile wheel reprofiling machines for the procurement of mobile wheel lathes. Mobile wheel lathes pots whilst fixed underfloor wheel lathes are undergoing major o	will be used as an alte	
Price: C			

NR/L2/RVE/0136	Vehicle Lifting Jacks Issue 1; Dec 08	Compliance	Replaces
		01/03/09	New at Issue 70

To define the technical requirements for electrically operated screw driven lifting jacks used to lift rail vehicles. This standard shall be referenced whilst compiling project remits and technical workscopes for the procurement of new rail vehicle lifting jacks.

NR/L2/RVE/01327	Depot Facilities Issue 1; Jun 08	Compliance 01/09/08	Replaces New at Issue 68

This Company Standard defines the minimum engineering requirements for facilities used for the servicing and maintenance of rail vehicles which are owned, hired or leased by Network Rail, where Network Rail has engineering responsibility.

Price: I	D
----------	---

NR/L2/RVE/1350	Control of Rail Vehicle Testing Issue 1; Dec 08	Compliance	Replaces
		01/09/08	New at Issue 70

This standard defines the requirement for the planning and control of risks during on-track testing involving any vehicle from Network Rail fleet of rail vehicles, or any rail vehicle on behalf of other Railway Undertakings excluding routine testing which does not require a physical change to the vehicle, or is deemed part of the normal operational or maintenance regime of the vehicle.

Price: C

NR/L3/RMVP/0201 Calibration Work Instruction Manual Issue 2; Sep 11 Compliance 03/12/11 Replaces NR/L3/MTC/ME0201 Iss 1; Mar 11		Level 3	
	NR/L3/RMVP/0201	Calibration Work Instruction Manual Issue 2; Sep 11	 NR/L3/MTC/ME0201

This standard provides the index and version control of Calibration Work Instructions for the internal calibration and comparison checking of Inspection, Measuring and Test Equipment (IMTE).

Price: B Standard only, Complete, Phone See

See below for details of modules and individual pricing

NR/L3/MTC/ME201/	Title	Issue	Issue Date	Price
CAL087	Calibration of Statimeter Dynamometers	1	Jun 08	А
CAL090	Calibration of Magnetic Strength & Polarity Meter Co/Man/130	1	Jun 08	A
CAL210	Calibration and Test Section of Calibration of Optical Height and Stagger Gauges	1	Jun 08	A
CAL223	Calibration of Megger BM8/2 Insulation Tester	1	Jun 08	А
CAL224	Calibration of Metrohm 9A Insulation and Continuity Testers	1	Jun 08	A
CAL225	Calibration of Megger CBT2 RCD Tester	1	Jun 08	A
CAL226	Calibration of Torque Wrench	1	Jun 08	A
CAL227	Calibration of OHLE Structure to Rail Bond Tester	1	Jun 08	A
CAL228	Calibration of Megger Pat 2 Portable Appliance Tester	1	Jun 08	A
CAL230	Calibration of Edgcumbe 11kv Live Conductor Tester	1	Jun 08	A
CAL231	Calibration of Robin Digital RCD Tester	1	Jun 08	A
CAL232	Calibration of Clare High Current Ohmmeter	1	Jun 08	A
CAL233	Calibration of Megger WM4/3 and Series 3 Insulation and Continuity Tester	1	Jun 08	A
CAL234	Calibration of Megger ET3 and ET3/2 Earth Testers	1	Jun 08	A
CAL235	Calibration of W&G Digital Level Meter Type Pmp20	1	Jun 08	A
CAL236	Calibration of DC Ammeter/Mv Range 0 – 3000A / 75mv	1	Jun 08	A
CAL237	Calibration on Megger Circuit Testing OHM Meter 0 – 3/30 OHMS	1	Jun 08	A
CAL238	Calibration of Edgcumbe 33kv Live Conductor Tester	1	Jun 08	A
CAL239	Calibration of Secondary Current Injection Test Set - Instruments Only	1	Jun 08	A
CAL241	Calibration of Megger BM14 - 2.5kv/5kv Insulation Tester	1	Jun 08	A
CAL242	Calibration of Beckman Digital Capacitance Meter	1	Jun 08	A
CAL243	Calibration of Eurotherm Millivolt Source	1	Jun 08	A
CAL244	Calibration of Comark Digital Thermometers	1	Jun 08	A
CAL245	Calibration of Kane-May Digital Thermometers	1	Jun 08	А
CAL246	Calibration of Metrohm Digital Insulation and Continuity Tester	1	Jun 08	A
CAL247	Calibration of Biccotest 40KV D.C. Test Set	1	Jun 08	A
CAL248	Calibration of Temperature Test Sets	1	Jun 08	A
CAL249	Calibration of GEC Precision D.C. Voltmeter 0 – 1500V	1	Jun 08	A
CAL250	Calibration of Megger BM7 – 500 Insulation and Continuity Tester	1	Jun 08	А
CAL251	Calibration of Megger BM6 Insulation and Continuity Tester	1	Jun 08	А
CAL252	Calibration of Kane-May 3003 Digital Thermometers	1	Jun 08	А
CAL253	Calibration of Weir 6 Inch D.C. Voltmeter 0 – 50V	1	Jun 08	А
CAL254	Calibration of Weir 6 Inch D.C. Ammeter - Mv Meter Range 200A - 150mv	1	Jun 08	А
CAL255	Calibration of Weir 6 Inch D.C. Ammeter with Internal Shunt 0 –150A -100mv Movement	1	Jun 08	А
CAL256	Calibration of Elliott D.C. Portable Ammeter 1000A-75mv and Shunt	1	Jun 08	А
CAL257	Calibration of Hatfield L.M.S. Type 1008A	1	Jun 08	А
CAL258	Calibration of Megger MJ4-2 Insulation and Continuity Tester	1	Jun 08	А
CAL259	Calibration of Megger Series 4 Insulation and Continuity Tester	1	Jun 08	А
CAL260	Calibration of Kane-May 451 Digital Thermometers	1	Jun 08	А
CAL261	Calibration of Kent Moore Four Probe Digital Thermometer	1	Jun 08	А
CAL262	Calibration of Norbar Torque Wrench	1	Jun 08	А

NR/L3/MTC/ME201/	Title	Issue	Issue Date	Price
CAL263	Calibration of GTRM 25kv Overhead Live Line Tester	1	Jun 08	А
CAL264	Calibration of Ferranti Rail Type Multirange Clip-On Ammeter 0 to 500 A.A.C.	1	Jun 08	А
CAL265	Calibration of Optical Height and Stagger Gauge	1	Jun 08	А
CAL266	Calibration of Amprobe A.C. Clampmeter	1	Jun 08	А
CAL267	Calibration of D.C. Ammeter - Mv Range 0–5000A - 83–3mv	1	Jun 08	А
CAL268	Calibration of Megger D201 Ducter Digital Ohm Meter (20 Ohm)	1	Jun 08	А
CAL269	Calibration of Kane-May Dependatherm Analogue Thermometer Type MRC - 2	1	Jun 08	А
CAL270	Calibration of B.E.H.A. Digital Thermometer	1	Jun 08	А
CAL271	Calibration of Metertech Digital Capacitance Meter	1	Jun 08	А
CAL272	Calibration of Weir 6 Inch Analogue D.C. Ammeter 0 – 10 Amp	1	Jun 08	А
CAL273	Calibration of Shunts	1	Jun 08	А
CAL274	Calibration of Megger D007 Analogue Ducter Ohm Mete	1	Jun 08	A
CAL275	Calibration of Kane-May 3000 Digital Thermometer	1	Jun 08	А
CAL276	Calibration of Ferranti Panel Mounted Meter 0 – 100ma - 50Hz	1	Jun 08	A
CAL277	Calibration of Ferranti Panel Mounted Meter 0 – 10 - 40kv 50 Hz - Fitted to Glove Test Set	1	Jun 08	A
CAL278	Calibration of R.S. Digital Thermometers	1	Jun 08	А
CAL279	Calibration of Megger D201 Ducter Digital OHM Meter - 0 – 60 Ohms	1	Jun 08	А
CAL281	Calibration of Kane-May 450S Digital Thermometers	1	Jun 08	А
CAL282	Calibration of Vixen Digital Thermometers	1	Jun 08	A
CAL283	Calibration of BM100 Series Insulation and Continuity Testers	1	Jun 08	A
CAL284	Calibration of Levell TM3A - TM3B A.C. Microvoltmeter	1	Jun 08	A
CAL285	Calibration of Megger PAT 2-2 Portable Appliance Tester	1	Jun 08	A
CAL286	Calibration of Megger BM200 Series Insulation and Continuity Tester.d	1	Jun 08	A
CAL287	Calibration of Megger PAT 101 Portable Appliance Tester	1	Jun 08	A
CAL288	Calibration of Metrohm 16D Series Digital Insulation and Continuity Testers	1	Jun 08	A
CAL289	Calibration of Megger WM5-WM6 Insulation and Continuity Tester	1	Jun 08	A
CAL290	Calibration of Robin 3131 Insulation and Continuity Tester	1	Jun 08	A
CAL291	Calibration of Megger PAT 32 Portable Appliance Tester	1	Jun 08	A
CAL292	Calibration of Metrohm PAT D210 - 2 or Metrotest mpAT - 30 Portable Appliance Tester	1	Jun 08	A
CAL293	Calibration of Megger BM400 Series Insulation and Continuity Tester	1	Jun 08	A
CAL293	Calibration of Robin 3228K Digital Thermometer	1	Jun 08	A
CAL294 CAL295	Calibration of Megger DET5 - 2D Earth Tester	1	Jun 08	A
CAL295	Calibration of Rhopoint Milliohmmeter Model M210	1	Jun 08	A
CAL297 CAL298	Calibration of Megger BMD3 Insulation and Continuity Tester	1	Jun 08	A
CAL299	Calibration of Megger BM80 Series Digital Insulation and Continuity Testers	1	Jun 08	A
CAL299 CAL300		1	Jun 08	A
CAL300 CAL301	Calibration of Megger MJ10 Insulation and Continuity Tester	1	Jun 08	A
	Calibration of 0 – 1 Inch and 0 – 25mm External Micrometers	1		A
CAL302	Calibration of Robin Kmp Series Digital PSC Loop Tester		Jun 08	
CAL304	Calibration of Metrohm Digital P-E Loop Testers	1	Jun 08	A
CAL305	Calibration of Metrohm Analogue P-E Loop Tester	1	Jun 08	A
CAL306	Calibration of RS Digital Pocket Thermometer	1	Jun 08	A
CAL307	Calibration of Robin 3131 Insulation & Continuity Tester	1	Jun 08	A
CAL308	Calibration of Megger LT7 Digital Loop Tester	1	Jun 08	A
CAL309	Calibration of Track Circuit Shunt Resistor Box 0 – 11 Ohm	1	Jun 08	A
CAL311	Calibration of a Conductor Rail Test Lamp	1	Jun 08	A
NR/L3/RMVP/0201/	Title	Issue	Issue Date	Price
CAL211	Calibration of Laser Height and Stagger Gauges	1	Sep 11	A
CAL400	Calibration of Track Welder Nibbed Straight Edges	1	Mar 11	A
CAL400	Calibration of Flectrode Drying Ovens	1	Mar 11	A
CAL401 CAL402	Calibration of AC Electromagnets and Permanent Magnets	1	Mar 11	A
CAL402 CAL403	Calibration of AC Electromagnets and Permanent Magnets	1	Mar 11 Mar 11	A
CAL403 CAL404				
	Calibration of Metric Feeler Gauges	1	Mar 11	A
CAL405	Calibration of Rail Depth Gauges	1	Mar 11	A
CAL406	Calibration of Starrett Taper Gauges	1	Mar 11	А
CAL407	Calibration of Lawton Tools Combination Gauge and TW(GB) Ltd Cut-Out/200mm Edges	1	Mar 11	А
CAL408	Calibration of Weld Inspection Gauges	1	Mar 11	А
CAL409	Calibration of Rail Depth Gauge Validation Blocks	1	Mar 11	А
CAL410	Calibration of Rail Head Repair Depth Gauges	1	Mar 11	A
ONETTO				

NR/L3/RMVP/0201/	Title	Issue	Issue Date	Price
CAL501	Calibration of Oxy-Fuel Gas Equipment	2	Sep 11	D
CAL601	Calibration of CB87 Ultrasonic Calibration Block	1	Sep 11	А
CAL602	Calibration of CB91 Ultrasonic Calibration Block	1	Sep 11	Α
CAL603	Calibration of STD2 Ultrasonic Reference Rail	1	Sep 11	Α
CAL604	Calibration of STD3 Ultrasonic Calibration Block	1	Sep 11	А
CAL605	Calibration of Ultrasonic Flaw Detectors	1	Sep 11	В
CAL606	Calibration of Ultrasonic Transducers	1	Sep 11	В
CAL608	Calibration of Sperry RSU-RTS Pump Gauge	1	Sep 11	Α
CAL609	Visual Inspection of Ultrasonic Calibration Blocks	1	Sep 11	Α
CAL610	Functional Check of Hand Held GPS Receiver	1	Sep 11	В
CAL611	Calibration of Ultrasonic Thickness Meters	1	Sep 11	Α

NR/L3/RMVP/1006 Technical Audit Procedure for Plant and Traction and Rolling	Compliance	Replaces
Stock Issue 2; Jun 18	01/09/18	NR/L3/RVE/1006 lss 1; Dec 07

This procedure supports the Network Rail corporate assurance framework requirements specified in NR/L2/ASR/036 and NR/L2/RVE/0003. It is based on the guidance and principles of BS EN ISO 19011.

Price: D

NR/L3/RMVP/40028	Core Maintenance for Traversers Issue 2; Sep 18	Compliance 01/12/18	Replaces RT/E/S/40028 lss 1; Feb 1996

This work instruction describes the minimum requirements for quarterly, twice yearly and annual maintenance routines for traversers. It supports the control; planned, preventative and reactive maintenance – inspect equipment in line with the maintenance plan and repair/replace defective parts or renew equipment. It helps to mitigate the risk; failure of fixed depot plant.

Price: C

NR/L3/RMVP/40031	Core Maintenance for Wheel/Bogie Drops Issue 2; Sep 18	Compliance	Replaces
		01/12/18	RT/E/S/40031 lss 1; Feb 1996

This work instruction describes minimum requirements for the quarterly, twice yearly and annual maintenance routines for wheel/bogie drops. It supports the control: planned, preventative and reactive maintenance – inspect equipment in line with the maintenance plan and repair/replace defective parts or renew equipment. It helps to mitigate the risk of failure of fixed depot plant.

Price: C

	Guidance Notes (including Codes o	Practice)	
RT/E/C/27035	Depot Protection Equipment List (formerly CP-PM-023) Issue 1; Dec 04	Compliance NA	Replaces
Former BRB standard	, migrated to Network Rail template, December 04		
Price: D			
NR/GN/RMVP/0200	Infrastructure Plant Manual Guidance Issue 1; Dec 18	Compliance NA	Replaces New at Issue 110

This guidance note supports the NR/L2/RMVP/0200 modules when using plant for the installation, renewal and maintenance of Network Rail's managed infrastructure.

Price: D

	NR/GN/RMVP/27700 Plant Product Introduction	Process Issue 1; Jun 17 Compliance NA	Replaces New at Issue 104	
--	---	---------------------------------------	------------------------------	--

The purpose of this guidance note is to:

• provide best practice for capturing and delivering the required function and purpose of plant products;

• indicate where to find the relevant standards, controls and processes required for compliant and effective introduction of plant products; and

• provide reference to additional information sources that might support the development of further best practice.

4.19 SAFETY & COMPLIANCE 4.19.1 Accident Investigation

4.19.1 Accident Investigation

	Level 2			
NR/L2/INV/002	Accident and Incident Reporting and Investigation Issue 13; Dec 11	Compliance 03/03/12	Replaces NR/L2/INV/002 Iss 12; Sep 10	
The purpose of this Network Rail standard is to mandate the use of the Reporting and Investigation Manual:				

Price: C

	Level 3		
NR/L3/INV/3001	Reporting and Investigation Manual Issue 5; Jun 16	Compliance 04/06/16	Replaces NR/L3/INV/3001 Iss 4; Mar 15

The purpose of this Network Rail standard is to specify the requirements and guidance for the reporting and investigation of accidents and incidents.

Price: B Standard only; Complete, Phone

See below for details of modules and individual pricing

Additional Excel Content Available: Phone

NR/L3/INV/3001/	Title	Issue	Issue Date	Price
RIM101	Reporting of Accidents, Incidents and Occupational III Health	3	Mar 2015	D; + Excel, Phone
RIM102	Reporting of Accidents, Incidents and Occupational III Health to SMIS	1	Dec 2011	С
RIM106	Communicating With Outside Parties on Accidents and Incidents	1	Dec 2011	A
RIM110	Irregular Working – Reporting and Risk Ranking	1	Dec 2011	С
RIM113	Statutory Reporting of Accidents, Incidents and Occupational III Health	1	Dec 2011	D
RIM114	Advising Safety Representatives of Accidents and Incidents	1	Dec 2011	В
RIM115	Network Rail and National Safety Authority (ORR) Interface and Liaison Arrangements	2	Mar 2012	В
RIM116	Reporting of and Responding to Enforcement Action	3	Jun 2016	С
RIM117	Management of Recommendations from ORR Inspection Plan Reports	1	Dec 2011	С
RIM201	Deciding the Lead Organisation and Level of Investigation	2	Dec 2014	С
RIM202	External Agency Investigations	1	Dec 2011	С
RIM205	Network Rail Led Investigations	2	Dec 2014	D
RIM206	Investigations Led by Other Railway Group Members	1	Dec 2011	В
RIM301	Tracking of Investigations, Recommendations and Local Actions	1	Dec 2011	С
RIM302	Management of Recommendations and Local Actions	1	Dec 2011	D

INV

Page 117 Issue 110: 01 December 2018 - 01 March 2019 Licensee=Network Rail/1121233006, User=Whitaker, Neil Not for Resale, 11/28/2018 06:40:50 MST

4.19.2 Assurance, 4.19.3 Health & Safety Systems

4.19.2 Assurance

03/03/18 NR/SP/A This specification describes the framework through which: • • it is confirmed that the risk controls defined in company standards and control documents are well designed and imple • • the outputs from these assurance activities are analysed and reviewed; •			Level 2		
 it is confirmed that the risk controls defined in company standards and control documents are well designed and imple the outputs from these assurance activities are analysed and reviewed; 	036 Net	work Rail Assurance Framewor	s Issue 5; Dec 17		Replaces NR/SP/ASR/036 Issue 4; Apr 07
 action is taken to improve risk controls and the assurance activities. 	rmed that the r uts from these	isk controls defined in company st assurance activities are analysed a	and reviewed;	nts are well designe	ed and implemented as planned;

Price: C

4.19.3 Health & Safety Systems

Company Standards				
RT/LS/P/034	Safety Procedure Manuals Issue 3; Jun 05	Replaces RT/LS/P/034 Iss 2; Nov 05		
This standard establishes the framework and control processes for, and mandates the use of, safety procedure manuals.				

Price: B

Level 1					
				_	
NR/L1/HSS/0012	26 Prevention Through Engineering and Design (PtED) Policy Issue 1; Dec 16	Compliance 04/12/17	Replaces New at Issue 102		
hazards and risk	nits Network Rail to establish and continually improve the means of er s in areas of: Ith and wellbeing; c) sustainability d) environmental protection e) secu		, the elimination or reduction of		

Price: C

	Level 2		
NR/L2/HSS/020	Safety Validation of Organisational Change Issue 10; Sep 15	Compliance 05/12/15	Replaces NR/L2/HSS/020 Iss 9; Mar 09

This document is to provide assurance that proposals for organisational change and any consequential changes to Network Rail's Health & Safety Management System are reviewed.

Price: C

4.19.4 Occupational Health & Safety

4.19.4 Occupational Health & Safety

	Company Standa	rds			
IR/CS/OHS/002	Policy on Working Safely Issue 1; Feb 07	Compliance 07/04/07	Replaces		
The purpose of this standard is to set out Network Rail's policy and related implementation arrangements to ensure that employees and contractors work safely. Price: B					
IR/CS/OHS/005	Personal Security Issue 1; Aug 06		Replaces		
	andard is to set out Network Rail's policy and related impler	nentation arrangements to c	•		
	Specifications (including	Procedures)			
IR/SP/OHS/501	Track Warning Systems Issue 1; Aug 05	,	Replaces		
The purpose of this do nfrastructure. Price: F	ocument is to mandate the requirements for the safe use of	Track Warning Systems on	•		
IR/SP/OHS/00114	Specialist Risk Assessment - Hand Arm Vibration Issue 1; Aug 06	Compliance 07/04/07	Replaces		
IR/SP/OHS/00102, "	the process by which Network Rail will undertake specialis Work activity risk assessment"; and ensure risk assessment or hand-arm vibration.				
R/SP/OHS/00122	Specialist Risk Assessment - Workplace Noise Issue 1; Aug 06	Compliance 07/04/07	Replaces		
 This document details the process by which Network Rail will:- undertake specialist risk assessments for workplace noise in support of NR/SP/OHS/00102, "Work activity risk assessment"; an ensure risk assessment is undertaken in compliance with the Control of noise at work regulations 05. Price: D 			y risk assessment"; and		
RT/CE/S/069	Lineside Facilities For Personal Safety Issue 2; Feb 05	;	Replaces RT/CE/S/069 lss 1; Dec 98		
 This specification has two purposes: to set out the design, construction and maintenance requirements for facilities providing access onto, along and across the track for whose duties require them to be on or near the line; to give the criteria for the provision of these facilities, in terms of linespeed and number of tracks. Price: C			ng and across the track for persons		
	Level 1				
R/L1/OHS/051	Drugs and Alcohol Policy Issue 6; Dec 15	Compliance 05/03/16	Replaces NR/L1/OHS/051 lss 5; Sep 11		
Drugs and alcohol affect people's ability to work safely, which is a risk to individuals as well as to the organisation. Implementation of this policy contributes to controlling the risk of Network Rail employees and contractors working while under the influen drugs and alcohol. It also helps achieve compliance with the requirements of the Transport and Works Act 1992, Network Rail's Health and Safety Managem System, and Railway Group Standard GE/RT8070, Drugs and Alcohol.					
Price: C					
R/L1/OHS/210	Management of Occupational Road Risk Policy Issue 1; Mar 17	Compliance 01/07/17	Replaces New at Issue 103		
 achieving a high s providing information journeys; the avoidance of u 	f this policy contributes to: standard of safety and risk management for Network Rail's r tion to employees, contractors and suppliers on what action unnecessary journeys made by road; and al of making sure that everyone gets home safely every day	s are needed to reduce or re			

4.19.4 Occupational Health & Safety

Level	2

NR/L2/OHS/003	Fatigue Risk Management (formely NR/L2/ERG/003) Issue 6: Jun 18	Compliance 29/10/2022	Replaces NR/L2/ERG/003 Iss 5: Jun 11
		23/10/2022	NIX/22/21X0/003 133 5, Juli 11

The purpose of this manual is to reduce the risk of fatigue related incidents and ill health within Network Rail and its supply chain to as low as reasonably practicable (ALARP). This process also demonstrates the means by which Network Rail complies with UK Health and Safety legislation in relation to fatigue risk.

Price: C Standard only; Complete, D See below for details of modules and individual pricing

NR/L2/OHS/003/	Title	Issue	Issue Date	Price
01	Fatigue Risk Index Principles	1	Jun 2018	С

NR/L2/OHS/005	"High Street" Environment & Conditions for Work Outside	Compliance	Replaces
	Network Rail Managed Infrastructure Issue 7: Sep 10	04/12/10	RT/LS/P/005 Iss 5: Apr 05
			(Iss 6 withdrawn, unpublished)

The purpose of this standard is to specify the requirements for the segregation of work activities on, or adjacent to, Network Rail Managed Infrastructure (NRMI) from railway operations. This allows work to take place without the necessity to apply the specific control measures associated with the operational railway (i.e. in a "High Street" environment), but in doing so requires other controls and a controlled environment. *Price: C*

NR/L2/OHS/019	Safety of People Working on or Near the Line Issue 9; Mar 17	Compliance	Replaces
		03/07/17	NR/L2/OHS/019 Iss 8; Sep 10
			NP/L2/0HS/133 les 1. Mar 15

The purpose of the standard is to control the risks to personnel from site risks, activity risks and train movements by requiring effective planning of work activities "on or near the line", or which could affect the area termed "on or near the line".

Price: D Standard only; Complete, E See below for details of modules and individual pricing

NR/L2/OHS/019/	Title	Issue	Issue Date	Price
01	Planning and Working During Incident Response	1	Mar 2017	В
02	Planning and Working in a Possession	1	Mar 2017	С
03	Planning and Working Using Protection Arrangements	1	Mar 2017	С
04	Planning and Working Using Warning Arrangements	1	Mar 2017	В
BRIEFING	Briefing	1	Dec 2016	А

NR/L2/OHS/020	Track Visitor Permits Issue 5; Aug 08	Compliance	Replaces
		01/12/08	RT/LS/S/020 lss 4; Feb 05

To set out the revised arrangements for the issue and control of Track Visitor Permits (TVPs) issued in accordance with Network Rail Company Specification NR/SP/CTM/021 for people without Personal Track Safety (PTS) certification.

Price: B

NR/L2/OHS/021	Personal Protective Equipment and Workwear Issue 3; Jun 09	Compliance	Replaces
		06/06/09	NR/L2/OHS/021 Iss 2; Jun 08

The Standard specifies the minimum levels of requirement for Personal Protective Equipment and work wear that is to be worn when working on Network Rail Controlled Infrastructure

Price: B

NR/L2/OHS/022	Working Safely at Height Issue 1; Sep 10	Compliance	Replaces
		04/03/12	New at Issue 77

This standard defines the processes to be followed within Network Rail to enable employees who design, plan, manage and carry out work at heights to do so safely, and within the requirements of the relevant legislation.

This standard adopts a risk-based approach to working at height activities in line with the principles of the legislation and industry best practice. Under this approach measures taken to protect the safety of persons are proportionate to the risks involved.

The procedure also requires designers of equipment and structures, that may require work at height during their construction, operation,

maintenance or demolition, who are evaluating the hazards and risks within their designs to apply the principle of "Safety by Design" as enshrined in the Construction Design and Management Regulations 2007.

Price: D

NR/L2/OHS/0044	Planning and Managing Construction Work Issue 5; Dec 16	Compliance	Replaces
		26/01/17	NR/L3/INI/CP0044 lss 4: Jun 10

The implementation of this standard:

a) allows for the right information to reach the right people at the right time for them to do their job safely;

b) contributes to the safe management and control of work and tasks at a site of work;

c) provides a consistent layout, content and information headings for Construction Phase Plans, Work Package Plans and Task Briefing Sheets *Price: E*

4.19.4 Occupational Health & Safety

NR/L2/OHS/0047	Application of the Construction (Design and Management)	Compliance	Replaces
	Regulations to Network Rail Construction Projects	06/06/15	NR/L2/INI/CP0047 Iss 5; Jun 14
	Issue 6: Jun 15		

OHS

Level 2

The purpose of this standard is to outline the requirements to be implemented by Network Rail to discharge its duties under the Construction (Design and Management) Regulations.

Price: D Standard only; Complete, E See below for details of modules and individual pricing

NR/L2/OHS/0047/	Title	Issue	Issue Date	Price
AB	Awareness Briefing	1	Jun 2015	D
ТВ	Technical Briefing	1	Jun 2015	D

NR/L2/OHS/050	Sentinel Scheme Rules Issue 4; Mar 11	Compliance	Replaces
		04/06/11	RT/LS/P/050 Iss 3; Jun 05

To specify the rules and procedures for the management of the Sentinel Scheme.

To specify the roles and responsibilities of the companies and individuals who manage the Scheme, work within the Scheme or hold competences within the scope of the Scheme

Price: D (Contains NR/BS/LI/326)

NR/L2/OHS/052	Traumatic Incident Management Issue 1; Jun 16	Compliance	Replaces
		03/09/16	New at Issue 100

This standard is designed to:

a. provide an effective and consistent process for how Network Rail supports employees following traumatic incidents in the workplace;

b. manage the risk of trauma related mental ill health in the workplace; and

c. reduce the effect of traumatic incidents at work on the mental wellbeing of employees.

Price: C

N

NR/L2/OHS/053	Assessing the Risk of Stress in the Workplace	Compliance	Replaces
	Issue 1; Jun 16	03/09/16	New at Issue 100

This standard is designed to:

a. provide an effective and consistent process for how Network Rail manages the risk of stress in the workplace; and

b. control and manage the risk of stress in the workplace to protect the health and wellbeing of employees.

Price: C

NR/L2/OHS/00102	Work Activity Risk Assessments Issue 5; Jun 17	Compliance	Replaces
		02/09/17	NR/SP/OHS/00102 lss 4; Aug 06

The standard describes the process by which Network Rail:

conducts suitable and sufficient assessments of risk as required by Management of Health and Safety at Work Regulations 1999;

- assesses risks associated with the work activities carried out by Network Rail employees; and
- document and makes available the findings of work activity risk assessments.

Price: D

NR/L2/OHS/00103	Specialist Risk Assessment COSHH Issue 3; Mar 09	Compliance 06/06/09	Replaces NR/SP/OHS/00103 lss 2; Jun 05

This Level 2 standard specifies requirements for Network Rail employees working with or exposed to Substances Hazardous to Health. *Price: C*

NR/L2/OHS/00106	Management of Manual Handling Risk Issue 3; Jun 18	Compliance 01/09/2018	Replaces NR/SP/OHS/00106 lss 2; Jun 05

This Business Process allows Network Rail to:

meet the requirements of the Manual Handling Operations Regulations 1992 (as amended); and

• eliminate or reduce the risk of injury from manual handling operations across its range of activities; from heavy engineering

Price: D

i i i i i i i i i i i i i i i i i i i	NR/L2/OHS/00107	Management Procedure - Display Screen Equipment Issue 3; Jun 10	Compliance 05/06/10	Replaces NR/SP/OHS/00107 Iss 2; Jun 05
---------------------------------------	-----------------	--	----------------------------	---

This management procedure describes the process for implementing the requirements of the Health & Safety (Display Screen Equipment) Regulations 1992 as amended by the Health & Safety (Miscellaneous Amendments) Regulations 2002, and reducing the risk to the health of our employees.

4.19.4 Occupational Health & Safety

OHS Level 2

Replaces

NR/L2/OHS/00110 Iss 5; Mar 10

03/03/18

NR/L2/OHS/00110 First Aid at Work Issue 6; Sep 17 Compliance

The Health and Safety (First Aid) Regulations requires employers to provide employees with access to suitable and sufficient first aid equipment and facilities while they are at work.

Price: D Additional Excel Content Available: Phone

NR/L2/OHS/00112	Worksafe Procedure Issue 2; Dec 09	Compliance 05/12/09	Replaces NR/SP/OHS/00112 Iss 1; Jun 06	

This document details the process by which Network Rail provides a method for employees to deal with immediate safety problems. It is designed to give employees confidence that if they question the safety of working systems their views will be given serious consideration by the organisation and they will not face recriminations. It requires work stops and the system is changed, if potential or imminent serious risk of accident or incident arises.

Price: B

NR/L2/OHS/00113	Health Surveillance and Management of Diagnoses for Hand-	Compliance	Replaces
	Arm Vibration Syndrome Issue 5; Mar 16	04/06/16	NR/L2/OHS/00113 Iss 4; Mar 10

The implementation of this standard will help to mitigate the risk of hand-arm vibration (HAV) to employees who use hand-held vibrating tools in the workplace.

This standard complies with the requirements of the Control of Vibration at Work Regulations 2005 ('the Regulations'). Implementation of the process will enable Network Rail to comply with its legal obligations under the Regulations.

Price: D

NR/L2/OHS/00117	Specialist Risk Assessment – New and Expectant Mothers	Compliance	Replaces
	Issue 2; Mar 10	05/06/10	NR/SP/OHS/00117 Iss 1; Jun 06

This procedure defines the process for identifying hazards and assessing risks at work that may affect the health and safety of new and expectant mothers and their child (ren). Working conditions normally considered acceptable may no longer be so during pregnancy and while breastfeeding. This procedure is in response to the requirements of Regulation 16 of the Management of Health and Safety at Work Regulations 1999. Implementation of the standard will enable Network Rail to comply with its legal obligations under the regulations and meet its duty of care for new and expectant mothers.

Price: D

	Replaces See below
--	------------------------------

Replaces: NR/L2/OHS/00118 lss 4; Sep 11, NR/L2/OHS/00119 lss 4; Sep 11, NR/L2/OHS/00120 lss 4; Sep 11 Drugs and alcohol affect people's ability to work safely, which is a risk to individuals and to Network Rail. The implementation of this standard contributes to controlling the risk of individuals being unfit for duty due to drugs and alcohol.

Price D

NR/L2/OHS/00123	Health Screening and Health Surveillance for Noise Induced	Compliance	Replaces
	Hearing Loss Issue 1; Mar 08	01/03/09	

The document describes the system of health screening and health surveillance for employees and prospective employees of Network Rail whose health may be at risk due to exposure to noise at work.

Price: C

NR/L2/OHS/00124	Competence Specific Medical Fitness Requirements and Occupational Health Provider Requirements for Medical Assessments Issue 3; Dec 16	Compliance 04/03/17	Replaces See below	
The implementation o	S/018 Iss 5; Sep 11, NR/L2/OHS/00124 Iss 2; Dec 09 f this standard contributes to: c of employees being appointed to roles they are not medically fit fo	r		

Controlling the risk of employees being appointed to roles they are not medically fit for;

- Reducing the risk of employees' health impacting on their work; and
- Supporting suppliers in providing safe, appropriate and effective services.

Price: D

NR/L2/OHS/157	Health Surveillance for Silica and Asbestos and the	Compliance	Replaces
	Management of Diagnosed Occupational Respiratory	03/06/17	New at Issue 103
	Conditions Issue 1; Mar 17		

The purpose of this standard is to mitigate the health risks associated with exposure to respiratory hazards through inhalation; specifically those health risks associated with silica and asbestos.

It can be applied to other respiratory hazards, such as, but not limited to, welding fumes.

4.19 SAFETY & COMPLIANCE 4.19.4 Occupational Health & Safety

IR/L3/OHS/019-IP	Level 3 Planning and Delivering Safe Work - Implementation	Compliance	Replaces
IK/L3/0H3/019-IF	Principles for Infrastructure Projects Issue 1; Jun 18	24/09/18	New at Issue 108
 elivering Safe Work increasing clarity enhancing the pla 	sets out the arrangements for all Infrastructure Projects functions ar process. It reduces the risk of incidents and accidents by: associated with responsibilities; nning process by involving those delivering the work; ber of uncontrolled or late changes to the plan.	nd its supply chain to	o implement the Planning and
Price: D			
IR/L3/OHS/0046	The Reporting, Investigation and Recording of Safety and Sustainable Development Events and Close Calls within Infrastructure Projects Issue 3; Jun 18	Compliance 01/09/18	Replaces NR/L3/INI/CP0046 Iss 2; Jun 11
ssociated modules b lace of Life Savings	butlines the process to be followed to achieve compliance with NR/I y Contractors delivering projects on behalf of Network Rail Infrastru Rules and Fair Culture investigation within the overarching process anagement and close out of Close Calls.	ucture Projects. This	work instruction further explains th
Price: D			
IR/L3/OHS/00125	Specialist Risk Assessment - COSHH for Functions other than Maintenance, Operations and Customer Services and the National Delivery Service (NDS) Issue 1; Mar 09	Compliance 06/06/09	Replaces New at Issue 71
lealth Regulations 20	ndard facilitates a consistent approach to the requirements containe 002 (COSHH) and NR/L2/OHS/00103 Occupational Health and Saf across all Network Rail sites.		
Price: B			
IR/L3/OHS/133	Planning and Delivering Safe Work Using Proscient in the East Midlands Issue 1; Jun 17	Compliance 02/09/17	Replaces New at Issue 104
 educing incidents an increasing clarity enhancing the pla 	nit to work system described in this standard, will support Network d accidents by: associated with responsibilities; nning process by involving those delivering the work; and ber of uncontrolled or late changes to the plan.	Rail Infrastructure P	rojects East Midlands (IPEM) in
Price: D			
	0 Specialist Risk Assessment - COSHH for Infrastructure Maintenance Issue 3; Mar 09	Compliance 07/03/09	Replaces NR/L2/MTC/SE0150 Iss 2; Jun 08
IR/L3/OHS/MTC/015	Maintenance Issue 3; Mar 09 s the process for the management of hazardous substances/produ system. The use of this COSHH compliance software helps ensure	07/03/09 cts within Network F	NR/L2/MTC/SE0150 Iss 2; Jun 08 Rail Maintenance using the sypol
IR/L3/OHS/MTC/015 his procedure define OSHH management	Maintenance Issue 3; Mar 09 s the process for the management of hazardous substances/produ system. The use of this COSHH compliance software helps ensure	07/03/09 cts within Network F	NR/L2/MTC/SE0150 Iss 2; Jun 08 Rail Maintenance using the sypol
IR/L3/OHS/MTC/015 his procedure define OSHH management b Health (COSHH) R	Maintenance Issue 3; Mar 09 s the process for the management of hazardous substances/produ system. The use of this COSHH compliance software helps ensur- egulations 2002.	07/03/09 cts within Network F	NR/L2/MTC/SE0150 Iss 2; Jun 08 Rail Maintenance using the sypol
IR/L3/OHS/MTC/015 his procedure define COSHH management b Health (COSHH) R Price: C IR/L3/OHS/NDS/301 his company standa	Maintenance Issue 3; Mar 09 s the process for the management of hazardous substances/produ system. The use of this COSHH compliance software helps ensur- egulations 2002. Specialist Risk Assessment - COSHH For NDS	07/03/09 cts within Network F e compliance with th Compliance 06/06/09	NR/L2/MTC/SE0150 Iss 2; Jun 08 Rail Maintenance using the sypol the Control of Substances Hazardou Replaces New at Issue 71

NR/GN/OHS/00150 Infection Control Guidance Issue 3; Mar 09

This guidance provides information on the identification, assessment and control of potential risk of infections at work and those that employees may bring into the workplace. In addition, it details the support available to staff who are accidentally exposed to blood borne infections through needle stick injury or body splash incidents. The application of this guidance assists Network Rail to meet its legal compliance, as well as demonstrating its commitment to the health, safety and welfare of its employees.

Price: D

Replaces

NR/GN/OHS/00150 Iss 2; Aug 06

4.20 SIGNAL ENGINEERING

Specifications (including Procedures) NR/SP/SIG/02023 Requirements for TASS Infrastructure - System Design Issue 2; Dec 05 Replaces RT/E/S/02023 Iss 1: Dec 03 This specification defines the design requirements for the Tilt Authorisation and Speed Supervision (TASS) system developed to deliver the principal requirements of Railway Group standards GE/RT8012 "Controlling the speed of tilting trains through curves" and GE/RT8019 "Tilting trains: controlling tilt systems to maintain clearances'. Price F NR/SP/SIG/02024 Requirements for TASS Infrastructure – Installation, Test and Maintenance Replaces Issue 2: Dec 05 RT/E/S/0204 lss 1: Dec 03 This specification defines the installation, test and maintenance requirements for the track-based equipment associated with the Tilt Authorisation and Speed Supervision (TASS) system developed to deliver the principal requirements of Railway Group standards GE/RT8012 "Controlling the speed of tilting trains through curves" and GE/RT8019 "Tilting trains: controlling tilt systems to maintain clearances". Price: D NR/SP/SIG/10040 IECC Applications Manual Contents Issue 8; Dec 06 Replaces RT/E/S/10040 Iss 7; Dec 04 This specification authorises the use of the Integrated Electronic Control Centre (IECC) applications manual for the design and maintenance of signalling schemes employing IECC equipment on Network Rail infrastructure. It lists all the documents contained within the IECC Applications Manual which are current and approved for use. It also provides a history of the upgrades to the IECC since April 94. Price: D NR/SP/SIG/11130 Requirements for the Provision of SPAD Alarms at Signalling Control Centres Replaces Issue 2; Oct 06 RT/E/S/11130 Iss 1; Dec 02 This specification defines the operational and technical requirements for the provision of SPAD alarms at signalling control centres. The objective is to present a consistent approach that reflects best practice and to ensure that human factors considerations are properly addressed. Price: C NR/SP/SIG/19253 Westinghouse Signals Style 63 Point Machine (Sigwen 002) Compliance Replaces Issue 3; Jun 07 02/06/07 RT/E/C/19253 Iss 2; Feb 99 This standard advises Network Rail's suppliers who manufacture, repair or service Westinghouse Signals style 63 point machines of processes that need to be adopted/amended before the equipment is released for re-use on Network Rail's infrastructure. This information is supplementary to manufacture, repair or servicing standards. Price: C NR/SP/SIG/19812 Cross Track Cable Management Issue 1; Feb 07 Compliance Replaces 01/04/07 The purpose of this specification is to provide details of the requirements for cross track cable management. Price: D NR/SP/SIG/50002 Methodology for the Demonstration of Compliance with Single Rail Reed Track Replaces Circuits on the AC Railway Issue 2; Feb 07 NR/GN/SIG/5002 lss 1; Feb 03 The purpose of this document is to provide a methodology to demonstrate compatibility with "RT" type single rail track circuits on the ac railway on Network Rail controlled infrastructure. Price: D NR/SP/SIG/50003 Methodology for the Demonstration of Electrical Compatibility with Double Rail Replaces Reed Track Circuits on the DC Railway Issue 2; Feb 07 NR/GN/SIG/5003 Iss 1; Feb 03 The purpose of this document is to provide a methodology to demonstrate electrical compatibility with "RT" type double rail reed track circuits on the dc electrified railway on Network Rail controlled infrastructure. Price: D NR/SP/SIG/50004 Methodology for the Demonstration of Electrical Compatibility with DC (AC-Replaces immune) Track Circuits Issue 2; Apr 06 RT/E/C/5004 Iss 1; Apr 03 The purpose of this document is to provide a methodology to demonstrate compatibility with ac immune dc track circuits on the ac railway on Network Rail controlled infrastructure.

4.20 SIGNAL ENGINEERING SIG Specs NR/SP/SIG/50006 Methodology for the Demonstration of Compatibility with 50Hz Double Rail Replaces Track Circuits Issue 1; Apr 06 The purpose of this document is to provide a methodology for the demonstration of electromagnetic compatibility of rolling stock with 50 Hz double rail track circuits installed on Network Rail controlled infrastructure. Price: D NR/SP/SIG/50011 Methodology for the Demonstration of Electrical Compatibility with Axle Replaces Counters Issue 1; Apr 06 The purpose of this document is to provide a methodology for the demonstration of electromagnetic compatibility of rolling stock with Axle Counters installed on Network Rail controlled infrastructure. Price F NR/SP/SIG/50012 Methodology for the Demonstration of Compatibility with TPWS Trackside Replaces RT/E/C/50012 lss 1; Feb 03 Equipment Issue 2: Apr 06 The purpose of this document is to provide a methodology to demonstrate compatibility with Train Protection and Warning System (TPWS) trackside equipment on the AC and DC railways on Network Rail controlled infrastructure. Price C NR/SP/SIG/50015 Methodology for the Demonstration of Compatibility with Reed FDM Systems Replaces on the AC and DC Railways Issue 2; Feb 07 RT/E/C/50015 Iss 1; Feb 03 The purpose of this document is to provide a methodology to demonstrate compatibility with reed FDM systems installed on the AC and DC electrified railway on Network Rail controlled infrastructure. Price: D RT/D/S/006 Retro-reflective Temporary Speed Equipment Issue 1; Mar 96 Replaces This specification defines the appearance of temporary speed restriction retro-reflective equipment, the minimum technical requirements to achieve safety and safe interworking, and positioning of equipment clear of trains. Price: C RT/E/P/10024 Signaller's Operating Guide for the use of the IECC Signalling Workstation Replaces Issue 4; Aug 04 RT/E/P/10024 Iss 3; Aug 03 This document is the signaller's operating guide for the Integrated Electronic Control Centre (IECC). Price: E RT/E/P/10025 IECC Timetable Processor Edit Facilities User Guide Issue 3; Dec 01 Replaces RT/E/P/10025 Iss 2; Feb 99 This procedure provides instructions for the use of the IECC Timetable Processor User Edit Facilities. Price: E RT/E/S/02026 **Requirements for the Provision and Management of TASS Infrastructure Data** Replaces Issue 1; Jun 05 This specification gives information to those engaged in preparing, maintaining and managing TASS infrastructure data. The details provided set out the method by which TASS infrastructure data needs to be structured in order to meet the requirements of RT/E/S/02023. TASS system requirements are detailed in the three documents referenced in section 3. Price: E RT/E/S/10029 Operation and Maintenance of Non-intrusive Earth Leakage Test Adapter for Replaces Reed FDM Systems Produced to Specification EDS 01/96 MOD State 3 Issue 1; Aug 98 This standard specifies the user and maintenance requirements for the non-intrusive FDM earth leakage adapter. The adapter allows a standard multimeter to be adapted to allow it to measure the cable resistance to earth of the FDM system. Existing instruments for measuring the resistance pose the hazard of generating an interfering signal through its power supply and can therefore not be used on a live system. Price: C RT/E/S/10060 Vital Signalling Timer Issue 1; Feb 99 Replaces This document has been prepared to define the performance requirements for a "Vital signalling timer" unit for use in signalling circuitry. Price: D

4.20 SIGNAL ENGINEERING SIG Specs RT/E/S/10062 Requirement Specification for Performance of Long Range Colour Light Replaces Signals Issue 1; Aug 99 This specification is for the performance requirements of long range colour light signals. Price: D RT/E/S/10067 VDU Based Signalling Control System Issue 2; Aug 03 Replaces RT/E/S/10067 Iss 1; May 97 The purpose of this requirement specification is to define the essential and desirable requirements for a VDU based signalling control system for signalling applications. Price: D RT/E/S/10073 Barrier Boom Light Units for Level Crossings Issue 1: Feb 98 Replaces This performance specification states the requirements for light units used on level crossing barrier booms. Price[•] B RT/E/S/10081 Preventative and Corrective Maintenance of Lever Frames Issue 1; Dec 97 Replaces This specification identifies the requirements for those managing and undertaking signalling maintenance activities on Network Rail infrastructure. It is particularly concerned with the preventative and corrective maintenance activities applicable to mechanical signalling lever frames in order that they remain available to perform their intended functions. Price: C RT/E/S/10083 Preventative and Corrective Maintenance of Mechanical Signalling Wire Runs Replaces and Rodding Issue 1; Dec 97 This specification identifies the requirements for those managing and undertaking signalling maintenance activities on Network Rail infrastructure. It is particularly concerned with the preventative and corrective maintenance activities applicable to mechanical signalling wire runs and rodding in order that they remain available to perform their intended functions. Price: C RT/E/S/10110 **Requirement Specification for Performance of Position Light Signals** Replaces Issue 1; Aug 99 This specification is for the performance requirements of position light signals

Price: D

RT/E/S/10127	Equipment Specification for the Filament Lamp (Type SL35) for use in the Long	Replaces
	Range Colour Light Signal Issue 1; Apr 99	

This document specifies the requirements for SL35 filament lamps used with the Long Range Colour Light Signals.

Price: C

RT/E/S/10131	Requirement Specification for "Signals On" Controls for SSI Schemes Issue 2; Aug 03	Replaces RT/E/S/10131 Iss 1; Apr 99
The number of this of	ensitientien is to define the new increase for "Circula On" controls for we with Deiltr	a als infra atmost una canviana al suith. Calid

The purpose of this specification is to define the requirements for "Signals On" controls for use with Railtrack infrastructure equipped with Solid State Interlocking (SSI).

Price: C

RT/E/S/10133	TPWS Signalling Interface Design Requirements Issue 3; Apr 04	Replaces
		RT/E/S/10133 Iss 2; Oct 00

This specification details the requirements for the design of the signalling interface associated with the fitment of the Train Protection and Warning System (TPWS) to Network Rail infrastructure.

Price: F

RT/E/S/10134	TPWS – Track Sub-system Equipment Issue 3; Apr 04	Replaces RT/E/S/10134 Iss 2; Oct 00

This specification defines the detailed requirements for the track sub-system equipment associated with TPWS.

		Opeo
RT/E/S/10137	TPWS – Selection of Signals and Other Locations for Provision of Track Sub- system Issue 3; Apr 04	Replaces RT/E/S/10137 Iss 2; Oct 00
	escribes the process for assessing the requirement to provide Train Protection & Warning ctions and buffer stops as defined in the Railway Safety Regulations 99.	System (TPWS) equipment at
Price: F (Contains T	1 022)	
RT/E/S/10138	TPWS – Transmitter Loop Requirements and Positioning Issue 3; Apr 04	Replaces RT/E/S/10138 lss 2; Oct 00
	fines the criteria for the positioning of Train Protection and Warning System (TPWS) tran eed Sensor Systems (OSS).	smitter loops and determination of
Price: E (Contains T	l 022) el Content Available: Phone	
RT/E/S/10178	TPWS in Areas Where the Control of Train Movements is by RETB Signalling Issue 1; Apr 04	Replaces
of trains is by Radio	andates the requirements for installing Train Protection and Warning System (TPWS) in a Electronic Token Block (RETB).	reas where the control of moveme
Price: F		
RT/E/S/11752	Train Detection Issue 2; Aug 01	Replaces RT/E/S/11752 lss 1; Dec 00 RT/E/S/10002
This specification give	ves the necessary requirements for train detection systems to satisfy the mandatory requ	irements laid down in GK/RT0011.
Price: Phone		
RT/E/S/17004	Requirement Specification for a SSI Technician's Terminal Issue 1; Feb 99	Replaces
	ifies a Technician's Terminal (TT) for the Solid State Interlocking system. The system spe SSI schemes (currently using a TT built to the specification BR1960A) or for installation in	
RT/E/S/17005	SSI Long Line Link Telecommunications Issue 1; Aug 99	Replaces
	ates Network Rail's functional requirements for telecommunications systems for use with stance terminal modules.	solid state interlocking long line lin
RT/E/S/17503	IECC Internal Subsystems Communications Requirements Issue 1; Jun 99	Replaces
	andates the internal subsystems communications requirements for all new and existing IE	•
Price: D		
RT/E/S/17504	IECC Operating Specification for Signalling Control and Indications Purposes Issue 3; Dec 03	Replaces RT/E/S/17504 Iss 2; Dec 01
display units (VDUs)	fication defines the mandatory requirements for signalling control and indications equipm , and which forms a subsystem of the Integrated Electronic Control Centre (IECC). It doe /SM), which are defined elsewhere.	
F1168. F		
RT/SRS/2001	Requirement for Powered Point Operating Equipment Issue 2; Dec 01	Replaces RT/SRS/01 lss 1; Aug 00
This company speci	fication details the functional physical interface performance and safety requirements fo	r point operating equipment

This company specification details the functional, physical, interface, performance and safety requirements for point operating equipment.

Network Rail Standards Copyright Network Rail Provided by IHS Markit under license with Network Rail No reproduction or networking permitted without license from IHS

4.20 SIGNAL ENGINEERING

NR/PS/SIG/19802

NR/PS/SIG/00018 ERSE Mk.4 Product Specification Issue 1; Oct 06 Replaces This product specification gives the requirements for a device that detects electrical noise from a train whilst it occupies a specific section of track, and then applies a shunt or disconnection to the track circuit containing that section of track. Price: C

Train Actuated Disconnector (TAD) Issue 1; Aug 06

and then applies a shunt or disconnection to the track circuit containing that section of track.

Product Specifications

Price: C **NR/SPEC/1003 Overlay Miniature Stop Light Equipment Specification** Compliance Replaces Issue 1; Jun 15 05/09/15 New at Issue 96 This document specifies the product acceptance criteria for the Overlay Miniature Stop Light system for use at user worked, footpath and bridleway level crossings. the design of signalling works applicable to the infrastructure; Price C RT/E/PS/00002 Adjustable Tie Bar for Rail Clamp Point Lock Issue 1; Dec 99 Replaces This line specification details the design, functional, physical, interface, performance and safety requirements for an adjustable tie bar used on rail clamp point locks. Price: C RT/E/PS/00005 Railway Signalling Cable Issue 1; Apr 00 Replaces GS/ES0872 lss 2; Sep 93 This document specifies the manufacturing requirements for railway signalling cables detailed in the scope of this Specification. Price: D RT/E/PS/00009 Message Handling and Data Transmission Requirements Between Processor Replaces Based Systems Issue 2; May 04 RT/E/PS/00009 lss 1; May 01 To ensure that Network Rail's electronic signalling and telecommunications systems can be expected to communicate and interact with each other, a common protocol and message classification needs to be specified. This document builds on past experience and best practice to ensure future compatibility. Price: E RT/E/PS/00011 Train Protection and Warning System (TPWS) - Failure Indication Unit Replaces Issue 1: Apr 01 This specification has been prepared to define the requirements for a Train Protection and Warning System (TPWS) failure indication unit that is to be provided for the reporting of failed TPWS trackside sub-systems within mechanically signalled areas. Price: C RT/E/PS/00012 Specification for the Preparation and Implementation of Train Describer Replaces System Parameter Tables Issue 1; Aug 01 This product specification defines the necessary features and information required by a train describer database to ensure a standard format throughout Network Rail's infrastructure. Price F RT/E/PS/00032 **TPWS Self Powered Overspeed Sensor (SPOSS) Battery Procurement** Replaces Specification Issue 1: Dec 03 This product specification states the requirements for the design, manufacture and testing of a battery suitable for use in a Train Protection and Warning System (TPWS) Self Powered Overspeed Sensor System (SPOSS). Price: B RT/E/PS/00801 Requirement Specification for TDM Systems Issue 3; Apr 05 Replaces RT/E/PS/00801 Iss 2; Feb 05

in a variety of signalling applications on Network Rail.

The aim of this specification is to define the requirements for a basic bit to bit Time Division Multiplex (TDM) transmission system suitable for use

Price: D



Replaces

This product specification gives the requirements for a device that detects electrical noise from a train whilst it occupies a specific section of track,

RT/E/PS/11755 DC Track Circuits Issue 1; Dec 00 This line specification states the minimum requirements for DC track circuits. It includes life-cycle requirements from design, safety and environmental through to installation, testing and maintenance.

Price: E

RT/E/PS/11756	HVI Track Circuits Issue 2; Aug 01	Replaces RT/E/PS/11756 lss 1; Dec 00
	ation states the minimum requirements for Alstom High Voltage Impulse (HVI ign, safety and environmental through to installation, testing and maintenanc	, ,

RT/E/PS/11757 AC Phase-sensitive Track Circuits Issue 1; Dec 00 Replaces This line specification states the minimum requirements for AC phase sensitive track circuits. It includes lifecycle requirements from design, safety and environmental to installation, testing and maintenance.

Price: F

RT/E/PS/11760 Westinghouse Signals FS2600 Track Circuits Issue 1; Dec 00 Replaces

This Product Specification gives details of best practice in respect of Westinghouse Signals FS2600 track circuits in order to achieve the requirements of RT/E/S/11752.

Price F

RT/E/PS/11762 Track Circuit Assister Interference Detectors Issue 1; Dec 00 Replaces

This line specification states the minimum requirements for track circuit assister interference detectors. It includes lifecycle requirements from design, safety and environmental to installation, testing and maintenance.

Price: E

RT/E/PS/11763 Reed Type RT Track Circuits Issue 1; Dec 00 Replaces

This line specification states the minimum requirements for Alstom Reed Type RT track circuits. It includes lifecycle requirements from design, safety and environmental to installation, testing and maintenance. Price: E

RT/E/PS/11764 Track Circuit Interrupters Issue 1; Dec 00 This line specification states the minimum requirements for track circuit interrupters. It includes lifecycle requirements from design, safety and environmental to installation, testing and maintenance.

RT/E/PS/11765 Impedance Bonds Issue 1; Dec 00 Replaces This line specification states the minimum requirements for impedance bonds. It includes lifecycle requirements from design, safety and environmental to installation, testing and maintenance.

Price: E

Price: C

RT/E/S/10015 **Rail Clamp Point Lock Performance Specification for the Microswitch with** Replaces Independent Contacts Issue 1; Feb 98

This standard defines the performance requirements for microswitches with independent contacts used in rail point clamp lock detection circuitry. Price: C

RT/E/S/10031 Miniature Stop Light Unit Issue 1; Mar 97 Replaces This document has been prepared to define the detailed requirements for a "Miniature stop light" unit for use on a level crossing.

Price: D

RT/E/S/10041	Requirement Specification for an IECC System Monitor Terminal Issue 1; Dec 99	Replaces

This document specifies the requirements for an IECC System Monitor (ISM) Terminal. This terminal is a replacement for the Lynwood J500 which is now obsolete and no longer available for purchase.

Price: D

Replaces

Replaces

4.20 SIGNAL ENGINEERING	
-------------------------	--

RT/E/S/10059	Non-intrusive Earth Leakage Test Adapter for Reed FDM Systems Issue 1; Aug 98	Replaces		
This standard specifies the requirements for the non-intrusive FDM earth leakage adapter. The adapter allows a standard multi-meter to be adapted to allow it to measure the cable resistance to earth of the FDM system. Existing instruments for measuring the resistance pose the hazard of generating an interfering signal through its power supply and can therefore not be used on a live system.				
Price: C				
RT/E/S/10065	Requirement Specification for a Barrier Operation Relay for L.C. Barriers Issue 1; Feb 99	Replaces		
This specification iden	tifies the requirements for a barrier operation relay (24V dc working) for controlling level	crossing barriers.		
Price: D				
RT/E/S/21136	Track Circuit Operating Device Issue 2; Oct 99	Replaces RT/E/S/21136 Iss 1; Apr 99		
This specification states the performance requirements for track circuit operating devices.				
Price: D				

Level 1				
NR/L1/SIG/30040	EMC Strategy for Network Rail Issue 1; Aug 08	Compliance	Replaces	
NR/L1/RSE/30040	EMC Strategy for Network Rail	01/12/08	New at Issue 69	
The summers of this preject is to address Natural Daily level at listing under the ENO Directive and est high level ENO experience				

The purpose of this project is to address Network Rail's legal obligations under the EMC Directive and set high level EMC compliance statement.

Note: The renumbering of *NR/L1/SIG/30040 to NR/L1/RSE/30040* denotes change of ownership only *Price: C*

NR/L1/SIG/50021	Signalling Asset Policy Issue 3; Dec 16	Compliance 01/04/19	Replaces NR/L1/SIG/50021 lss 2; Sep 16
The purpose of this do beyond.	ocument is to specify the asset management policy for Co	ntrol, Command and Signalling	g (CCS) systems for CP6 and

Price: D Standard only; Complete, F See below for details of modules and individual pricing

NR/L1/SIG/50021	Module	Issue	Issue Date	Price
01	Workbank Planning	1	Jun 2016	D
02	Technology	2	Dec 2016	D
03	Maintenance	1	Jun 2016	С
04	Environmental and Social Performance	1	Jun 2016	В

	Level 2		
NR/L2/SIG/10013	Investigation of Signalling Equipment Issue 3; Sep 11	Compliance 03/09/11	Replaces NR/L2/SIG/10013 Iss 2; Aug 08

This standard defines the requirements for authorising the technical investigation of signalling equipment on Network Rail infrastructure or property, undertaking the investigation, and distributing Investigation Reports. *Price:* C

NR/L2/SIG/10016	Requirements for an Asset Maintenance Process Issue 4; Sep 11	Compliance 03/09/11	Replaces NR/L2/SIG/10016 Iss 3; Aug 08

To define the requirements for an asset maintenance process for Network Rail's infrastructure assets to consistently operate within required safety, business and technical parameters.

Price: B

NR/L2/SIG/10027	Surveillance of Signal Engineering Activities Issue 4; Dec 15	Compliance 05/03/16	Replaces NR/L2/SIG/10027 lss 3; Sep 11

The business process for surveillance of signal engineering activities:

provides assurance on staff competency when working on signalling assets;

confirms that work on signalling assets is being completed correctly;

gathers evidence to support IRSE licensing processes.

Price: C Additional Excel Content Available: Phone

e 130 Issue 110: 01 December 2018 - 01 March 2019 Licensee=Network Rail/1121233006, User=Whitaker, Neil Not for Resale, 11/28/2018 06:40:50 MST

NR/L2/SIG/10028 Compliance Inspection of Signal Engineering Maintenance Assests Replaces NR/L2/SIG/10028 lss 6; Sep 11 Issue 7; Dec 15 05/03/16

The business process for inspection of signalling assets:

provides assurance that assets are being maintained to the correct standard;

verifies the asset condition is as expected for the current maintenance regime and the age of installation;

provides verification of ellipse data against the asset information specification for a sample of the asset inspected. ٠

Price: F

	NR/L2/SIG/10047	Management of Safety Related Reports for Signalling and Telecoms Failures Issue 16; Jun 17	Compliance 02/09/17	Replaces NR/L2/SIG/10047 Iss 15; Jun 12
--	-----------------	---	----------------------------	---

This process enables the management of safety related failures of signalling & telecoms equipment and services on Network Rail Managed Infrastructure

Price: C

NR/L2/SIG/10157	Signal Sighting Assessment Process Issue 3; Mar 17	Compliance	Replaces
		03/04/17	NR/L2/SIG/10157 Iss 2; Aug 08

This business process describes the process to assess signal sighting of proposed or applied signalling assets to be read and understood by train drivers and staff influencing train movements.

Price: D

NR/L2/SIG/10158	Specification for Signal Sighting Assessment Issue 1; Mar 17	Compliance	Replaces
		03/04/17	NR/L2/SIG/10157 Iss 2; Aug 08

This specification details the requirements to be applied when assessing signal sighting of proposed or applied signalling assets to be read and understood by train drivers and staff influencing train movements.

Price: E

NR/L2/SIG/10160	Signal Engineering: Implementation of IRSE Licensing	Compliance	Replaces
	Scheme - the Route to Competence Issue 2; Sep 11	03/09/11	RT/E/P/10160 Iss 1; Apr 04

This standard sets out the requirement for the mandatory application of the IRSE Licensing Scheme to Network Rail's own engineers and technicians as well as those of its contractors and/or consultants.

Price: C

NR/L2/SIG/10173	TPWS – Track Sub-system Installation Requirements	Compliance	Replaces
	Issue 4; Aug 08	26/08/08	RT/E/S/10173 Iss 3; Apr 04

This specification has been prepared to define the detailed requirements for installation of the track sub-system equipment associated with the Train Protection and Warning System (TPWS).

Price: F

NR/L2/SIG/11010	Management of Signalling and Communication Systems	Compliance	Replaces
	Issue 3; Sep 11	03/09/11	NR/L2/SIG/11010 lss 2; Aug 08

The purpose of this standard determines that the managerial responsibility for train control and communications systems is not divided in any way which increases risk.

Price: B

NR/L2/SIG/11107	Silver Migration Issue 4; Mar 12	Compliance	Replaces
		03/03/12	NR/L2/SIG/11107 lss 3; Dec 11

Silver Migration can lead to wrong side failures. This standard specifies:

The required inspection regime

Remedial actions to be taken

Competence for staff undertaking inspections

The high risk conditions are also described.

Price: C

NR/L2/SIG/11120	Process for Management of Signal Engineering Technical	Compliance	Replaces
	Instructions and Notice Boards Issue 10; Aug 08	26/08/08	RT/E/P/11120 Iss 9; Feb 05

This standard details the process for managing the production of information that is specific to signal engineering and needs to be published quickly to facilitate safe working and good practice.

Price: C

 NR/L2/SIG/11129
 Life Management of Signalling Relays, Searchlight and Banner Signals Issue 6; Sep 11
 Compliance 30/09/2014
 Replaces

This standard details the requirement to control the risks presented by failures of signalling relays and electromechanical searchlight and banner signal mechanisms. The aim of life management, as it relates to signalling relays, searchlight and banner signals performing safety critical or safety related functions, is to check that equipment continues to operate within its specified parameters. Relay replacement /servicing shall be considered as part of the renewals programme as it is a life extension activity. However, some applications will require periodic maintenance servicing of particular relays to demonstrate safety.

Price: D

NR/L2/SIG/11201	Signalling Design Handbook Issue 11; Jun 18	Compliance	Replaces
		01/12/2018	NR/L2/SIG/11201 Iss 10; Jun 15

This standard, details mandatory requirements and mandates standards for the production of signalling design detail to support:

• safe development and design of new and altered signalling systems impacting on Network Rail controlled infrastructure;

safe interfaces between all parties and systems;

• design details are prepared and presented clearly, accurately, consistently and unambiguously; and

client's specified requirements are met and the design is fit for purpose

NR/L2/SIG/11201/ Issue Date Price Title Issue Jun 2018 Protocol Signalling - Design Policy С Mod A1-1 Jun 2018 В Competency Mod A1-2 Signalling Design- Overview Jun 2018 С 1 Mod A1-3 Signalling Design Specifications Jun 2018 С 1 Mod A2-1 Jun 2018 В Design Media 1 Drawing Techniques Jun 2018 Mod A2-2 1 R Mod A2-3 **Design Drawing Control** Jun 2018 С 1 Mod A2-4 Configuration Control (Including Title Blocks & Indexing) Jun 2018 D 1 Mod A2-5 Source Records- Ordering & Return Jun 2018 1 В Mod A2-6 Source Records 'Update Jun 2018 В 1 Mod A2-7 В Source Records 'As Built' Technical Review Jun 2018 1 С Mod A2-8 **Design Presentation & Conventions** Jun 2018 1 Mod A2-9 Functionally Equivalent Design 1 Jun 2018 р Mod A2-10 Signalling Design Production Process Jun 2018 С 1 1 Mod A2-11 **Certification & Verification Process** Jun 2018 С Mod A2-12 Overlapping & Parallel Design Jun 2018 D 1 Mod A2-13 Signalling Stageworks & Partially Commissioned Design Work Jun 2018 в 1 в Mod A2-14 Design Logs Jun 2018 1 Mod A2-16 Dependability (Including RAMS) 1 Jun 2018 B Mod A2-17 Risk Assessments & Safety System Jun 2018 С 1 Mod A2-19 Assessment of Signalling Systems before Signalling Design Alterations Jun 2018 В 1 Mod A2-20 Correlation of Signalling Records 1 Jun 2018 С Mod A2-21 **Design Modifications** Jun 2018 С 1 Mod A2-23 Jun 2018 С Recovery of Redundant Assets 1 Mod A2-24 Data Systems 1 Jun 2018 В Jun 2018 Mod A2-25 SSI Systems 1 B Mod A2-26 IECC Data Systems Jun 2018 С 1 Mod A2-27 Jun 2018 Intelligent Infrastructure С Mod A3-1 **Operating Requirements Review** Jun 2018 в 1 Mod A3-2 Project Requirements for Signalling Schemes Jun 2018 С 1 Mod A3-3 Signalling Scheme Plans Jun 2018 Е 1 Jun 2018 Mod A3-4 Equipment Identity Grids 1 B Mod A3-5 Signal Spacing Parameters Jun 2018 В 1 Mod A3-6 Jun 2018 В Aspect Sequence charts 1 Mod A3-7 Signal Sighting 1 Jun 2018 В Mod A3-10 Signalling Scheme Plans Best Practice 1 Jun 2018 в С Mod A4-2 Signalling Plan & Signal Box Notes (including GFs and Level Crossings) 1 Jun 2018 Mod A4-3 Location Area Plan & Cable Route Plan Jun 2018 R 1 Mod A4-4 Bonding Plans 1 Jun 2018 B Mod A4-5 Switch and Crossing (S&C) Plans Jun 2018 В 1 Mod A4-6 Cable Plans & Power Schematic Plans 1 Jun 2018 С Mod A4-7 Mechanical Locking & Mechanical Engineering Detail Jun 2018 В 1

Price: C Standard only; Complete, Phone See below for details of modules and individual pricing

NR/L2/SIG/11201/	Title	Issue	Issue Date	Price
Mod A4-8	Signal Box, Interlocking & Lineside Location Circuits	1	Jun 2018	E
Mod A4-9	Electronic Systems	1	Jun 2018	В
Mod A4-10	Operation and Maintenance Details	1	Jun 2018	В
Mod A5-1	Symbols for Plans and Sketches used in Signalling Applications	1	Jun 2018	D
Mod A5-2	Symbols for Signalling Circuit Diagrams	1	Jun 2018	D
Mod A5-3	Signalling Design Control tables	1	Jun 2018	D
Mod A5-3/Appendix A	Conventions, General Notes, Dollar Notes and Signallers Route Lists	1	Jun 2018	D
Mod A5-3/Appendix B	RRI Signal and aspect control tables	1	Jun 2018	С
Mod A5-3/Appendix C	RRI point and ground frame control tables	1	Jun 2018	С
Mod A5-3/Appendix D	Control tables for level crossings	1	Jun 2018	D
Mod A5-3/Appendix E	Control tables for train warning and protection systems	1	Jun 2018	С
Mod A5-3/Appendix F	Control Tables For Staff Protection Systems (TOWS)	1	Jun 2018	B
Mod A5-3/Appendix G	Control Tables For Block Systems & Electro-mechanical	1	Jun 2018	С
Mod A5-3/Appendix H	SSI Control Tables	1	Jun 2018	E
Mod A5-3/Appendix J	SIMIS – W Control Tables	1	Jun 2018	C
Mod A5-3/Appendix K	Signalling Control Tables – MCB-OD Level Crossings	1	Jun 2018	C
Mod A5-4	Definitions	1	Jun 2018	D
Mod A5-5	Signalling Control Centres	1	Jun 2018	Phone
Mod A5-6	CAD Cell Library	1	Jun 2018	C
Mod B1	Circuits - General Introduction	5	Jun 2018	B
Mod B2	Safety Hazards	5	Jun 2018	B
Mod B2	Circuits - General	7	Jun 2018	D
Mod B4		5	Jun 2018	C
Mod B5	Circuits – Fusing & Looping of Signalling Circuits	5	Jun 2018	C
	Circuits – Electromagnetic Compatibility of Electronic Equipment	5		
Mod B6	Circuits – Insulation and Earthing for Occupational Safety	7	Jun 2018	F
Mod B7	Interlockings – General		Jun 2018	
Mod B8	Interlockings – Lever Frame Interlocking Guidelines	5	Jun 2018	D
Mod B9	Interlockings – Free-Wired Route Setting Interlocking Guidelines	5	Jun 2018	D
Mod B10	Interlockings – Geographical Relay Interlocking Guidelines	5	Jun 2018	D
Mod B11	Interlockings – Electronic Interlocking Guidelines	5	Jun 2018	C
Mod B12	Transmission Systems - (Cable terminations & Cable routes)	5	Jun 2018	D
Mod B13	Points - General	5	Jun 2018	C
Mod B17	Signals – General	5	Jun 2018	C
Mod B19	Signals – Relay Circuits	5	Jun 2018	C
Mod X01	Level Crossings - General	1	Sep 2011	C
Mod X02	Level Crossings - Common Design Requirements	2	Jun 2012	D
Mod X10	Level Crossings - Automatic Half Barriers (AHB)	1	Sep 2011	С
Mod X11	Level Crossings - Automatic Barrier Crossing Locally Monitored (ABCL)	2	Jun 2012	D
Mod X12	Level Crossings - Automatic Open Crossing Locally Monitored (AOCL)	2	Jun 2012	С
Mod X13	Level Crossings - Automatic Open Crossing Locally Monitored Plus Barriers (AOCL + B)	1	Sep 2011	В
Mod X14	Level Crossings - Open Crossing With Additional Flashing Lights	1	Sep 2011	В
Mod X20	Level Crossings - Manned Gated Crossings (MG)	1	Sep 2011	A
Mod X21	Level Crossings - Manually Controlled Barriers With Obstacle Detector (MCB-OD)	3	Jun 2012	С
Mod X22	Level Crossings - Manually Controlled Barriers (MCB)	2	Jun 2012	С
Mod X23	Level Crossings - Manually Controlled Barriers With Closed Circuit Television (MCB- CCTV)	1	Sep 2011	В
Mod X24	Level Crossings - On Call Barriers (MCB-OC)	2	Jun 2012	С
Mod X25	Level Crossings - Wicket Gate Magnetic Locks	1	Sep 2011	В
Mod X30	Level Crossings - Traincrew Operated Gates (TOG)	1	Sep 2011	A
Mod X31	Level Crossings - Traincrew Operated Barriers (TOB)	1	Sep 2011	С
Mod X39	System Application Specification for Overlay Miniature Stop Light Level Crossings	1	Jun 2015	С
Mod X40	Level Crossings - Miniature Stop Lights (MSL)	2	Jun 2012	В
Mod X41	Level Crossings - User Worked Barriers	1	Sep 2011	A
Mod X42	Level Crossings - Power Operated Gate Openers (POGO)	1	Sep 2011	В
Mod X99	Level Crossings - History Of Level Crossing Protection	1	Sep 2011	С

NR/L2/SIG/11213 Signalling Cable Equivalent Sizes Issue 2; Sep 11

Compliance 03/09/2011 Replaces RT/E/C/11213 Iss 1; Aug 00

This standard authorises the use of cables to NR/L2/SIG/00005 or GS/ES0872 as alternatives to BR 872 and older imperial sized cables which are shown on the design record. This is in order to eliminate the need to specially order obsolete types of cable where there is an equivalent in the current NR/L2/SIG/00005 range.

Price: B

NR/L2/SIG/11400	HPSS Handbook Issue 6; Jun 12	Compliance	Replaces
		01/12/12	RT/E/C/11400 lss 5; Dec 10

This Level 2 standard mandates the application of the sections of the HPSS Handbook which is intended to provide instruction and guidance to signalling designers, installers, maintainers and trainers on the application of HPSS on Network Rail Infrastructure. Inclusion of documentation (including those issued by IAD Rail Systems) within this Handbook authorises it for use on Network Rail's infrastructure.

Price: D Standard only; Complete, Phone See below for details of modules and individual pricing

NR/L2/SIG/11400/	Module	Issue	Issue Date	Price
ER/R/1/0037	HPSS Corrective Maintenance Procedures: HPSA Point Machine Plain Lead Switches: UIC54 & RT60	11	Apr 2012	E
ER/R/1/0111	HPSS Corrective Maintenance Procedures: Powerlink Backdrive Plain Lead Switches: UIC54 & RT60	7	Apr 2012	D
ER/R/1/0169	HPSS Power Pack: Design Guide	5	Nov 2012	С
ER/R/1/0183	HPSS Spares Catalogue	2	Oct 2012	E
ER/R/1/0224	HPSS Installation Manual: HPSS for Plain Lead Switches (UIC54 & RT60)	1	Jun 2009	E
HPSS/IBP	New HPSS Documentation: Introductory Briefing Pack	1	Jun 2009	С

NR/L2/SIG/11655	Management of Cable & Wire Insulation Issue 3; Dec 11	Compliance	Replaces
le la		03/12/11	NR/L2/SIG/11655 Iss 2; Aug 08

The safety integrity of the signalling system is at risk if cable/wire insulation is allowed to degrade. This standard specifies:

- The requirements for inspections
- The precautions to be taken during inspections
- Constraints to be placed on work where degradation is detected, and
- Action to be taken to remove degraded wiring/installations.

When the insulation degrades, the inner conductor can become exposed and come into contact with other exposed wires and terminals. The risks are that:

- · Contacts are bypassed in a circuit
- Circuits are falsely energised
- · Electrical shock, especially when carrying out hand tracing.

Price: D

NR/L2/SIG/11704	Signalling Requirements for the Application Design &	Compliance	Replaces
	Management of Points Issue 3; Sep 11	03/09/11	NR/L2/SIG/11704 Iss 2; Jun 10

This standard defines the signalling requirements for the application design and management of points used on Network Rail controlled infrastructure.

Price: D (Contains NR/BS/LI/308 (Expired), NR/BS/LI/407)

NR/L2/SIG/11711	Digital Railway Ready Signalling Issue 2; Mar 18	Compliance	Replaces
		31/05/18	RT/E/C/11711 lss 1; Jun 03

The purpose of this document is to provide a specification for a Digital Railway Ready or 'ETCS Ready' signalling renewal. This will enable any signalling works undertaken in advance of a future Digital Railway deployment to be upgraded with minimum disruption and cost to the existing signalling, allowing a staged approach to future ETCS/TMS deployment to be adopted. Therefore the ETCS trackside might not be fully operational or installed at the time a re-signalled area is commissioned into service.

Price: D

NR/L2/SIG/11766	Aster and Aster21 Track Circuit Manual Issue 1; Jun 16	Compliance	Replaces
		03/09/16	New at Issue 100

This document mandates the application of the Aster and Aster21 application manuals and provides instruction and guidance on the application of Aster and Aster21 track circuits.

Price: B Standard only; Complete F See below for details of modules and individual pricing

NR/L2/SIG/11766	Title	Issue	Issue Date	Price
A010	The Aster Type 'U' Jointless Track Circuits for Non-Electrified Lines		Jan 1980	E
A020	Aster21 Track Circuit Application Manual	4	Jun 2016	D
A040	Modifications to EBI Track 200 TI21 Tuning Unit and ETU T1/T2 Connections and Trackside Wiring Recommendations	3	Jan 2012	В
D010	Aster21 Training Brief	1	Apr 2016	D

SIG Level 2

NR/L2/SIG/11774 Clamp Lock Handbook Issue 3; Jun 12

Compliance 01/12/12

Replaces RT/E/C/11774 Iss 2; Feb 03

This Level 2 standard has been updated and mandates the application of the Clamp Lock Handbook. It is intended to provide instruction and guidance on the application of the Rail Clamp Point Lock on Network Rail Infrastructure.

Price: C Standard only; Complete, Phone

See below for details of modules and individual pricing

NR/L2/SIG/11774	Title	Issue	Issue Date	Price
SR0001GA	Clamp Lock Pointcare (aka NR/L2/SIG/11774/A113)	1	Jun 2012	D
SR0001GB	Clamp Lock Installation Pre-Inspection (aka NR/L2/SIG/11774/A114)	1	Jun 2012	С
SR0001IA	Clamp Lock General Information (aka NR/L2/SIG/11774/A110)	1	Jun 2012	E
SR0001IB	Clamp Lock Run-Throughs (aka NR/L2/SIG/11774/A111)	1	Jun 2012	A
SR0001IC	Clamp Lock Associated Equipment (aka NR/L2/SIG/11774/A112)	1	Jun 2012	В
SR0001SA	Clamp Lock Equipment Catalogue (aka NR/L2/SIG/11774/A116)	1	Jun 2012	D
SR0001SB	Clamp Lock Torque Specifications (aka NR/L2/SIG/11774/A117)	1	Jun 2012	A
SR0001SC	Clamp Lock Special Tools & Gauges (aka NR/L2/SIG/11774/A119)	1	Jun 2012	A
SR0001SD	Clamp Lock Standard Tools (aka NR/L2/SIG/11774/A118)	1	Jun 2012	A
SR0001SE	Clamp Lock Handbook Reference Documentation (aka NR/L2/SIG/11774/A120)	1	Jun 2012	A
SR0001TA	Clamp Lock Fault Finding (aka NR/L2/SIG/11774/A115)	1	Jun 2012	С
SRA0101RA	Clamp Lock NR60 In-Bearer Installation (aka NR/L2/SIG/11774/B110)	1	Jun 2012	С
SRA0201RA	Clamp Lock Rail Clamp Point Lock Installation (aka NR/L2/SIG/11774/C110)	1	Jun 2012	С
SRA0301RA	Clamp Lock UIC54B Installation (aka NR/L2/SIG/11774/D110)	1	Jun 2012	С
SRA0401RA	Clamp Lock switch Diamond Installation (NR/L2/SIG/11774/E110)	1	Jun 2012	С

NR/L2/SIG/13251	Signalling Infrastructure Condition Assessment (SICA)	Compliance	Replaces
	Handbook Issue 3; Aug 08	26/08/08	RT/E/P/13251 lss 2; Feb 05

The purpose of this specification is to define the arrangements for the management of signalling infrastructure condition assessments, undertaking SICA assessments and using the SICA model.

Price: C

Associated Document

NR/L2/SIG/13251/	Module	Issue	Issue Date	Price
SICA UM	SICA3 User Manual	1	Jun 2004	F
<u>.</u>				

NR/L2/SIG/14201	Signalling Risk Assessment Handbook Issue 3; Sep 18	Compliance	Replaces
		01/12/18	See below

Replaces: NR/L2/SIG/14201 Iss 2; RT/E/S/14200 Iss 1; NR/GN/SIG/14202 Iss 2, NR/TI095 Iss 4

This manual provides a framework for consistent production of suitable and sufficient risk assessments for the Signalling system. It sets out the procedures and the specification of tools that Network Rail uses to comply with published standards requiring signalling risk assessment.

Price: B Standard only; Complete, Phone See below for details of modules and individual pricing

NR/L2/SIG/14201/	Title	Issue	Issue Date	Price
Mod01	Prevention and Mitigation of Overruns - Procedure for Risk Assessment of Signals	1	Sep 2018	D
Mod02	Prevention and Mitigation of Overruns - Preliminary Assessment Specification	1	Sep 2018	В
Mod03	Prevention and Mitigation of Overruns - Junction Screening Tool Specification	1	Sep 2018	С
Mod04	Prevention and Mitigation of Overruns - Signal Overrun Risk Assessment Tool Specification	1	Sep 2018	D
Mod05	Prevention and Mitigation of Overruns - Signal Overrun Risk Assessment Tool – Level Crossing Specification	1	Sep 2018	E
Mod06	Layout Risk Workshop Specification	1	Sep 2018	D
Mod07	Competence Requirements	1	Sep 2018	С

NR/L2/SIG/17002

SSI Applications Manual Contents Issue 26; Sep 18

Compliance 01/12/18 Replaces NR/L2/SIG/17002 lss 25; Sep 15

The SSI Applications Manual provides requirements and guidance, to support Solid State Interlocking (SSI) installation onto Network Rail's signalling infrastructure.

Price: C Standard only; Complete, Phone

See below for details of modules and individual pricing

Number	Title	Issue	Issue Date	Price
SSI8003-10	Interlocking:			
Chapter A	Table of Contents	9	Mar 2012	В
Chapter B	Introductory Information	4	Mar 2012	D
Chapter C	Data Format, I/L ID, Identity Files, Etc.	4	Mar 2012	С
Chapter D	Data Files Source Language	3	Mar 2012	D

Number	Title	Issue	Issue Date	Price
Chapter E	IPT, PFM and PRR Files	9	Mar 2012	D
Chapter F	FOP and MAP Files	7	Mar 2012	С
Chapter G	OPT File	9	Mar 2012	D
Chapter H	Timing Constraints, Failures and Related Documentation	5	Aug 2004	В
SSI8003-20	Panel Processor:			+
Chapter A	Table of Contents	6	Apr 2008	A
Chapter B	Introductory Information	6	Apr 2008	C
Chapter C	Data Files and Related Documentation	7	Mar 2012	D
SSI8003-30	Diagnostic	4	Sep 2015	D
SSI8003-30	Simulator:	4	3ep 2013	
	Table of Contents		Fab 2002	
Chapter A		2	Feb 2002	A
Chapter B	Introduction and TFM and Interlocking Simulation	2	Feb 2002	B
Chapter C	Train Simulation	2	Feb 2002	D
SSI8003-51	Communications With Other Interlockings:			
Chapter A	Table of Contents	9	Jun 2011	A
Chapter B	Introduction and Simpler Boundaries	6	Dec 2010	С
Chapter C	Route Locking Across Boundaries	11	Sep 2015	E
Chapter D	Communications with other Interlockings: Boundaries Through Crossovers, SSI/RRI Boundaries, and Relay Interfaces Between SSIs	9	Sep 18	D
Chapter E	Special and More Complex Features	5	Apr 2008	С
SSI8003-52	Timing Constraints on Interlocking Data Complexity	8	Sep 2015	D
SSI8003-53	Interfacing with IECC/ARS	6	Sep 2018	D
SSI8003-54	Data/Compiler/Program Compatibility	8	Sep 2018	D
SSI8003-55	Data Style	2	Aug 1999	C
SSI8003-56	Signal Group Replacement Control	3	Sep 2015	C
SSI8003-50	TISP and TORR	5	Sep 2015	D
SSI8003-61		7	Sep 2015	C
	Automatic and Distant Signals		· ·	-
SSI8003-63	Route Class Selection and Overlap Releasing	10	Dec 2010	D
SSI8003-64	Ground Frames and Shunter's Releases	6	Mar 2012	D
SSI8003-65	Swinging Overlaps:			+
Chapter A	Table of Contents	8	Mar 2012	В
Chapter B	Principles and Examples 1 & 2	7	Mar 2012	С
Chapter C	Examples 3 & 4	7	Sep 2015	D
Chapter D	Alternative Methods, Preferred and Non- Permitted Overlaps and Alternative Execution Clauses	7	Dec 2010	D
Chapter E	Additional Methods	6	Sep 2015	E
SSI8003-66	Restoration of Points	9	Sep 2015	D
SSI8003-67	Searchlight Signals and Banner Repeating Signals	6	Sep 2015	D
SSI8003-68	Preset Shunts:			
Chapter A	Table of Contents	6	Oct 2005	A
Chapter B	Principles and Data Preparation	7	Sep 2018	С
Chapter C	More Complex Data Example	9	Sep 2018	С
SSI8003-69	Junction Signalling:			-
Chapter A	Table of Contents	6	Jun 2011	A
Chapter B	Principles and Data Preparation	7	Sep 2015	D
Chapter C	More Complex Data Example	4	Aug 2004	D
SSI8003-71	Divided Sets of Points	2	Feb 2002	B
				-
SSI8003-72	Co-Acting Signals	4	Sep 2015	C
SSI8003-73	Opposing Locking Omitted	2	Feb 2002	A
SSI8003-74	Lockout Devices	4	Apr 2008	D
SSI8003-75	Track Circuit Interrupters and Wide-to-gauge Trap Points	2	Feb 2002	С
SSI8003-76	AWS & SPAD Inductors	7	Sep 2018	D
SSI8003-77	Bi-directional Signalling with Automatic or Semiautomatic Signals	6	Sep 2015	D
SSI8003-78	Consecutive Double Yellow Aspect Sequences	2	Feb 2002	С
SSI8003-79	Special Signal Controls	7	Sep 2018	D
SSI8003-80	One Train System Without Staff	1	Aug 2004	С
SSI8003-81	TPWS	8	Sep 2018	E
SSI8003-82	Sequential Proving of Track Circuits	1	Feb 2002	D
SSI8003-83	Permissive Controls	4	Jun 2012	D
			Mar 2012	D
				D
				C
				C
SSI8003-84 SSI8003-85 SSI8003-91 SSI8003-92	Relay Interfaced Signals Robust Train Protection Interlocking and Panel Processor Data Syntax Specs Obsolescent Data	2 3 2 1	Mar 201 Sep 201 Feb 200 Feb 200	15)2

Number	Title	Issue	Issue Date	Price
SSI8150	SSI Software Record:			T
Chapter A	Table of Contents	8	Dec 2009	С
Chapter B	Main Document	7	Sep 2015	D
Chapter C	Appendix 1	8	Sep 2015	D
Chapter D	Appendices 2 to 5	7	Sep 2015	D
Chapter E	Appendices 6, 7 & 9	11	Jun 2012	C
SSI8151	Retrospective and Other Amendments	3	Sep 2015	E
SSI8500	Design of SSI Schemes:	0	000 2010	
Chapter A	Table of Contents	12	Mar 2012	В
•		7		A
Chapter B	Scope of Document		Sep 2015	
Chapter C	SSI General Description	8	Sep 2015	B
Chapter D	Signalling Schemes	16	Sep 2015	E
Chapter E	Power Supplies	6	Sep 2015	B
Chapter F	Signaller's Console	5	Mar 2012	С
Chapter G	Cabling and Connections	12	Sep 2015	D
Chapter H	Accommodation and Locations	6	Sep 2015	В
Chapter I	Equipment Procurement and Specifications	7	Sep 2015	С
Chapter J	Documentation	5	Feb 2002	A
SSI8503	Earthing and Bonding of Solid State Interlocking Equipment	4	Mar 2011	D
SSI8505	SSI Data Procedures:			
Chapter A	Table of Contents	6	Sep 2015	В
Chapter B	General Information	6	Sep 2015	В
Chapter C	Data Production	4	Feb 2002	D
Chapter D	Installation	6	Sep 2015	D
Chapter E	Maintenance	1	Feb 2002	A
Chapter F	Record Keeping	2	Sep 2015	В
Chapter G	EPROM and Memory Module Programming	1	Feb 2002	C
SSI8506	MkII Paged Technician's Terminal Installation Manual	2	Sep 2015	C
SSI8507	Relay Interfaced SSI	3	Dec 2011	D
SSI8508		4	Dec 2011	D
4	SSI Technician's Terminal Logger Recorder User Guide			-
SSI8509	SSI Graphical Replay User's Guide	6	Dec 2009	D
SSIDIS018	Electro-Hydraulic Trainstops	3	Jun 2005	C
SSIDIS101	Non Panel Interfaces	3	Nov 2010	B
SSIDIS105	Override Emergency Route Setting	6	Dec 2001	В
SSIDIS106	TFM Mk 111 Flashing Yellow Lamp Proving	8	Jul 2002	В
SSIDIS108	SSI Application of Bombardier Fibre Optic Colour Light Signal, Full Size Fibre Optic Alpha Numeric Route Indicator and Fibre Optic Junction Route Indicator	4	Sep 2002	В
SSIDIS109	TPWS Method 3 and Flashing Aspects	5	Dec 2002	В
SSIDIS112	Axle Counter Data	21	Jan 2013	E
SSIDIS114	Aspect Restriction Following Axle Counter Restoration	27	Sep 2018	E
SSIDIS121	Relay Interfaced Signal Temporary Nomenclature for MCS	2	Jan 2004	A
SSIDIS126	Axle Country Preparatory Reset and Restoration Data	4	Dec 2005	С
SSIDIS129	Crossing Stopping/Non-stopping switch Data & Non provision of Power On Input (MSL Crossings only)	8	Mar 2012	С
SSIDIS131	Sequential Calling of Point Ends with the Same Number	3	Sep 2005	В
SSIDIS136	Flashing Aspects - Proving Double Yellow	2	Dec 2006	Α
SSIDIS137	Directional Interlocking	3	Mar 2007	С
SSIDIS138	Over-run Detection	10	Aug 2011	D
SSIDIS145	MCB Level Crossing Controls	4	Jan 2008	D
SSIDIS145/ Appendix B	MCB-OD Typical Circuit Extracts	2	Apr 2007	C
SSIDIS145/ Appendix C	MCB/CCTV Stopping/Non-Stopping Controls	2	Jan 2013	В
SSIDIS146	Two and Three Aspect LED Banner Repeaters	1-	Sep 2018	D
SSIDIS148	Operation of E.P. Points Using SSI TFMs	2	Mar 2008	B
SSIDIS140	PoSA Signals	11	Sep 18	D
SSIDIS149 SSIDIS150	SSI Data Link Test Point Provision	3	Sep 10	B
			· ·	_
SSIDIS161	Directional Interlocking Cross Boundary Relay Interface and Internal Datalink	2	Nov 2009	C
SSIDIS162	Swinging Overlap across a Boundary - Crossover with Separately Numbered Point Ends	2	Nov 2009	D
SSIDIS165	Set to Work and Cross Boundary Best Practice	6	Feb 2011	В
SSIDIS166	Separate Permissive and Non Permissive Shunt Routes	2	Feb 2010	B
SSIDIS171	Directional Interlocking: 3 Position Switch	4	Sep 2018	С
SSIDIS171	Directional Interlocking: 3 Position Switch: Working Across a Relay Interface	3	Sep 2018	В

Number	Title	Issue	Issue Date	Price
SSIDIS172	Sequential Operation of Point Ends	2	Jan 2013	С
SSIDIS176	Swinging Overlaps Where Hinge Points May Be Subject to Conflicting Calls in Quick Succession	2	Feb 2013	A
SSIDIS177	MCB-OD Level Crossing Interface	6	Sep 2018	D
SSIDIS177 – Appendix A	Appendix A – MCB-OD Interface to SSI	4	Jun 2014	С
SSIDIS178	Splitting Distant and Flashing Aspect Signals: Data Correction	2	Mar 2014	В
SSIDIS180	Problem with Obsolescent Horizontal Boundary Data	1	Jun 2013	В
SSIDIS183	Implementation of Overrun Detection and Management for IECC	1	Sep 2013	В
SSIDIS184	TPWS Zero	1	July 2013	В
SSIDIS188	Swinging Overlaps: Defensive Data	8	Sep 2018	E
SSIDIS190	Ground Frame with Route Setting Release	5	Sep 2018	С
SSIDIS192	Alstom Modular Signalling Relay-Interfaced Signals	3	Sep 2018	D
SSIDIS193	Over-Run Protection	1	Dec 2014	С
SSIDIS200	Slots and Route Releases	3	Sep 2018	С
SSIDIS206	Simplified Swinging Overlap Data	1	Sep 2018	С

NR/L2/SIG/19608	Level Crossing Asset Inspection and Implementation of	Compliance	Replaces
	Minmum Action Codes Issue 7; May 14	06/09/14	NR/L2/SIG/19608 Iss 6; Jun 11

This document provides Level Crossing Managers (LCMs) and Delivery Unit staff, see RACI in clause 4, with acceptable means of compliance for the inspection of level crossing assets.

Price: D

NR/L2/SIG/19609	Requirements for Colour Light Junction Signalling	Compliance	Replaces
	Issue 1; Oct 07	01/01/08	BP 5400 lss 1; Dec 13

With changes in driving techniques and the need for more intensive use of the network, the rules for signalling junctions have changed and developed. With the object of "one railway, one way" this standard lays down the principles to be followed and states how GK/RT0031 and GK/RT0032 should be interpreted in the light of various national derogations.

Price: D

NR/L2/SIG/19803	Signalling Scope of Work for Switch and Crossing Renewal	Compliance	Replaces
	Projects Issue 2; Aug 08	26/08/08	NR/SP/SIG/19803
			lss 1; Dec 06

This Level 2 document provides clarity of what signalling should be included within the track budget for S&C work and ensures a consistent approach.

Price: C

NR/L2	2/SIG/19807	Prioritisation of Signal Engineering Equipment Defects Issue 3; Jun 10	Compliance 04/09/10	Replaces NR/L2/SIG/19807 Iss 2; Aug 07
TI 121			a sta di a susanta antata a	••••••••••••••••••••••••••••••••••••••

This Level 2 document provides uniform guidance for prioritising signal engineering defects (i.e. work arising from signalling maintenance activities or asset inspection where the task cannot be undertaken at the time it was indentified.)

Price: D

NR/L2/SIG/19809	Business Process for Selection of Point Operating	Compliance	Replaces
	Equipment Issue 2; Sep 16	04/03/17	NR/SP/SIG/19809 Iss E1; Apr 07

This document enables Routes to select the Point Operating Equipment (POE) to meet the company's safety, reliability and performance objectives in line with whole life costs.

Price: C

NR/L2/SIG/19820	Signalling Product Specifiactions Issue 2; Dec 18	Compliance 02/03/2019	Replaces NR/L2/SIG/19820 lss 1; Jun 18

This manual contains Signalling product specifications that define Network Rail customer requirements. Product specifications provide the following benefits:

Signalling products are developed and manufactured to Network Rail requirements;

improved asset compatibility and reliability through the setting of customer requirements to follow the process set out in NR/L2/RSE/0005;
helps manufacturers to understand Network Rail's requirements and gain product acceptance.

Price: C Standard only; Complete, Phone See below for details of modules and individual pricing

NR/L2/SIG/19820/	Title	Issue	Issue Date	Price
C01	Electronic Treadle	1	Jun 2018	D
E01	Combined Alphanumeric Route Indicator	1	Jun 2018	С
E02	Dispatcher Indicator Unit	1	Dec 2018	

SI	G
Level	2

NR/L2/SIG/30003	Engineering Assurance Arrangements for Signalling	Compliance	Replaces
	Engineering Schemes and Services Issue 1; Jun 11	03/09/11	New at Issue 80

This document describes the engineering assurance processes for changes to Signalling Infrastructure or changes to other parts of the railway infrastructure which may impact on the continued safe operation of the signalling system.

Price: C

NR/L2/SIG/30004	CAD Cell Library Issue 2; Jun 10	Compliance 05/06/10	Replaces NR/L2/SIG/30004 Iss 1: Dec 07
		03/00/10	NIVL2/310/30004 133 1, Dec 0/

This document, in support of Company standard NR/SP/SIG/11201, "Signalling design: production", defines the symbols, nomenclature and presentation for use on all CAD signalling circuit diagrams to ensure that the correct information is always conveyed without ambiguity. It specifies the characteristics of the cells and the process for requesting additions and changes to the library. Price: C

NR/L2/SIG/30009	Signalling Principles Handbook Issue 15; Sep 18	Compliance	Replaces
		01/12/18	NR/L2/SIG/30009 lss 14; Jun 18

This document mandates the application of the sections of the Signalling Principles Handbook which is intended to provide instruction and guidance to signalling designers, testers and operators on the application of signalling principles on Network Rail Infrastructure.

Price: C Standard only; Complete, Phone See below for details of modules and individual pricing

NR/L2/SIG/3009/	Title	Issue	Issue Date	Price
C320	Interface between Running Lines and Sidings or Depots	1	Sep 2018	С
C410	Application fo Tail Light Cameras	1	Mar 2010	В
D120	Identification of Primary and Slotted Signals	1	Dec 2007	В
D220	Signal Spacing	1	Dec 2009	С
D225	Former SR Two Thirds Rule	1	Dec 2008	С
D310	Control of Signals	3	Jun 2017	С
D410	Trapping Protection	1	Sep 2009	С
E063	Approach Locking and Train Operated Route Release	1	Mar 2018	С
E120	Replacement Facilities	1	Dec 2008	В
E420	Overrun Detection and Controls	2	Mar 2015	D
E421	Application of Overrun Management	1	Jun 2018	D
E430	Provision of Derailment Detectors	1	Dec 2007	В
E450	Overlap	2	Sep 2018	D
E610	Signalling Principles Handbook - Restoration of Trapping Protection	1	Sep 2009	В
E810	Reasonable Opportunity Assessment for Signalling Alterations	2	Jun 2016	D
F140	Aspect and Indication Proving	1	Sep 2009	В
F210	Application of Banner Signals	2	Jun 2012	В
Z110	Staff Protection Systems	1	Sep 2009	D
Z115	Train Activated Warning Systems	1	Dec 2011	В
Z210	National Deviations and Variations	2	Jun 2016	В
GKRT0039	Semaphore And Mechanical Signalling (Former Railway Group Standard GK/RT0039)	1	Sep 2014	A
GKRT0041	Track Circuit Block (Former Railway Group Standard GK/RT0041)	1	Sep 2014	A
GKRT0042	Absolute Block (Former Railway Group Standard GK/RT0042)	1	Sep 2014	A
GKRT0051	Single Line Control (Former Railway Group Standard GK/RT0051)	1	Sep 2014	А
GKRT0054	Radio Electronic Token Block (Former Railway Group Standard GK/RT0054)	2	Mar 2015	D
GKRT0060	Interlocking Principles (Former Railway Group Standard GK/RT0060)	2	Mar 2015	D
GKRT0061	Shunters Releases, Ground Frames, Switch Panels and Gate Boxes (Former Railway Group Standard GK/RT0061)	1	Sep 2014	A
GKRT0064	Provision of Overlaps, Flank Protection and Trapping (Former Railway Group Standard GK/RT0064)	3	Sep 2018	В
GERT8071	Control Facilities for use during Lineside Signalling Failures	1	Mar 2015	D

NR/L2/SIG/30010

Tracklink 2/HSD2000 Platform Identification Beacon System (PIBS) For Selective Door Operation (SDO) Issue 1; Dec 09

Replaces New at Issue 74

The purpose of this standard is to define Network Rail's role in the operation of the Platform Identification Beacon System (PIBS) that works in conjunction with the "base SDO system" on Class 377 Electric Multiple Units, which, in turn, is based on Global Positioning System (GPS) technology

Price: D

Compliance

06/03/10

Signalling Works Testing Handbook Issue 13; Mar 18

Compliance 02/06/18

Replaces NR/L2/SIG/30014 Iss 12; Dec 16

This document mandates the application of the sections of the Signalling Works Testing Handbook.

It provides instruction and guidance to testers on the procedures and process controls so that new signalling installations, and alterations to existing installations, are independently tested in a manner that confirms:

Compliance with the project Concept Design and Engineering Details, and fitness for purpose before the signalling system is offered for entry into service.

The Signalling Works Testing Handbook has been created to collate together all the documents describing the procedures and process controls for signal works testing.

Price: Phone Standard only; Complete, Phone See below for details of modules and individual pricing

Additional Excel Content Available: Phone

Module	Title	Issue	Issue Date	Price
A100	Selection of Standards for Signalling Testing	01	Sep 2011	В
A110	Signalling Works Testing	04	Sep 2014	D
4210	Design and Testing Processes for Minor or Repetitive Alterations	03	Sep 2014	В
A310	Signalling Testing Processes for Modular S&C Schemes	01	Sep 2014	С
B110	Signalling Works Testing IRSE Licensing Requirements	02	Dec 2011	В
B210	Appointment of Signalling Works Testing Certificate of Competency Authorisers	02	Dec 2011	В
B310	Signalling Works Testing Training and Competence Modules	03	Jun 2012	D
B410	Signalling Works Testing Staff Competence Assessment	02	Jun 2012	D
B510	Project Specific Appointment of Signalling Testers In Charge	03	Sep 2014	С
C110	Testing Strategy	02	Jun 2012	С
C120	Test Plans	03	Sep 2014	D
C210	Acceptance of Testing Planning Documentation	02	Jun 2012	С
C310	Check Marking and Recording on Test Copies	04	Sep 2014	E
C410	Error Reporting	03	Jun 2012	D
C510	Handover for Signalling Works Testing	01	Jun 2012	В
D110	Signalling Works Test Specification and Certificate Requirements	05	Sep 2014	С
D115/DT1-01	Defined Inspection Check - Check for Correct Type	01	Mar 2011	A
D115/DT1-02	Defined Inspection Check - Check for No Damage	02	Jun 2012	А
D115/DT1-03	Defined Inspection Check - Check for Correct Position	01	Mar 2011	A
D115/DT1-04	Defined Inspection Check - Check for Correct Labelling	01	Mar 2011	A
D115/DT1-11	Defined Inspection Check - Check for Correct Commissioning Copies	01	Mar 2011	A
D115/DT2-01	Defined Technical Verification Test - Wire Count	02	Jun 2012	А
D115/DT2-02	Defined Technical Verification Test - Continuity Test	02	Jun 2012	A
D115/DT2-11	Defined Technical Verification Test - SSI Plug Coupler Verification	01	Mar 2011	A
D115/DT2-15	Defined Technical Verification Test - Changeover Preparation Check	01	Jun 2012	A
D115/DT2-21	Defined Technical Verification Test - Recovery Identification Check	02	Jun 2012	A
D115/DT2-22	Defined Technical Verification Test - Wiring Recoveries	03	Sep 2014	А
D115/DT3-01	Defined Function Test - Power Supply Tests	02	Jun 2012	A
D115/DT3-11	Defined Function Test - Relay Circuitry Set to Work Test	01	Mar 2011	A
D115/DT3-12	Defined Function Test - Circuit Function Test	04	Mar 2018	A
D115/DT3-13	Defined Function Test - Strap and Function Test	04	Mar 2018	A
D115/DT3-14	Defined Function Test - Test for Timers Adjusted and Sealed	01	Mar 2011	A
D115/DT3-21	Defined Function Test - SSI TFM Exercise Test	01	Mar 2011	A
D115/DT3-51	Defined Function Test - Point Local Function Tests	02	Sep 2014	A
D115/DT3-52	Defined Function Test - Point Current and Motor Timer Cut-Off Tests	02	Sep 2014	A
D115/DT3-61	Defined Function Test - Busbar Earth Tests	01	Mar 2011	A
D115/DT3-62	Defined Function Test - Earth Electrode Test	01	Jun 2012	A
D115/DT4-01	Defined Correspondence Test - Point Control, Detection and Correspondence Tests	02	Sep 2014	A
D115/DT5-01	Defined Changeover Technique - Testing Led Changeover	03	Mar 2018	A
D115/DT5-02	Defined Changeover Technique - Construction Led Changeover	03	Mar 2018	A
D120/TS3-01	Cable Signalling Works Test Specification	03	Sep 2014	В
D120/TS4-01	Equipment Housing Signalling Works Test Specification	02	Sep 2014	A
0120/TS5-01	DC Track Circuit Test Specification	03	Jun 2012	В
D120/TS5-05	Diode Track Circuit Signalling Works Test Specification	03	Sep 2014	A
D120/TS5-11	EBI Track 200 TI21 Track Circuit	03	Dec 2011	A
D120/TS5-21	AC Double Rail Track Circuit Signalling Works Test Specification	03	Sep 2014	A
D120/TS5-22	AC Single Rail Track Circuit Signalling Works Test Specification	03	Sep 2014	A
D120/TS5-23	AC VT1 (SP) Track Circuit Signalling Works Test Specification	03	Sep 2014	A
D120/TS5-31	FS2600 Track Circuit Signalling Works Test Specification	03	Sep 2014	С
D120/TS5-41	HVI Track Circuit Signalling Works Test Specification	03	Sep 2014	В

Module	Title	Issue	Issue Date	Price
D120/TS5-51	Track Circuit Interrupter Signalling Works Test Specification	04	Sep 2014	A
D120/TS5-62	Thales AzLM Axle Counter Data Link Test Specification	01	June 2012	A
D120/TS5-65	Frauscher RSR123 Wheel Sensor Signalling Works Test Specification	01	Sep 2014	A
D120/TS5-66	Frauscher FAdC Axle Counter Evaluator System Signalling Works Test Specification	01	Sep 2014	В
D120/TS5-67	Frauscher Axle Counter Communications System Signalling Works Test Specification	01	Sep 2014	В
D120/TS5-71	Siemens AzSM Axle Counter Signalling Works Test Specification	03	Sep 2014	В
D120/TS5-72	Siemens ACM 100 WSD Wheel Detector Signalling Works Test Specification	02	Sep 2014	В
D120/TS5-73	Siemens ACM 100 Axle Counter System Test Specification	01	Dec 2012	В
D120/TS5-74	Siemens ZPD43 Wheel Detector and Trackside Connection Box Signalling Works Test Specification	01	Sep 2014	В
D120/TS5-75	Siemens Az S 350 U Axle Counter Evaluator System Signalling Works Test Specification	01	Sep 2014	С
D120/TS5-81	GETS Treadle System Test Specification	01	Dec 2016	В
D120/TS5-91	Physical Dimensions Track Circuit Test Specification	04	Dec 2012	А
D120/TS5-95	Mechanical Treadle Signalling Works Test Specification	02	Sep 2014	A
D120/TS5-99	Generic Axle Counter Physical Dimensions Signalling Works Test Specification	01	Sep 2014	А
D120/TS6-01	Point End Inspection and Mechanical Set Up Handover Specification	01	Sep 2014	А
D120/TS6-11	Mechanically Operated Point End Signalling Works Test Specification	03	Dec 2016	В
D120/TS6-21	Point Machine Signalling Works Test Specification	02	Dec 2016	В
D120/TS6-31	Rail Clamp Point Lock (RCPL) Test Specification	03	Mar 2018	В
D120/TS6-35	In Bearer Clamp Lock (IBCL) Test Specification	02	Dec 2016	В
D120/TS6-61	HPSS Signalling Works Testing Specification	01	Mar 18	С
D120/TS7-01	Filament or LED Type Signal Signalling Works Test Specification	02	Sep 2014	В
D120/TS7-11	Semaphore Signal Signalling Works Test Specification	02	Sep 2014	А
D120/TS7-31	Siemens Application Filament Signal Test Specification	01	Dec 2012	A
D120/TS7-51	Signage Signalling Works Test Specification	02	Sep 2014	A
D120/TS7-91	Inspection to SSF and Signal Signalling Works Test Specification	02	Sep 2014	В
D120/TS8-01	AWS Signalling Works Test Specification	05	Mar 2018	В
D120/TS8-11	TPWS (Standard Fitment) Signalling Works Test Specification	04	Sep 2014	С
D120/TS8-12	TPWS (SPOSS) Signalling Works Test Specification	04	Sep 2014	В
D120/TS8-21	ATP Beacon / Loop (GWML) Test Specification	01	Dec 2012	В
D120/TS8-25	ATP Loop (Chilterns) Test Specification	01	Dec 2012	A
D120/TS8-31	TASS Balise Test Specification	01	Jun 2012	A
D120/TS9-01	Operator's Control / Indication Panel	02	Mar 2018	A
D120/TS10-01	Mechanical Signal Box Test Specification and Checklist	03	Dec 2016	В
D120/TS10-10	Block Systems Test Specification	01	Mar 2012	В
D120/TS11-01	Control Tables and Principles Testing Test Specification	02	Sep 2014	A
D120/TS12-01	SSI Central Interlocking Test Specification	01	Jun 2012	D
D120/TS12-02	SSI Data Link Test Specification	01	Jun 2012	С
D120/TS12-04	SSI Technician's Terminal Test Specification	01	Jun 2012	D
D120/TS12-05	SSI to VDU based SCS Integration Test Specification	01	Dec 2012	В
D120/TS13-01	Train Describer (TD) Test Specification	01	Dec 2012	С
D120/TS13-11	Reed FDM System Test Specification	01	Jun 2012	В
D120/TS13-21	TDM Remote Control System Test Specification	01	Dec 2012	A
D120/TS13-51	Panel Multiplexer (PMUX) System Test Specification	01	Dec 2012	A
D120/TS13-61	CCTV System Test Specification	01	Jun 2012	В
D120/TS13-71	Hot Axle Box Detector (HABD) System Test Specification	01	Dec 2012	A
D120/TS14-01	Automatic Half Barrier Crossing (AHBC) Test Specification	02	Sep 2010	D
D120/TS14-02	Automatic Barrier Crossing Locally Monitored (ABCL) Test Specification	02	Sep 2010	D
D120/TS14-03	Automatic Open Crossing Locally Monitored (AOCL) Test Specification	02	Sep 2010	D
D120/TS14-04	Miniature Stop Light Crossing (MSL) Test Specification	02	Sep 2010	D
D120/TS14-05	Manually Controlled Barriers (MCB) Test Specification	02	Sep 2010	D
D120/TS14-21	Test a Manually Controlled Barrier Crossing (MCB-OD) [4 Barrier]	02	Dec 2016	F
D120/TS14-81	Test an Obstacle Detector RADAR	02	Dec 2016	A
D120/TS14-82	Test an Obstacle Detector LIDAR	02	Dec 2016	В
D120/TS14-83	Level Crossing Appello Sounders	01	Mar 2018	A
D120/TS15-01	Staff Protection Device / System	01	Dec 2011	A
D120/TS15-10	Operator's Control Unit	01	Dec 2011	А
D120/TS16-01	Scheme Plan Verification Test Specification	01	Dec 2012	А
D120/TS17-01	Integration Testing - Relay Through Circuit Test Specification	02	Mar 2018	A
D120/TS17-02	Integration Testing - SSI Module Test Specification	01	Dec 2012	А
D120/TS17-51	Integration Testing - Correspondence Test Specification	01	Dec 2012	А
	Integration Testing – Supplementary Tests Test Specification	01	Dec 2012	A
D120/TS17-61				

Module	Title	Issue	Issue Date	Price
F110	The Verification and Validation of Relay Based Interlockings	02	Sep 2014	E
F120	The Verification and Validation of Western Region E10,000 Relay Interlockings	01	Sep 2014	D
F210	The Verification and Validation of Electronic Interlockings	01	Sep 2014	Е
G110	Signalling Non-Conceptual Works and Emergency Testing	01	Sep 2011	С
G130/A&R01	Temporary Alteration to Point Detection	01	Sep 2011	А
G130/A&R02	Temporary Alteration to Track Circuit Bonding	01	Sep 2011	А
G130/A&R03	Temporary Single Railing of 50Hz AC Double Rail Track Circuits	01	Sep 2011	А
G130/A&R04	Temporary Alteration to Signal Proving	01	Sep 2011	А
G130/A&R05	Temporary Alteration to Ground Frame Proving	01	Sep 2011	А
G130/AP51	Install a TPWS Filter Module	01	Sep 2011	А
G130/EL51	Install a Track Circuit Relay Counter	01	Sep 2011	А
G130/EL52	Install a Varistor Surge Protector	01	Sep 2011	А
G130/EL53	Convert PIN Code 202 (Style QS1) Relay and Plugboard to PIN Code 201 (Style QS2) Relay and Plugboard	01	Jun 2012	A
G130/SG51	Fitment of LED DCIs	01	Sep 2011	А
G130/SG52	Fitment of LED MSLs	01	Sep 2011	А
G130/SG53	Fitment of LED Level Crossing Road Traffic Lights	01	Sep 2011	А
G130/SS51	Install a New or Replacement SSI LDT Filter	01	Sep 2011	А

NR/L2/SIG/30015	Specification for Station, Footpath, Bridleway, and User	Compliance	Replaces
	Worked Level Crossings Issue 1; Mar 10	05/06/10	New at Issue 75

This specification provides the preferred layouts for renewal of crossings as defined in the Scope, and is applicable to new crossings or those assets that are to be renewed during maintenance works. The standard guides the installer/maintainer on how to position equipment based on regulation and the latest human factors research.

Price: E

NR/L2/SIG/30017	Requirements for Level Crossings Issue 2; Sep 11	Compliance	Replaces
		03/09/11	NR/L2/SIG/30017 Iss 1; Sep 09

This document mandates the requirements for the design, construction, inspection, maintenance, operation and decommissioning of level crossings.

Price: C Standard only; Complete, E See below for details of modules and individual pricing

NR/L2/SIG/30017/	Module	Issue	Issue Date	Price
Module D	Telephone Systems at Level Crossings	1	Sep 09	В
Module F	Track and Electrification Systems at Level Crossings	1	Sep 09	A
Module G	Level Crossing Geometry and Surfaces	1	Sep 09	В
Module H	Lighting and CCTV Systems at Level Crossings	1	Sep 09	В
Module J	Construction, Testing and Commissioning of Level Crossings	1	Sep 09	A
Module K	Operation, Maintenance and Inspection of Level Crossings	1	Sep 09	В
Module L	Change of Legal Status and Decommissioning of Level Crossings Following Closure	1	Sep 09	A

NR/L2/SIG/30019	Process for Closing or Downgrading Public Level Crossings	Compliance	Replaces
	Issue 1; Sep 10	04/09/10	New at Issue 77

The purpose of yijs standard is to define the process for public level crossing closure or downgrade through provision of all relevant information and formal consultation of interested parties. This will enable the provision of an accurate remit for the renewal, closure or reclassification of public level crossings.

Price: B

NR/L2/SIG/30021	Alterations to Authorised Line Speeds Issue 2; Sep 11	Compliance	Replaces
		03/03/11	NR/L2/SIG/30021 Iss 1: Aug 08

The purpose of this standard is to set out the process requirements prior to making alterations to Authorised Line Speeds. The aim is to provide a consistent means of managing such changes so that the risk to passengers, the workforce and public is reduced so far as is reasonably practicable. It also defines the documentation to be produced and retained of the considerations made and decisions taken in the process. Price: D

NR/L2/SIG/30027	Product Specification - Plug Couplers for Connection of	Compliance	Replaces
	Cables to Lineside Signalling Equipment Issue 2; Dec 10	04/12/10	NR/L2/SIG/30027 Iss 1; Sep 09

This specification has been created to identify a standardised family of accepted plug coupler products that can be selected for use on future signalling schemes.

Price: C

4.20 SIGNAL	ENGINEERING		SI Leve
NR/L2/SIG/30035	Signalling Scheme Plan Technical Approval Process Issue 3; Jun 12	Compliance 01/09/12	Replaces NR/L2/SIG/30035 lss 2; Sep 1 ²
	es the Review and Sign Off process to be adopted in respect of all Si he functionality of signalling installations on Network Rail Managed in		lans that make alterations or
NR/L2/SIG/30036	Intelligent Infrastructure Management - Data Logging Specification Issue 1; Jun 09	Compliance	Replaces RT/E/P/11305 Iss 1; Feb 03 RT/E/S/11304 Iss 1; Feb 03
	a logging, which replaces both NR/SP/SIG/11304 and NR/SP/SIG/11 ad includes the required interface for the Network Rail Data Managen		sting Non-Compliances pending
NR/L2/SIG/30038	Supplementary Audible Warning Devices (AWDs) at Footpath and Bridleway Level Crossings Protected by a Whistle Board Issue 1; Jun 16		Replaces New at Issue 100
(AWD) for use at foot	es the application constraints and describes the operating characteris path and bridleway level crossings protected by a whistle board. It er ementary AWD where it can provide a safety benefit.		, .
NR/L2/SIG/30050	Signalling Power Circuit Principles Issue 1; Dec 08	Compliance 06/06/09	Replaces New at Issue 70
	the requirements on designers, suppliers, installers and testers of fur as the need for the designer of the functional circuits to agree load re- bution system.		
NR/L2/SIG/30060	Product Specification for AzLM Axle Counter Cable Issue 3; Mar 12	Compliance 02/06/12	Replaces NR/L2/SIG/30060 lss 2; Sep 1
Manufacturers should	ard is to clearly define to cable manufacturers the construction and p d therefore submit evidence intended to demonstrate compliance with rovides background information to Signalling Designers, Signalling In	n this standard whe	n seeking Network Rail Product
NR/L2/SIG/30070	Signalling of Modular Switch and Crossing Renewals Issue 1; Jun 09	Compliance 06/06/09	Replaces New at Issue 72
This standard details fabricated, modular te Price: D	the signalling processes to be followed when planning and implement echniques.	nting a switch and c	crossing renewal using the pre-
NR/L2/SIG/30080	Axle Counter System – Operational and safety principles Issue 1; Sep 09	Compliance 05/12/09	Replaces New at Issue 73 NR/SP/SIG/10129 Iss 2; Apr 0
provisions for enginee	the operational rules and safety principles for axle counter systems i ering work and for trains which may fail to count correctly. The stand r responsibilities and identifies the core procedural steps to be enforce	ard includes details	s of the core functionality to enable
NR/L2/SIG/30081	Axle Counter System Design Principles & Generic Application Rules Issue 1; Sep 09	Compliance 05/12/09	Replaces New at Issue 73 See below
This standard details	G/10129 Iss 2; Apr 06, NR/GN/SIG11900 Iss 1; Apr 06, NR/GN/SIG1 Network Rail's generic application rules for axle counter systems and e physical attributes that the system should have and technical applie	d the fundamental of	

NR/L2/SIG/30097/001 Modular Signalling Handbook Issue 3; Apr 14

This Level 2 standard introduces Modular Signalling and mandates use of module NR/L2/SIG/30097/001 Modular Signalling Handbook when developing and implementing a Modular Signalling Scheme.

Price: D Standard only; Complete, Phone

See below for details of modules and individual pricing

L2/SIG/30097/	Title	Issue	Issue Date	Price
АррА	Appendix A: System Architecture	3	Apr 2014	С
АррВ	Appendices B and B1: System Components	3	Apr 2014	С
АррС	Appendix C: System Functionality	3	Apr 2014	D
AppD	Appendix D: Non-functional Requirements	3	Apr 2014	С
AppD1	Appendix D1: Ergonomic Requirements	2	Jun 2012	С
AppE	Appendix E: Maintenance	3	Apr 2014	С
AppF	Appendix F: Statement of Application & Compliance	2	Apr 2014	Phone
AppG	Appendix G: Governance and Procurement	2	Jun 2012	С
АррН	Appendix H: GRIP Stages 1 and 3 - Feasibility Assessment and Requirements Analysis	3	Apr 2014	D
AppH1	Appendix H1: Implementation and Commissioning Planning	3	Apr 2014	С
AppH2	Appendix H2: Implementation and Commissioning Outline Designs	3	Apr 2014	D
AppH3	Appendix H3: Scheme Design Guidance	3	Apr 2014	D
AppH4	Appendix H4: Signal Overrun Risk Assessment	3	Apr 2014	С
AppH5	Appendix H5: Equipment and Drawing Identification	2	Jun 2012	С
Appl	Appendix I: GRIP Stage 4 - Preliminary Scheme Design	3	Apr 2014	С
AppJ	Appendix J: GRIP Stage 5 - Signalling Detailed Design	3	Apr 2014	С
АррК	Appendix K: Verification and Validation (Testing)	2	Jun 2012	С
AppL	Appendix L: GRIP Stage 6 - Installation and Commissioning	2	Jun 2012	С
АррМ	Appendix M: Hand Back to Operations & Maintenance (GRIP Stage 7 & 8)	2	Jun 2012	D
AppN	Appendix N: Non-signalling Designs	2	Jun 2012	В
АррО	Appendix O: Assurance	2	Jun 2012	В

NR/L2/SIG/30099	Mechanical Locking Handbook Issue 1; Jun 12	Compliance	Replaces
		01/12/12	NR/L3/SIG/SG0190 Iss 2; Sep 11

The purpose of this Handbook is to consolidate processes and requirements relating to the maintenance and overhaul of mechanical signalling equipment into one place. These processes and requirements are currently contained in various standards and some requirements have yet to published in an appropriate document.

Price: B Standard only; Complete D Additional Excel Content Available: Phone See below for details of modules and individual pricing

Module	Title	Issue	Issue Date	Price
005	Mechanical Locking: Process & Management	1	Jun 2012	В
010	Mechanical Locking: Lever Frame Overhaul – 10 Yearly Periodic Activity	1	Jun 2012	A
011	Mechanical Locking: Electrical Locking Equipment Overhaul - 7 Yearly Activity	1	Jun 2012	A
091	Mechanical Locking: Replace an Annette's Key	1	Jun 2012	A
092	Mechanical Locking: Replace an Annette's Lock	1	Jun 2012	A
093	Mechanical Locking: Replace a Token Keys	1	Jun 2012	A
094	Mechanical Locking: Replace a Token Lock	1	Jun 2012	A

NR/L2/SIG/50010	Methodology for the Demonstration of Electrical	Compliance	Replaces
	Compatibility with Train Detection System in use on Non-	26/08/08	NR/L2/SIG/50010
	Electrified Lines Issue 2; Aug 08		lss 1; Dec 07

The methodologies provided in these documents apply to rolling stock manufacturers and infrastructure maintenance project managers, who are providing the EMC safety case with respective parts of Network Rail controlled infrastructure as part of the acceptance process.

Price: E

NR/L2/SIG/50019	Control of the Issue of S & T Keys from Unipart Rail	Compliance	Replaces
	Issue 4; Mar 12	03/03/12	NR/L2/SIG/50019 lss 3; Sep 10

To explain the agreed process between Network Rail and Unipart Rail for control of S&T key issue. To control the issue of S&T keys allowing access to operational signalling and telecoms equipment so that only competent people can access sites and minimise risk to the operational railway.

Price: B



SIG

Compliance

Replaces NR/L2/SIG/30097 Iss 2: Jun 12

01/06/14

4.20 SIGNAL E	NGINEERING		SIG Level 2
NR/L2/SIGELP/27408	Product Specification for Signalling Power Distribution Cables Issue 3; Mar 17	Compliance 03/06/17	Replaces NR/L2/ELP/27408 lss 2; Jun 15
This specification defin signalling systems.	es cable construction and performance requirements for signalling	g power distribution	cables to be used in railway
Price: C			
NR/L2/SIGELP/27409	Product Specification for Functional Supply Points (FSP) Issue 2; Jun 15	Compliance 06/06/15	Replaces NR/L2/ELP/27409 lss 1; Dec 11
	Is the product manufacturers requirements for Class I and Class I or use within railway infrastructure signalling power distribution sys		oint (FSP) switchgear assemblies
Price: D			

Price: D

NR/L2/SIGELP/27410	Specification for Class II Based Signalling Power Distribution	Compliance	Replaces
	Systems Issue 2; Jun 15	06/06/15	NR/L2/ELP/27410 Iss 1; Dec 11

This document specifies the requirements for the design, installation and testing of Class II based signalling power distribution systems on Network rail managed infrastructure. This specification also includes requirements for introducing Class II equipment into legacy signalling power distribution systems to provide fault protection.

Price: D

NR/L2/SIGELP/27416 Alterations to Signalling Power Systems Issue 1; Mar 17	Compliance	Replaces
	03/06/17	New at Issue 98

This standard defines the functional and electrical requirements to be applied when undertaking alterations to existing Signalling Power Systems (SPSs).

Price: E

NR/L2/SIGELP/27417	Signalling Power Distribution Diagrams Issue 1; Dec 15	Compliance	Replaces
		05/03/16	Now at Issue 08

This standard sets out the detailed requirements for the provision, management and maintenance of signalling power supply network drawings and associated documentation, to enable safe isolations for any purpose, including:

- Stage work;
- Entry into service; .
- Operational planning;
- Maintenance; .
- . Fault finding;
- Signalling possession planning;
- Emergency shutdown works;
- Recoveries. •

Price: D Standard only; Complete E See below for details of modules and individual pricing

NR/L2/SIGELP/27417	Title	Issue	Issue Date	Price
MOD A	Requirements for Technical Content of Each Type of Schematic	1	Dec 2015	D
MOD B	Guidance on Arrangement and Presentation of Drawings	1	Dec 2015	В
MOD C	CAD Cell Symbol Library – EP Low Voltage Operational Equipment	1	Dec 2015	С

NR/L2/SIGELP/27418	Design, Installation and Testing of Earthing in Signalling	Compliance	Replaces
	Power Systems Issue 1; Sep 15	05/09/15	New at Issue 97

This specification details the design, installation, construction, testing and commissioning requirements for safety earthing systems to limit touch voltage potentials on exposed conductive parts forming part of signalling power systems, to meet the requirements of BS EN 50122-1.

Price: D Standard only; Complete E See below for details of modules and individual pricing

NR/L2/SIGELP/27418	Title	Issue	Issue Date	Price
MOD A	Earth Electrode Installation Process	1	Sep 2015	В
MOD B	Earth Mat Installation Process	1	Sep 2015	А
MOD C	Template Earthing Construction Drawings	1	Sep 2015	D
MOD D	Earthing Testing Methods	1	Sep 2015	А
MOD E	RDU Scanner Selection	1	Sep 2015	А

NR/L2/SIGELP/27419	Product Specification for Distribution Interface Transformer	Compliance	Replaces
	Assemblies (DITA) for Signalling Power Distribution Systems	06/06/15	New at Issue 96
	Issue 1; Jun 15		

This specification defines the requirements for the design, installation, integration and testing of distribution interface transformer assemblies (DITA) into Network Rail managed infrastructure.

4.20 SIGNAL ENGINEERING	SIG

G Level 3

NR/L2/SIGELP/27421 Product Specification - Flexible Conduits for Class II Based Compliance Replaces Signalling Power Distribution Systems Issue 1; Jun 15 06/06/15 New at Issue 96

This specification defines the requirements for flexible insulating conduits to be used in Class II based signalling power distribution systems. Price: B

NR/L2/SIGELP/27422	Product Specification - Cable Glands for use in Class II Based	Compliance	Replaces
	Signalling Power Distribution Systems Issue 1; Jun 15	06/06/15	New at Issue 96

This specification defines the requirements for glands suitable for flexible insulating conduits to be used in Class II based signalling power distribution systems.

Price: B

NR/L2/SIGELP/27423	Product Specification for Connectors and Joints for	Compliance	Replaces
	Signalling Power Cables Issue 1; Sep 15	05/09/15	New at Issue 97

This specification details the performance, construction and test requirements for connectors and joints suitable for connecting armoured and unarmoured power cables, used in signalling power distribution systems.

Price: C

NR/L2/SIGELP/27501	Temporary Insulating Covers for Network Rail Signalling	Compliance	Replaces
T.	Location Cases Issue 1; Dec 16	04/03/17	New at Issue 102

The standard defines the requirements for an electrically insulating temporary insulating cover for Network Rail signalling location cases which will assist in promoting electrical safety to align with the Electricity at Work Regulations 1989, specifically by preventing persons touching the external metalwork of a location case which may have an unsafe touch potential under certain circumstances.

Price: B

NR/L2/SIGELP/27725	Insulation Monitoring and Fault Location Systems for Use on	Compliance	Replaces
	Signalling Power Systems Issue 1; Mar 17	03/06/17	New at Issue 103

This standard defines Network Rail's requirements for Insulation Monitoring Devices/Systems (IMDs) and Insulation Fault Location Systems (IFLSs).

Price: D

NR/L2/SIGELP/30007	Product Specification for Power Transformers for Signalling	Compliance	Replaces
	Systems Issue 3; Jun 15	31/12/15	NR/L2/SIG/30007 Iss 2; Dec 11

This specification defines the requirements for signalling functional supply point (FSP) isolating transformers and any intermediate transformers used to power signalling loads. The primary function of this specification is to clearly define to manufacturers the minimum performance requirements that need to be achieved for product acceptance to be considered. The secondary function of this specification is to provide background information to Electrical power designers, Signalling designers, Signalling installers and Signalling maintainers.

Price: D

NR/L2/SIGELP/50000	Safe Working and Maintenance on or near Signalling Power	Compliance	Replaces
	Distribution Equipment above 175 Volts Issue 3; Mar 17	03/06/17	See below

Replaces: NR/GN/ELP/27318 Iss 1; Apr 07, NR/L2/SIGELP/50000 Iss 2; Dec 16

This standard describes the minimum requirements for working on or near signalling power distribution equipment above 175 Volts on Network Rail managed Infrastructure, which includes:

Safe working practices.

Maintenance and testing requirements.

Active fault and defect management.

This standard describes the means of compliance with the requirements of the Electricity at Work Regulations 1989 when working on or near signalling power supplies. This has been written in accordance with HSE publication HSG85 - Electricity at Work Safe Working Practices (3rd Edition).

Price: D Standard only; Complete, E See below for details of modules and individual pricing

NR/L2/SIGELP/50000	Title	Issue	Issue Date	Price
BRIEFING	Briefing	1	Dec 2016	D
MOD A	Inspection and Maintenance Periodicities (including risk based maintenance criteria) for Signalling Power Distribution Equipment above 175 Volts	1	Dec 2016	В

SIG Level 3

Level 3

NR/L3/SIG/10046SINCS (Signalling) For Network Rail Fault ManagementComplianceReplacesIssue 1; Mar 1129/05/11NR/GN/SI

NR/GN/SIG/18301 Iss 2; Aug 08 NR/L3/SIG/SG0165 Iss 2; Aug 07

To provide a consistent method of data entry to SINCS. Records should be

- Accurate
- Auditable

• Cross referenced to other documentation.

Complete and that it addresses both immediate and underlying deficiencies.

This supports Railway Group Standard GE/RT8106 – Management of Safety Related Control, Command and Signalling (CCS) System Failures

Price: B

NR/L3/SIG/10064	General Instructions to Staff Working on S & T Equipment Issue 7; Sep 18	Compliance 01/12/18	Replaces NR/L2/SIG/10064 Iss 6; Mar 18

This Handbook covers personal safety issues and the essential features of S&T equipment. The handbook also includes information not covered by the Rule Book which is necessary for any S&T staff involved in lineside or technical work.

Price: Phone

NR/L3/SIG/10120	Automated Route Setting Specification Issue 1; Jun 08	Compliance	Replaces
		01/09/08	New at Issue 68

The purpose of this product specification is to define the system requirements and operating rules for Automatic Route Setting in conjunction with VDU control systems

Price: D

NR/L3/SIG/10661	Signalling Maintenance Task Intervals Issue 17; Sep 18	Compliance	Replaces
		01/12/18	NR/L3/SIG/10661 Iss 16; Mar 18

The purpose of this document is to set the safety and performance intervals applicable for carrying out signalling maintenance tasks and tests. The intervals shown are intended to maintain the designed safety and reliability by detecting and correcting deficiencies to signalling infrastructure before there is deterioration or failure.

Price: D

NR/L3/SIG/10663	Signal Maintenance Specifications Issue 9; Sep 18	Compliance	Replaces
		01/12/18	NR/L3/SIG/10663 Iss 8; Mar 18

This L3 document contains the Network Rail Signal Maintenance Specifications (NR/SMS) that are the default maintenance regime for signalling assets on Network Rail Infrastructure.

Price: D Complete, Phone See below for details of modules and individual pricing

Part	Title	Issue	Issue Date	Price
А	General	10	Sep 2018	D
В	Tests	11	Sep 2018	Phone
С	Tasks	13	Sep 2018	Phone
D	Annual Level Crossing Tests	9	Sep 2018	Phone
E	Assets not Owned by signalling	6	Sep 2018	E
L	Local Instructions	4	Sep 2018	Phone
R	Maintenance Record Cards	8	Sep 2018	Phone
Т	Telecom Assets	5	Sep 2018	D
Z	Reference Values	10	Sep 2018	D
Appendix	Appendices	6	Mar 2018	Phone

This standard contains an additional PowerPoint Briefing

NR/L3/SIG/10665	Reliability Centred Maintenance of Signalling Equipment	Compliance	Replaces
	Issue 16; Sep 18	01/12/18	NR/L3/SIG/10665 lss 15; Mar 18

This document contains the prerequisites, allowing Reliability-Centred Maintenance to be implemented on signalling equipment as an alternative to the default maintenance regime.

NR/L3/SIG/11231 Signalling Maintenance Testing Handbook (NR/SMTH)

Issue 12; Sep 18

Compliance 01/12/18 Replaces NR/L3/SIG/11231 Iss 11; Mar 18

The SMTH provides a maintenance testing regime for the replacement or installation of signalling equipment that does not affect the application logic of the system, or the controls of the system that have previously been tested to signal works testing specifications

Price: D Standard only; Complete, Phone

See below for details of modules and individual pricing

Section	Title	Issue	Date	Price
Part 01	Reference Documents & Definitions	3	Sep 2018	В
Part 02	SMT Process	5	Sep 2018	D
Part 03	Defined Checks & Tests	5	Sep 2018	E
Part 04	Test Plans	10	Sep 2018	Phone
Part M04	Missing Test Plans	7	Sep 2018	E
Part 05	Failure Investigation	11	Sep 2018	Phone
Part 06	Telecom Test Plans	2	Sep 2018	С
Part 07	Pre Planned Testing	4	Sep 2018	E

NR/L3/SIG/11303	Signalling Installation Issue 7; Dec 16	Compliance 04/03/17	Replaces NR/L3/SIG/11303 Iss 6; Mar 12

This standard requires that any installation of signalling equipment on Network Rail Managed Infrastructure provides:

· An operationally safe installation of new or altered systems and equipment, with safe interfaces between systems;

· That safe methods of work are adopted, with safe interfaces between all parties involved or affected;

• A correct and consistent interpretation of design detail;

• A neat and tidy appearance;

• Compliance with the client's specified requirements, so that the installation is dependable, fit for purpose and free from defect;

• Adequate testability; and

• Safe and easy maintenance.

Price: E Standard only; Complete, Phone

See below for details of modules and individual pricing

Reference	Title	Issue	Issue Date	Price
1B05	Safety: Introduction	2	Sep 2010	С
1D05	Electrical Wiring: Installation Diagrams and Symbols	2	Sep 2010	D
1D10	Electrical Wiring: Wires and Cables	2	Sep 2010	В
1D15	Electrical Wiring: Wiring Up and Termination	2	Sep 2010	С
1D20	Electrical Wiring: Alterations to an existing installation	2	Sep 2010	С
1D25	Electrical Wiring: Stagework Techniques	2	Sep 2010	В
1H05	Tools and Techniques: Wire Connections and Crimping	2	Sep 2010	D
1H10	Tools and Techniques: Stripping Wires and Cables	2	Sep 2010	В
1H15	Tools and Techniques: Soldering	2	Sep 2010	В
1H20	Tools and Techniques: Wire Wrapping	2	Sep 2010	А
1H25	Tools and Techniques: Torque Wrenches	2	Sep 2010	А
1M01	Labelling: Safety Signs	2	Sep 2010	В
1M05	Labelling: Wires and Cables	2	Sep 2010	С
1M10	Labelling: Internal Equipment	2	Sep 2010	А
1M20	Labelling Balises for TASS	2	Sep 2010	В
1Q05	Fixings: Nuts, Bolts, Screws, Washers, etc.	2	Sep 2010	С
1U10	Pre-commissioning Work: Setting up and Quality Checks	2	Sep 2010	В
1X05	General Advice: Good Housekeeping Practice	2	Sep 2010	В
1X10	General Advice: Common Pitfalls	2	Sep 2010	А
2A10	Cabling: Jointing and Termination	2	Sep 2010	С
2C05	Relays: Basic Principles	3	Mar 2011	В
2C10	Relays: Plugboard Configuration	2	Sep 2010	A
2E05	Equipment Rooms: Equipment and Wiring Practice	2	Sep 2010	С
2F05	Signal Boxes and Ground Frames: Electrical Equipment	2	Sep 2010	С
2F10	Signal Boxes: Lever Locks and Contacts	2	Sep 2010	С
2G05	Locations: Construction	5	Dec 2016	С
2G10	Locations: Fitting Out	2	Sep 2010	С
2J01	Power and Earthing: Electrical Safety	2	Sep 2010	С
2J05	Power and Earthing: Power Supplies	2	Sep 2010	A
2K05	Batteries: Primary Cells	2	Sep 2010	В
2K10	Batteries: Secondary Cells	2	Sep 2010	В
2M05	Signals: General	2	Sep 2010	С
2M10	Signals: Signals Not in Use	3	Dec 2016	В
2M15	Signals: Signs and Boards	2	Sep 2010	С
2P01	Track Circuits: Definitions	2	Sep 2010	В

Reference	Title	Issue	Issue Date	Price
2P05	Track Circuits: General	2	Sep 2010	С
2P10	Track Circuits: Rail Terminations	2	Sep 2010	В
2P15	Track Circuits: Bonding	2	Sep 2010	С
2P20	Track Circuits: DC	2	Sep 2010	В
2P25	Track Circuits: DC High Sensitivity	2	Sep 2010	В
2P30	Track Circuits: Jointless Track Circuits	2	Sep 2010	A
2P35	Track Circuits: Aster 'U' and SF15 Types	2	Sep 2010	В
2P40	Track Circuits: EBI Track 200 TI21 Types	2	Sep 2010	В
2P45	Track Circuits: Reed (Jointed) Type	2	Sep 2010	В
2P60	Track Circuits: Westinghouse Quick Release Type	2	Sep 2010	В
2Q05	Train Detection: Treadles: Silec Type	2	Sep 2010	С
2S05	Points: General	2	Sep 2010	С
2S10	Points: Electric Point Machines	2	Sep 2010	С
2S20	Points: Detection	2	Sep 2010	С
2S25	Points: Train Operated Point Systems	1	Mar 2011	В
2U05	Train Warning and Protection Systems: Automatic Warning System (AWS)	3	Dec 2010	С
2U15	Train Warning and Protection Systems: Train Stops	2	Sep 2010	Α
2W05	Electronic Equipment: General	2	Sep 2010	В
2W10	Electronic Equipment: SSI and IECC Systems	3	Sep 2010	В
2X05	Level Crossings: Road Traffic Signals	2	Sep 2010	В
2X10	Level Crossings: Lifting Barrier Machines (BR 843 Mks 1 & 2)	2	Sep 2010	В
2X15	Level Crossings: CCTV	2	Sep 2010	В
2Y05	Balises: TASS Balise	2	Sep 2010	С

NR/L3/SIG/11761	Handbook for EBI Track 200 Audio Frequency Track Circuit	Compliance	Replaces
	Issue 5; Dec 17	03/03/18	NR/L3/SIG/11761 lss 4; Dec 15

This Level 3 standard mandates the application of the sections of EBI Track 200 Handbook which is intended to provide instruction and guidance to signalling designers, installers, maintainers and trainers on the application of EBI Track 200 on Network Rail Infrastructure in order to achieve the requirements of NR/SP/SIG/11752.

Price: C Standard only; Complete, Phone

See below for details of modules and individual pricing

Module	Title	Issue.	Issue Date	Price
L0_A010	Network Rail EBI Track 200 Application Manual	3	Dec 17	F
L1_B010	EBI Track 200 TI21 Audio Frequency Track Circuit - Technical Manual	5	Jan 15	Phone
L1_B020	EBI Track 200 TI21 Audio Frequency Track Circuit - Single Rail Application	4	Mar 14	E
L2_C010	EBI Track 200/300/400 Application Note : Points and Crossings	8	Dec 14	D
L2_C020	EBI Track 200/300/400 Track Circuits Guidance Notes for Traction Bonding	4	Jun 15	D
L3-D010	EBI Track 200, 300 & 400 Track Circuits - Operation with Concrete Slab Track with Steel reinforcing or Iron Lined Tunnels	1	Sep 08	В
L3-D020	Summary of Fusing and Surge Arrestor Arrangements	5	Aug 12	В
L3-D040	ETX00 Check Rail Design Note with Application Rules for Tuned Zone Lengths	2	21-Sep-15*	С
L3-D060	ET200 Traction Bonding Impact on Parallel TC's Hazard Review and Rules	2	21-Sep-15*	С
Tools				
L3-D110	TI21 Test Meter (TTM) Operating Instructions	4	Oct 03	A
L3-D140	ET200 / TI21 Audio Frequency Track Circuit - Tuning Unit, End Termination Unit and Surge Protected End Termination Unit Test Rig	2	Sep 13	D
L3-D150	TI21 Sleeper Insulation Tester (SIT) Operating Instructions	2	Oct 02	A
Condition Mon	itoring			
L3_D210	EBI Track 200 - Track Circuit Condition Monitoring (Guide to using the CM interface)	1	Mar 10	С
L3_D220	PC Application User's Manual : Customer Version	2	Nov 11	С
Reliability		·		
L3_D310	EBI Track 200 TI21 Use of Compensating Capacitors	1	Oct 12	С
L3_D320	Modifications to EBI Track 200 TI21 Tuning Unit and ETU T1/T2 Connections and Trackside Wiring Recommendations	3	Jan 12	В
E010	Reliability Centred Maintenance of Signalling Equipment (ROSE) – NR/ROSE/Test/253 EBITRACK 200 TI21	1	Sep 11	
F010	EBI Track 200 Lesson Plans for Single Rail and Double Rail Applications	1	-	
G010	EBI Track 200 Audio Frequency Track Circuit	16 or later	-	
G020	EBI Track 200 TI21 Track Circuit Cases	1	Oct 09	
G030	Application of "Gain of 9 restriction" to TI21 track circuits on LT&S Resignalling Project containing not more than one impedance bond where a buried earth wire is provided for earth bonding.	1	Dec 11	

* Published in standards and controls framework 2-Dec-17

NR/L3/SIG/11767 Handbook for EBI Track 400 Audio Frequency Track Circuit Compliance Replaces Issue 1; Mar 18 02/06/18 New at Issue 107

This document mandates the application of the sections of the EBI Track 400 Handbook which is intended to provide instruction and guidance to signalling designers, installers, maintainers and trainers on the application of EBI Track 400 on Network Rail Infrastructure in order to achieve the requirements of NR/L2/SIG/11752.

Price: C Standard only; Complete, Phone

See below for details of modules and individual pricing

NR/L3/SIG/11767/	Title	Issue.	Issue Date	Price
A010	Network Rail EBI Track 400 Application Manual	Issue 1	Mar 2018	Phone
B010	EBI Track 400 Coded Track Circuit - Technical Manual for Open Line Applications	Issue 1	Oct 2014	Phone
B020	EBI Track 400 Coded Track Circuit - Technical Manual Supplement for Station Areas	Issue 1	Oct 2014	Phone
B030	EBI Track 400 Audio Frequency Track Circuit - Addendum to the Open Line Manual - Single Rail Application	Issue 1	Nov 2014	D
C010	EBI Track 400/300/400 Application Note : Points and Crossings	Issue 1	Dec 2014	D
C020	EBI Track 400/300/400 Track Circuits Guidance Notes for Traction Bonding	Issue 1	Jun 2015	D
C030	EBI Track 400 Infrastructure Compatibility - Review of the Compatibility of EBI Track 400 with Network Rail Infrastructure	Issue 1	Feb 14	D
D010	EBI Track 200, 300 & 400 Track Circuits - Operation with Concrete Slab Track with Steel reinforcing or Iron Lined Tunnels	Issue 1	Aug 2008	В
D020	EBI Track200 - Summary of Fusing and Surge Arrestor Arrangements	Issue 1	Aug 2012	В
D030	EBI Track 400 - Earth Leakage Testing of 48VDC Supplies	Issue 1	Oct 2014	A
D040	ETX00 Check Rail Design Note with Application Rules for Tuned Zone lengths	Issue 1	Sep 2015	С
D060	ET200 Traction Bonding Impact on Parallel TC's Hazard Review and Rules	Issue 1	Feb 2017	С
D110	TI21 Test Meter (TTM) Operating Instructions	Issue 1	Oct 2003	A
D120	TI21 Test Meter (MTM) Operating Instructions	Issue 1	Oct 2003	A
D130	Bombardier MTM & TTM Additional Operating Instructions	Issue 1	Mar 2018	A
D140	ET200 / TI21 Audio Frequency Track Circuit - Tuning Unit, End Termination Unit and Surge Protected End Termination Unit Test Rig	Issue 1	Sep 2013	D
D210	EBI Track 400 - Track Circuit Condition Monitoring (Guide to using the CM interface)	Issue 1	Mar 2010	С
D220	PC Application User's Manual : Customer Version	Issue 1	Nov 2011	С

NR/L3/SIG/19102 Advanced SSI Go/No-Go Tester Specification Issue 1; Aug 08 Compliance Replaces 01/12/08

New at Issue 69

This document is the Network Rail Specification for a second-generation SSI (Solid State Interlocking) Go/No-Go Tester.

Price: E

NR/L3/SIG/19272	Signalling Equipment Workshop Engineering Notice	Compliance	Replaces
	(SIGWEN021) Signalling Relays Issue 5; Jun 11	04/06/11	NR/L3/SIG/19272 lss 4; Dec 10

This standard has been prepared to advise manufacturers, repair and service agents about problems affecting railway signalling relays used on Network Rail's Signalling Infrastructure. The methods and processes used to satisfy the requirements of this standard should be detailed within the manufacturers and/or service agents documented procedures, as applicable.

Price: D

NR/L3/SIG/19808	Hy-Drive Supplementary Point Drive System Issue 3; Aug 14	Compliance	Replaces
		30/09/14	NR/GN/SIG/19808 Iss 2; Sep 11

The contents of this standard provide information on how to install and set-up Hy-Drive Supplementary Point Drive System when used on Network Rail controlled Infrastructure.

This standard will produce the relevant guidance and mandatory information to supports the installation and maintenance of the Hy-Drive Supplementary Point Drive System. Information published within NR/SIN/118 to mitigate the risk of flange contact with the Break-Out Device is contained within this document.

The Hy-drive Supplementary Point Drive System now has two designs known as MkI and MkII. This Work Instruction explains the key changes that were introduced in 2014 as part of the MkII design.

Price: D

NR/L3/SIG/19810	Signal Engineering Involvement in Civil Engineering Work Issue 2; Aug 08	Compliance 26/08/08	Replaces NR/WI/SIG/19810 Iss E1: Feb 07
			lss E1; Feb 07

This standard is to check that signal engineering resources are coordinated in support of civil and permanent way engineering work for maintenance and minor renewals

4.20 SIGNAL ENGINEERING	SIG Level 3

NR/L3/SIG/20047	Management of Safety Related Reports for Signalling	Compliance	Replaces
	Failures Appendix Issue 2; Jun 17	02/09/17	NR/L3/SIG/20047 Iss 1; Jun 12

This document contains the hazard index system and the MCF (Monitored common failures) of safety related failures of signalling equipment and services, owned by Network Rail or provided by third parties for railway operational purposes.

Price: E

NR/L3/SIG/30011	Signalling Equipment Support Specification Issue 1; Jun 08	Compliance	Replaces
		01/09/08	New at Issue 68

This standard specifies the minimum support levels to be provided under contract for the principal categories of signalling equipment. The service levels are defined for the required support tasks to ensure consistency across all signalling support contracts.

Price: D

NR/L3/SIG/30051	Signalling Functional Power Loads Data Management	Compliance	Replaces
	Issue 1; Mar 10	05/06/10	New at Issue 75

This document describes the processes that shall be used to capture and update electrical characteristic data related to signalling products for the signalling functional power loads database. This procedure supports Network Rail standard NR/L2/SIG/30050 and applies to all signalling electrical products that have product approval certification or have been submitted for approval. Price: C

NR/L3/SIG/30071 Specification For Point Interface Location Issue 1; Jun 09 Compliance Replaces 06/06/09 New at Issue 72

The Point Interface Location is a concept to enable a new point operating equipment to be connected to the existing control location with minimal alteration to the existing circuitry and power supplies.

This specification describes:-

the interfaces required for the new point operating equipment,

the interfaces required for connection to the existing control circuitry (and how those interfaces may be configured) and

the facilities provided for maintenance. ٠

Price: C

NR/L3/SIG/30075	Production of Non-Conceptual Signalling Design	Compliance	Replaces
	Issue 2; Mar 12	02/06/12	NR/L3/SIG/30075 Iss1; Mar 10

This standard defines an appropriate design production and management process for:-

Campaign changes,

Equipment upgrades,

Emergency works,

Recovery of redundant trackside assets.

The design may be based on site records rather than source records where appropriate. This standard allows the design to be produced and checked by competent staff within a maintenance or minor projects organisation.

Price: D

NR/L3/SIG/30082	Axle Counter System Handbook Issue 2; Dec 10	Compliance	Replaces
		05/03/11	NR/L3/SIG/30082 Iss 1; Mar 10

This handbook defines requirements and provides guidance to those involved with axle counter systems for use on Network Rail infrastructure. It has been produced following lessons learnt from a number of applications.

Price: C Standard only; Complete, Phone See below for details of modules and individual pricing

NR/L3/SIG/30082/	Title	Issue	Issue Date	Price
002	Axle Counter Installation, Testing and Commissioning Requirements	1	Mar 2010	E
003	Axle Counter Software / Data Rules	1	Dec 2010	С
004	Product Specification for Axle Counter Equipment	1	Mar 2010	D
010	Design and Application Rules - Thales Axle Counter Systems	1	Dec 2010	D

NR/L3/SIG/31655 Inspection of Cable & Wire Degradation Issue 1; Dec 11 Replaces

NR/L3/SIG/SG0059 Iss 2; Aug 08

This standard describes how an inspection of signalling cabling and wiring is to be undertaken to identify signs of degradation When the insulation degrades, the inner conductor may become exposed and come into contact with other exposed wires and terminals. The risks are that: Contacts are bypassed in a circuit

Introduction of connections between different circuits The other risk being to staff is of electrical

Price: C

Compliance

03/12/11

4.20 SIGNAL E	ENGINEERING		SI Leve
NR/L3/SIG/MG0110	Imposition and Removal of Emergency and Temporary Speed Restrictions Issue 3; Jun 12	Compliance 01/09/12	Replaces NR/L3/SIG/MG0110 Iss 2; Aug 08
This procedure details staff on Network Rail in Price: C	the process for the imposition and subsequent removal of emergence of the structure.	cy and temporary s∣	peed restrictions by maintenance
NR/L3/SIG/SG0053	Preventative Maintenance of Signalling Assets Issue 3; Sep 11	Compliance 03/09/11	Replaces NR/L3/SIG/SG0053 lss 2; Aug
	the roles and responsibilities in the planning of all routine preventation process and timescales as detailed in NR/PRC/MTC/PL0056.	ve maintenance ac	tivities on signalling assets to fit in
NR/L3/SIG/SG0054	Corrective Maintenance of Signalling Assets Issue 3; Aug 08	Compliance 26/08/08	Replaces NR/PRC/MTC/SG0054 Iss 2; Apr 07
The purpose of this do <i>Price: C</i>	cument is to define the process for corrective maintenance of Netwo	rk Rail signalling as	ssets.
NR/L3/SIG/SG0057	Management of Signal Relay Reservicing Issue 2; Aug 08	Compliance 26/08/08	Replaces NR/PRC/MTC/SG0057 Iss 1; Jun 07
This procedure details programme. <i>Price: B</i>	the responsibilities for establishing and maintaining a signal relay re	servicing database	along with a relay reservicing
NR/L3/SIG/SG0058	Management of Defective Cables Issue 2; Sep 11	Compliance 03/09/11	Replaces NR/L3/SIG/SG0058 lss 1; Sep
	ocedure is to define the specific responsibilities of maintenance staff more faulty cable cores, and the associated testing and monitoring of		working circuits following
NR/L3/SIG/SG0065	Management of Disconnections that Affect Signalling Equipment Issue 2; Aug 08	Compliance 26/08/08	Replaces NR/PRC/MTC/SG0065 Iss 1; Jun 07
	the roles and responsibilities for the disconnection of signalling equi ety that will or may affect the normal running of trains.	pment for preventa	tive or corrective maintenance,
NR/L3/SIG/SG0079	Signalling Responsibilities for S&C Maintenance Issue 3; Jun 10	Compliance 04/09/10	Replaces NR/L3/SIG/SG0079 lss 2; Aug
	s the additional signalling procedures for S&C inspection and mainter maintenance of signalling assets) and NR/L3/SIG/SG0054 (corrective)		
NR/L3/SIG/SG0093	Signalling Equipment Affected by Emergency and Temporary Speed Restrictions Issue 2; Aug 08	Compliance 26/08/08	Replaces NR/PRC/MTC/SG009 Iss 1; Jun 07
signalling warning equ	the process for situations where the imposition of an emergency or t ipment (e.g. automatic warning systems or automatic train protection n to that of the warning system associated with the speed restriction.	i) giving contrary or	
NR/L3/SIG/SG0108	Signalling Maintenance Vehicle Stock Check and Replenishment Issue 2; Aug 08	Compliance 26/08/08	Replaces NR/PRC/MTC/SG0108 Iss 1
	the process for routinely checking signalling maintenance rapid resp es are replenished from local minor stocking points.	onse vehicles of al	l types for minimum spares holdir

4.20 SIGNAL E	NGINEERING		SIG Level 3
NR/L3/SIG/SG0111	Design of Emergency and Temperany Croad Destrictions	Compliance	Depleses
NR/L3/SIG/SG0111	Design of Emergency and Temporary Speed Restrictions Issue 3; Sep 11	Compliance 03/09/11	Replaces NR/L3/SIG/SG0111 Iss 2; Aug 08
This procedure identific requested by maintena <i>Price: C</i>	es the process and allocates responsibilities for the design of both e ance.	mergency and temp	porary speed restriction that are
NR/L3/SIG/SG0138	Management of Signalling Wrong Side Failures Issue 2; Aug 08	Compliance 26/08/08	Replaces NR/PRC/MTC/SG0138 Iss 1; Apr 07
	the process to ensure that the investigation, escalation, rectification, nance according to Network Rail company specifications NR/SP/SIG		
NR/L3/SIG/SG0139	Management of Right On Arrival and Repeat Signal Failures Issue 2; Aug 08	Compliance 26/08/08	Replaces NR/PRC/MTC/SG0139 Iss 1; Apr 07
This document details cause of the failure is f <i>Price: C</i>	the process to ensure that right on arrival and repeated failures are found and rectified.	investigated sufficie	ently to ensure the fundamental
NR/L3/SIG/SG0154	Management of Signalling Defects Issue 2; Aug 08	Compliance 26/08/08	Replaces NR/PRC/MTC/SG0154 Iss 1; Apr 07
	the process to ensure signalling defects that have been found during f their discovery are entered on the Ellipse system and are managed		
NR/L3/SIG/SG0155	Management of Isolation, Re-sets & Restoration On Axle Counter Equipment Issue 2; Aug 08	Compliance 26/08/08	Replaces NR/PRC/MTC/SG0155 Iss 1; Jun 07
	the procedure for the isolation of axle counter equipment from the in e re-set and restoration of the equipment back to the interlocking.	terlocking for preve	ntative or corrective maintenance
NR/L3/SIG/SG0162	Management of Signalling Maintenance Diagrams Issue 2; Aug 08	Compliance 26/08/08	Replaces NR/PRC/MTC/SG0162 Iss 1; Jun 07
ensure that the correct	becedure is to define the methods of control of maintenance diagrams issue of diagrams are maintained at the work sites, that amendmen removed to avoid inadvertent use.		
NR/L3/SIG/SG0163	Management of Data from Logging Systems & Event Recorders Issue 3; Sep 11	Compliance 03/09/11	Replaces NR/L3/SIG/SG0163 Iss 2; Aug 08
control systems or con	the process of retrieving, checking and storing data from signalling later trol centres. It also covers the process of retrieving, checking and strarily connected to signalling equipment.		
NR/L3/SIG/SG0166	Management of Operational Signalling Equipment Involved in Wrong Side Failures and Incidents Issue 2; Aug 08	Compliance 26/08/08	Replaces NR/PRC/MTC/SG0166 Iss 1; Aug 07
been suspected of cau	the process for the Network Rail signal maintenance function manages using a wrong side failure or major incident and is required to underg r root cause of the reason for the equipment failing or causing a failu	o an independent s	

Price: B

4.20 SIGNAL ENGINEERING	SIG
	Level 3

NR/L3/SIGELP/27420	Target Earth Calculation Methodology for Signalling Power	Compliance	Replaces
	Systems Issue 1; Jun 15	06/06/15	New at Issue 96

This standard sets out a method for calculating the maximum target earth value at signalling apparatus housings and power supply sources to afford protection against electric shock in the event of first earth fault in Class I and Class II signalling power distribution systems using IT electrical systems.

Price: D

N

NR/L3/SIGELP/27425	Equivalent Cable Sizes for Signalling Power Distribution	Compliance	Replaces
	Cables Issue 1; Sep 16	09/01/17	New at Issue 101

This standard authorises, subject to constraints specified, the replacement of signalling power supply cables complying with BR 880, BR 872 or RT/E/PS/00005 with cables complying with NR/L2/SIGELP/27408. This standard is intended to facilitate replacement of cables without resorting to design, subject to exclusions, in order to improve the availability and safety of signalling power supply systems.

Price: D

NR/L3/SIGELP/27427	Identification and Colours for Signalling Power Distribution	Compliance	Replaces
	Cables Issue 1; Sep 16	09/01/17	New at Issue 101

This standard specifies the cable identification requirements for signalling power supply distribution cables. This reduces the risk of cables being mis-identified during installation, isolations and incorrect connections leading to potential mal operation of signalling systems.

Price: C

NR/L3/SIGELP/50001	Signalling Power Distribution Equipment above 175 Volts	Compliance	Replaces
	Issue 3; Mar 17	07/12/18	NR/L3/SIGELP/50001
			lss 3; Mar 17

This manual contains the work instructions which are to used when maintaining, fault finding and repairing signalling power distribution equipment above 175 V.

Price: D Standard only; Complete, F See below for details of modules and individual pricing

NR/SPS/	Title	Issue	Issue Date	Price
A001	Maintenance Periodicities	1	Dec 2017	A
A002	Use of Joints and Terminations for Aluminium Signalling Power Distribution Cables	1	Dec 2017	A
G001	Guidance for the use of Editable PDF Forms	1	Dec 2017	В
M001	FSP and Cabling Maintenance (Signalling Power Distribution Equipment above 175 V AC)	3	Dec 2017	С
M002	Defect Management for Signalling Power Distribution Equipment above 175 V AC	4	Dec 2017	С
M003	Insulation Resistance Monitor Management and Maintenance	3	Dec 2017	В
M005	Interrupter Cables Management and Maintenance	2	Dec 2016	В
M006	Maintenance of Auto Reconfiguration Equipment	1	Dec 2016	A
M007	Inspection of Temporary Protective Measures at Location Cases	1	Dec 2016	A
M010	Distribution Interface Transformer Assembly (DITA) Maintenance	1	Dec 2017	A
T001	Earth Electrode Testing	2	Dec 2016	В
T002	Cable Insulation Resistance Test	2	Dec 2016	A
T003	Conductor and CPC Continuity Tests	2	Dec 2016	A
T004	Insulation Resistance Monitor Equipment Test	2	Dec 2016	A
T006	Transformer Insulation Resistance Test	3	Dec 2017	A
T007	Earth Loop Impedance Test (TN & TT systems)	1	Dec 2016	A

NR/L3/SIGELP/50002	Safe Working Practices When Working on or Near Signalling	Compliance	Replaces
	Power Distribution Equipment Above 175 Volts	03/06/17	New at Issue 102
	Issue 1; Dec 16		

The purpose of this standard is to define the safe working practices to be employed when working on or near signalling power distribution equipment above 175 V.

Price: D Additional Excel Content Available: Phone

Associated Document

SIG Work Inst / Guidance

NR/L3/SIGELP/ 50002/	Title	Issue	Issue Date	Price
BRIEFING	Briefing	1	Dec 2016	E

NR/L3/SIGELP/50003 Safe Working Practices When Working on or Near Signalling Equipment Issue 1; Mar 18 Compliance 02/06/18 Replaces

This standard provides guidance on the potential electrical safety risks that exist when working on or near signalling equipment and defines the safety requirements for different work activities. By reviewing the risks of a particular work activity and applying the safety requirements in this standard, work can be pre-planned so that the necessary safeguards are in place for work to be carried out safely.

	Work Instruc	tion			
NR/WI/SIG/00111	Points General – Supplementary Drives – Mechani Issue 2; Apr 06	cal Compliance 31/07/07	Replaces		
	dditional information to supplement and support the infor tment of mechanically operated supplementary (back) dri		2, regarding best p	practice for the	e
	Guidance Notes (including	Codes of Practice)			
NR/GN/SIG/02022	Requirements for TASS Infrastructure – System De	scription Issue 2; Dec 05	Replaces RT/E/C/02022	2 lss 1; Dec 0	3
	escribes the Tilt Authorisation And Speed Supervision (TA ards GE/RT8012 "Controlling the speed of tilting trains the s".				
NR/GN/SIG/02025	Guidance for Consideration of TASS Balises Durin Activities Issue 2; Dec 05	g Railway Engineering	Replaces RT/E/G/0202	5 lss 1; Dec 0)3
This guidance note gi should take in respec <i>Price: B</i>	ves advice to those engaged in various engineering activ t of it.	ities on the treatment of the T	ASS system and	the precautio	ns the
NR/GN/SIG/10099	Risk Based Maintenance – Implementation Guidan	ce Issue 2; Aug 08	Replaces RT/E/C/1009	9 lss 1; Dec 0	2
The purpose of this d <i>Price: B</i>	ocument is to provide guidance for the implementation of	risk based maintenance regir	nes.		
NR/GN/SIG/10670	ROSE Project – Implementation Guide Issue 2; Mar	11	Replaces NR/GN/SIG/1	0670 lss 1; S	ep 08
These guidance note Price: B	s expand upon the implementation process defined in NR	/SP/SIG/10662			
NR/GN/SIG/17901	SSI Configuration Guide Issue 4; Jun 12		Replaces RT/E/C/1790	1 Iss 3; Oct 9	9
This document is a gu Price: E	uide to the permitted configurations of SSI hardware, as in	n use by Network Rail.			
NR/GN/SIG/17901/	Module		Issue	Issue Date	Pric
A	Appendix		1	Jun 12	D
NR/GN/SIG/17902	SSI Program and Data Problems Issue 5; Mar 09		Replaces RT/E/C/17902	2 Iss 4; Dec 0	4
	lescribes installed program and site specific data problen letwork Rail. The guidance includes a description of the e.			U () ()	•

Network Rail Standards Copyright Network Rail Provided by IHS Markit under license with Network Rail No reproduction or networking permitted without license from IHS

Page 156 Issue 110: 01 December 2018 - 01 March 2019 Licensee=Network Rail/1121233006, User=Whitaker, Neil Not for Resale, 11/28/2018 06:40:50 MST

4.20 SIGNAL ENGINEERING

Guidance

Replaces

RT/E/C/17903 Iss 3; Dec 04

SIG

fully understand the reasoning behind a particular change to SSI equipment or its application. NR/GN/SIG/19002 WRSL - Style 63 Point Machine (SIGTAN 002) Issue 3; Jun 07 Replaces NR/GN/SIG/19012 SIGTAN012 Cables and Wiring Used for Signalling Systems Issue 4; Aug 08 Replaces RT/E/C/19012 Iss 3; Feb 01 This Guidance Note provides information relating to cables and wiring insulation, both degradation that has been encountered on Network Rail Signalling Infrastructure and testing methods. It also contains relevant technical information and the historical background. Some notes on inspection techniques, alterations to affected wiring and some miscellaneous cable problems are included in the appendices. The purpose of insulation testing is to detect the deterioration or failure of the insulation of wires, cables and other circuit components. Testing may be by continuous monitoring or by regular testing depending on the required level of integrity. Price[•] D NR/GN/SIG/19020 Signalling Relays (SIGTAN020) Issue 7; Sep 11 Replaces NR/L3/SIG/19020 Iss 6; Jun 11 This document has been prepared to summarise problems affecting railway signalling relays used on Network Rail's Signalling Infrastructure. Price: D NR/GN/SIG/19047 SIGTAN047 Points (General) Issue 3 Aug 08

RT/E/C/19047 Iss 2; Dec 02 This code of practice summarises a range of general issues relating to points on Network Rail's signalling infrastructure

Price: D

This Manual authorises the use of the IECC Technicians Manual for signalling schemes employing Integrated Electronic Control Centre equipment on Network Rail infrastructure, and lists all documents therein to provide a record of which constituent documents are current and approved for use.

SSI Technicians Manual (Parts A B & C) Issue 2: Dec 09

Price: Phone

NR/GN/SIG/19054

		NR/GN/SIG/19054 lss 1; Dec 05
This document is to p	rovide an updated version of the SSI guidance provided to maintainers, a	and to eliminate temporary standards such as TIs

and NBs where possible. Price: B Standard only; Complete, Phone

See below for details of modules and individual pricing

NR/GN/SIG/19054/	Title I		Issue Date	Price
1	Part 1 Introduction	2	Dec 2009	A
2	Part 2 System Description	2	Dec 2009	А
3	Part 3 General Information	2	Dec 2009	В
4	Part 4 Multi-Processor Module (MPM)	2	Dec 2009	E
5	Part 5 Panel Processor Module (PPM)	2	Dec 2009	С
6	Part 6 Signal Module (SM)	2	Dec 2009	D
7	Part 7 Points Module (PM)	2	Dec 2009	С
8	Part 8 Data Link Module (DLM)	2	Dec 2009	В
9	Part 9 Long Distance Terminal (LDT)	2	Dec 2009	С
10	Part 10 Technicians Terminal (TT)	2	Dec 2009	D
11	Part 11 SSI Data Link Testing	2	Dec 2009	E
12	Part 12 Guide to SSI Earthing and Bonding	2	Dec 2009	С

This Guidance Note summarises significant SSI hardware problems that have been identified on Network Rail infrastructure as a result of technical investigation, and the resultant changes made. It supersedes RT/E/C/17903 Issue 3. This information will be useful to those wishing to

SSI Hardware Problems Issue 4; Mar 11

Price: E

NR/GN/SIG/17903

RT/E/C/19002 Iss 2; Aug 98 This SIGTAN has been prepared to provide advice on significant problems associated with Westinghouse Signals style 63 point machines.

Price: C

Renlaces

Replaces

Replaces NR/GN/SIG/19053 Iss 1; Dec 05

4.20 SIGNAL	ENGINEERING	SIC Guidance
NR/GN/SIG/19101	Good Practice Guide - Acic Track Circuit Leaf Fall Detection Unit Issue 1; Aug 05	Replaces
A new standard: to pr	ovide guidance on the provision and use of the ACIC track circuit leaf fall detection unit.	
Price: B		
NR/GN/SIG/19800	Bedford - Bletchley: Control and use of VHLC Local Panels Issue 1; Feb 06	Replaces
	ibes the control and operating principles of the Vital Harmon Logic Controller (VHLC) Loc	al Control Panels (LCPs).
Price: D		
NR/GN/SIG/19801	Sittingbourne - Sheerness: Control and use of VHLC Local Control Panels Issue 1; Feb 06	Replaces
This document descri Price: D	bes the control and operating principles of the Vital Harmon Logic Controller (VHLC) Loc	al Control Panels (LCPs).
NR/GN/SIG/50014	Methodology for the Demonstration of Compatibility with Lineside Equipment Issue 2; Aug 08	Replaces RT/E/G/50014 lss 1; Feb 03
	ocument is to provide a methodology to demonstrate compatibility with lineside equipmer Network Rail controlled infrastructure.	nt installed on the ac and dc
RT/E/C/11724	Signalling Works Test Specifications and Historical Test Value Data Issue 1; Jun 02	Replaces
examples of test spec	has been produced in support of GK/RT 0209 and company specification RT/E/S/11221. cification content that might be employed to ensure that suitable and sufficient testing has rocess of signalling works testing.	
RT/E/C/11772	Supplementary Point Drives and Detection Issue 1; Apr 01	Replaces
This code of practice British Rail. <i>Price: E</i>	contains information which represents current best practice for supplementary point drive	es and detection developed under
RT/E/C/11821	Siting Requirements for Lineside Apparatus Housings Issue 1; Aug 00	Replaces
the risks associated v	defines best practice for the support of, and safe working area around lineside apparatus vith work on lineside signalling equipment and satisfy Railway Group Standard GK/RT020 nunications Equipment, and Line Specification RT/E/S/11303, Requirements for Signallin	08, Installation of Signalling and
RT/E/C/17904	Risk Analysis of Signalling Relays Issue 1; Aug 04	Replaces
	defines a process to assess the risks presented by failure of specific applications of signa to determine which relays (if any) may be exempt from routine replacement for a specific	
RT/E/C/19008	SIGTAN008 Sangamo/Schlumberger Time Switches Used at Level Crossings Issue 2; Oct 00	Replaces RT/E/C/19008 lss 1; Jun 95
staff relating to the us	nnical Investigation Report 94507) into the setting of Sangamo time switches highlighted is e of these devices. Also, a separate investigation (Technical Investigation Report 94535) in the switches, provide advice on their subsequent replacement and to inform staff	into an incident at a level crossing
Price: B		
RT/E/C/19010	SIGTAN010 Circuit Controllers Used with BR843 Level Crossing Lifting Barriers Issue 1; Jun 96	Replaces
barriers. The study re stocks should be exa	ng were commissioned to investigate the reliability of circuit controllers used with the BR ported that some re-serviced circuit controllers were not supplied pre-set for installation a mined and any unsuitable circuit controllers withdrawn and not used. This document prov trollers and also addresses the method for carrying out fine adjustment during installation ons.	and recommended that existing ides advice on identifying these

RT/E/C/19014 SIGTAN014 Mechanical Handbook Issue 1; Mar 97

This SIGTAN contains a draft copy of the mechanical handbook and is intended as a guidance document only.

Price F

RT/E/C/19015 SIGTAN015 Relay Plugboard Problems Issue 1; Feb 98

As a result of an investigation (Technical Investigation report 96626), into the contamination of relay plugboards, this document has been prepared to give advice on dealing with such contamination. Advice on recognition, contributory factors and preventative measures is also provided

Price: B

RT/E/C/19016 SIGTAN016 Westinghouse M3 Point Machine Issue 1; Feb 98 Replaces An investigation (Technical Investigation Report 96508) revealed various Westinghouse M3 point machine problems. This document provides

advice on examining the locking of the main shaft bearing and includes the temporary measures necessary until the point machine can be replaced

Price[•] B

RT/E/C/19019 SIGTAN019 Westinghouse Signal Machines Issue 2; Apr 99 Replaces RT/E/C/19019 Iss 1; Apr 98 Investigations (Technical Investigation Reports 96051 and 98070) into two separate incidents, where signals were stuck in the "off" position due

to jammed signal machines have revealed that on both occasions, some onsite repairs had been carried out and replacement components had been incorrectly fitted. This document has been prepared to discuss the problems associated with carrying out on-site repairs and recommends that all repairs (other than those considered to be associated with first line maintenance) and re-servicing are carried out in a controlled workshop environment by staff who have received specialised craft training.

Price: B

RT/E/C/19023 SIGTAN023 Signal Post Replacement Switches Issue 1; Jun 00 Replaces

This document has been prepared to provide advice on significant problems associated with the signal post replacement Switch Price: B

RT/E/C/19024	SIGTAN024 Signalling Control Panels Issue 1; Apr 99

This document has been prepared to provide advice on problems affecting equipment/components associated with signalling control panels. Price: B

RT/E/C/19025 SIGTAN025 Electric Lever Locks and Circuit Controllers Issue 2; Feb 01 Replaces RT/E/C/19025 Is RT/E/C/19025 Is	s 1 Apr 99
--	------------

This code of practice summarises technical information and advice on problems relating to electric lever locks and circuit controllers that form part of Network Rail's signalling infrastructure.

Price: C

RT/E/C/19026 SIGTAN026 Track Circuit Equipment Issue 1; Dec 99

This document has been prepared to provide advice on problems affecting track circuit equipment that forms part of the railway infrastructure signalling control system.

Price: B

RT/E/C/19030 SIGTAN030 Earth Testing of Bus-bars Issue 1; Oct 00 This document has been prepared to provide advice on earth testing of bus-bars

Price: B

RT/E/C/19032 SIGTAN032 Alignment of Colour Light Signals Issue 1; Oct 00 Replaces

This code of practice details the methods to be used for checking and adjusting the beam alignment of colour light signals, so as to achieve compliance with Network Rail group standard GK/RT0037 "Signal sighting", Issue 3.

Price: C

Replaces

Replaces

Replaces

Replaces

RT/E/C/19036 SIGTAN036 Test and Measurement Meters Issue 1; Feb 01

This document has been prepared to provide advice on significant problems associated with the use of certain models of Fluke® digital multimeters

Price: B

RT/E/C/19039	SIGTAN039 Signals (General) Issue 1; Feb 01	Replaces
This document summ	arises a range of general issues relating to signals on Network Rai	l's signalling infrastructure.
Price: D		

SIGTAN040 Train Protection Systems Issue 2; Aug 01 RT/E/C/19040 Replaces

This code of practice summarises a range of general issues relating to train protection systems on Network Rail's signalling infrastructure. Price: D

RT/E/C/19041	SIGTAN041 Battery Cells Issue 1; Feb 01	Replaces
This document summ	narises a range of general issues relating to cells on Netwo	rk Rail's signalling infrastructure
Price: C		
RT/E/C/19044	SIGTAN044 Level Crossings Issue 1; Feb 01	Replaces
This code of practice	summarises a range of general issues relating to level cro	
Price: E		
RT/E/C/19045	SIGTAN045 Power Supplies Issue 1; Feb 01	Replaces

This code of practice summarises a range of general issues relating to power supplies on Network Rail's signalling infrastructure Price: B

RT/E/C/19046 SIGTAN046 Treadles Issue 1; Feb 01 Replaces This code of practice summarises a range of general issues relating to treadles on Network Rail's signalling infrastructure

Price: B

RT/E/C/19048 SIGTAN048 TPWS Trackside Equipment Issue 1; Apr 03 Replaces This Code of Practice provides a record of best practice general information relating to the trackside sub-system of the Train Protection and Warning System (TPWS) used on Network Rail signalling infrastructure, together with relevant technical information

Price: D

RT/E/C/19050 SIGTAN050 Western Region Type Barrier Machine Hydraulic Ram – Ram Pin Replaces Failure Issue 1; Dec 02 Failure Issue 1; Dec 02 Failure Issue 1; Dec 02		AN050 Western Region Type Barrier Machine Hydraulic Ram – Ram Pin re Issue 1; Dec 02	Replaces
---	--	---	----------

This document has been prepared to provide advice on a potential failure mode of level crossing barrier machines manufactured by the former Western Region. The pins that connect the hydraulic ram to the rear strut of the barrier machine side arms and the bottom fulcrum bracket may not be compliant with the design specification.

Price: B

RT/E/C/19051 SIGTAN051 GEC FDM Reed Equipment Issue 1; Dec 02 Replaces

The aim of this code of practice is to describe the nature of certain in-service problems that have arisen with GEC reed equipment, the symptoms manifested, show how they can be avoided and where possible, what remedial action can be taken if these problems are experienced. It also describes best practice for jointing the transmission line cable used on reed systems.

Price: C

RT/E/C/19052	SIGTAN052 TPWS in Radio Electronic Token Block (RETB) - Faulting Guidance	Replaces
	Issue 1; Apr 04	

This code of practice provides details of the faulting procedures, or cross-references to other faulting information necessary to locate anomalies in the operation of the Trackside Radio Control Unit and its associated subsystems, such that a fault can be determined down to the level of a Line Replaceable Unit.

For further information regarding the Train Protection and Warning System/Radio Electronic Token Block system see RT/E/S/10178.

Price: D

RT/E/C/19257 SIGWEN006 Smiths Industries Clamp Lock Power Pack Issue 1; Aug 95 Replaces This document advises Network Rail's suppliers who manufacture, repair or service the Smiths Industries clamp lock power pack of additional/ revised processes to be applied before the equipment is released to the customer. This information is supplementary to manufacturing, repair or servicing standards.

Price: A

Price: C

RT/E/C/19254

repair or servicing standards.

RT/E/C/19258 SIGWEN007 BR843 Level Crossing Lifting Barriers Issue 1; Jun 96 Replaces This document advises Network Rail's suppliers who manufacture, repair or service BR843 level crossing lifting barriers, including composite

components, of additional/revised processes that need to be applied adopted before the equipment is released to the customer. This information is supplementary to manufacturing, repair or servicing standards.

Price: A

RT/E/C/19259 SIGWEN008 Westinghouse Signal Machines Issue 1; Apr 98 Replaces

SIGWEN003 GEC-GS HW Point Machine Issue 4; Dec 02

This document advises Network Rail's suppliers who repair or service Westinghouse signal machines of processes that need to be adopted/ amended before the equipment is released for re-use on Network Rail's infrastructure. This information is supplementary to repair or servicing standards.

Price: B

RT/E/C/19262 SIGWEN011 BR817 Hydraulic Clamp Lock Power Packs Issue 2; Dec 02 Replaces

This document advises Network Rail's suppliers who repair or service hydraulic clamp lock power packs to BR817 of processes that need to be adopted/amended before the equipment is released for re-use on Network Rail's infrastructure. This information is supplementary to manufacture, repair or servicing standards.

Price: B

RT/E/C/19265 SIGWEN014 Labelling of Signalling Equipment Issue 1; Jun 03 Replaces

This document advises servicing agents who repair or service signalling equipment of the labelling requirements that should be applied before the equipment is released for re-use onto Network Rail's Infrastructure.

Price: B

RT/E/C/19269 SIGWEN018 GEC FDM Reed Equipment Issue 1; Dec 02 Replaces The aim of this document is to identify to servicing agents specific additional servicing requirements that are required on GEC FDM reed receiver

amplifiers.

Price: B

RT/E/C/50005 Methodology for the Demonstration of Compatibility with 50Hz Single Rail Replaces Track Circuits Issue 1: Feb 03

The purpose of this document is to provide a methodology for the demonstration of electromagnetic compatibility of rolling stock with 50Hz single rail track circuits installed on Network Rail controlled infrastructure. It is based upon previously accepted safety assessments which were undertaken for traction and rolling stock thereby allowing them to operate over 50Hz single rail track circuits.

Price: D

RT/E/C/50007	Methodology for the Demonstration of Compatibility with HVI Track Circuits Issue 1; Feb 03	Replaces

The purpose of this document is to provide a methodology to demonstrate compatibility of trains with HVI track circuits on the ac and dc railways on Network Rail controlled infrastructure.

Price: D

R1/E/C/50008	TI 21 Track Circuits Issue 1; Feb 03	Replaces
The purpose of t	his procedure is to provide a method for calculating the safe permissible ma	aximum levels of electrical interference that may be

Mathedalamy for the Domenstration

generated by electric trains designed to be used on tracks employing TI 21 track circuits. The procedure lists all of the infrastructure aspects to be taken into account, characteristics of the TI 21 track circuits and possible failure modes. Worked examples are given for calculating maximum permissible levels of electrical interference due to traction current, and axle-to-axle voltages.

Price: D

RT/E/C/19254 Iss 3; Apr 98

This document advises Network Rail's suppliers who manufacture, repair or service the GEC-GS types HW 1000 and HW 00 point machines of additional/revised processes to be applied before the equipment is released to the customer. This information is supplementary to manufacturing,

SIG Guidance

4.20 SIGNAL ENGINEERING SIG SINs RT/E/C/50009 Methodology for the Demonstration of Compatibility with FA2600 Track Replaces Circuits on the DC Railway Issue 1; Feb 03 The purpose of this document is to provide a methodology to demonstrate compatibility with FS2600 track circuits on Network Rail 750Vdc electrified railway. Price: D Methodology for the Demonstration of Compatibility with Interlockings RT/E/C/50013 Replaces Issue 1; Feb 03 The purpose of this document is to provide a methodology to demonstrate compatibility with interlocking systems installed on the a.c. and d.c. electrified railway on Railtrack controlled infrastructure. This is achieved by specifying criteria/standards against which test results from new rolling stock should be compared to enable a safety case to be made. Price: C RT/E/C/50018 Methodology for the Determination of Interaction with Neighbouring Railways Replaces Issue 1; Feb 03 The purpose of this code of practice is to provide a methodology to demonstrate compatibility of traction and rolling stock operating on Network Rail electrified lines with the infrastructure of neighbouring railways & vice versa. Price: D RT/E/G/00013 Guidance For Consideration of TPWS During Railway Engineering Activities Replaces Issue 1: Jun 02 This guidance note gives advice to those engaged in various activities on the treatment of TPWS and the precautions they should take in respect of TPWS. Price: B RT/E/G/00028 General Guidelines on Train Protection and the Provision of Signalling Replaces Issue 1; Dec 03 These guidelines form a detailed set of methodologies to cover this concept. The development of a significant number of signalling schemes are presently at that critical position, where much signalling would be built without these provisions, unless they are adopted for projects being developed and designed now. These principles are already being applied to the west coast main line upgrade and speed enhancement projects.

Price: E

Special inspection Notices			
NR/SIN/126	Risk Based Campaign for the Installation of Tubular Stretcher Bars Issue 4; Sep 17	Compliance 30/04/18	Replaces NR/SIN/126 lss 3; Jul 17

This SIN covers the installation of the new tubular stretcher bar in existing switches as part of a programme to reduce risk.

Price: D

NR/SIN/155	Warning Signs for A.C. & D.C. Switching Stations	Compliance	Replaces
	Issue 1; Oct 16	07/10/18	New at Issue 102

This Special Inspection Notice (SIN) has been issued in response to incidents that occurred on 11kV switchgear at Kenton substation on 16 July 2009 and Milton 25kVac Feeder station on 23/08/2013.

It is also in response to an incident at Oatlands substation on 21st September 2014 where a technician received an electric shock due to not removing fuses to isolate equipment before starting work on it.

Price: C

NR/SIN/161	Permanent Speed Restrictions Fitted with TPWS	Compliance	Replaces
	Issue 1; Feb 17	20/02/18	New at Issue 103

The purpose of this Special Inspection Notice (SIN) is to identify and assess the effectiveness of infrastructure controls provided to manage the risk of overspeed at Permanent Speed Restrictions.

Price: B Additional Excel Content Available: Phone

NR/SIN/162	Inspection of Dorman Classic and CLS LITE LED Signals	Compliance	Replaces
	Issue 2; Dec 18	31/10/22	NR/SIN/162 Issue 1; Jul 17

The purpose of this Special Inspection Notice (SIN) is to inspect E-clips and vertical tilt adjustment clamp assemblies to inspect/replace missing E-clips on Unipart Dorman Classic LED and CLS LITE Signals and to rectify any issues arising from the inspection.

NR/SIN/169

VT1 Type Relays Inspection Issue 1; Jan 18

Compliance 31/01/19

Replaces New at Issue 107

The purpose of this Special Inspection Notice (SIN) is to:

- inspect the vane front-stop assemblies of all VT1 style relays;
- inspect all the slipper stop and vane stop-plates;
- locate all the Westalite stabiliser unit manufactured by NRS;
- replace any relays deemed to be defective.

Price: C

NR/SIN/181	Signal Overrun Risk Assessment - Gap Analysis	Compliance	Replaces
	Issue 1; July 18	25/09/19	New at Issue 109

This Special Inspection Notice (SIN) has been issued to identify the number of plain line signals requiring steady state Signalling Overrun Risk Assessment (SORA) and the type of assessment required.

Price: C

4.21 SYSTEM ENGINEERING

4.21.1 Engineering Programme Management

4.21 SYSTEM ENGINEERING

4.21.1 Engineering Programme Management

NR/L1/AMG/1010	Policy on Working Safely in the Vicinity of Buried Services Issue 1; Dec 08	Compliance 01/03/09	Replaces New at issue 70

To set out Network Rail's policy and related implementation arrangements for employees and contractors to be able to work safely in the vicinity of buried services.

Price: B

Level 2			
NR/L2/AMG/1020	Buried Services Data Provision Issue 1; Dec 08	Compliance 01/03/09	Replaces NR/L2/AMG/028 lss 4; Jun 08 NR/L3/AMG/00114

This standard defines a consistent method for obtaining buried services search information before work is started on site.

Price: D

NR/L2/AMG/1030	Working Safely in the Vicinity of Buried Services	Compliance	Replaces
	Issue 1; Dec 08	01/03/09	See below

Replaces: NR/SP/BUS/011, NR/L3/INI/CP024, NR/L3/INI/CP0026, NR/L3/MTC/SE0113 This standard identifies the process for a consistent method of planning a safe system of work and how to work safely with these assets when on site.

Price: E

NR/L2/AMG/1040	Buried Services Data Feedback Issue 1; Dec 08	Compliance	Replaces
		01/03/09	New at issue 70

This standard identifies the process for the supply of as-built buried services drawings/plans following completion of ground disturbance work on Network Rail infrastructure.

Price: C

NR/L2/AMG/02106	The Provision of Track Category and Traffic Data - Procedure	Compliance	Replaces
	(Formerly – Management of the Effects of Changing Traffic Flows	26/08/08	NR/L2/BUS/02106
	on Maintenance) Issue 4; Jun 08		lss 3; Dec 07

This document defines the process for identifying, evaluating and providing information about track category, planned traffic flows and short-term changes to traffic. This enables informed decisions to be made about asset stewardship, inspection, maintenance and renewal. *Price: D (Contains NR/BS/LI/305)*

 NR/L2/HAM/02201
 Management of Risk Arising from Deferred Renewals Issue 5; Jun 16
 Compliance 03/09/16
 Replaces

 NR/L2/HAM/02201 Iss 4; Mar 12

This standard sets out the process to mitigate the risks arising from a re-scheduled prioritised renewal or an incomplete delivery of the scope of a renewal.

Price: B

 NR/L3/AMG/02107
 Provision of Track Category and Traffic Data - Work Instruction Issue 3; Jun 08
 Compliance 01/12/07
 Replaces

 NR/L3/BUS/02107 Iss 2; Dec 07

Level 3

This standard defines the process for identifying, evaluating and providing information about track category, planned traffic flows and short-term changes to traffic. This enables informed decisions to be made about asset stewardship, inspection, maintenance and renewal.

Price: D

Level 1

4.21 SYSTEM ENGINEERING

4.21.3 Railway System Engineering

NR/L2/RSE/0005	Product Design for Reliability Issue 2; Dec 17	Compliance 03/03/18	Replaces NR/L2/RSE/0005 Iss 1; Jun 16

Loval 2

This business process integrates proven tools and methodologies into a supplier's existing design processes to create documented, traceable, controlled evidence of reliability, availability and maintainability. It helps enable compliance with BS EN 50126 before product acceptance (PA) is granted by Network Rail and addresses train delay risk resulting from asset reliability.

Price: E

NR/L2/RSE/070	Engineering Verification Issue 2; Dec 11	Compliance 03/03/12	Replaces NR/L3/EBM/070 lss 1 NR/L3/EBM/071 lss 1

Engineering Verification is a part of Network Rail's assurance process for confirming that infrastructure assets are fit for purpose.

Price: D

|--|

Network Rail Assurance Panel (NRAP) governs a number of Network Rail processes on behalf of Network Rail's Executive through the STE Business Performance Management Group (STE BPMG).

These processes help Network Rail comply with its statutory responsibilities and Health and Safety Management System when a change is introduced that could change the risk profile of Network Rail Infrastructure.

This module sets out how NRAP carries out these responsibilities and delegates authority to bodies and individuals within Network Rail.

Price: E Standard only; Complete, Phone See below for details of modules and individual pricing

NR/L2/RSE/100/	Module	Issue	Issue Date	Price
01	Network Rail Assurance Panel	2	Dec 2015	С
02	Application of the Common Safety Method for Risk Evaluation and Assessment	3	Dec 2015	D
03	The Application of the Interoperability Regulations for Insfrastructure Projects	2	Dec 2015	D
04	Introduction of New or Modified Vehicles	2	Dec 2015	В
05	Product Acceptance and Change to Network Rail Operational Infrastructure	3	Dec 2017	D
07	System Review Panels	2	Dec 2015	С

NR/L2/RSE/30041	Electromagnetic Compatibility (EMC) Assurance Process	Compliance	Replaces
	Issue 2; Jun 12	01/09/12	NR/L2/RSE/30041 Iss

This standard specifies how Network Rail manages the risks of asset failure associated with known uncontrolled electromagnetic phenomena. It supports the Network Rail policy requirements as specified in NR/L1/RSE/30040, Electromagnetic Compatibility (EMC) Strategy for Network Rail, and its legal obligations under the EMC Regulations (2006).

Price: D

1; Sep 08

4.22 TELECOMS ENGINEERING

Company Standards					
NR/CS/TEL/30101	Telecoms Assurance and Compliance Issue 1; Feb 06		Replaces		
	d sets out the process which Network Rail shall use to ensure complia rvice and that staff working on the assets are competent to do so.	ince of telecoms as	•		
	Specifications				
NR/SP/TEL/30002	Signal Post Telephone Concentrator Systems Issue 4; Apr 06		Replaces RT/E/S/30002 lss 3; Dec 01		
This document defines <i>Price: D</i>	the requirements to be met by a signal box telephone concentrator s	ystem.			
NR/SP/TEL/30024	Fault Priority and Response Times for Operational Telecommunications Services Issue 4; Dec 06	Compliance 03/03/07	Replaces RT/E/S/30024 Iss 3; Jun 05		
	the fault priority and associated response and target corrective action ional Telecommunications Services.	n times which shall	be applied as a minimum		
NR/SP/TEL/30031	Signal Box Telephone Concentrator System Design and Applica Requirements Issue 2; Apr 06	ation	Replaces RT/E/S/30031 lss 1; Dec 00		
This document defines requirements to meet r Price: B	the minimum requirements to be applied in the design of a signal box ailway operating rules.	concentrator syst	em and in the application of		
NR/SP/TEL/30032	Positioning and Labelling of Lineside Telephones Issue 3; Apr 00	6	Replaces RT/E/S/30032 lss 2; Aug 03		
Telephones, are to be a	es how the requirements of the Railway Group Standard GE/RT8048 applied to Network Rail controlled infrastructure. It revises the emerge sition of telephones installed since April 02 into compliance and to brir	ency issue of RT/E/	S/30032 to include retrospective		
NR/SP/TEL/30035	Telecoms Network Terminating Points Issue 2; Dec 05		Replaces RT/E/S/30035 lss 1; Jun 03		
	es the boundaries between different parts of the telecoms network. It icular, it provides clear direction when failures arise as to what extent sing normally.				
NR/SP/TEL/50016	Methodology for the Demonstration of Compatibility with Teleco Issue 3; Apr 06	oms Systems	Replaces NR/GN/TEL/50016 lss 2; Dec 05		
	cument is to provide a methodology to demonstrate electro-magnetic s on the ac and dc electrified railway on Network Rail controlled infras		operational telecommunications		
RT/E/S/11189	Testing Telephones at Level Crossings Issue 3; Jun 05		Replaces RT/E/S/11189 lss 2; Aug 01		
This instruction details level crossing telephon <i>Price:</i> C		Itered level crossin	g installations equipped with a		
	Product Specifications				
NR/PS/TEL/00014	Telecommunications Optical Fibre Cable Issue 4; Apr 06		Replaces RT/E/PS/00014 Iss 3; Jun 03		
This document is for us	se in procuring polyethylene sheathed ZHLS sheathed optical fibre tru	nk telecommunica	tions cables.		

4.22 TELECO	MS ENGINEERING	TEL Prod Specs
NR/PS/TEL/00015	Unit Twin Copper Telecommunications Cable Issue 3; Apr 06	Replaces RT/E/PS/00015 lss 2; Jun 03
This document is for <i>Price: D</i>	use in procurement contracts for polyethylene sheathed and ZHLS sheathed external co	opper telecommunications cables.
NR/PS/TEL/00025	Synchronous Digital Hierarchy Multiplexing Equipment Issue 2; Apr 06	Replaces RT/E/PS/00025 lss 1; Feb 02
	ation states the minimum requirements for synchronous digital hierarchy multiplexing eq systems providing services for operational railway and business applications.	uipment forming part of
NR/PS/TEL/00026	Primary PCM Multiplex Equipment Issue 2; Apr 06	Replaces RT/E/PS/00026 lss 1; Feb 02
	ation states the minimum requirements for primary PCM multiplex equipment forming pa operational railway and business applications.	art of telecommunications systems
NR/PS/TEL/00027	Digital Subscriber Line Transmission Equipment Issue 2; Apr 06	Replaces RT/E/PS/00027 lss 1; Feb 02
	ation states the minimum requirements for digital subscriber line transmission equipmen rvices for operational railway and business applications.	t forming part of telecommunications
NR/PS/TEL/00028	Controlled Climate Trackside Housing for Telecommunications Equipment Issue 2; Apr 06	Replaces RT/E/PS/00028 lss 1; Feb 02
	ation states the minimum requirements for Controlled Climate Trackside Housings for Tal railway and business services.	elecommunications Equipment
NR/PS/TEL/30107	Telecoms Lineside Copper Cable Enclosures Issue 1; Jun 06	Replaces
	quirements for non-climate controlled, non power fed lineside telecom copper cable end o accommodate copper cable terminations, and as such the enclosures may be in the fo eir associated posts.	1
NR/PS/TEL/31102	Screening Conductor for the Immunisation of Telecommunications Cables Issue 1; Dec 06	Replaces

A product specification which shall be used when procuring a screening conductor for the immunisation of telecommunications cables on Network Rail infrastructure.

NR/L1/TEL/30029	Telecoms Installation Issue 4; Mar 10	Compliance 06/03/10	Replaces NR/L1/TEL/30029 Iss 3; Aug 08

This company standard details the process which shall be used for the installation of telecoms assets on Network Rail infrastructure.

Price: B

	NR/L1/TEL/30092	Telecoms Testing and Commissioning Procedure Issue 4; Dec 16	Compliance 04/03/17	Replaces NR/L1/TEL/30092 Iss 3; Mar 10
--	-----------------	---	------------------------	--

The purpose of the standard is to detail the procedure for testing and commissioning of telecoms equipment and systems installed on Network Rail controlled infrastructure.

The testing and commissioning activity is essential for validating and verifying the design meets the requirements.

Price: C

NR/L1/TEL/30099 Telecoms Asset Management Issue 4; Mar 10 Compliance 06/03/10 Replaces NR/L1/TEL/30099 Iss NR/L1/TEL/30099 Iss	3; Aug 08
---	-----------

This standard sets out the process which Network Rail shall use to manage its telecoms assets.

Price: C

NR/L1/TEL/30100	Telecoms Design Issue 3; Mar 10	Compliance 06/03/10	Replaces NR/L1/TEL/30100 lss 2; Aug 08
		00/03/10	NIVE I/ I EL/30 100 133 2, Aug 00

This company standard details the procedure for the design of telecoms equipment and systems on Network Rail controlled infrastructure. It also details the procedure for the management, control and safety requirements of the design process. Price: D

NR/L1/TEL/30102	Network Rail Asset Management Policy – Telecommunications	Compliance	Replaces
	Engineering Issue 1; Sep 09	05/09/09	New at Issue 73

The purpose of this document is to set the principles of how Telecommunications Assets are to be managed through their life-cycle to meet the defined output requirements of each Route.

Price: C

	Level 2		
NR/L2/TEL/00013	Specification for Cable Troughing Issue 4; Mar 16	Compliance 04/06/16	Replaces NR/L2/TEL/00013 Iss 3; Mar 10
This document is to provide a performance specification for cable troughing products. The specification recognises that apart from the traditional			

reinforced concrete troughing, troughing can be made from a wide range of materials.

Price: D

NR/L2/TEL/30003	Immunity Test Requirements for Lineside Communications	Compliance	Replaces
	Systems Issue 4; Dec 16	04/03/17	NR/L2/TEL/30003 Iss 3; Jun 09

Network Rail's overhead AC electrification infrastructure can induce interference into lineside copper telecommunications cables. This process provides the methodology to test telecommunications equipment and systems for performance suitability when connected to these copper cables with induced interference.

Price: D

NR/L2/TEL/30022	Engineering Assurance Arrangements for Communications	Compliance	Replaces
	Engineering Schemes and Services Issue 7; Jun 11	03/09/11	NR/L2/TEL/30022 Iss 6; Mar 10
		/	

To define procedures for the technical acceptance requirements for changes to the infrastructure to telecommunications schemes and services. Price: C

NR/L2/TEL/30025	Standby Power Supply Requirements for Telecommunications	Compliance	Replaces
	Equipment Issue 5; Dec 17	03/03/18	NR/L2/TEL/30025 Iss 4; Sep 09

This specification sets out requirements for the provision of a standby power supply to enable Network Rail owned operational telecommunications equipment to continue to operate for a given period after the loss of the normal or primary power supply source.

Price: C

4.22 TELECOMS ENGINEERING	TEL
	Level 2

NR/L2/TEL/30026	Operation and Management of the National Radio Network	Compliance	Replaces
	Issue 5; Mar 10	06/03/10	NR/L2/TEL/30026 Iss 4; Aug 08

The purpose of this document is to describe the Network Rail company policy to support the operation and management of the national radio network.

Price: D

NR/L2/TEL/30027	Technical Requirements for Legacy Train Radio	Compliance	Replaces
	Communication Issue 5; Mar 10	06/03/10	NR/L2/TEL/30027 Iss 4; Aug 08

This document identifies the technical requirements for legacy analogue radio systems providing two-way speech communication to trains to ensure their compliance with Railway Group standard GE/RT8080. It does not apply to GSM-R, GSM-P, IVRS or Shunting radio systems. It shall cease to apply after 1st January 2011 unless the specific restriction in GE/RT8080 section 2.3.3 is amended or removed. *Price: C*

NR/L2/TEL/30028	Installation of Operational Telecommunications Equipment	Compliance	Replaces
	Issue 3; Mar 10	06/03/10	NR/SP/TEL/30028 Iss 2; Oct 05

This specification in support of NR/L1/TEL/30029 sets out the minimum requirements for the management of installation of Operational Telecommunications equipment on Network Rail Infrastructure. These requirements are based on Railway Group Standard GK/RT0208. *Price: C*

NR/L2/TEL/30033	Inspection and Surveillance of Telecommunications	Compliance	Replaces
	Engineering Activities Issue 7; Mar 10	06/03/10	NR/L2/TEL/30033 Iss 6; Jun 08
	Ligitecting Activities issue 7, Mar 10	00/03/10	NIVEZ/TEE/00000 100 0, 0011 00

This specification is intended to verify that maintenance contractors are effective in the application of group and company standards and have a suitable understanding of the maintenance requirements

Price: B

NR/L2/TEL/30034	Radio Mast Lightning Protection and Earthing Systems	Compliance	Replaces
	Issue 4; Mar 10	06/03/10	NR/L2/TEL/30034 Iss 3; Aug 08

This standard details the design requirements for a lightning protection and earthing system (LP&ES) for permanent radio mast or tower structures located on Network Rail land, property or TOC leased land to minimise the risk to personnel and equipment.

Price: D

NR/L2/TEL/30036	Booster Transformer Outages: Managing the Consequences	Compliance	Replaces
	for Telecommunication Systems Issue 4; Aug 08	26/08/08	NR/SP/TEL/30036
			lee 3. Apr 06

This specification details the actions to be taken during a booster transformer outage to protect staff from the possibility of receiving an electric shock from contact with telecoms cables or circuits connected to them.

Price: C

NR/L2/TEL/30066	Signalling and Telecommunications Telecoms Clearance for	Compliance	Replaces
	Fixed Transmitters Issue 7; Mar 10	06/03/10	NR/L2/TEL/30066 Iss 6; Aug 08

The purpose of this procedure is to detail the telecoms clearance process to reduce the risk of interference from fixed transmitters to as low as reasonably practicable (ALARP).

Price: D

NR/L2/TEL/30067	The Transmission of Safety Related Information Issue 2; Dec 11	Compliance 03/03/12	Replaces NR/L2/TEL/30067 Iss 1; Jun 11
		03/03/12	NR/L2/TEL/30067 Iss 1; Jun 11

This standard specifies control measures to reduce risks associated with the transmission of Safety Related Information across Network Rail Communications Infrastructure and independently owned infrastructure so far as is reasonably practicable (SFAIRP).

Price: B

NR/L2/TEL/30069	Specification for the Inspection and Minor Maintenance of	Compliance	Replaces
	Lineside S&T Cable Routes Issue 2; Mar 09	05/09/09	NR/WI/TEL/30069 lss 1; Jun 06

This telecoms maintenance instruction defines the inspection and minor maintenance requirements for S&T lineside cable routes so that they can be kept in good order to suitably protect the cables within.

Price: C

4.22 IELECO	MS ENGINEERING		TI Leve
NR/L2/TEL/30070	Specification for the Maintenance of Telecoms Copper Cables Issue 2; Mar 09	Compliance 05/09/09	Replaces NR/WI/TEL/30070 Iss 1; Jun 0
This telecoms mainter Price: C	nance instruction defines the maintenance requirements for copper cal	bles in use on Net	twork Rail infrastructure.
NR/L2/TEL/30072	Specification for the Maintenance of DOO(P) CCTV, Guard- Assisted CCTV and DOO Mirror Systems Issue 3; Dec 12	Compliance 02/03/13	Replaces NR/L2/TEL/30072 Iss 2; Mar 0
	the maintenance requirements for DOO CCTV(Driver Only Operated on Network Rail infrastructure.	Closed Circuit tele	evision) guard-assisted and DOO
NR/L2/TEL/30073	Specification for the Maintenance of Driver-to-Signalbox Radio Systems (CSR and SMA) Issue 2; Mar 09	Compliance 05/09/09	Replaces NR/WI/TEL/30073 lss 1; Jun 0
This instruction define Price: C	s the maintenance requirements for Cab Secure Radio systems in use	e on Network Rail	infrastructure.
NR/L2/TEL/30075	Specification for the Maintenance of Electro-mechanical Concentrators Issue 2; Mar 09	Compliance 05/09/09	Replaces NR/WI/TEL/30075 lss 1; Jun 06
This instruction define Price: D	s the maintenance requirements for electro-mechanical concentrators	used by Network	Rail.
NR/L2/TEL/30078	Specification for the Maintenance of Network Control Processor Systems Issue 2; Mar 09	Compliance 05/09/09	Replaces NR/WI/TEL/30078 lss 1; Jun 0
This instruction define Price: B	s the maintenance requirements for Network control processor system	ns in use on Netw	ork Rail infrastructure.
NR/L2/TEL/30079	Specification for the Maintenance of National Radio Network (NRN) and Overlay Radio Network (ORN) Issue 2; Mar 09	Compliance 05/09/09	Replaces NR/WI/TEL/30079 lss 1; Jun 0
This instruction define Rail infrastructure. Price: C	s the maintenance requirements for the National Radio Network and C	Overlay Radio Net	twork systems in use on Network
NR/L2/TEL/30080	Specification for the Maintenance of Whiteley PETS Issue 3; Jun 14	Compliance 06/09/14	Replaces NR/L2/TEL/30080 Iss 2; Mar 0
	aining and testing Whiteley public emergency telephone system (PETS entify potential failures before they become service affecting	6) is to decrease t	the incidence of failures through
NR/L2/TEL/30083	Specification for the Maintenance of Telephone Instruments in Operational Buildings Issue 2; Mar 09	Compliance 05/09/09	Replaces NR/WI/TEL/30083 lss 1; Jun 0
This telecoms mainter operational buildings. Price: C	nance instruction defines the maintenance and functional testing that N	letwork Rail requi	ire for their telephones used in
NR/L2/TEL/30084	Specification for the Maintenance of Lineside Telephones and Tail Cables Issue 3; Jun 14	Compliance 06/09/14	Replaces NR/WI/TEL/30084 Iss 2; Mar 0
	aining and testing lineside telecom services is to decrease the incidence re they become service affecting.	ce of failures throu	ugh deterioration and to identify
NR/L2/TEL/30085	Specification for the Maintenance of Electronic PABX Concentrators Issue 2; Mar 09	Compliance 05/09/09	Replaces NR/WI/TEL/30085 Iss 1; Jun 0
This instruction define Price: D	s the maintenance requirements for Electronic PABX concentrators us	ed by Network Ra	ail.

4.22 TELECO	MS ENGINEERING		TEL Level 2
NR/L2/TEL/30086	Specification for the Maintenance of Telecoms Digital Transmission Systems Issue 3; Dec 12	Compliance 02/03/13	Replaces NR/L2/TEL/30086 Iss 2; Mar 09
This telecoms mainten infrastructure. <i>Price: C</i>	nance instruction defines the maintenance requirements form telecor	ns digital transmiss	ion systems in use on Network Rail
NR/L2/TEL/30087	Specification for the Maintenance of UHF Spot Scheme and Marine Radio Systems Issue 2; Mar 09	Compliance 05/09/09	Replaces NR/WI/TEL/30087 Iss 1; Jun 06
This instruction define Price: C	s the maintenance requirements for UHF spot and marine radio syst	em in use on Netwo	ork Rail infrastructure.
NR/L2/TEL/30094	Installation of Telecommunications Equipment and Systems Issue 2; Mar 10	Compliance 06/03/10	Replaces NR/SP/TEL/30094 Iss 1; Jun 06
	upport of Company Standard NR/L1/TEL/30029 - Telecoms Installat communications equipment on Network Rail infrastructure through th		
NR/L2/TEL/30095	Specification for the Maintenance of Radio Electronic Token Block Telecoms Equipment Issue 2; Mar 09	Compliance 05/09/09	Replaces NR/WI/TEL/30095 lss 1; Jun 06
This instruction define <i>Price: C</i>	s the telecoms maintenance requirements for Radio Electronic Toke	n Block in use on N	etwork Rail infrastructure.
NR/L2/TEL/30097	Specification for the Maintenance of Lineside Plug Points and Tunnel Emergency Communication Systems (Pinch Wires) Issue 2; Mar 09	Compliance 05/09/09	Replaces NR/WI/TEL/30097 Iss 1; Jun 06
	nance instruction defines the maintenance and functional testing that ergency communications systems (excludes Severn Tunnel installation		res for their lineside telephone plug
NR/L2/TEL/30098	Testing and Commissioning of Telecommunications Equipment and Systems Issue 2; Aug 08	Compliance 26/08/08	Replaces NR/SP/TEL/30098 Iss 1; Feb 06
	support of Company Standard NR/CS/TEL/30092 Telecommunication the testing and commissioning of telecoms assets on Network Rail co		
NR/L2/TEL/30105	Compliance with Fixed Telecoms Network Design Criteria Issue 2; Dec 10	Compliance 04/12/10	Replaces NR/SP/TEL/30105 lss E1; Feb 07
	ndates the use of Fixed Telecoms Network design criteria for projects Network Rail infrastructure	supplying telecom	s cables and transmission
NR/L2/TEL/30109	Maintenance of Plasma Displays (SISS) Issue 2; Jun 10	Compliance 05/06/10	Replaces NR/WI/TEL/30109 lss 1; Aug 06
Rail and/or the SFO. 7	is the requirements for an inspection regime by the telecoms maintai The purpose of undertaking maintenance is to ensure that plasma sc functional and to identify defects before they become service effectir	ners of Plasma scre reen displays where	een displays used by Network
ND/I 2/TEL /20110	Specification for the Maintenance of CCTV Cameras	Compliance	Poplaças

NR/L2/TEL/30110	Specification for the Maintenance of CCTV Cameras	Compliance	Replaces
	Issue 2; Mar 09	05/09/09	NR/WI/TEL/30110 Iss 1; Aug 06

This instruction defines the requirements for an inspection regime by the telecoms maintainers of CCTV cameras used by Network Rail and/or the SFO.

Price: B

	IS ENGINEERING		TE Leve
NR/L2/TEL/30111	Specification for the Maintenance of CCTV Monitoring	Compliance	Replaces
This instruction defines Rail and/or the SFO. Price: B	Equipment Issue 2; Mar 09 the requirements for an inspection regime by the telecoms maintain	05/09/09 ners of CCTV monito	NR/WI/TEL/30111 Iss 1; Aug 0 pring equipment used by Networ
NR/L2/TEL/30112	Specification for the Maintenance of Customer Information	Compliance	Replaces
This instruction defines Network Rail and/or the Price: B	System Monitors Issue 2; Mar 09 the requirements for an inspection regime by the telecoms maintain a SFO.	05/09/09 hers of customer info	NR/WI/TEL/30112 Iss 1; Aug 0 ormation system monitors used I
NR/L2/TEL/30113	Specification for the Maintenance of Clocks Issue 2; Mar 09	Compliance 05/09/09	Replaces NR/WI/TEL/30113 Iss 1; Aug 0
This instruction defines Price: B	the requirements for an inspection regime by the telecoms maintain	ners of clocks used b	by Network Rail and/or the SFO.
NR/L2/TEL/30114	Specification for the Maintenance of CIS Computers Issue 2; Mar 09	Compliance 05/09/09	Replaces NR/WI/TEL/30114 lss 1; Aug 0
This instruction defines by Network Rail and/or <i>Price: B</i>	the requirements for an inspection regime by the telecoms maintain the SFO.	ners of customer info	ormation system computers used
NR/L2/TEL/30115	Specification for the Maintenance of CCTV Video Recorders Issue 2; Mar 09	Compliance 05/09/09	Replaces NR/WI/TEL/30115 Iss 1; Aug 0
This instruction defines and/or the SFO. <i>Price: B</i>	the requirements for an inspection regime by the telecoms maintain	ners of CCTV video	recorders used by Network Rail
NR/L2/TEL/30117	Specification for the Maintenance of Help Points Issue 2; Mar 09	Compliance 05/09/09	Replaces NR/WI/TEL/30117 lss 1; Aug (
This instruction defines SFO. <i>Price: B</i>	the requirements for an inspection regime by the telecoms maintain	ners of help points u	sed by Network Rail and/or the
NR/L2/TEL/30118	Specification for the Maintenance of LCD/LED Displays Issue 2; Mar 09	Compliance 05/09/09	Replaces NR/WI/TEL/30118 Iss 1; Aug 0
This instruction defines the SFO. <i>Price: B</i>	the requirements for an inspection regime by the telecoms maintain	ners of LCD/LED dis	plays used by Network Rail and
NR/L2/TEL/30119	Specification for the Maintenance of Public Address PCs Issue 2: Mar 09	Compliance 05/09/09	Replaces NR/WI/TEL/30119 lss 1: Aug 0
This instruction defines and/or the SFO. <i>Price: B</i>	the requirements for an inspection regime by the telecoms maintain		, 0
NR/L2/TEL/30120	Specification for the Maintenance of Public Address Systems Issue 2; Mar 09	Compliance 05/09/09	Replaces NR/WI/TEL/30120 Iss 1; Aug 0
This instruction defines and/or the SFO. <i>Price: B</i>	the requirements for an inspection regime by the telecoms maintair		-
NR/L2/TEL/30121	Specification for the Maintenance of Recorded Announcement Equipment Issue 2; Mar 09	Compliance 05/09/09	Replaces NR/WI/TEL/30121 Iss 1; Aug 0
This instruction defines Network Rail and/or the <i>Price: B</i>	the requirements for an inspection regime by the telecoms maintain SFO.	ners of recorded ann	ouncement equipment used by

Price: B

NR/L2/TEL/30122	Specification for the Maintenance of Electronic PABX	Compliance	Replaces
	Switches Issue 2; Mar 09	05/09/09	NR/WI/TEL/30122 lss 1; Aug 06

The purpose of maintaining PABX switches is to decrease the incidence of failures through deterioration and to identify potential failures before they become service affecting

Price: B

NR/L2/TEL/30124	Specification for the Maintenance of GSM-R Radio BTS, BSC,	Compliance	Replaces
	TCU, Repeater & IVRS Equipment Issue 2; Dec 12	02/03/13	NR/L2/TEL/30124 Iss 1; Mar 09

The purpose of maintaining and testing these radio systems is to decrease the incidence of failures through deterioration and to identify potential failures before they become service affecting.

Price: C (Contains NR/BS/LI/314 (Expired))

NR/L2/TEL/30125	Communications with Electrical Control Rooms - ETD	Compliance	Replaces
	Network Testing Specification Issue 1; Mar 09	05/09/09	New at Issue 71

This document defines the requirements for the functional testing of the 17x short code dialling service provided on the railway voice communications system either by Network Rail's own operational switches or those provided to Network Rail under contractual agreements by third parties.

Price: B

NR/L2/TEL/30126	Specification for the Maintenance of Analogue Transmission	Compliance	Replaces
	Systems Issue 1; Mar 10	06/03/10	New at Issue 75

This telecoms maintenance instruction defines the maintenance requirements for Telecoms Analogue Transmission systems in use on Network Rail infrastructure.

Price: B

NR/L2/TEL/30127	GSM-R Air Interface Functionality, Availability Management	Compliance	Replaces	
	and Compliance Validation Issue 4; Jun 18	02/09/18	NR/L2/TEL/30127 Iss 3; Mar 10	1

This specification defines how the technical and operational functionality of the Global System for Mobile Communications (Rail) (GSM-R) system air interface will be assured throughout its operational life.

Price: C

NR/L2/TEL/30130	Electronic Visual Customer Information Systems	Compliance	Replaces
	Issue 3; Sep 09	02/11/09	NR/L2/TEL/30130 Iss 2; Aug 08

This standard sets out the minimum requirements that shall be met by electronic visual customer information systems installed on stations. These minimum standards have been defined to meet statutory requirements and to ensure that there is some consistency between installations undertaken in different locations and by different contractors/suppliers.

Price: D

NR/L2/TEL/30132	Asset Management of Station Information and Surveillance	Compliance	Replaces
	Systems (SISS) Issue 1; Jun 11	03/09/11	New at Issue 80

The purpose of this standard is to define the process to be undertaken when a change is made to any part of the 'Station Information Security Systems' (SISS) owned by Network Rail on any Franchised or managed station.

Price: C

NR/L2/TEL/30134	Design and Installation Requirements for Public	Compliance	Replaces
	Announcement, Voice Alarm and Long Line Public	05/12/09	NR/L2/TEL/30134 lss 1; Dec 07
	Announcement Systems Issue 2; Sep 09		

This standard details the requirements for public announcement, voice alarm and long line public announcement systems on Network Rail infrastructure.

Price: D

NR/L2/TEL/30135	Technical Requirements for Security CCTV Systems on Network Rail Infrastructure Issue 3; Mar 10	Compliance 06/03/10	Replaces NR/L2/TEL/30135 Iss 2; Aug 08
-----------------	--	----------------------------	---

This specification details Network Rail's requirement to provide high quality CCTV systems in order to improve passenger safety and to combat crime, terrorism and disorder.

New at Issue 72

NR/L2/TEL/30136 Testing Requirements - Security CCTV Issue 1; Jun 09 Compliance Replaces 05/09/09

This Standard, in support of NR/L2/TEL/30098 - Testing and Commissioning of Telecommunications Equipment and Systems, details the tests that are required to be carried out on a Security CCTV installation that falls under the scope of NR/L1/TEL/30092, Telecommunication Testing and Commissioning Procedure.

Price: C

NR/L2/TEL/30141	Tunnel Emergency Communication Wire Product	Compliance	Replaces
	Specification Issue 1; Jun 10	04/09/10	New at Issue 76

This document details the parameters which Tunnel Emergency Communication wires shall be assessed to demonstrate their suitability to be used on Network Rail's infrastructure.

Price: B

NR/L2/TEL/30143	Line Side Telephones Product Specification Issue 1; Jun 10	Compliance	Replaces
		04/09/10	New at Issue 76

Provides a reference for line side telephone product specification proposed for operational communications.

Price: C

NR/L2/TEL/30146	Product Specification for UMTS, GSM and GSM-R Modems	Compliance	Replaces
	Issue 2; Dec 10	04/12/10	NR/L2/TEL/30146 lss 1; Sep 10

Provides requirements and guidance for the selection of a UMTS/GSM/GSM-R modem capable of transmitting speech and/or data to a defined control point via the public UMTS/GSM/GPRS networks, or via Network Rail's GSM-R network.

Price: B

NR/L2/TEL/30147	Product Specification for Wireless Connectivity Solutions	Compliance	Replaces
	Issue 1; Sep 10	04/09/10	New at Issue 77

Provides requirements and guidance for the selection of wireless devices exempt of product acceptance requirements.

Price: B

NR/L2/TEL/30151	Design and Installation of Station Cabling Issue 1; Dec 10	Compliance	Replaces
		05/03/11	New at Issue 78

The purpose of this standard is to promote better cabling standards on stations. Its aims are to deploy best practice, to encourage standardisation, to promote fitness for purpose and longevity, to provide for future needs and to produce visually pleasing station cabling. Through this standard, Network Rail as the Infrastructure Manager or Landlord sets out the telecom cabling requirements for all stations owned by Network Rail, including franchised stations.

Price: C

NR/L2/TEL/30156	Functional Requirements for Safety Related Communications	Compliance	Replaces
	Equipment for On Track Plant Working Issue 1; Dec 11	03/03/12	New at Issue 82

Provides technical requirements and guidance for the selection of a full duplex voice communication system to allow conference style communication, which can be utilised during On Track Plant (OTP) activities, such as Tandem Lifting. There is a requirement for such a system during safety critical OTP operations where constant communication between machinery & its operators are essential. The specification must be used as a part of wider suite of documentation describing the equipment and processes forming a safe system of work.

Price: B

NR/L2/TEL/30160	Specification for Optical Fibre Network Design	Compliance	Replaces
	Issue 2; Mar 17	03/09/11	NR/L2/TEL/30160 lss 1; Jun 11

The purpose of this standard is to set out the principles and considerations to be taken into account for additions to, or modifications of, Network Rail's optical fibre infrastructure with the objectives of maximise its potential capacity and applying a consistent approach that will perpetuate reliability, availability and maintainability.

Price: D

NR/L2/TEL/30161	Supply of Optical Fibre Patchcord and Pigtail Assemblies	Compliance	Replaces
	Issue 1; Jun 11	03/09/11	New at Issue 80
		00,00,11	How at lood of of

This standard sets out the technical requirements that optical patchcords and pigtails procured for use in Network Rail's optical fibre telecommunications network shall meet.

NR/L2/TEL/30182	Specification for Secure
	of Network Rail Telecom
	Custome and Devision Is

of Network Rail Telecom Internet Protocol (IP) Networks, Systems and Devices Issue 1; Mar 17 Compliance 03/06/17

Replaces New at Issue 103

The purpose of this standard is to specify the application of security controls required to protect Network Rail Telecom Internet Protocol (IP) networks in order to manage security risks to IP networks, network devices and connected systems throughout their operational lifecycle. *Price:* C

Configuration and Management

NR/L2/TEL/30184	Specification for Network Rail Telecoms Systems	Compliance	Replaces
	Architecture, Technical Design and Test Assurance	02/09/17	New at Issue 104
	Issue 1; Jun 17		

The purpose of this L2 Specification is to set the necessary standards and controls to be applied to all Systems Architecture, Technical Design and Test Assurance activities required for business capability deployment, capability uplift, changes to current Business Support Systems (BSS), Operations Support Systems (OSS) applications and/or IT infrastructure.

Price: D

NR/L2/TEL/31001	Telecom Maintenance Testing & Fault Investigation Process	Compliance	Replaces
T.	Issue 4; Mar 18	02/06/18	NR/L2/TEL/31001 Iss 3; Dec 09

The purpose of the Telecom Maintenance Testing & Fault Investigation Process handbook (TMT&FIP) is to manage and minimise risks associated with Moving Train / Loss of /miscommunication of voice and data transmission for Safety and Operational Critical Services (e.g. SSI, Axle Counters, SCADA) by making certain the fundamental causes of safety related telecommunications failures are identified and through maintenance testing, equipment is returned to service in a safe and controlled manner and that any replacements are working correctly

Price: Phone

NR/L2/TEL/31002	Maintenance of Telecommunications Equipment	Compliance	Replaces
	Issue 5; Jun 18	01/09/18	NR/L1/TEL/30093 Iss 3; Mar 10,
			NR/L2/TEL/31002 Iss 4; Mar 10

This specification sets out the maintenance and management responsibilities for persons engaged in the maintenance of telecommunication equipment used by Network Rail.

Price: C

Telecommunications Cables due to Electrification Systems 06/03/10 NR/L2/TEL/31107 lss 1; Jun 0 Issue 2; Mar 10	NR/L2/TEL/31107		Compliance 06/03/10	Replaces NR/L2/TEL/31107 lss 1; Jun 09
---	-----------------	--	----------------------------	---

This standard defines the test limits and test methods for induced voltages on copper telecommunications cables due to AC electrification systems in normal and credible failure modes.

Price: D Additional Excel Content Available: Phone

NR/L2/TEL/31108	Specification for B.T. Circuits – Procurement Requirements	Compliance	Replaces
	Issue 3; Mar 10	06/03/10	NR/L2/TEL/31108 lss 2; Aug 08

This standard defines the requirements to be used when BT circuits are procured by Network Rail for use in signalling, operational telecommunications or traction electrification control systems.

Price: D

NR/L2/TEL/31111	Design and Installation Requirements for Driver Only	Compliance	Replaces
	Operation (Passenger) Systems Issue 3; Jun 11	02/07/11	NR/L2/TEL/31111 Iss 2; Dec 09

This standard in support of NR/L1/TEL/30100 – Telecoms Design, mandates the requirements for the design of Driver Only Operation (DOO) viewing systems on Network Rail infrastructure when this is the chosen method of train dispatch.

Price: D

NR/L2/TEL/31114	Product Specification For Telecoms Jumper Wire	Compliance	Replaces
	Issue 1; Dec 08	01/03/09	New at Issue 70

This specification details the requirements for single twisted pair telecommunications jumper wire which is suitable for use on Network Rail's infrastructure.

TEL Level 3

NR/L3/TEL/0022	Preventive Maintenance of Operational Telecoms Assets Issue 3; Mar 10	Compliance 06/03/10	Replaces NR/L3/MTC/TE0022 Iss 2; Aug 08
	ocument is to define the roles and responsibilities in the planning of r ning process and timescales. It applies to Network Rail maintenance		e activities of telecom assets to fit ir
NR/L3/TEL/0023	Management of SINCS Records for Telecoms Assets Issue 3; Mar 10	Compliance 26/08/08	Replaces NR/L3/MTC/TE0023 Iss 2; Aug 08
The purpose of this pr maintenance staff. Price: C	rocedure is to define the management of the SINCS sign off process	for telecoms assets	maintained by Network Rail
NR/L3/TEL/0092	Process for the Disconnection and at Risk Process for Telecom Bearer Circuits and Systems Issue 5; Jun 17	Compliance 02/09/17	Replaces NR/L3/TEL/0092 lss 4; Jun 11
agreeing the method of telecoms equipment t	andard is to define the processes to be followed and the requiremen of temporary handover/ hand-back of Network Rail telecom assets or hat may carry safety critical circuits between NRT and authorised site erational railway and personal injury to staff and customers of the rai	r on any other equip e engineer. Applicat	oment that can affect operational
NR/L3/TEL/30071	Specification for the Maintenance of Telecoms Optical Fibre Cables Issue 3; Sep 11	Compliance 03/09/11	Replaces NR/L2/TEL/30071 Iss 2; Mar 09
This instruction define	es the maintenance requirements for optical fibre cables and fibre ter	minations in use on	Network Rail telecoms
Price: B			
NR/L3/TEL/30074	Specification for the Maintenance of Telecommunication	Compliance	Replaces
	Earths and Screening Systems Issue 3; Sep 11	03/09/11	NR/L2/TEL/30074 Iss 2; Mar 09
This instruction define Price: B	•	03/09/11	NR/L2/TEL/30074 Iss 2; Mar 09
	Earths and Screening Systems Issue 3; Sep 11	03/09/11	NR/L2/TEL/30074 Iss 2; Mar 09 Network Rail infrastructure.
Price: B NR/L3/TEL/30076 This instruction directs	Earths and Screening Systems Issue 3; Sep 11 es the maintenance requirements for telecoms earths and screening a The Maintenance of Processor Controlled Concentrators Issue 3; Mar 18 s the maintainer to the requirements for the maintenance of processor maintain the required availability and manage the asset life efficiently	03/09/11 systems in use on N Compliance 02/06/18 or controlled concer	NR/L2/TEL/30074 Iss 2; Mar 09 Network Rail infrastructure. Replaces NR/L2/TEL/30076 Iss 2; Mar 09 htrators in use within Network
Price: B NR/L3/TEL/30076 This instruction directs Rail. It is intended to r miscommunication at Price: C	Earths and Screening Systems Issue 3; Sep 11 es the maintenance requirements for telecoms earths and screening a The Maintenance of Processor Controlled Concentrators Issue 3; Mar 18 s the maintainer to the requirements for the maintenance of processor maintain the required availability and manage the asset life efficiently	03/09/11 systems in use on N Compliance 02/06/18 or controlled concer	NR/L2/TEL/30074 Iss 2; Mar 09 Network Rail infrastructure. Replaces NR/L2/TEL/30076 Iss 2; Mar 09 Intrators in use within Network mitigate the risk of loss of or Replaces
Price: B NR/L3/TEL/30076 This instruction directs Rail. It is intended to r miscommunication at Price: C NR/L3/TEL/30077 This telecoms mainter distribution cases and	Earths and Screening Systems Issue 3; Sep 11 as the maintenance requirements for telecoms earths and screening a The Maintenance of Processor Controlled Concentrators Issue 3; Mar 18 s the maintainer to the requirements for the maintenance of processor maintain the required availability and manage the asset life efficiently level crossings. Specification for the Maintenance of Cable Distribution	03/09/11 systems in use on N Compliance 02/06/18 or controlled concerry this is intended to Compliance 03/09/11 nts for telecommuni	NR/L2/TEL/30074 Iss 2; Mar 09 Network Rail infrastructure. Replaces NR/L2/TEL/30076 Iss 2; Mar 09 Intrators in use within Network mitigate the risk of loss of or Replaces NR/L2/TEL/30077 Iss 2; Mar 09
Price: B NR/L3/TEL/30076 This instruction directs Rail. It is intended to r miscommunication at Price: C NR/L3/TEL/30077 This telecoms mainter distribution cases and Price: C	Earths and Screening Systems Issue 3; Sep 11 es the maintenance requirements for telecoms earths and screening a The Maintenance of Processor Controlled Concentrators Issue 3; Mar 18 s the maintainer to the requirements for the maintenance of processor maintain the required availability and manage the asset life efficiently level crossings. Specification for the Maintenance of Cable Distribution Frames and Location Cases Issue 3; Sep 11 nance instruction defines the maintenance and inspection requireme	03/09/11 systems in use on N Compliance 02/06/18 or controlled concerry this is intended to Compliance 03/09/11 nts for telecommuni	NR/L2/TEL/30074 Iss 2; Mar 09 Network Rail infrastructure. Replaces NR/L2/TEL/30076 Iss 2; Mar 09 Intrators in use within Network mitigate the risk of loss of or Replaces NR/L2/TEL/30077 Iss 2; Mar 09 ications cable distribution frames, Replaces
Price: B NR/L3/TEL/30076 This instruction directs Rail. It is intended to r miscommunication at Price: C NR/L3/TEL/30077 This telecoms maintendistribution cases and Price: C NR/L3/TEL/30081 The purpose of the do	Earths and Screening Systems Issue 3; Sep 11 as the maintenance requirements for telecoms earths and screening s The Maintenance of Processor Controlled Concentrators Issue 3; Mar 18 s the maintainer to the requirements for the maintenance of processor maintain the required availability and manage the asset life efficiently level crossings. Specification for the Maintenance of Cable Distribution Frames and Location Cases Issue 3; Sep 11 nance instruction defines the maintenance and inspection requirement location cases used for cable terminations in use on Network Rail in Work Instruction for the Maintenance of Telecommunication Power Plant, Batteries, Inverters and Uninterruptible Power Supplies Issue 4; Dec 17 pocument is to set out the requirements for maintaining and testing tele supplies in order to decrease the incidence of failures through deteri	03/09/11 systems in use on N Compliance 02/06/18 or controlled concerr r; this is intended to Compliance 03/09/11 nts for telecommuni infrastructure. Compliance 03/03/18 ecoms power plant,	NR/L2/TEL/30074 Iss 2; Mar 09 Network Rail infrastructure. Replaces NR/L2/TEL/30076 Iss 2; Mar 09 Intrators in use within Network mitigate the risk of loss of or Replaces NR/L2/TEL/30077 Iss 2; Mar 09 ications cable distribution frames, Replaces NR/L2/TEL/30081 Iss 3; Jun 14 inverters, batteries and
Price: B NR/L3/TEL/30076 This instruction directs Rail. It is intended to r miscommunication at Price: C NR/L3/TEL/30077 This telecoms mainter distribution cases and Price: C NR/L3/TEL/30081 The purpose of the do uninterruptible power become service affect	Earths and Screening Systems Issue 3; Sep 11 as the maintenance requirements for telecoms earths and screening s The Maintenance of Processor Controlled Concentrators Issue 3; Mar 18 s the maintainer to the requirements for the maintenance of processor maintain the required availability and manage the asset life efficiently level crossings. Specification for the Maintenance of Cable Distribution Frames and Location Cases Issue 3; Sep 11 nance instruction defines the maintenance and inspection requirement location cases used for cable terminations in use on Network Rail in Work Instruction for the Maintenance of Telecommunication Power Plant, Batteries, Inverters and Uninterruptible Power Supplies Issue 4; Dec 17 pocument is to set out the requirements for maintaining and testing tele supplies in order to decrease the incidence of failures through deteri	03/09/11 systems in use on N Compliance 02/06/18 or controlled concerr r; this is intended to Compliance 03/09/11 nts for telecommuni infrastructure. Compliance 03/03/18 ecoms power plant,	NR/L2/TEL/30074 Iss 2; Mar 09 Network Rail infrastructure. Replaces NR/L2/TEL/30076 Iss 2; Mar 09 Intrators in use within Network mitigate the risk of loss of or Replaces NR/L2/TEL/30077 Iss 2; Mar 09 ications cable distribution frames, Replaces NR/L2/TEL/30081 Iss 3; Jun 14 inverters, batteries and

4.22 TELECO	MS ENGINEERING		TEL Level 3
NR/L3/TEL/30088	Planned Preventative Maintenance of Radio Structures, Antennas and Feeders Issue 4; Dec 16	Compliance 04/03/17	Replaces NR/L2/TEL/30088 lss 3; Jun 11
	es the maintenance requirements for Telecoms antennas, feeder sy- rames, fall arrest systems and ancillary equipment in use on Netwo	,	
Price: D			

NR/L3/TEL/30090	Inspection of Telecoms Equipment Rooms Issue 4; Jun 18	Compliance	Replaces
		01/09/18	NR/L3/TEL/30090 lss 3; Sep 11

The purpose of this standard is to mitigate the risks associated with the condition and environment in which Network Rail Telecom (NRT) assets are housed by mandating checks and methods of recording to allow better visibility and rapid rectification. *Price: C*

NR/L3/TEL/30105	Installation of Operational Voice Recorders Issue 3; Mar 10	Compliance	Replaces
		06/03/10	NR/L3/TEL/30105 lss 2; Aug 08

This work instruction in support of NR/SP/TEL/30094 - "Installation of telecoms equipment and systems", mandates the requirements for the installation of operational voice recorders on Network Rail infrastructure which are used to record operational voice circuits. *Price: C*

NR/L3/TEL/30106	Installation of Lineside Telephones Issue 2; Aug 08	Compliance 26/08/08	Replaces NR/WI/TEL/30106
			lss 1; Jun 06

This work instruction in support of NR/SP/TE/30094 – "Installation of telecommunications equipment and systems", mandates the installation requirements for the installation of lineside telephones on Network Rail infrastructure.

Price: C

NR/L3/TEL/30108	Work Instruction for the Manual Installation of	Compliance	Replaces
	Telecommunications Cables Issue 1; Aug 07	01/10/07	

This document sets out the principles to be adopted when installing all types of telecommunications cables by hand pulling techniques or the use of motorised winches.

Price: C

NR/L3/TEL/30133	Asset Condition Assessments for Telecoms Renewals &	Compliance	Replaces
	Enhancement Planning Issue 2; Jun 18	01/09/18	NR/SP/TEL/30133 lss 1; Apr 07

The purpose of this business process is to define the methodology by which information is to be gathered during asset condition assessment of Telecoms Assets to mitigate the risk associated with management of a large portfolio of assets by considering the asset maintainability, operability, condition, reliability, policy and Route requirements in prioritisation of renewal interventions across the portfolio. *Price:* C

NR/L3/TEL/30162	Work Instruction for Jointing, Terminating and Testing	Compliance	Replaces
	Optical Fibre Cables Issue 2; Mar 17	03/06/17	NR/L2/TEL/30162 lss 1; Jun 11

This standard sets out the specific requirements and parameters for jointing, terminating and site acceptance testing of optical fibre cables that comprise, or connect to, Network Rail's optical fibre infrastructure.

Price: D Additional Excel Content Available: Phone

NR/L3/TEL/30170	Work Instruction for the Maintenance of Public Address	Compliance	Replaces
	Voice Alarm (PAVA) Equipment Issue 1; Dec 16	04/03/17	New at Issue 102

The purpose of this document is to manage the risk arising from the failure of Public Address Voice Alarm (PAVA) equipment. i.e. "Loss of SISS when connected to a fire alarm system."

Price: B

NR/L3/TEL/30181	Telecoms Maintenance Work Instructions Handbook Issue 2; Jun 18	Compliance 01/12/18	Replaces NR/L3/TEL/30181 lss 1; Mar 16
This document speci	fies work instructions for maintonance activities on Network Pail	tolocome oquipmont. T	ais contributos to roducing the risk of

This document specifies work instructions for maintenance activities on Network Rail telecoms equipment. This contributes to reducing the risk of equipment failure.

Price: C Standard only; Complete, D See below for details of modules and individual pricing

NR/L3/TEL/30181/	Title	Issue	Issue Date	Price
001	Netrix Switch	1	Mar 2016	В
002	Thameslink Cisco Layer 2/3 Switches	1	Mar 2016	В
004	FTNx Infinera Maintenance	1	Mar 2016	В

TEL Work Inst

NR/L3/TEL/30181/	Title	Issue	Issue Date	Price
005	Northgate Call Touch	1	Mar 2016	А
006	GSM-R/GSM Lineside Telephones	1	Jun 2018	В

NR/L3/TEL/31103	Energisation of Commercial and Operational Radio Antenna	Compliance	Replaces
	Systems Issue 3; Mar 10	06/03/10	NR/L3/TEL/31103 lss 2; Aug 08

This Work Instruction specifies the requirements for testing new and upgraded radio antenna systems for compliance with the electric field limits specified in NR/L2/TEL/30066 prior to introducing the system into service. *Price: C*

NR/L3/TEL/31104	Process for Managing Telecoms Software/Hardware Changes	Compliance	Replaces
	Issue 3; Mar 10	06/03/10	NR/L3/TEL/31104 lss 2; Aug 08

This work instruction addresses the requirements of product acceptance when changing hardware or software on systems that have previously gained acceptance.

Price: C

NR/L3/TEL/33000	Document Index for In-sourcing of Thales Issue 3; Jun 10	Compliance	Replaces
		05/06/10	NR/L3/TEL/33000 lss 2; Jun 09

This document lists the master index of former Thales documentation that has been transferred into Network Rail as part of the in-sourcing project.

Price: C

NR/L3/TEL/33001	Document Index for Transfer of Stoke Telecoms Engineering	Compliance	Replaces
	Centre Staff from the FTN/GSM-R Project Issue 1; Mar 10	06/03/10	New at Issue 75

This document lists the master index of former FTN/GSM-R documentation that has been transferred into Infrastructure Maintenance. These documents have been updated and are presently published on the Telecoms Technical Documentation pages of Connect. *Price: B*

NR/L3/TEL/40047	Management of Safety Related Reports for Telecoms Failures	Compliance	Replaces
	Appendix Issue 2; Jun 17	03/06/17	NR/L3/TEL/40047 Iss 1; Jun 12

This process contains the hazard index system of safety related failures of telecommunications equipment and services, owned by Network Rail or provided by third parties for railway operational purposes.

Price: D

Work Instructions

NR/WI/TEL/30102 Testing Requirements – Operational Voice Recorders Issue 1; Feb 06

This work instruction, in support of NR/SP/TEL/30098 – "Testing and commissioning of telecommunications equipment and systems", details the tests that are required to be carried out on a voice recorder installation that falls under the scope of NR/CS/TEL/30092, "Telecommunication testing and commissioning procedure".

Price: C

NR/WI/TEL/30103 Testing Requirements – Public Emergency Telephone Systems Issue 1; Apr 06 Replaces

This work instruction in support of NR/SP/TEL/30098 – "Testing and commissioning of telecommunications equipment and systems" details the tests that are required to be carried out on a public emergency telephone system installation that falls under the scope of NR/CS/TEL/30092 - "Telecommunication testing and commissioning procedure".

Price: B

NR/WI/TEL/30104 Testing Requirements – Signal Box Concentrator Issue 1; Apr 06 Replaces

This work instruction in support of NR/SP/TEL/30098 – "Testing and commissioning of telecommunications equipment and systems" details the tests that are required to be carried out on a telephone concentrator installation that falls under the scope of NR/CS/TEL/30092, "Telecommunication testing and commissioning procedure.

Price: C

NR/WI/TEL/30123	Communications with Emergency Services - ETD Network	Compliance	Replaces
	Testing Procedures Issue 1; Dec 06	03/03/07	

This instruction defines the requirements for the functional testing of the emergency facilities provided on Network Rail telecoms infrastructure or that provided to Network Rail under contractual agreements.

Price: B

TEL Guidance

Replaces

RT/E/WI/00113 Wiring of Copper Telecoms Terminations Issue 1; Apr 05

The purpose of this standard is to ensure that all Network Rail employees, contractors and maintenance employees who are responsible for the installation and maintenance of infrastructure telecommunications cables are aware of the fundamental principles that shall be adhered to regarding: cable terminations, distribution frame labelling and circuit jumpering.

Price: C

Guidance Notes (including Codes of Practice) NR/GN/TEL/30037 Office Telephone System Installations Issue 2: Apr 06 Replaces RT/E/C/30037 Iss 1; Aug 03 This Code of Practice provides information on details to be considered when designing, configuring and installing telephone systems in Network Rail offices. Its purpose is to provide comprehensive advice on all aspects of telephone system design and installation and to recommend a standardised approach from initial work requests to complete telephone system and peripheral equipment installations. Price: F NR/GN/TEL/30065 Guidance Note for the Management of Safety Related Reports for Telecoms Replaces Failures Issue 3: Jun 08 Iss 2: Dec 05 The purpose of this guidance note is to provide information, help and worked examples to Network Rail and its contractors to ensure compliance with Network Rail specification NR/SP/TEL/30047. Price: C NR/GN/TEL/30137 Loudspeaker Selection for PA and VA Systems Issue 1; Dec 09 Replaces New at Issue 74 This document provides guidance for the selection of loudspeakers for PA and VA. It does not provide any detailed design guidance for system installation. It supports NR/L2/TEL/30134 which mandates the Design and Installation requirements. Price: C NR/GN/TEL/30138 Buried Cable Route and Cable Route Through Station Platform Issue 1; Mar 10 Replaces New at Issue 75 This document provides guidance to the Principal Contractor for the provisioning of new lineside cable routes buried in the cess as well as cable routes through station platforms. Price: C NR/GN/TEL/30139 The Survey and Design of Telecoms Cable and Route Issue 1; Mar 10 Replaces New at Issue 75 This document provides guidance to the design and surveying of telecom cables and telecoms cable route. Price: D NR/GN/TEL/30140 Telecom Cable and Route Installation Issue 1; Jun 10 Replaces New at Issue 76 This document provides guidance to the installation of telecom cables and telecoms cable route. Price: D NR/GN/TEL/31106 **Overview of Electromagnetic Coupling Between Traction Systems and** Replaces Telecommunications Cables Issue 1; Jun 09 New at Issue 72 This guidance note provides an overview of the coupling between traction current and induced voltages on lineside cables and the effects this has on personal safety, and equipment malfunction. Price: F NR/GN/TEL/31109 Telecoms Back Up Power Selection Guidance Issue 1; Aug 08 Replaces New at Issue 69 This document aims to explain at a fairly generic level the functions of the various different power plant systems used by telecoms and provide some guidance in compiling the required systems from the approved modules.

NR/GN/TEL/50017 CCTV for Stations – Functional, Technical and Operational Requirements Replaces Issue 1; Aug 06

The purpose of this document is to provide guidance regarding the functional, technical and operational requirements of CCTV systems at stations. Note that the document is not a prescriptive standard and what is provided at any given location must be determined on the basis of risk assessment at that location.

Price: C

Special Inspection Notices			
NR/SIN/092	STS Concentrator Auto Line Card Issue 2; Aug 08	Compliance 26/08/08	Replaces NR/SIN/092 Iss 1; Apr 06

To address two separate technical issues affecting the STS Auto Line card when used to terminate either a Whiteley PETS system or BT exchange lines.

Price: B

4.23 TRACK ENGINEERING

4.23 TRACK ENGINEERING

	Specifications (including Procedur	res)	
NR/SP/TRK/0133	Control of Wheel Impact Forces Issue 3; Jun 06	Compliance	Replaces RT/LS/P/030 Iss E2; Dec 00
This specification mand <i>Price:</i> C	ates the action to be taken when vertical wheel-rail forces exceed 20	00kN due to wheel f	lats or other vehicle irregularities.
NR/SP/TRK/1110	Qualification and Certification of NDT Personnel Written Practice – Ultrasonic Testing Issue 1; Feb 06	Compliance 01/06/07	Replaces
who perform non-destru	stablishes the control and administration system for the training, exar active testing (NDT) on Network Rail infrastructure. 3 / ISO 9712 and guidelines laid down in SNT-TC-1A (01).	nination and certific	ation programme for personnel
NR/SP/TRK/8011	Management of Pan 8 and Lockspiked Track Issue 1; Dec 05	Compliance	Replaces
	bike is difficult to detect as it tends to occur beneath the baseplate. The 8 and other lockspiked track. BS/LI/145 (Expired))	herefore the followin	ng specification must be applied to
NR/SP/TRK/9003	Installation and Maintenance of Longitudinal Timbers Issue 1; Dec 05	Compliance	Replaces
	des direction on the installation, maintenance and inspection of longit nents on design matters. Requirements for the installation, maintena		
RT/CE/P/018	Requirements for the Operation of the Dynamic Track Stabilise to Structures Issue 1; Aug 97	r on or Adjacent	Replaces
	the procedures to be followed to permit the use of the dynamic track o ensure the integrity of structures is safeguarded. 00	stabiliser and the li	mitations on its use over or
RT/CE/P/027	Use of Ballast Gluing to Increase the Lateral Resistance of Trac Issue 1; Jan 96	:k	Replaces
This procedure sets out Responds to GC/RT501 Price: A	the Network Rail's policy on ballast gluing as means of providing inc 14	creased lateral restr	aint of the permanent way.
RT/CE/S/002	Serviceable Rail for use in Running Lines and Sidings Issue 2; A	Aug 99	Replaces RT/CE/S/002 Iss 1A; Oct 97
This specification gives isolated defects. Responds to GC/RT501 <i>Price: C</i>	the requirements for the selection and use of serviceable rail in joint	ed and welded appl	ications, and for replacement of
RT/CE/S/008	Saw and Disc Cutting and Drilling of Rail Issue 2; Feb 98		Replaces RT/CE/S/008 lss 1; Feb 95
This specification gives factory and site situation Responds to GC/RT501 <i>Price: B</i>		- or disc-cut rail end	ls and for holes drilled in rails, both
RT/CE/S/009	Track Ballast Returned by Automatic Ballast Cleaners Issue 1; J	lul 96	Replaces
This specification gives physical properties and	the requirements for track ballast returned directly to the track by us		•

RT/CE/S/014 Rail Testing - Detection Criteria Issue 1A; Oct 97 Replaces This document defines the performance specification for non - destructive testing of normal (pearlitic) rail and is expressed in terms of defect size thresholds and their probabilities of detection.

Responds to GC/RT5019

Price[•] B

RT/CE/S/034 Requirements for Processes for Cold-expanding Fishbolt Holes by the Split Replaces Sleeve Method Issue 1; Aug 97

This specification gives the requirements for processes to be used for the cold-expansion of fish bolt holes in railway rails and cast crossings using the split sleeve method. Responds to GC/RT5020

Price: A

RT/CE/S/037	Requirements for Maintenance of Trackwork in Depots by Depot Facility Operators Issue 3; Dec 00	Replaces RT/CE/S/037 Iss 2; Jun 98
This document aposif	ion the requirements for increation and maintenance of trackwork within denote by de	pot facility operators beying denot

This document specifies the requirements for inspection and maintenance of trackwork within depots by depot facility operators having depot leasing agreements with Network Rail.

Can only mandate through terms of lease.

Price: B

RT/CE/S/042 Track Geometry Recording Issue 1; Apr 95

This specification gives the requirements for the provision of a track geometry recording service. It defines the parameters to be recorded, the types of report to be produced and the mode of up - loading recording data to the mainframe Track Quality System. It is intended to accord with, but in some respects enhance, Railway Group standard GC/HE038 "Track recording handbook". Responds to GC/RT5010, GC/RT5017.

Price: C

RT/CE/S/050 Process for Cold-expanding New Fishbolt Holes by the Split Sleeve Method Replaces Using FTI Tooling and Consumables Issue 1; Jan 96

This specification gives the procedure to be used for the cold-expansion of new fishbolt holes in railway rails and cast crossings using the split sleeve method and FTI tooling and consumables.

Responds to GC/RT5019, GC/RT5020

Price: C

RT/CE/S/051 Process for Cold-expanding Existing Fishbolt Holes by the Split Sleeve Method Replaces Using FTI Tooling and Consumables Issue 1; Jan 96

This specification gives the method to be used for the coldexpansion of existing fishbolt holes in railway rails by the split sleeve process, using FTI tooling and consumables.

Responds to GC/RT5019, GC/RT5020

Price: C

RT/CE/S/056	Rail Testing: Non-ultrasonic Procedures Issue 1; Mar 96	Replaces
This specification defin	hes the procedures to be adopted for the testing of rail by popultrasonic m	eans. The methods described are magnetic

particle inspection, dye penetrant inspection, visual examination and rail measurement using calipers. Responds to GC/RT5019

Price: C

RT/CE/S/057	Rail Failure Handbook Issue 4; Oct 01	Replaces RT/CE/S/057 Iss 3; Aug 01

This specification defines reporting requirements for rail failures and the different types of rail failure that may occur. Responds to GC/RT5019

Price: Phone (Contains NR/BS/LI/083)

RT/CE/S/063	Serviceable Switches and Crossings Issue 1; Oct 96	Replaces
This specification sets	out the minimum standards to be observed for serviceable switches	and crossings being considered for reinstallation in
Network Rail infrastru	cture	

etwork Rail infra Responds to GC/RT5011

Price: C

TRK Specs

Replaces

TRK Prod Specs

Replaces

RT/CE/S/064 Iss 1; Mar 96

RT/CE/S/064

Assembly of BR Mk111 4-and 6-hole insulated Joints Issue 2; Dec 03

To set out the process for the assembly of BR MkIII glued insulated rail joints, so that when installed in Network Rail's infrastructure they are reliable and durable.

Price: C

RT/CE/S/077 Storage, Installation & Testing of TSR & ESR AWS Magnets Issue 1; Oct 03 Replaces

This specification defines the storage, installation and testing requirements for AWS speed restriction magnets. It is primarily aimed at front line staff responsible for the correct installation of speed restriction magnets.

Price: D (Contains NR/BS/LI/101) Colour pages available separately

Product Specifications RT/CE/S/001 Flash-weld Rails: Depot-welded Strings Issue 3; Aug 03 Replaces RT/CE/S/001 Iss 2; Dec 98 This specification covers long welded strings manufactured by the flash welding of new rails at fixed plant. Only joints between rails of the same grade are covered. Price: F RT/CE/S/005 Rail Testing: Portable Ultrasonic Equipment Issue 1; Aug 96 Replaces This document defines the performance specification for portable ultrasonic rail flaw detector units used for testing rail on Network Rail owned permanent way. This document applies to all portable ultrasonic rail flaw detectors used to carry out the procedures defined in Network Rail line specification RT/CE/S/055 "Railtesting: ultrasonic procedures". Responds to GC/RT5019 Price: B RT/CE/S/010 Geotextiles Issue 2; Oct 96 Replaces RT/CE/S/010 lss 1; Nov 95 This specification gives the requirements for geotextiles, including physical properties and tests. Responds to GC/RT5014 Price: B RT/CE/S/012 Cast Austenitic Manganese Steel Crossings Issue 2; Feb 02 Replaces RT/CE/S/012 lss 1: Dec 97 This specification defines Network Rail's criteria for the approval of designs of cast austenitic manganese steel crossings and for control of the manufacturing process. It also specifies the documentation that the supplier shall provide describing the recommended handling and maintenance of the product. Responds to GC/RT5011. Price: D RT/CE/S/013 Electroslag Welded Vees for Part-welded Crossings Issue 1; Jun 96 Replaces This specification gives the requirements for welded crossings manufactured using the electroslag welding process Responds to GC/RT5011 Price: D **RT/CE/S/016** 33C1 Check Rails Issue 1; Oct 97 Replaces This specification lays down the requirements for new check rails of the 33C1 profile (previously known as U69 or UIC33) to be supplied to Network Rail or for use on Network Rail's infrastructure. Responds to GC/RT5019 Price: B RT/CE/S/019 Cast Chairs, Baseplates and Blocks Issue 1; Apr 95 Replaces This specification gives the requirements for the material and dimensions of cast chairs, baseplates and blocks for use in Network Rail's permanent way. Responds to GC/RT5015

Price: B

RT/CE/S/027 Plastic Ferrules Issue 1; Apr 95

Responds to GC/RT5013

This material specification gives the requirements for the materials and dimensions of plastic ferrules for use in Network Rail's permanent way. Responds to GC/RT5013

This material specification gives the requirements for the performance of steel sleepers which are to be installed for use in Network Rail's

This specification gives the requirements for the geometry and the mechanical and electrical performance of insulated rail joints for use in

This specification defines the items required (excluding rails, bolts, MGL pins and adhesive) to make up a component kit for the production of

This specification gives the requirements for the material and dimensions (by reference to drawings) of steel rail keys for use in Network Rail's

Component Kits for BR MkIII 4- and 6-Hole Glued Insulated Joints

Price: B

RT/CE/S/028 Insulators for Concrete Sleepers with Pandrol Shoulders Issue 1; Apr 95 Replaces

This specification gives the requirements for the material and dimensions of thermoplastic insulators for use with concrete sleepers with 'Pandrol' shoulders. Responds to GC/RT5013

Price: B

RT/CE/S/033 Track Blanketing Sand Issue 2; Feb 98

RT/CE/S/033 Iss 1; Jan 95 This specification gives the requirements for blanketing sand, including physical properties and tests, for use as filter layers in track substructures. Responds to GC/RT5014

Price: B

RT/CE/S/043 Rail Anchors Issue 1A; Oct 97

This specification gives the performance requirements for rail anchors Responds to GC/RT5010, GC/RT5013.

Price: B

RT/CE/S/052 Rail and Baseplate Pads Issue 3; Oct 02 Replaces

This specification gives the requirements for the resilient rail pads for use between either flat bottom rails and concrete sleepers, flat bottom rails and cast iron baseplates; or flat bottom rails and steel sleepers. Responds to GC/RT5013

Price: C

4.23 TRACK ENGINEERING

Steel Sleepers Issue 2; Feb 03

Insulated Rail Joints Issue 1; Mar 96

Steel Keys for Bullhead Rail Issue 1A; Oct 97

Oak Keys For Bullhead Rail Issue 1; May 95

Issue 1; Mar 96

glued insulated rail joints of the BR MkIII 4- or 6-hole design.

RT/CE/S/021

permanent way Responds to GC/RT5015

Price: C

RT/CE/S/023

Network Rail.

RT/CE/S/024

Price: C

Price: A

Price: A

Price: A

RT/CE/S/026

RT/CE/S/025

permanent way Responds to GC/RT5013

Responds to GC/RT5020

Responds to GC/RT5020

Replaces RT/CE/S/021 Iss 1; Aug 97

Replaces

Replaces

Replaces

Replaces This specification gives the requirements for the material and dimensions of oak rail keys for use in Network Rail's permanent way.

Replaces

Replaces

Replaces

RT/CE/S/052 Iss 2; Oct 00

Replaces

RT/CE/S/130 Flash-welded Rails: Site-welded Strings Issue 1; Aug 03

This specification is to ensure the serviceability of flash welded strings installed in Network Rail's permanent way.

Price: D (Contains NR/BS/LI/163, NR/BS/LI/380)

Issue 1; Aug 03		ash-welded Rails: Crossings, Switch Rails and Transition Rails sue 1; Aug 03	Replaces
-----------------	--	---	----------

This specification is to ensure the serviceability of flash welded joints incorporated in cast austenitic manganese steel crossings, switch rails and transition rails.

Price: D

		Level 1				
NR/L1/TRK/002	Categorisation of Track Issue 1; Mar 11	Compliance	Replaces			
		05/03/11	New at Issue 79			
This standard specifie	This standard specifies the process for categorising track in running lines by usage and speed.					

Price: C

NR/L2/OTK/5100 Boundary Management Manual Issue 1; Mar 18 Compliance 01/04/19 Replaces NR/L2/TK/5100 Iss 2; Aug 08

Level 2

The management of the boundary measure is a process using risk assessment that contributes to the safe performance of the railway infrastructure and our duty of care to the public. Loss of an effective boundary measure affects the safety and performance of the railway.

Price: C Standard only; Complete, D See below for details of modules and individual pricing

NR/L2/OTK/5100/	Title	Issue	Issue Date	Price
01 E	Boundary Measure Inspection and Risk Assessment Requirements	1	Mar 2018	С
02 E	Boundary Measure Repair by Maintenance or Renewal	1	Mar 2018	С

NR/L2/OTK/5201	Lineside Vegetation Management Manual Issue 1; Mar 18	Compliance 01/04/19	Replaces NR/CS/TRK/05200 Iss 1; Dec 06
			NR/L2/TRK/5201 Iss 4; Jun 12

Lineside vegetation management is a process that uses risk assessment to contribute to the safe running of the railway infrastructure.

Price: C Standard only; Complete, D See below for details of modules and individual pricing

NR/L2/OTK/5201/	Title	Issue	Issue Date	Price
01	Lineside Vegetation Inspection and Risk Assessment	1	Mar 2018	С
02	Lineside Vegetation Management Requirements	1	Mar 2018	С

NR/L2/TRK/001	Inspection and Maintenance of Permanent Way	Compliance	Replaces
	Issue 12; Sep 18	01/12/18	NR/L2/TRK/001 Iss 11; Jun 17

The purpose of this standard is to prescribe the inspections, limits and actions required to prevent track caused derailments, and To describe the inspections, limits and actions required to optimise track performance, cost and asset life.

Price: C Standard only; Complete, Phone

See below for details of modules and individual pricing

NR/L2/TRK/001/	Title (and any applicable Letters of Instruction)	Issue	Issue Date	Price
mod01	Glossary	6	Dec 2012	С
mod02	Track Inspection (Contains NR/BS/LI/263 (Expired))	7	Sep 2015	Е
mod03	Plain Line Track	8	Sep 2016	С
mod04	Rail Joints	6	Dec 2012	С
mod05	Switches and Crossings (S&C)	7	Jun 2017	D
mod06	Visual Inspection and Ultrasonic and Eddy Current Testing of Rails	8	Sep 2018	D
mod07	Management of Rail Defects	8	Sep 2018	E
mod08	Broken or Damaged Rails	6	Dec 2012	С
mod09	Loss of Rail Section	6	Dec 2012	С
mod10	Rail Profile Management	6	Dec 2012	А
mod11	Track Geometry – Inspections and Minimum Actions	8	Sep 2015	D
mod12	Track Geometry – Maintenance Design Requirements	7	Sep 2015	С
mod13	Confirming Track is Safe for Selected Linespeed After Work	7	Sep 2015	В
mod14	Managing Track in Hot Weather	6	Dec 2012	D
mod15	Managing Track in Cold Weather	6	Dec 2012	А

NR/L2/TRK/001/	Title (and any applicable Letters of Instruction)	Issue	Issue Date	Price
mod16	Adjustment Switches	7	Sep 2014	В
mod17	Sidings	6	Dec 2012	А
mod18	Buffer Stops	6	Dec 2012	А
mod19	Track Inspection Handbook	6	Dec 2012	D
Associated Doc	ument			

NR/L2/TRK/001/BRIEFING Technical Briefing Document Issue 2; Sep 18

This document is aimed to assist with the briefing of the two modules (6 and 7) with the changed sections highlighted along with explanations and further guidance as appropriate.

Price: E

NR/L2/TRK/029	Wood Sleepers, Bearers and Longitudinal Timbers Issue 5; Sep 15	Compliance 05/12/15	Replaces NR/PS/TRK/029 lss 4; Dec 05
The purpose of this pro timbers.	oduct specification is to define Network Rail's requirements for the s	upply of wood sleep	ers, wood bearers and longitudinal

Price: D

NR/L2/TRK/030	Specification: Concrete Sleepers and Bearers Issue 4; Mar 16	Compliance	Replaces
		05/03/16	NR/L2/TRK/030 Iss 3; Dec 15

The purpose of this product specification is to define Network Rail's requirements for the supply of concrete sleepers and bearers. Price: D

NR/L2/TRK/0032	Joining of Rails by Aluminothermic Welding Issue 7; Mar 18	Compliance	Replaces
		02/06/18	NR/L2/TRK/0032 Iss 6; Jun 17

This specification defines the standards to be achieved when aluminothermic welding is carried out, whether in or out of the track, and defines the welding procedures to be used. By adhering to the specifications and standards within this document, the risk of weld failure/break is reduced. The quality of the weld cast is improved and kept within the process supplier's parameters. The safety of the traveling public and staff undertaking aluminothermic welding activities is maintained to the highest levels.

Price: D

NR/L2/TRK/036	Gauge Capability Certification (formerly RT/CE/S/036)	Compliance	Replaces
	Issue 1; Dec 17	03/03/18	RT/CE/S/036 Iss E1; Apr 00

This standard specifies the process to be used to authorise the operation, with respect to gauge clearance of specific rail vehicles over specific routes. This process is required to prevent rail vehicles striking the structures, lineside furniture or other vehicles.

Price: C

NR/L2/TRK/038	Track Geometry: Management of Recording and of	Compliance	Replaces
	Intervention and Immediate Actions Limits Issue 6; Jun 18	01/09/2018	NR/L2/TRK/038 Iss 5; Aug 08,
			RT/D/P/085 lss 4 · Apr 04

The purpose of this document is to describe the control process to prevent the risk of derailment caused by track faults of a severity known as 'Immediate Action Level' & 'Intervention Level' faults. This document specifies process to be taken where sub-standard track is identified. It is the prequel to actions undertaken by NR/L2/TRK/001/mod11; so that the safety of the line can be maintained until any necessary track repair is completed.

Price: C Standard only; Complete, D See below for details of modules and individual pricing

NR/L2/TRK/038/	Module	Issue	Issue Date	Price
01	Train Borne Recording	1	Jun 2018	В
02	Manual Track Geometry Recording	1	Jun 2018	В

NR/L2/TRK/053	Inspection and Repair to Control the Risk of Derailment at	Compliance	Replaces
	Switches Issue 7; Jun 17	02/09/17	NR/L2/TRK/053 Iss 6; Dec 16

This specification describes the inspection and monitoring procedures and essential maintenance to be undertaken at switches to reduce the risk of derailment. It identifies the potential derailment hazards associated with switch wear and damage and the remedial measures necessary.

Price: D Standard only (Contains NR/BS/LI/404);

Complete, E . Additional Video Content Available: Phone

See below for details of modules and individual pricing

NR/L2/TRK/053/	Module	Issue	Issue Date	Price
Mod01	Glossary and Tooling	1	Dec 2016	С
Mod02	Technical Information and Inspection Requirements	2	Jun 2017	С
Mod03	Detailed Inspection of Switches	2	Jun 2017	D
Mod04	Repair of Switches	2	Jun 2017	С

NR/L2/TRK/061	Pearlitic Rails Issue 3; Sep 15	Compliance	Replaces
		05/09/15	RT/CE/S/061 lss 2. Aug 02

The purpose of this product specification is to define Network Rail's requirements for the manufacture of pearlitic rails and the properties required of the rail.

Price: D

NR/L2/TRK/070	S&C System Specification for the Design of Switches and	Compliance	Replaces
	Crossings Issue 1; Aug 07	31/08/07	

To define the system specification for the design of S&C systems This is a high level document which defines the interface arrangements for S&C components between the Track, Signalling and Electrification and Plant functions.

Price: D

NR/L2/TRK/0132	Maintenance Arc Welding of Rails, Switches and Crossings	Compliance	Replaces
	Issue 6; Dec 10	04/06/10	NR/L2/TRK/0132 Iss 5; Aug 08

This specification defines the methods to be used when weld repairs to plain rail and switch and crossing components are carried out. The document has been amended to reflect the previous Engineering re-organisation and has had the requirements for Training and Competence removed. The Standard specifies the addition of hardened rails, changes to proximities to rail features and requirements for weld repair to rail features previously not permitted. The Standard also specifies the restriction on weld repairs when carried out in Red Zones

Price: E (Contains NR/BS/LI/305)

NR/L2/TRK/1019	Lighting Requirements for Visual Track Inspection	Compliance	Replaces
	Issue 1; Mar 18	01/09/18	New at Issue 107

This standard defines the minimum lighting required:

· for effective visual track inspection so defects are detectable and can be reported; and

to comply with legislation, European standards and NR/L2/TRK/001.

Price: D

NR/L2/TRK/1054	Inspection, Maintenance and Repair Procedures for Cast,	Compliance	Replaces
	Welded and Fabricated Crossings in the Track Issue 5; Oct 14	31/10/14	NR/L2/TRK/1054 Iss 4; Jun 12

The majority of defects and wear detected in crossings are repairable if detected at an early enough stage. The identification and timely rectification of crossing wear, or associated track condition issues, will reduce the risk of crossing failure or premature replacement. The early detection of a crack in all steel grades is paramount.

The benefits of this standard are the early identification and rectification of defects which, when discovered in a timely manner, will prevent costly replacement of crossings. Risks of crossing failure will also be reduced as a result.

This Network Rail standard specifies the requirements for the inspection and identification of defects and wear in crossings. The specification now includes guidance for maintenance arc weld repair with appropriate minimum actions and also gives details of minimum actions to be taken when significant defects are discovered.

This standard is intended to be read in conjunction with other standards concerning the inspection and rectification of defects in crossings. *Price: D*

NR/L2/TRK/1120	Management of Rail Testing using Train Based Sperry-	Compliance	Replaces
	Equipped Ultrasonic Test Unit (Sperry UTU) Issue 2; Aug 08	26/08/08	NR/L2/TRK/1120 Iss 1; Jun 06

This procedure defines the process for replacing compliant pedestrian ultrasonic testing with Sperry Equipped Ultrasonic Test Unit (Sperry UTU), covering the use of UTU2, UTU3 and UTU4.

Price: D

NR/L2/TRK/2102	Design and Construction of Track Issue 8; Sep 16	Compliance 01/03/17	Replaces NR/L2/TRK/2102 lss 7; Dec 15

This standard is intended to control the risk of incorrect materials and components being specified and to control the required quality of installation of track. It specifies the design principles and minimum standards for the construction of new or relayed track, including the materials to be used. It also specifies acceptance criteria for new or relayed track in terms of workmanship and the track geometry requirements for both newly installed and existing track.

Price: F

Associated Document

NR/L2/TRK/2102/BRIEFING Briefing Materials for NR/L2/TRK/2102 Issue 8: Design and Construction of Track - Summary and Details of Changes and Further Explanation Behind Changes Issue 1; Sep 16

This document explains the principal changes made to NR/L2/TRK/2102 issue 6 in the drafting of issue 8 and where possible, provision of additional information as to why the changes have been made. The document explains the changes between issue 6 and issue 8 as issue 7 was not thoroughly briefed or varied into contracts with many users still working to issue 6.

Price: E

NR/L2/TRK/2500	Engineering Assurance Arrangements for Track Engineering	Compliance	Replaces
	Projects Issue 3; Jun 11	03/09/11	RT/L2/TRK/02500 Iss 2; Aug 08

This document describes the engineering assurance processes for changes to Track Infrastructure.

Price: C

NR/L2/TRK/3011	Continuous Welded Rail (CWR) Track Issue 7; Dec 12	Compliance	Replaces
		01/12/12	NR/L2/TRK/3011 Iss 6; Jun 08

This specification defines the requirements for the design, installation and maintenance of continuous welded rail (CWR) track (for the purposes of this specification "design" means "configuration"). It also specifies the methods to be used when stressing CWR in plain line and switches and crossings.

Price: E (Contains NR/BS/LI/154)

NR/L2/TRK/3038	Longitudinal timbers – Design, Installation and Maintenance	Compliance	Replaces
	(formerly RT/CE/S/038) Issue 6; Sep 14	05/12/14	RT/CE/S/038 lss 5; Mar 11

The use of this standard sets out the requirements for achieving compliance with the requirements of Railway Group Standard GC/RT5021, Track System Requirements in respect of longitudinal timbers.

Price: D

NR/L2/TRK/3100	Topographic, Engineering, Land and Measured Building	Compliance	Replaces
	Surveying – Strategy and General Issue 4; Dec 17	02/12/17	NR/L2/TRK/3100 Iss 3; Sep 17

The standard sets out requirements for the project manager and engineer to specify topographic survey work, by identifying key stages to deliver good quality work for current and future needs. This lowers the risks associated with poor survey work for projects. "Survey once and use many times" also provides better value for the money spent.

Price: E Standard only; Complete, Phone See below for details of modules and individual pricing

NR/L2/TRK/3100/	Title	Issue	Issue Date	Price
Mod 01	Topographic, Engineering, Land and Measured Building Surveying - Track	2	Sep 2017	F
Mod 03	Topographic, Engineering, Land and Measured Building Surveying - Survey and Mapping Techniques	2	Sep 2017	E
Mod 04	Asset Data Extraction and Topographic Surveying – Signalling (formerly NR/L3/TRK/3104)	3	Dec 2017	С

NR/L2/TRK/3201 Management of Tight Clearances and Track Position Issue 3; Dec 10	Compliance 04/12/10	Replaces NR/L2/TRK/3201 Iss 2; Jun 08
---	----------------------------	---

This document sets out the activities and control mechanisms which shall be applied across the network to define, monitor, assess, correct and advise gauge and clearances on routes to enable the safe passage of prescribed rolling stock. *Price: D*

NR/L2/TRK/3203	Structure Gauge Recording Issue 1; Sep 11	Compliance	Replaces	
		03/12/11	New at Issue 81	

This system specification gives the minimum requirements for Gauging Surveying and the data within Network Rail's National Gauging Database (NGD). This Standard specifies detail of Network Rail compliance with GC/RT5212 Sections E and K. *Price: D*

NR/L2/TRK/4040	Level Crossing Surface Systems Issue 2; Dec 10	Compliance	Replaces
		04/06/11	RT/CE/S/040 lss 1. Dec 97

This standard specifies the performance of manufactured proprietary level crossing surface systems so that they are fit for purpose and have an adequate life expectancy.

Price: C

NR/L2/TRK/4100	Serviceable Concrete Sleepers for use in Running Lines and Sidings Issue 4; Sep 11	Compliance 03/09/11	Replaces RT/CE/S/062 Iss 3; Oct 01

This specification is for use in the selection of serviceable concrete sleepers for installation in Network Rail Infrastructure's running lines and sidings.

Price: C

NR/L2/TRK/4239	Track Bed Investigation, Design and Installation	Compliance	Replaces
	Issue 1: Dec 15	05/03/16	NR/SP/TRK/9039 lss 1: Dec 05
		00/00/10	NIVOI / INVOI 01 100000 100 1, DCC 00

The document sets out a consistent technical approach to track bed diagnosis, investigation and design. This is to reduce the risk of premature track bed failures and high frequency of maintenance interventions following track renewals work. *Price: C*

TRK Level 3

NR/L2/TRK/6001 Renewals Workbank Management Issue 2; Aug 08

26/08/08 NR/PRC/TRK/6001 Iss 1

To define the *pr*ocesses for the management of work items to create annual workbanks which reflect our customers needs, business priorities and the asset policy.

Compliance

Replaces

Price: D

NR/L2/TRK/6100	The Installation and Maintenance of Stretcher Bars	Compliance	Replaces
	Issue 3; Jun 17	02/09/17	NR/L2/TRK/6100 Iss 2; Jun 16

This standard provides one reference document for stretcher bars. It details the limits and actions required to prevent derailments associated with stretcher bar components.

Price: B Standard only; Complete, Phone

See below for details of modules and individual pricing

NR/L2/TRK/6100/	Title	Issue	Issue Date	Price
mod01	Glossary of Stretcher Bar Terminology	1	Mar 2015	С
mod02	Roles and Responsibilities for Installation, Inspection and Maintenance of Stretcher Bars	1	Mar 2015	В
mod03	Installing Stretcher Bars and Setting Them to the Correct Length	3	Jun 2017	D
mod04	Tubular Stretcher Bars	3	Jun 2017	E
mod05	Fixed Stretcher Bars	1	Mar 2015	D
mod06	35mm Adjustable Stretcher Bars	1	Mar 2015	D
mod07	Lock Stretcher Bars	1	Mar 2015	В
mod08	Action Tables	2	Jun 2017	D
mod09	Stretcher Bar Equipment Catalogue	2	Jun 2016	D

NR/L2/TRK/8100	Railway Ballast and Stoneblower Aggregate Issue 4; Jun 09	Compliance	Replaces
		06/06/09	RT/CE/S/006 lss 3; Aug 00

This product specification gives the requirements for Railway Ballast and Stoneblower Aggregate.

Price: C

NR/L2/TRK/9016	Assessment of Strength of Rails with Localised Head Loss	Compliance	Replaces
	Issue 2; Dec 09	05/12/09	NR/SP/TRK/9016 lss 1; Dec 05

This specification sets out a recommended procedure for assessing rail strength where localised head loss has occurred, so that the appropriate decision can be taken regarding rail replacement.

Price: C

 Level 3

 NR/L3/TRK/002
 Track Maintenance Handbook Issue 7; Jun 11
 Compliance 04/06/11
 Replaces NR/L3/TRK/002 Iss 6; Sep 10

This Work Instruction introduces the Track Maintenance Handbook (TMH). The handbook is a collection of Track and Off Track Work Instructions some of which existed in previous forms as Network Rail Standard Operating Procedures. The issue of the preface establishes consistent content and format for all areas

Price: C Standard only; Complete, Phone

See below for details of modules and individual pricing

Ref	Title	Issue	Issue Date	Price
Inspection				
NR/L3/TRK/002/A01	Track Patrol (Foot & Mechanised)	5.0	Sep 2010	А
NR/L3/TRK/002/A02	Track Inspection – Supervisor	4.0	Sep 2010	А
NR/L3/TRK/002/A03	Track Inspection – Engineer	2.0	Aug 2007	A
NR/L3/TRK/002/A04	Cab Riding	2.0	Aug 2007	А
NR/L3/TRK/002/A05	S&C – Crossing – Inspect	2.0	Aug 2007	А
NR/L3/TRK/002/A06	S&C – Detailed Inspection of Switches	3.0	Mar 2008	В
NR/L3/TRK/002/A07	Longitudinal Timber Detailed Inspection	2.0	Aug 2007	А
NR/L3/TRK/002/A08	Flood Warning Inspection	2.0	Aug 2007	A
NR/L3/TRK/002/A09	Visual Inspection of Stretcher Bars and Lock Stretcher Bars	1.0	Jun 2011	С
Ballast				
NR/L3/TRK/002/B01	Ballast – Unload – Other	2.0	Aug 2007	А
NR/L3/TRK/002/B02	Ballast – Unload by Train	2.0	Aug 2007	A
NR/L3/TRK/002/B03	Ballast – Regulate – Manual	2.0	Aug 2007	А
NR/L3/TRK/002/B04	Ballast – Regulate – Mechanical	2.0	Aug 2007	А
NR/L3/TRK/002/B05	Ballast – Shoulder Clean – Manual	2.0	Aug 2007	А
NR/L3/TRK/002/B06	Ballast – Shoulder Clean – Mechanical	2.0	Aug 2007	A
NR/L3/TRK/002/B07	Ballast – Dig Out Contaminant	2.0	Aug 2007	A

Ref	Title	Issue	Issue Date	Price
NR/L3/TRK/002/B08	Track – Dig Wet Bed – Manual	2.0	Aug 2007	A
NR/L3/TRK/002/B09	Track – Dig Wet Bed – Mechanical	2.0	Aug 2007	A
NR/L3/TRK/002/B10	Track – Glue Ballast	2.0	Aug 2007	A
Maintenance			0	
NR/L3/TRK/002/C01	Fit & Remove Tie Bar	2.0	Aug 2007	А
NR/L3/TRK/002/C02	Fit End Restraint Plate	2.0	Aug 2007	A
NR/L3/TRK/002/C03	Drilling of Rail	2.0	Aug 2007	A
NR/L3/TRK/002/C04	Saw and Disc Cutting	2.0	Aug 2007	A
NR/L3/TRK/002/C05	Track – Cold Bolt Hole Expansion	2.0	Aug 2007	A
NR/L3/TRK/002/C06	Track – Grind Rails	2.0	Aug 2007	A
NR/L3/TRK/002/C07	Track – Fix Gauge Stops	2.0	Aug 2007	A
Off Track				
NR/L3/TRK/002/D01	Lift/Replace Foot Crossing Wooden Unit	2.0	Aug 2007	А
NR/L3/TRK/002/D02	Lift/Replace Foot Crossing Sleeper Based	2.0	Aug 2007	A
NR/L3/TRK/002/D07	Open Channels and Ditch Maintenance	1.0	Aug 2007	A
NR/L3/TRK/002/D08	Piped Drainage and Catchpit Maintenance	1.0	Aug 2007	A
NR/L3/TRK/002/D09	Pest And Vermin Control	1.0	Aug 2007 Aug 2007	A
NR/L3/TRK/002/D10		1.0	-	A
	Maintain Fencing And Boundary Measures		Aug 2007	
NR/L3/TRK/002/D11	Vegetation ~ Inspection	1.0	Aug 2007	A
NR/L3/TRK/002/D12	Vegetation Clearance ~ Manual	2.0	Aug 2008	A
NR/L3/TRK/002/D13	Vegetation Clearance ~ Mechanical	2.0	Aug 2008	A
NR/L3/TRK/002/D14	Off Track – Management of Invasive and Hazardous Weeds	1.0	Mar 2008	A
NR/L3/TRK/002/D15	Access Points – Inspect	1.0	Aug 2007	A
NR/L3/TRK/002/D16	Lineside Facilities – Maintain	1.0	Aug 2007	A
NR/L3/TRK/002/D17	Boundary – Inspection	1.0	Aug 2007	A
NR/L3/TRK/002/D18	Drainage Inspection	1.0	Aug 2007	A
NR/L3/TRK/002/D20	Sign Maintenance And Renewal	1.0	Aug 2007	A
NR/L3/TRK/002/D21	Waste And Flytipping Clearance	1.0	Aug 2007	A
On Track Machines		I	1	1
NR/L3/TRK/002/E01	Plain Line Tamping	1.0	Mar 2008	A
NR/L3/TRK/002/E02	Dynamic Track Stabiliser	1.0	Mar 2008	А
NR/L3/TRK/002/E03	S&C Tamping	1.0	Mar 2008	А
NR/L3/TRK/002/E04	TRAMM Works	1.0	Mar 2008	A
NR/L3/TRK/002/E06	Mechanical Stoneblower	1.0	Mar 2008	A
Plain Line	1			,
NR/L3/TRK/002/F01	Replace Jointed Rail	2.0	Aug 2007	А
NR/L3/TRK/002/F02	Insulated Block Joint (Dry) Renew	2.0	Aug 2007	A
NR/L3/TRK/002/F03	Track – Renew Fishplates	2.0	Aug 2007	A
NR/L3/TRK/002/F04	Track – PI – Fit Fishplate Shims	2.0	Aug 2007	A
NR/L3/TRK/002/F05	Track – Lubricate Fishplates	2.0	Aug 2007	A
NR/L3/TRK/002/F06	Track – Adjust Rail Expansion Gaps	2.0	Aug 2007	A
NR/L3/TRK/002/F07	Adjustment Switch – Reset Overlap	2.0	Aug 2007	A
NR/L3/TRK/002/F08	Adjustment Switch – Maintain	2.0	Aug 2007	A
NR/L3/TRK/002/F09	Track – Stress Monitoring (NDT CWR)	2.0	Aug 2007	А
NR/L3/TRK/002/F10	Track – Preliminary Survey for CWR Stressing	2.0	Aug 2007	Α
NR/L3/TRK/002/F11	Track – Stress Restoration	2.0	Aug 2007	Α
NR/L3/TRK/002/F12	Track – PL – Tensor Stressing	2.0	Aug 2007	Α
NR/L3/TRK/002/F13	Track – CWR – Natural Stressing	2.0	Aug 2007	А
NR/L3/TRK/002/F14	Track – CWR – Renew Due to Wear or Rail Defects	2.0	Aug 2007	А
NR/L3/TRK/002/F15	Track – PL – Renew Check Rail	2.0	Aug 2007	A
NR/L3/TRK/002/F16	Track – Pull Through/Turn & Plug Timber	2.0	Aug 2007	A
NR/L3/TRK/002/F17	Track – PL – Straighten Rail End	2.0	Aug 2007	А
NR/L3/TRK/002/F18	Track – PL – Manual Slueing	2.0	Aug 2007	А
NR/L3/TRK/002/F19	Track – PL – Lift and Pack	2.0	Aug 2007	А
NR/L3/TRK/002/F20	Track – PL – Lift and Pack Joint	2.0	Aug 2007	A
NR/L3/TRK/002/F21	Track – PL – Stoneblowing – Handheld	2.0	Aug 2007	A
NR/L3/TRK/002/F22	Track – Rail Mounted Lubricators	2.0	Aug 2007	A
NR/L3/TRK/002/F23	Track Geometry Markings – Paint	2.0	Aug 2007	A
NR/L3/TRK/002/F24	Track Oconectly Manangs - Faint Track – PL – Replace Sleeper	1.0	Aug 2007	A
NR/L3/TRK/002/F25	Guard Board Maintenance	1.0	Mar 2008	A
NR/L3/TRK/002/F26	Conductor Rail Maintenance	1.0	Mar 2008	A

Ref	Title	Issue	Issue Date	Price
NR/L3/TRK/002/F28	Inspection of Buffer Stops	1.0	Mar 2008	A
Switch and Crossings				
NR/L3/TRK/002/G01	S&C – Cast Crossing – Crack Monitoring	2.0	Aug 2007	А
NR/L3/TRK/002/G02	S&C – Renew Half Set of Switches	2.0	Aug 2007	Α
NR/L3/TRK/002/G03	S&C – Renew Crossing	2.0	Aug 2007	Α
NR/L3/TRK/002/G04	S&C – Renew Check Rail	2.0	Aug 2007	Α
NR/L3/TRK/002/G05	Track – CWR – S&C Tensor Stressing	2.0	Aug 2007	Α
NR/L3/TRK/002/G06	S&C – Change Timber Bearer	2.0	Aug 2007	Α
NR/L3/TRK/002/G07	S&C – Pack Timber / Bearer	2.0	Aug 2007	Α
NR/L3/TRK/002/G08	S&C – Change Concrete Bearer	2.0	Aug 2007	А
NR/L3/TRK/002/G09	S&C – Stoneblowing – Handheld	2.0	Aug 2007	А
NR/L3/TRK/002/G10	S&C – Manual Alignment	2.0	Aug 2007	Α
NR/L3/TRK/002/G11	S&C – RCF Prevention – Hand Grind	2.0	Aug 2007	Α
NR/L3/TRK/002/G12	S&C – Switch Diamond – White Paint	2.0	Aug 2007	А
NR/L3/TRK/002/G13	Renew Heater Pads	1.0	Mar 2008	А
NR/L3/TRK/002/G14	Switch Slide Plate Lubrication	1.0	Mar 2008	А
NR/L3/TRK/002/G15	Switch Roller Installation Set Up and Maintenance	1.0	Mar 2008	А
NR/L3/TRK/002/G16	Replace Slide Chair Bolts	1.0	Mar 2008	А
NR/L3/TRK/002/G17	Hand Levers	1.0	Mar 2008	А
Welding				
NR/L3/TRK/002/H01	Track – AL Thermic Weld	2.0	Aug 2007	А
NR/L3/TRK/002/H02	Track – Arc Weld Repair	2.0	Aug 2007	А
Non Destructive Testi	ng			
NR/L3/TRK/002/J01	Track – Ultrasonic Testing	2.0	Aug 2007	А
NR/L3/TRK/002/J02	Track – Magnetic Particle Testing (MPT)	2.0	Aug 2007	А
NR/L3/TRK/002/J03	Track – Liquid Penetrant Testing (LPT)	2.0	Aug 2007	Α

NR/L3/TRK/003	Index of Track Engineering Forms Issue 28; Dec 18	Compliance 02/03/19	Replaces NR/L3/TRK/003 Iss 27; Sep 18

This standard provides the index and version control to the Track Engineering Forms (TEFs) which shall be applied to meet the inspection, maintenance and renewals requirements of Network Rail track standards and the associated Standard Maintenance Procedures and Method Statements.

Price: D Standard only; Complete, Phone

See below for details of modules and individual pricing

Number	Title	Issue	Issue Date	Price
TEF3001	Plain Line Wheelburns and Squats Assessment Form	4	Dec 2008	А
TEF3002	Wheelburn Removal Assessment Form	4	Dec 2008	А
TEF3003	Wheelburn And Squat Removal Assessment Form	4	Dec 2008	А
TEF3004	Welders Work Return - Plain Line Repairs	3	Jun 2008	А
TEF3005	Aluminothermic Welding Worksite Planning Form	6	Jun 2010	А
TEF3006	Aluminothermic Welding Installation Form	3	Jun 2008	А
TEF3007	Aluminothermic Welding Non- Conformance Form	3	Jun 2008	А
TEF3008	Welders Work Return - Switch Repairs	4	Dec 2016	А
TEF3009	Welders Work Return - Crossing Repairs	3	Jun 2008	А
TEF3010	Record of Stressing - Restressing	4	Jun 2008	А
TEF3011	Record of Stress Restoration	2	Jun 2008	А
TEF3012	Notification of CWR Stress Disturbance	3	Jun 2008	А
TEF3013	Record of Verse Testing and Certificate	2	Jun 2008	А
TEF3014	Detailed Inspection of Longitudinal Timber System Report	5	Dec 2010	А
TEF3015	Basic Visual Inspection Report	3	Sep 2010	А
TEF3016	New Very Poor Eighth Inspection Report	4	Sep 2013	А
TEF3017	Engineer Visual Track Inspection Report	2	Jun 2008	А
TEF3018	New Super-Red Eighths Inspection Report	4	Sep 2013	А
TEF3019	Inspection of Switches Secured Out of Use	2	Jun 2008	А
TEF3020	Sidewear Inspection Record (Forms A and B)	4	Mar 2017	А
TEF3021	Supervisor's Visual Inspection of Longitudinal Timbers	6	Sep 2013	А
TEF3022	Supervisor's Visual Inspection Report	3	Sep 2010	А
TEF3023	Engineer Cab Ride Report	2	Jun 2008	А
TEF3024	Supervisor Cab Ride Report	2	Jun 2008	А
TEF3025	UTU compliant track segment RAM[T] authorisation	4	Jul 2016	А
TEF3027	Cast Crossing Repair Report	2	Jun 2008	А
TEF3028	Inspection of Buffer Stops	3	Jun 2008	А
TEF3029	Switch Inspection Form	11	Mar 2018	В

Number	Title	Issue	Issue Date	Price
TEF3030	Tie Bar Record	3	Jun 2008	А
TEF3031	Crossing Inspection Report	6	Mar 2013	А
TEF3032	Track Buckle Report	3	Sep 2015	В
TEF3033	Hot Weather Preparation Report Consolidation	1	Aug 2008	В
TEF3034	Platforms And Clearances	3	Jun 2008	В
TEF3035	Rail Head Weld Repair Installation Form	1	Dec 2008	А
TEF3037	Report of A Rail Defect Found / Repaired / Removed	5	Mar 2010	А
TEF3038	Daily Report of Ultrasonic Testing Of Rails	6	Sep 2010	А
TEF3039	Broken Rail Incident Report	5	Jun 2009	В
TEF3040	Rail Lubricator / Friction Modifier / TGA Inspection, Filling And Maintenance Record	4	Sep 2011	А
TEF3041	Manual Measurement of Track Geometry Recording Sheet	4	Jun 2017	А
TEF3042	Hand Grinding Record Form (Hg1)	5	Dec 2016	А
TEF3043	Level Crossing Rail Corrosion Inspection	3	Sep 2013	А
TEF3044	Record of Ultrasonic Experience (Level 1)	2	Jun 2008	А
TEF3045	Record of Ultrasonic Experience (Level 2 Supervisor)	2	Jun 2008	А
TEF3046	Record of Continuous Employment	2	Jun 2008	А
TEF3047	Assessment of Service Stress of Rail	4	Sep 2013	А
TEF3048	Management of Gauge: Periodic Hand Operated Points Inspection Inspection	5	Dec 2013	А
TEF3049	Upper Sector Survey	2	Jun 2008	А
TEF3050	Datum Monitoring Sheet	3	Dec 2015	А
TEF3051	Dip Angle Site Inspection	3	Sep 2013	А
TEF3052	Check List for Dip Angle Outputs From Track Geometry Recording	2	Jun 2008	А
TEF3053	Risk Assessment for Visual Inspection of Track In Darkness	4	Sep 2013	А
TEF3054	Switches and Crossings Weld Repair/Replacement Form	8	Mar 2017	А
TEF3055	Access Point Inspection Report	2	Jun 2008	А
TEF3056	Hot Weather Site Monitoring Record	4	Dec 2015	А
TEF3057	Report of Utrasonic Testing of UTU Suspect	3	Sep 2009	А
TEF3058	GEOGIS Update Form (Plain Line)	3.1	Nov 2010	А
TEF3059	GEOGIS Update Form (S&C)	3.1	Nov 2010	А
TEF3060	Management of Gauge: Periodic Inside Slip Inspection	4	Dec 2013	А
TEF3061	Management of Gauge: Periodic Switch Diamond Inspection	4	Dec 2013	А
TEF3062	Management of Gauge: Periodic Outside Slip Inspection	4	Dec 2013	А
TEF3063	Management of Gauge: Periodic Fixed Diamond Inspection	2	Dec 2013	А
TEF3064	Hazard Report for Track Assets	7	Dec 2016	С
TEF3067	Site Verification Proposal Form	1	Jun 2008	А
TEF3068	Management of Gauge: Periodic Switches & Crossings Inspection	7	Dec 2018	А
TEF3069	Pesticide Application Record Form	1	Jun 2008	А
TEF3070	Crossing Monitoring Report	1	Jun 2008	А
TEF3071	OTM Site Check and Handback	2	Dec 2013	А
TEF3072	Report of Inspection / Test of New RCF Site: Site Summary	3	Feb 2011	А
TEF3073	RCF Walkout Inspection and Test Form	4	Nov 2010	А
TEF3074	SM[T] Points Gauge FWC and RSO Measurements	5	Dec 2014	А
TEF3075	Proposal to Reduce Basic Visual Inspection Frequency – Record of Decisions Taken	1	Sep 2008	А
TEF3076	Leaf fall risk assessment	1	Sep 2009	А
TEF3077	Tree Hazard: Risk Evaluation and Treatment System (THREATS and THREATS NR)	2	Dec 2010	В
TEF3078	Record of Decision to Alter Vegetation Inspection Method	1	Sep 2009	А
TEF3079	Lineside Vegetation Inspection	2	Jun 2013	А
TEF3080	Aluminothermic Weld Inspection Report	1	Jun 2017	А
TEF3084	Immediate Action Limit Geometry Faults Block the Line and Repeat Report Form	3	Mar 2016	А
TEF3086	Boundary Measure Inspection Form (TRK/5100 App A)	1	Mar 2011	А
TEF3087	Record of Decrease in Frequency of Boundary Inspection	1	Mar 2011	А
TEF3088	Boundary Measure Renewal Proposal Form (TRK/5100 App D)	1	Mar 2011	А
TEF3090	Risk Assessment for Reduction in Basic Visual Track Inspection Frequencies for CWR Plain Line Only	1	Dec 2009	A
TEF3091	Approval of Reduction in Visual Inspection Frequency Certificate	2	Sep 2013	A
TEF3092	Use of Vehicles for Basic Visual Track Inspection	2	Jun 2012	A
TEF3096	Mobile Flashbutt Weld Inspection Report	3	Dec 2010	A
	Record of Stressing / Restressing Using Mobile Flash Butt Welding	1	Jun 2011	A
				A
TEF3097	Record of Stress Restoration Using Mobile Flash Butt Welding	1	Jun 2011	
TEF3097 TEF3098	Record of Stress Restoration Using Mobile Flash Butt Welding Fixed Stretcher Bar Assembly Defect Form	3	Jun 2011	
TEF3097 TEF3098 TEF3099	Fixed Stretcher Bar Assembly Defect Form	3	Dec 2014	A
TEF3097				

Number	Title	Issue	Issue Date	Price
TEF3202	Level 1 Handback / Speed Raising Form	2	Sep 2013	A
TEF3203	Infrastructure Conformance Certificate	5	Jun 2015	С
TEF3204	Inspection of Adjustment Switches	2	Sep 2013	A
TEF3205	Inspection of Insulated Rail Joints (Iris) / Insulated Block Joints (Ibis)	1	Sep 2010	A
TEF3206	Jointed Track Rail Gap Survey Form	1	Dec 2010	A
TEF3207	Record of Site Details For Critical Rail Temperature Calculation	3	Sep 2013	A
TEF3208	Record of Critical Rail Temperature Calculation – Continuously Welded Track	4	Sep 2013	A
TEF3209	Record of Critical Rail Temperature Calculation – Jointed Track	2	Sep 2013	A
TEF3210	Boundary Incursion Incident Form	2	Dec 2018	B
TEF3211	Fallen Tree Incident Form	2	Dec 2018	B
		1		-
TEF3212	Record of Non-Tactile Boundary Inspection		Mar 2011	A
TEF3213	Ultrasonic Testing Request Form (for Rail Defects Found By Visual Inspection)	2	Sep 2013	A
TEF3214	Level Crossing Renewal / Refurbishment Risk Priority Assessment	1	Mar 2011	A
TEF3215	Level Crossing Renewal / Refurbishment Form	1	Mar 2011	A
TEF3216	Layout Quality Assurance Inspection	2	Mar 2018	С
TEF3217	Authorisation to use Train Based Rail Wear Measurements	1	Mar 2011	A
TEF3218	Mobile Flashbutt Weld Production Report	2	Mar 2017	A
TEF3219	Network Rail Application Form for Rail Friction Management Equipment Site Specific Assessment	2	Sep 2011	В
TEF3220	Form A: Approval In Principle	1	Jun 2011	A
TEF3221	Form B: Approval of Detailed Design And Checking	1	Jun 2011	А
TEF3222	Form C: Approval of Manufacturing Drawings	1	Jun 2011	A
TEF3223	Ultrasonic Calibration Block Visual Check Result Sheet	1	Dec 2011	A
TEF3224	Sperry RTS-RSU Pump Gauge Calibration Result Sheet	1	Dec 2011	A
TEF3225	Omnivision BVI Report	1	Apr 2015	A
TEF3226	Omnivision Asset Management Report.	1	Apr 2015	A
TEF3227	Omnivision Ballast Report	1	Apr 2015	A
TEF3228	Introduction of PLPR inspection	7	Mar 2018	В
TEF3229	Contingency Measures Following Omnivision Recording Error - Record of Decisions Taken	6	Sep 2015	A
TEF3230	Assessment of Stress Unknown Sites	1	Sep 2013	A
TEF3231	No Fault Found Investigation Report	1	Sep 2013	A
TEF3238	Notification of Proposed PLPR Inspection Sites	7	Mar 2018	A
TEF3239A	Management of gauge: field face to field face dimensions of inclined curved chamfered switches B - E	1	Jun 2012	A
TEF3239B	Management of Gauge: Field Face to Field Face Dimensions of Inclinded Straight Chamfered Switches B - E	1	Jun 2012	A
TEF3239C	Management of Gauge: Field Face to Field Face Dimensions of Vertical Shallow Depth Switches AVS - DVS	1	Jun 2012	A
TEF3239D	Management of gauge: field face to field face dimensions of vertical shallow depth switches EVS - GVS	2	Feb 2015	A
TEF3239E	Management of Gauge: Field Face to Field Face Dimensions of Vertical Full Depth Switches AV - DV	2	Feb 2015	A
TEF3239F	Management of Gauge: Field Face to Field Face Dimensions of Vertical Full Depth Switches EV - GV	1	Jun 2012	A
TEF3239G	Management of Gauge: Field Face to Field Face Dimensions of RT/NR60 switches C - E	1	Jun 2012	A
TEF3239H	Management of Gauge: Field Face to Field Face Dimensions of NR60 switches F - G	1	Jun 2012	A
TEF3240	Assessment of Minimum Permitted Rail Depth	1	Sep 2013	A
121 02 10			000 2010	
TEF3242	Level Crossing Vertical Profile Inspection Sheet (LXi29)	1	Jun 2012	A
TEF3243	Level crossing Inspection Record Form	1	Jun 2012	A
TEF3244A	Third Party Tree Notification Letter (3PTL), including Risk from Trees Fact Sheet v1.1	2	Mar 2015	A
TEF3244B	Third Party Tree Notification Letter (3PTLii), Including Risk from Trees Fact Sheet v1.1	2	Mar 2015	A
TEF3245	Tree Risk Evaluation and Control by Non-Arboriculturist Railway Personnel (THREATS-NRP)	2	Jun 2013	А
TEF3246	Certificate of Competence – Authorised Persons Levels 2, 3 and 4	2	Dec 2015	А
TEF3247	Mobile Flashbutt Weld Worksite Planning Form	1	Dec 2012	А
TEF3248	Drainage inspection form	2	Feb 2015	A
TEF3249	Arc Welding Worksite Planning and Resource Request Form	1	Jun 2013	Α
FEF3250	Post U15 Course Mentorship Form	1	Aug 2013	A
FEF3251	Phoenix Probe Performance Checks	1	Jun 2015	A
TEF3253	Switch Inspection Interval Risk Assessment	1	Dec 2016	A
	Proposal for Track Refurbishment/Reactive Renewal S&C	1	Sep 2015	A
	Specification for track refurbishment / reactive renewal S&C			
TEF3254		1	Sep 2015	A
TEF3254 TEF3255		2		A
TEF3254 TEF3255 TEF3256	Train borne inspection RAM(T) authorisation	2	Jun 17	
TEF3254 TEF3255 TEF3256 TEF3258	Train borne inspection RAM(T) authorisation Risk Assessment Following Loss of Planned UTU inspection - Record of Decisions Taken and Mitigation Implemented	1	Oct 2015	A
TEF3254 TEF3255 TEF3256 TEF3258 TEF3260	Train borne inspection RAM(T) authorisation Risk Assessment Following Loss of Planned UTU inspection - Record of Decisions Taken and Mitigation Implemented Periodic PLPR Review	1	Oct 2015 Mar 2016	A A
TEF3254 TEF3255 TEF3256	Train borne inspection RAM(T) authorisation Risk Assessment Following Loss of Planned UTU inspection - Record of Decisions Taken and Mitigation Implemented	1	Oct 2015	A

Number	Title	Issue	Issue Date	Price
TEF3264	Assessment of Fusion Face Defects In Aluminothermic Welds	1	Dec 16	Α
TEF3265	Certificate of Permanent Gauging Authority	1	Dec 17	Α
TEF3266	Certificate of Temporary Gauging Authority	1	Dec 17	A
TEF3267	Manual Track Geometry Measurement – Method Selection Tool	2	Jun 2017	A
TEF3268	Cyclic Top Faults:scope, Check, Prevent and Signoff Form	2	Dec 2018	Α
TEF3269	Supervisory Inspection of Lineside Vegetation Report	1	Mar 2018	A
TEF3270	Cab Ride of Lineside Vegetation Report	1	Mar 2018	A
TEF3271	Supervisory Inspection of Boundary Measures Report	1	Mar 2018	A

NR/L3/TRK/0030	Reinstatement of Absolute Track Geometry (ATG) West	Compliance	Replaces
	Coast Main Line (WCML) Routes Issue 2; Jun 17	02/09/17	NR/L3/TRK/0030 Iss 1; Jun 08

This procedure defines how Infrastructure Projects (IP) and other approved suppliers:

• Manage the reinstatement of the ATG track alignment for plain line and Switch & Crossing (S&C)

- Will manage changes to the ATG Design
- · Design track adjacent to ATG alignments

Price: D

NR/L3/TRK/055	Work Instructions for Ultrasonic Rail Testing Issue 2; Sep 16	Compliance 03/12/16	Replaces NR/SP/TRK/055 (RT/CE/S/055) Iss 1A; Feb 98
This document defines	the ultrasonic inspection procedures to be used to inspect track as	specified in NP/L2	/TPK/001 Inspection and

This document defines the ultrasonic inspection procedures to be used to inspect track as specified in NR/L2/TRK/001 Inspection and Maintenance of Permanent Way to detect cracks in the rail and prevent rail breaks

Price: B Standard only; Complete, Phone See below for details of modules and individual pricing

NR/L3/TRK/055/	Title	Issue	Issue Date	Price
U1	Ultrasonic Inspection of Fishplated Joints and Holes in Plane Line Using Hand Held Transducers.	1	Sep 2016	D
U5	Ultrasonic Assessment of Rail Head Defects to Determine Horizontal Length and Vertical Depth of Reported Discontinuity.	1	Sep 2016	D
U6	Ultrasonic Inspection for Lack of Fusion of Aluminothermic Welds.	1	Sep 2016	С
U7	Rail Measurement	1	Sep 2016	С
U8	Conformation and Examination of Vertical Longitudinal Defects.	1	Sep 2016	С
U10	Ultrasonic Inspection of Adjustment Switches	1	Sep 2016	В
U15	Ultrasonic Inspection of Rail Using the Sperry Roller Search Unit Rail Testing System Including Identification & Sizing of 37° Suspects Reported by UTU	1	Sep 2016	D
U16	Ultrasonic inspection of Fishplated Rail Joints and Bolt Holes Using the Sperry Roller Search Unit Rail Testing System.	1	Sep 2016	D
U17	Ultrasonic Inspection of Rail Foot for Transverse Cracks Using Sperry Roller Search Unit Rail Testing System.	1	Sep 2016	С
U19	Ultrasonic Inspection of Switches and Crossings Including Bolt Holes Not at the Rail End.	1	Sep 2016	С
U20	Ultrasonic Testing Procedure for Bolted IsolierstoB IVB 30° Scarf Joints	1	Sep 2016	С

NR/L3/TRK/1010	Management of Responses to Extreme Weather Conditions	Compliance	Replaces
	at Structures, Earthworks and Other Key Locations	26/08/08	NR/L3/MTC/TK0167
	Issue 2: Aug 08		lss 1: Oct 07

This process outlines the roles and responsibilities for the maintenance organisation to manage the necessary actions in order to protect the line as a result of extreme weather conditions including water action (including flooding, storm, wave action, scour) at structures, earthworks and other key locations.

Price: D (Contains NR/BS/LI/292)

NR/L3/TRK/1011	Management of Permanent Way Inspections Issue 3; Aug 08	Compliance 26/08/08	Replaces See below

Replaces: NR/PRC/MTC/TK0070 lss 1, NR/PRC/MTC/TRK/0075 lss 2, NR/PRC/MTC/TK0135 lss 1

This Procedure defines the standard process, roles and responsibilities for Permanent Way inspections on the network in accordance with Inspection and Maintenance of Permanent Way NR/L2/TRK/001 and Track Inspection Handbook NR/WI/TRK/001 and lineside standards as detailed in the references.

Price: D

	ENGINEERING		TR Leve
NR/L3/TRK/1012	Management of Manual Ultrasonic Weld Testing Issue 2; Aug 08	Compliance 26/08/08	Replaces NR/PRC/MTC/TK0084 Iss 1; Feb 06
NR/L2/TRK/055 F NR/SP/TRK/1110 The procedure covers	nspection and Maintenance of Permanent Way Rail Testing: Ultrasonic Procedures Qualification and Certification of NDT personnel written practic s the initial creation of the testing programme through to remove es the monitoring and review of the programme.		nt of the defect.
1100. 0			
NR/L3/TRK/1013	Maintenance of Track Assets Issue 2; Aug 08	Compliance	Replaces

NR/L3/TRK/1014	Management of Broken Rails Issue 3; Aug 08	Compliance 26/08/08	Replaces NR/L3/MTC/TK0068 Iss 2; Oct 07	
----------------	--	------------------------	---	--

This document defines the process to be adopted for the management of broken rails, including the recording of details and trend monitoring. *Price: B*

NR/L3/TRK/1015 Management of Basic Visual Inspection Issue 4; Mar 17	Compliance 05/12/15	Replaces NR/L3/TRK/1015 lss 3; Sep 15
--	------------------------	---

This modularised standard describes the management of Basic Visual Inspection by patrolling or other recognised alternative methods of providing tier 1 Safety Inspections

Price: B Standard only; Complete, D See below for details of modules and individual pricing

NR/L3/TRK/1015/	Description	Issue	Issue Date	Price
01	Track Patrolling	1	Sep 2015	С
02	Track Inspection by PLPR System	2	Mar 2017	С

NR/L3/TRK/1016	Managing the Raising / Removing of Track Speed	Compliance	Replaces
	Restrictions and Inspecting the Line After Track Engineering	05/03/11	New at Issue 78
	Work Issue 1; Dec 10		

This document details the requirements for the management of competence, including training and certification, for persons who will be inspecting the track for the purpose of raising / removing speed restrictions and inspecting the line after track renewal, maintenance and refurbishment work. *Price:* C

NR/L3/TRK/1017	Inspection for Raising/removing Speed Restrictions and	Compliance	Replaces
	Inspecting the Line After Track Renewal Work Issue 1; Dec 10	05/03/11	NR/L3/INI/CP0023 Iss 2; Jun 08

Track work affects each of the primary components of the Railway System: track, signalling, telecommunication, electrification systems, plant, and structures. This Network Rail standard specifies the process for inspecting track renewals work undertaken on Network Rail infrastructure. It specifies a structured, comprehensive and consistent approach that achieves compliance with the requirements of NR/L2/TRK/001/A01 Inspection and maintenance of permanent way - Inspection.

Price: C

NR/L3/TRK/1018	Inspection for Raising / Removing Speed Restrictions	Compliance	Replaces
	And Inspecting the Line After Track Maintenance and	05/03/11	New at Issue 78
	Refurbishment Work Issue 1; Dec 10		

This document details the requirements for persons who will be inspecting the permanent way for the purpose of raising / removing speed restrictions and inspecting the line after track maintenance and refurbishment work and gives the process to be applied when these activities are undertaken.

Price: C

NR/L3/TRK/1101	The Management of Rail Defect Removal Timescales Issue 3; Sep 10	Compliance 04/09/10	Replaces NR/L3/TRK/1101 Iss 2; Aug 08
TI: D I I C			

This Procedure defines the process, roles and responsibilities in the management of occasional short term dispensations for the exceedance of maximum allowable timescales for the removal of discrete rail defects.

Price: C Additional Excel Content Available: Phone

TRK Level 3

26/08/08 NR/PRC/MTC/TK0069 Iss 1; Oct 06	
---	--

This document details the procedure to be adopted for the management of rail defects.

Price: C

NR/L3/TRK/2049	Track Design Handbook Issue 14; Jun 17	Compliance	Replaces
		02/09/17	NR/L2/TRK/0049 Iss 13; Mar 16

This specification gives the requirements for the design of track alignments and layouts. Information provided on track geometry, the mathematics of track layouts, switch and crossing (S&C) assemblies, sleepers and rail fastenings is intended to ensure that designs take proper account of the speed of traffic.

Price: C Standard only; Complete, Phone

See below for details of modules and individual pricing

NR/L3/TRK/2049/	Title	Issue	Issue Date	Price
mod01	Guidance and Principles	1	Mar 2016	D
mod02	Mathematics	1	Mar 2016	D
mod03	Assembly	1	Mar 2016	E
mod04	Components	1	Mar 2016	D
mod05	System Interfaces	2	Jun 2017	С
mod06	Miscellaneous	1	Mar 2016	С
mod07	Gauging	2	Jun 2017	В

 NR/L3/TRK/2070
 Design Specification S&C System:- NR60/HPSS and NR60/ Hydrive Configurations Issue 1; Aug 07
 Compliance 31/08/07
 Replaces

To define the design specifications for NR60 / HPSS and NR60 / Hydrive configurations This document defines the interface dimensions for S&C components between the Track, Signalling and Electrification and Plant functions for these configurations.

Price: C

NR/L3/TRK/02201	Management of Risk Arising from Deferred Renewals (Track)	Compliance	Replaces
	Issue 1; Mar 17	03/06/17	New at Issue 103

This standard sets out how to manage the deferred renewal process and the actions required during each stage

Price: C

NR/L3/TRK/3001	Standard Maintenance Procedure: Ordering of Switch and	Compliance	Replaces
	Crossing Components Issue 3; Aug 08	26/08/08	NR/L3/MTC/TK0122
			lss 2 [·] Dec 07

The purpose of this document is to advise all parties within the maintenance function of their roles and responsibilities in the planning and ordering process for maintenance switch & crossing Units.

Price: C

NR/L3/TRK/3011	Management of Rail Stress and Critical Rail Temperatures	Compliance	Replaces
	Issue 3; Aug 08	26/08/08	NR/L3/MTC/TK0077
			lss 2 [·] Oct 07

This Procedure defines the standard process, rolses and responsibilities related to the management of stress in rails.

Price: C

NR/L3/TRK/3012	Management of Hot Weather Precautions (Track)	Compliance	Replaces
	Issue 2; Aug 08	26/08/08	NR/L3/MTC/TK0074
			lss 1; Dec 07

This Standard Maintenance Procedure details the roles and responsibilities within the Maintenance organisation in the management of weather precautions relating to hot weather situations.

Price: C

NR/L3/TRK/3013	Management of Cold Weather Precautions (Track) Issue 1; Oct 07	Compliance 26/08/08	Replaces NR/L3/MTC/TK0174
Î.			lss 1; Oct 07

This Standard Maintenance Procedure details the roles and responsibilities within the maintenance organisation in the management of weather precautions relating to cold weather situations.

Price: C

4.23 IKAUK I	ENGINEERING		TR Leve
NR/L3/TRK/3105	Topographic, Engineering, Land and Measured building surveying – Overhead Line Electrification Issue 1; Mar 12	Compliance 02/06/12	Replaces New at Issue 83
	tes the creation of a specification for Topographic survey works for d Designated project engineers on specifying and commissioning T		
Price. E			
NR/L3/TRK/3122	Management of Coal Mining Subsidence Affecting Track Infrastructure Issue 1; Dec 09	Compliance 06/03/10	Replaces New at Issue 74
This document gives subsidence affecting Principal Mining Engi	direction and information to technicians, engineers and managers track infrastructure. Information includes how to interpret mining re neer (PME).	who are engaged in ports and other infor	the management of coal mining mation provided by the Network Ra
Price: D			
NR/L3/TRK/3201	Management of Tight Clearances and Track Position Issue 2; Aug 08	Compliance 26/08/08	Replaces NR/L3/MTC/TK0071 Iss 1; Mar 08
structures, manage a • NR/L2/TRK/001	the requirements of the maintenance organisation to manage the and undertake the work associated with the process in accordance Inspection and Maintenance of Permanent Way Management of Tight Clearances and Track Position		ey of track position relative to fixed
Price: B			
NR/L3/TRK/3202	Management of Track Geometry Recording and Remedial Actions Issue 3; Aug 08	Compliance 26/08/08	Replaces NR/PRC/MTC/TK0072 Issue 2; Apr 06
and undertaking worl	Is how the Maintenance Organisation is to manage its responsibility < arising.	/ for measurement of	f track geometry and for identifying
Price: C			
NR/L3/TRK/3220	Planning of On-track Machines Issue 3; Aug 08	Compliance 26/08/08	Replaces NR/PRC/MTC/TK0002 Iss 1; Jun 06
The purpose of this c the Network Rail net	locument is to standardise the process, roles and responsibilities fo work.	or the planning of On	Track Machine (OTM) operations of
Price: C			
NR/L3/TRK/3230	Control of On-track Machines Issue 2; Aug 08	Compliance 26/08/08	Replaces NR/PRC/MTC/TK0003 Iss 1; Jun 06
This procedure define worksites.	es the standard process, roles and responsibilities for the control or	n site of on track ma	chine operations in maintenance
Price: E (Contains N	R/BS/LI/305)		
NR/L3/TRK/3240	Preparation for use of On-track Machines Issue 2; Aug 08	Compliance 26/08/08	Replaces NR/PRC/MTC/TK0004 Iss 1; Jun 06
outputs, productivity, This maintenance pro	ng, stone blowing, dynamic track stabilisers and ballast regulating v track geometry and longevity by mandating activities in the prepara ocedure shall be used when planning, preparing & delivering OTM Planning of 'On-track' Machines".	ation of track for trea	tment with on-track machines (OTN

Price: C

NR/L3/TRK/3241 Marking of Track for Tamping Machines Issue 1; Dec 11 Compliance

e Replaces New at Issue 82

01/04/12

This standard is part of a pair of related standards, the other being NR/L3/TRK/3242, Marking of track for stoneblowing machines, that specify correct and accurate track marking. Consistent track marking will:

a) avoid confusion between the operators and Network Rail Technical Staff about the work required;

b) reduce or remove damage to infrastructure and preventing delays caused due to overrun as the damage is repaired. Sometimes such damage necessitates planning of further shifts which further reduce access for other works;

c) allows for tamping closer to obstructions where previously whole sleepers may have been avoided. This can lead to better and more accurate quality track;

d) provide intangible benefits of:

• increased engagement of the TQS on site;

· improved relationships and communication between NR and operators (external contractors) on site;

greater "buy-in" to the pre-site preparation and design process.

Price: D

NR/L3/TRK/3242	Marking of Track for Stoneblowing Machines Issue 1; Dec 11	Compliance	Replaces
		01/04/12	New at Issue 82

This standard is part of a pair of related standards, the other being NR/L3/TRK/3241, Marking of track for tamping machines, that specify correct and accurate track marking. Consistent track marking will:

a) avoid confusion between the operators and Network Rail Technical Staff about the work required;

b) reduce or remove damage to infrastructure, preventing delays caused due to overrun as the damage is repaired. Sometimes such damage necessitates planning of further shifts which further reduce access for other works;

c) provide intangible benefits of:

increased engagement of the TQS on site;

improved relationships and communication between NR and operators (external contractors) on site;

• greater "buy-in" to the pre-site preparation and design process.

Price: D

NR/L3/TRK/3250	Post-work Activities Following Works Using On-track	Compliance	Replaces
	Maintenance Machines Issue 2; Aug 08	26/08/08	NR/PRC/MTC/TK0005
			lss 1; Jun 06

To ensure that on track machine treatment works deliver the required results in terms of agreed outputs, productivity, track geometry and longevity by mandating activities after treatment has been completed.

Price: C

This document defines the roles, responsibilities and proces within the track maintenance delivery units for the maintenance of Enhanced Permissible (EPS) routes.

Price: C

NR/L3/TRK/3261	ATG (Absolute Track Geometry) Maintenance Process Using	Compliance	Replaces
	'ATG Geometry Methods' Issue 1; Mar 09	07/03/09	New at Issue 71

This document defines the roles, responsibilities and process within the track maintenance delivery unit to maintain track alignment using 'ATG Geometry methods.

Price: C

NR/L3/TRK/3262	ATG (Absolute Track Geometry) Maintenance Process Using	Compliance	Replaces
	'ATG Lite Method' Issue 1; Mar 09	07/03/09	New at Issue 71

This document defines the roles, responsibilities and process within the track maintenance delivery units to maintain track alignment using the 'ATG Lite method'.

Price: C

NR/L3/TRK/3310	Re-gauging of Switch Units – Field Face to Field Face	Compliance	Replaces
	Method Issue 1; Jun 12	31/06/12	New at Issue 84

This document defines the roles, responsibilities and process within the track maintenance delivery units to maintain track alignment using the 'ATG Lite method'.

Price: D

NR/L3/TRK/3402	Welding Process - Repair of Wheelburns and Squats Issue 3; Dec 08	Compliance 01/03/09	Replaces NR/WI/TRK/03402 Iss 2; Aug 06

The equipment and processes described in this Work Instruction are to be used by Network Rail and Contractor's welding staff when carrying out welding repairs to wheelburn and squat type defects in track.

Price: B

NR/L3/TRK/3405 lss 1; Feb 07

NR/L3/TRK/3405 Recording on Site Derailment Information Issue 2; Aug 08 Compliance Replaces

The purpose of this standard is to confirm the standardised track information requirements to be collected after a derailment occurs. *Price: D*

NR/L3/TRK/3406	Design, Installation and Maintenance of Modular Bearer Joints Issue 3; Sep 18	Compliance 01/12/18	Replaces NR/L3/TRK/3406 lss 2; Mar 18

26/08/08

This standard gives requirements for the design, installation and maintenance of modular Switch and Crossings bearer joints. The standard is split into modules for each aspect.

The standard is intended to control the following failure modes and promote enhanced service life:

- Wide gauge
- Damaged and ineffective thread on dowels
- Bearer cracking
- Screws breaking
- Loose screws
- Twist faults due to joints

Price: C Standard only; Complete Phone Modules Marked 🔤 have Additional Video Content Available: Phone See below for details of modules and individual pricing

NR/L3/TRK/3406/	Title (and any applicable Letters of Instruction)	Issue	Issue Date	Price
01	Design and Positioning of Bearer Joints in Modular Switch and Crossing Layouts		TBC	
02	Installation of Modular S&C	1 💻	Sep 2018	С
03	Inspection and Maintenance of Modular Switch and Crossing Bearer Joints	1	Sep 2018	С

NR/L3/TRK/3407	Management of Rail Welding Issue 3; Aug 08	Compliance 26/08/08	Replaces NR/L3/MTC/TK0081
			lss 2; Oct 07

This procedure applies to all aluminothermic and arc welding activities. It sets out the arrangements through which Network Rail complies with the minimum requirements for the management of rail welding on the permanent way, and of any consequent actions.

Price: C

NR/L3/TRK/3510	Rail Friction Management Issue 2; Sep 11	Compliance	Replaces
		03/09/11	NR/L3/TRK/3510 lss 1; Mar 11

This standard gives the minimum requirements for the installation, inspection, filling and maintenance of rail-mounted rail head friction management systems designed and approved for Network Rail's permanent way.

Price: B Standard only; Complete, E See below for details of modules and individual pricing

NR/L3/TRK/3510/	Title (and any applicable Letters of Instruction)	Issue	Issue Date	Price
A01	Lubrication of Plain Line Running Rails, S&C and Check Rails (Contains NR/BS/LI/305)	1	Mar 2011	D
B01	Use of Top of Rail Friction Modifiers (Contains NR/BS/LI/305)	1	Mar 2011	D
C01	Use of Traction Gel Applicators	1	Sep 2011	С

NR/L3/TRK/3530	Track Lubricants Issue 1; Jun 12	Compliance 01/09/12	Replaces New at Issue 84

Correct selection and use of track lubricants contributes to delivery of asset safety, reliability and life cycle cost reduction, by managing the friction at key track component interfaces and at the wheel-rail interface.

This product specification defines the minimum requirements for track lubricants used by Network Rail to lubricate:

Running rails and check rails in plain line curves / switches and crossings;

Switch and crossing slidechairs;

· Fishplated joints.

Price: B Standard only; Complete D See below for details of modules and individual pricing

NR/L3/TRK/3530/	Title	Issue	Issue Date	Price
A01	Curve Lubricants	1	Jun 2012	С
B01	S&C Slidechair Lubricants	1	Jun 2012	С
C01	Fishplated Joint Lubricants	1	Jun 2012	В

NR/L3/TRK/3701	Preparation of Site Specific Method Statement for Rail Delivery Issue 2; Aug 08	Compliance 26/08/08	Replaces NR/PRC/MTC/TK0060 Iss 1: Oct 05
			155 1, 001 05

To provide a site specific method statement to complement national delivery service's generic method statements for the delivery of rail to maintenance worksites.

Price: D

Replaces

NR/L3/TRK/4004 Switch & Crossing Assemblies Issue 2; Mar 11 Compliance

 04/06/11
 See below

 Replaces: NR/SP/TRK/004 (RT/CE/S/004) lss 1; Sep 96, RT/CE/S/073 lss 1; Dec 03, NR/L2/TRK/9017 lss 2; Aug 08
 This standard specifies requirements for the manufacture and assembly of switch and crossings (S&C).

Price: E (Contains NR/BS/LI/283, NR/BS/LI/340, NR/BS/LI/365)

NR/L3/TRK/4041	Maintaining Track Assets at Level Crossings Issue 1; Jun 12	Compliance	Replaces
		01/09/12	New at Issue 84

This standard specifies the requirements for managing the installation, inspection, maintenance of track assets at operational level crossing infrastructure. It demonstrates that level crossing systems are compliant with legislation, reliable and safe.

Price: E

NR/L3/TRK/4900	Track Gauge Specification Issue 1; Mar 11	Compliance	Replaces
		03/03/12	New at Issue 79

This standard is required so that manufacturers supply Network Rail with gauges that we have control over and that meet our track standard requirements.

Price: D (Contains NR/BS/LI/336 (Expired))

The purpose of the document is to define:

the process for the identification and development of a problem statement

• the information which must be presented to support a problem statement.

```
Price: C
```

NR/L3/TRK/6002	The Specification and Design of Plain Line Track Renewals Issue 2; Aug 08	Compliance 26/08/08	Replaces NR/L3/TRK/6002 lss 1; Oct 07

The purpose of the document is to define the procedure to be used for the specification and design of plain line track renewals that are required to address asset condition.

Price: D

NR/L3/TRK/7002	Reporting of Permanent Way Failures and Incidents	Compliance	Replaces
	Issue 2; Aug 08	26/08/08	NR/L3/TRK/7002 lss 1; Mar 08

This document describes a numerical system for Hazard Ranking of Permanent Way failures and incidents. The system is based on the principles of the Network Rail Standard RT/E/S/10047: Management of Safety Related Reports for Signalling and Operational Telecom (S&T), which ranks failures and incidents on a scale of 0 to 228 based on impact to operational safety.

Price: B

NR/L3/TRK/7004	Track Standard Drawings (RE/PW Series) Issue 3; Mar 11	Compliance 04/06/11	Replaces NR/L2/TRK/7004 Iss 2; Aug 08

The purpose of this standard is to specify a consistent presentational style for the production of Network Rail Standard Track Component and General Arrangement Drawings.

Price: D

NR/L3/TRK/7005	Track Quality Requirements at Wheel Impact Load Detection	Compliance	Replaces
	System Locations Issue 1; Dec 17	02/06/18	New at Issue 106

Wheel Impact Load Detection systems, such as Gotcha, identify vehicles with significant wheel defects and produce real-time information. This allows the risk of track damage or derailment to be reduced through identifying trains with wheel defects which are then run at slower speed or, in extreme cases, stopped.

Failure to maintain the track in accordance with this document will result in equipment being switched off, and track damaging wheelsets going undetected, which could result in broken rails and derailment.

Price: C

	Work Instructions		
NR/WI/TRK/03401	Welding Process – Use of Welding Tents Issue 2; Feb 07	Compliance	Replaces NR/WI/TRK/03401 lss 1; Jan 06

The equipment and processes described in this Business Process Document are to be used by Network Rail and Contractors welding staff for the protection from the weather of staff, materials and worksites whilst installing aluminothermic welds.

Price: C

NR/WI/TRK/03404	Welding Process – Use of Welding Umbrella and Support	Compliance	Replaces		
	Clamp Issue 1; Feb 07				
	ocesses described in this work instruction are to be used by Netwo aff, materials and worksites whilst installing aluminothermic welds a				
	Guidance Notes				
NR/GN/TRK/058	S&C Track Design Good Practice Guide Issue 1; Dec 16	Compliance	Replaces		
		N/A	New at Issue 102		
longevity and safety. It also forms part of Inf • Drive safety by dea • Lead the optimal s • Evolve design phil	It also forms part of Infrastructure Projects - Track's 'Safe by Design' initiative to Drive safety by design across the National S&C Programme Lead the optimal specification for S&C renewals and refurbishment 				
Price: F					
NR/GN/TRK/059	Delivering High Quality S&C Renewals Issue 1; Jun 17	Compliance N/A	Replaces New at Issue 104		
This document forms part of a comprehensive set of resources available to the Supply Chain Community involved in the Specification, Design, Manufacture and Installation of Switch and Crossings on Network Rail Controlled Infrastructure. Its aim is to provide instruction, reference, guidance and training in the fulfilment of providing a consistent and quality service in the delivery of Switch and Crossings to our customers. <i>Price: E</i>					
NR/GN/TRK/060	A Guide to Track Geometry Trend Analysis as a Precursor to Speed Restrictions Issue 1; Jun 17	Compliance N/A	Replaces New at Issue 104		
appropriate remedial of	ent enables the identification of potential speed restriction and track or preventative actions can be applied (short/medium/long-term) to or a speed restriction being imposed.				
Price: B					
Associated Docume NR/GN/TRK/060/PG	•	Compliance	Replaces		
NR/GN/TRR/000/PG	A Guide to Track Geometry Trend Analysis as a Precursor to Speed Restrictions Issue 1; Jun 17	N/A	New at Issue 104		
Best practice guide to	track geometry trend analysis				
Price: E					
NR/GN/TRK/065	NR 60 Mark 2 Standardised S&C – Assembly and Maintenance Issue 1; Sep 18	Compliance N/A	Replaces New at Issue 109		
 The purpose of this document is to provide guidance on the NR60 Mark 2 Standardised S&C System to: improve confidence in the system; increase reliability and productivity; and mitigate risks caused by installation errors introduced during assembly. Price: D 					
NR/GN/TRK/7001	Index of Track Work Information Sheets Issue 15; Sep 18	Compliance N/A	Replaces NR/GN/TRK/7001 Iss 14; Dec 17		
Maintenance Procedu	rovides the index and version control to the Track Work Information res, Method Statements, Work Instructions and Track Training Fran	nework training docu	mentation.		
Price: D Standard only See below for details of	r; Complete Phone Modules Marked	Video Content Avai	lable: Phone		

NR/GN/TRK/7001	Title	Issue	Issue Date	Price
TWI 2B001	How to Open out and Box in	1	Mar 2005	A
TWI 2B002	How to Recognise Wet Bed Formation	1	Mar 2005	A
TWI 2B003	How to Prepare Trial Holes	1	Mar 2005	A
TWI 2B004	How to Regulate Ballast by Hand	2 🗖	Feb 2013	A
TWI 2B005	How to Prevent Wet Bed Formation	1	Mar 2005	A
TWI 2B006	How to Treat Wet Beds Manually	3 🗖	Jul 2013	в
TWI 2B007	How to Dig Out Contaminated Ballast	1	Mar 2005	А
TWI 2B008	How to Recognise Ballast Type	1	Mar 2005	A
TWI 2B009*	How to Maintain Catchpits	4	Mar 2005	A

TWI 2B012* How to Main TWI 2B013* How to Insp		Issue	Issue Date	Price
TWI 2B013* How to Insp	ognise a Drain Failure	4	Mar 2005	A
· · · ·	tain Drains	4	Mar 2005	A
TMU 0D014*	ect Drainage	4	Mar 2005	A
	y out Flood Warning Inspections	4	Mar 2005	A
	tain Ash Ballasted Track	1	Mar 2005	A
	tain Open Drains, Watercourses and Ditches	4	Mar 2005	A
	nge Fishplates	1	Mar 2005	A
· · ·	ace a Baseplate Plain Line	1	Mar 2005	A
	ove and Fit Screw Type Fastenings	1	Mar 2005	A
	ove and Fit Spike Fastenings	1	Mar 2005	A
	ove Seized Fastenings	1	Mar 2005	A
	Il Maintenance Fastenings	1	Mar 2005	A
TWI 2C009 How to Fit a		1	Mar 2005	A
	II and Maintain Bullhead Keys	1	Mar 2005	A
TWI 2C012 How to Rep	ace Paos II a Standard AS Chairscrew	1	Mar 2005	A
		1	Mar 2005	A
TWI 2C014 How to Refe TWI 2C015 How to Insta		1	Mar 2005 Mar 2005	A
	II Long Chairscrews II a Maintenance Screw	1	Mar 2005	A
	pgnise Inclined and Vertical Rail	1	Mar 2005	A
	ace a Fishbolt	1	Mar 2005	A
·	bgnise Fishbolt Types	1	Mar 2005	A
	pgnise Fishplate Types	1	Mar 2005	A
	pgnise Joint Types	1	Mar 2005	A
	nge a Check Block Bolt	1	Mar 2005	A
				D
	tain Insulated Block Joints	2 •	Jun 2013	+
	Multi-Groove Locking (MGL) Pin pgnise a Broken Chair or Baseplate	1	Mar 2005 Mar 2005	A
	tain Direct Fastenings	1	Mar 2005	A
	Il Maintenance Coils or Inserts	1	Mar 2005	A
	ent Rail Creep	1	Mar 2005	A
	•	-		
	y out a Gap Survey and Rail Adjusting on Jointed Track	5 🗖 🕻	Apr 2015	C
	ognise Pad Failure nd Remove Rail Anchors	1	Mar 2005 Mar 2012	A
	ognise Fastenings	2	Mar 2012	B
	y out Basic Maintenance of Track Fastenings	1	Mar 2005	A
	tain Tight Joints	1	Mar 2005	A
	ognise, Specify and Order Rail Pads	1	Mar 2005	A
	a Track Jack	1	Mar 2005	
	erstand Critical Rail Temperature (CRT)			Δ
		1		A
TWI 2G002 How to Und	vanise and Lise Insulated Tools	1	Mar 2005	A
TWI 2G002How to UndTWI 2G003How to Rec	ognise and Use Insulated Tools	1 1 1	Mar 2005 Mar 2005	A A
TWI 2G002How to UndTWI 2G003How to RecTWI 2G004How to Mea	sure Voids	1	Mar 2005 Mar 2005 Mar 2005	A A A
TWI 2G002How to UndTWI 2G003How to RecTWI 2G004How to MeaTWI 2G005How to Use	an Ironman	1 1	Mar 2005 Mar 2005 Mar 2005 Mar 2005	A A A A
TWI 2G002How to UndTWI 2G003How to RecTWI 2G004How to MeaTWI 2G005How to UseTWI 2G006How to Use	an Ironman	1 1 1	Mar 2005 Mar 2005 Mar 2005 Mar 2005 Mar 2005	A A A
TWI 2G002How to UndTWI 2G003How to RecTWI 2G004How to MeaTWI 2G005How to UseTWI 2G006How to UseTWI 2G007How to Dete	sure Voids an Ironman a Trolley ct and Avoid Cables	1 1 1 1	Mar 2005 Mar 2005 Mar 2005 Mar 2005 Mar 2005 Mar 2005	A A A A A
TWI 2G002How to UndTWI 2G003How to RecTWI 2G004How to MeaTWI 2G005How to UseTWI 2G006How to UseTWI 2G007How to DeteTWI 2G008How to Rec	a Trolley	1 1 1 1 1	Mar 2005 Mar 2005 Mar 2005 Mar 2005 Mar 2005	A A A A A A
TWI 2G002How to UndTWI 2G003How to RecTWI 2G004How to MeaTWI 2G005How to UseTWI 2G006How to UseTWI 2G007How to DeteTWI 2G008How to Rec	sure Voids an Ironman a Trolley ct and Avoid Cables ognise and Avoid Traction Return Bonds lify Types of Welds	1 1 1 1 1 1 1	Mar 2005 Mar 2005 Mar 2005 Mar 2005 Mar 2005 Mar 2005 Mar 2005	A A A A A A A A
TWI 2G002How to UndTWI 2G003How to RecTWI 2G004How to MeaTWI 2G005How to UseTWI 2G006How to UseTWI 2G007How to DeteTWI 2G008How to RecTWI 2G009How to Iden	sure Voids an Ironman a Trolley ct and Avoid Cables ognise and Avoid Traction Return Bonds tify Types of Welds a Rail Saw	1 1 1 1 1 1 1 1	Mar 2005	A A A A A A A A
TWI 2G002How to UndTWI 2G003How to RecTWI 2G004How to MeaTWI 2G005How to UseTWI 2G006How to UseTWI 2G007How to DeteTWI 2G008How to RecTWI 2G009How to IdenTWI 2G010How to Use	a Ironman a Trolley ct and Avoid Cables ognise and Avoid Traction Return Bonds ify Types of Welds a Rail Saw a Rail Drill	1 1 1 1 1 1 1 1 1 1	Mar 2005 Mar 2005 Mar 2005 Mar 2005 Mar 2005 Mar 2005 Mar 2005 Mar 2005 Mar 2005	A A A A A A A A A A A A A A A A
TWI 2G002How to UndTWI 2G003How to RecTWI 2G004How to MeaTWI 2G005How to UseTWI 2G006How to UseTWI 2G007How to DeteTWI 2G008How to RecTWI 2G009How to IdenTWI 2G010How to UseTWI 2G011How to UseTWI 2G012How to Rep	a Ironman a Trolley ct and Avoid Cables ognise and Avoid Traction Return Bonds ify Types of Welds a Rail Saw a Rail Drill	1 1 1 1 1 1 1 1 1 1 1	Mar 2005 Mar 2005 Mar 2005 Mar 2005 Mar 2005 Mar 2005 Mar 2005 Mar 2005 Mar 2005 Mar 2005	A A
TWI 2G002 How to Und TWI 2G003 How to Rec TWI 2G004 How to Rec TWI 2G005 How to Use TWI 2G006 How to Use TWI 2G007 How to Dete TWI 2G008 How to Rec TWI 2G009 How to Rec TWI 2G010 How to Use TWI 2G010 How to Use TWI 2G011 How to Use TWI 2G012 How to Rep TWI 2G013 How to Avoit	an Ironman a Trolley ct and Avoid Cables ognise and Avoid Traction Return Bonds ify Types of Welds a Rail Saw a Rail Drill ace a Pot	1 1 1 1 1 1 1 1 1 1 1 1	Mar 2005 Mar 2005	A A
TWI 2G002How to UndTWI 2G003How to RecTWI 2G004How to MeaTWI 2G005How to UseTWI 2G006How to UseTWI 2G007How to DeteTWI 2G008How to RecTWI 2G009How to IdenTWI 2G010How to UseTWI 2G011How to UseTWI 2G012How to RepTWI 2G013How to AvoiTWI 2G014How To Use	sure Voids an Ironman a Trolley ct and Avoid Cables bgnise and Avoid Traction Return Bonds tify Types of Welds a Rail Saw a Rail Saw a Rail Drill ace a Pot d Detection Failure	1 1 1 1 1 1 1 1 1 1 1 1 1 1	Mar 2005 Mar 2005	A A
TWI 2G002 How to Und TWI 2G003 How to Rec TWI 2G004 How to Rec TWI 2G005 How to Use TWI 2G006 How to Use TWI 2G007 How to Dete TWI 2G008 How to Rec TWI 2G009 How to Rec TWI 2G010 How to Use TWI 2G011 How to Use TWI 2G012 How to Use TWI 2G013 How to Rep TWI 2G014 How to See TWI 2G015 How to Use	an Ironman a Trolley ct and Avoid Cables ognise and Avoid Traction Return Bonds tify Types of Welds a Rail Saw a Rail Drill ace a Pot d Detection Failure a Cross Level Transfer Gauge	1 1 1 1 1 1 1 1 1 1 1 1 1 1	Mar 2005 Mar 2005	A A
TWI 2G002How to UndTWI 2G003How to RecTWI 2G004How to RecTWI 2G005How to UseTWI 2G006How to UseTWI 2G007How to DeteTWI 2G008How to RecTWI 2G009How to RecTWI 2G010How to UseTWI 2G011How to UseTWI 2G012How to RepTWI 2G013How to AvoiTWI 2G014How To UseTWI 2G015How to Use	sure Voids an Ironman a Trolley ct and Avoid Cables ognise and Avoid Traction Return Bonds tify Types of Welds a Rail Saw a Rail Saw a Rail Drill ace a Pot d Detection Failure a Cross Level Transfer Gauge a Sighting Board	1 1 1 1 1 1 1 1 1 1 1 1 1 1 1 1	Mar 2005	A A
TWI 2G002How to UndTWI 2G003How to RecTWI 2G004How to MeaTWI 2G005How to UseTWI 2G006How to UseTWI 2G007How to DeteTWI 2G008How to RecTWI 2G009How to IdenTWI 2G010How to UseTWI 2G011How to UseTWI 2G012How to RepTWI 2G013How to AvoiTWI 2G014How to UseTWI 2G015How to UseTWI 2G016How to Rep	sure Voids an Ironman a Trolley ct and Avoid Cables ognise and Avoid Traction Return Bonds lify Types of Welds a Rail Saw a Rail Saw a Rail Drill acce a Pot d Detection Failure a Cross Level Transfer Gauge a Sighting Board II Emergency Bridging Pieces ognise a Potential Buckle Site	1 1 1 1 1 1 1 1 1 1 1 1 1 1 1 1 1 1	Mar 2005 Mar 2005	A A
TWI 2G002How to UndTWI 2G003How to RecTWI 2G004How to RecTWI 2G005How to UseTWI 2G006How to UseTWI 2G007How to DeteTWI 2G008How to RecTWI 2G009How to IdenTWI 2G010How to UseTWI 2G011How to UseTWI 2G012How to RepTWI 2G013How to AvoiTWI 2G014How to UseTWI 2G015How to UseTWI 2G016How to IseTWI 2G017How to RecTWI 2G018How to Insta	sure Voids an Ironman a Trolley ct and Avoid Cables ognise and Avoid Traction Return Bonds lify Types of Welds a Rail Saw a Rail Saw a Rail Drill acce a Pot d Detection Failure a Cross Level Transfer Gauge a Sighting Board II Emergency Bridging Pieces ognise a Potential Buckle Site	1 1 1 1 1 1 1 1 1 1 1 1 1 1 1 1 1 1	Mar 2005	A A
TWI 2G002How to UndTWI 2G003How to RecTWI 2G004How to MeaTWI 2G005How to UseTWI 2G006How to UseTWI 2G007How to DeteTWI 2G008How to RecTWI 2G009How to RecTWI 2G010How to UseTWI 2G011How to UseTWI 2G012How to RepTWI 2G013How to AvoiTWI 2G014How to UseTWI 2G015How to UseTWI 2G016How to InstaTWI 2G017How to InstaTWI 2G018How to Apple	sure Voids an Ironman a Trolley ct and Avoid Cables ggnise and Avoid Traction Return Bonds tify Types of Welds a Rail Saw a Rail Saw a Rail Drill ace a Pot d Detection Failure a Cross Level Transfer Gauge a Sighting Board II Emergency Bridging Pieces bgnise a Potential Buckle Site II an Emergency Indicator y a Speed Restriction in an Emergency	1 1 1 1 1 1 1 1 1 1 1 1 1 1	Mar 2005 Mar 2005	A B A
TWI 2G002How to UndTWI 2G003How to RecTWI 2G004How to RecTWI 2G005How to UseTWI 2G006How to UseTWI 2G007How to DeteTWI 2G008How to RecTWI 2G009How to RecTWI 2G010How to UseTWI 2G011How to UseTWI 2G012How to RepTWI 2G013How to AvoiTWI 2G014How to UseTWI 2G015How to UseTWI 2G016How to InstaTWI 2G017How to InstaTWI 2G018How to ApplTWI 2G019How to InstaTWI 2G019How to InstaTWI 2G019How to Insta	sure Voids an Ironman a Trolley ct and Avoid Cables ognise and Avoid Traction Return Bonds ify Types of Welds a Rail Saw a Rail Saw a Rail Drill acce a Pot d Detection Failure a Cross Level Transfer Gauge a Sighting Board II Emergency Bridging Pieces ognise a Potential Buckle Site II an Emergency Indicator y a Speed Restriction in an Emergency II and Remove a Temporary AWS Magnet	1 1 1 1 1 1 1 1 1 1 1 1 1 1	Mar 2005 Apr 2015 Apr 2015	A B A C
TWI 2G002How to UndTWI 2G003How to RecTWI 2G004How to MeaTWI 2G005How to UseTWI 2G006How to UseTWI 2G007How to DeteTWI 2G008How to DeteTWI 2G009How to RecTWI 2G010How to UseTWI 2G011How to UseTWI 2G012How to UseTWI 2G013How to RepTWI 2G014How to UseTWI 2G015How to InstaTWI 2G016How to InstaTWI 2G017How to InstaTWI 2G019How to InstaTWI 2G020How to InstaTWI 2G020How to Insta	sure Voids an Ironman a Trolley ct and Avoid Cables ognise and Avoid Traction Return Bonds ify Types of Welds a Rail Saw a Rail Saw a Rail Drill acce a Pot d Detection Failure a Cross Level Transfer Gauge a Sighting Board II Emergency Bridging Pieces ognise a Potential Buckle Site II an Emergency Indicator y a Speed Restriction in an Emergency II and Remove a Temporary AWS Magnet t Speed Restriction Boards	1 1 1 1 1 1 1 1 1 1 1 1 1 1	Mar 2005 Apr 2015 Nov 2013	A C C
TWI 2G002How to UndTWI 2G003How to RecTWI 2G004How to RecTWI 2G005How to UseTWI 2G006How to UseTWI 2G007How to DeteTWI 2G008How to DeteTWI 2G009How to RecTWI 2G010How to UseTWI 2G010How to UseTWI 2G011How to UseTWI 2G012How to RepTWI 2G013How to AvoiTWI 2G014How to UseTWI 2G015How to UseTWI 2G016How to InstaTWI 2G017How to InstaTWI 2G019How to InstaTWI 2G020How to InstaTWI 2G020How to IseTWI 2G022How to IseTWI 2G028How to Use	sure Voids an Ironman a Trolley ct and Avoid Cables ognise and Avoid Traction Return Bonds tify Types of Welds a Rail Saw a Rail Saw a Rail Drill acce a Pot d Detection Failure a Cross Level Transfer Gauge a Sighting Board II Emergency Bridging Pieces ognise a Potential Buckle Site II an Emergency Indicator y a Speed Restriction in an Emergency II and Remove a Temporary AWS Magnet t Speed Restriction Boards a Vibrating Plate Compactor	1 1 1 1 1 1 1 1 1 1 1 1 1 1	Mar 2005 Mar 2005 Apr 2015 Mar 2015 Nov 2013 Mar 2005	A B A C C A
TWI 2G002How to UndTWI 2G003How to RecTWI 2G004How to RecTWI 2G005How to UseTWI 2G006How to UseTWI 2G007How to DeteTWI 2G008How to RecTWI 2G009How to RecTWI 2G010How to UseTWI 2G011How to UseTWI 2G012How to UseTWI 2G013How to RepTWI 2G014How to AvoiTWI 2G015How to UseTWI 2G016How to IseTWI 2G017How to InstaTWI 2G018How to ApplTWI 2G020How to IseTWI 2G021How to SepTWI 2G023How to SepTWI 2G034How to IseTWI 2G035How to IseTWI 2G038How to SepTWI 2G029How to UseTWI 2G029How to Colo	sure Voids an Ironman a Trolley ct and Avoid Cables ognise and Avoid Traction Return Bonds ify Types of Welds a Rail Saw a Rail Saw a Rail Drill acce a Pot d Detection Failure a Cross Level Transfer Gauge a Sighting Board II Emergency Bridging Pieces ognise a Potential Buckle Site II an Emergency Indicator y a Speed Restriction in an Emergency II and Remove a Temporary AWS Magnet t Speed Restriction Boards	1 1 1 1 1 1 1 1 1 1 1 1 1 1	Mar 2005 Apr 2015 Nov 2013	A C C

NR/GN/TRK/7001	Title	Issue	Issue Date	Price
TWI 2G033	How to Install or Replace an end Post in Jointed Track	1	Mar 2005	A
TWI 2G035	How to Recognise Types of Insulated Joints	1	Mar 2005	A
TWI 2G036	How to Lift and Pack a Rail Joint	3 🗖	Sep 2014	С
TWI 2G037	How to Install Emergency Clamped Fishplates	1	Mar 2005	A
TWI 2G040	How to Repair Lipping at an IBJ	1	Mar 2005	A
TWI 2G041	How to Install a Temporary Joint	1	Mar 2005	A
TWI 2G042	How to Carry out Flame Cutting (Burning)	1	Mar 2005	A
TWI 2G043	How to Carry out Disc Cutting Rail	1	Mar 2005	A
TWI 2G044	How to Deal with a Defective Rail	2	May 2007	A
TWI 2G045	How to Recognise Rolling Contact Fatigue (RCF)	1	Mar 2005	A
TWI 2G046	How to Move Rail Manually	1	Mar 2005	A
TWI 2G047	How to Measure Rail Depth	1	Mar 2005	A
TWI 2G048	How to Recognise Rail Wear	1	Mar 2005	A
TWI 2G049	How to Carry out Rail End Preparation	1	Mar 2005	A
TWI 2G050	How to Measure and Define Rail Temperature	1	Mar 2005	A
TWI 2G052	How to Recognise Wheel Burns	1	Mar 2005	A
TWI 2G055	How to Recognise a Twist Rail	1	Mar 2005	A
TWI 2G056	How to Dig a Cutter Bar Trench	1	Mar 2005	A
TWI 2G057	How to Use Track Circuit Operating Clips	1	Mar 2005	A
TWI 2G061	How to Recognise Gauge Spread	1	Mar 2005	A
TWI 2G063	How to Install a Gauge Stop	1	Mar 2005	A
TWI 2G064	How to Regauge Plain Line	1	Mar 2005	В
TWI 2G065	How to Install and Maintain a Tie Bar	1	Mar 2005	A
TWI 2G066	How to Remove an AD or BJB Sleeper	1	Mar 2005	A
TWI 2G068	How to Secure Sleepers at the Lineside	1	Mar 2005	A
TWI 2G070	How to Determine and Carry out Torque Settings	1	Mar 2005	A
TWI 2G071	How to Maintain Buffer Stops	1	Mar 2005	A
TWI 2G072	How to Remove and Dispose of Scrap and Debris	1	Mar 2005	A
TWI 2G073	How to Inspect a Conductor Rail	1	Mar 2005	A
TWI 2G074	How to Maintain Slab Track	1	Mar 2005	A
TWI 2G075	How to Maintain a Sand Drag	1	Mar 2005	A
TWI 2G076	How to Manage Sidewear	1	Mar 2005	A
TWI 2G077	How to Lubricate a Continuous Check Rail	1	Mar 2005	A
TWI 2G078	How to Work with DC Electrification	1	Mar 2005	A
TWI 2G079	How to Work with AC Electrification	1	Mar 2005	A
TWI 2G082	How to Use Rail Skates	1	Mar 2005	A
TWI 2G084	How to Use Rail Scooters	1	Mar 2005	A
TWI 2G085 TWI 2G086	How to Record Track Defects and Other Problems Competency Requirements	1	Mar 2005 Mar 2005	A
TWI 2G088	How to Use a Dynamic Track Gauge	1	Mar 2005	A
TWI 2G092	Erection / Dismantling of Fusion Welding Tent	2	Dec 2006	A
TWI 2G094	Erection / Dismantling of Asion Welding Tent	2	Dec 2000	A
TWI 2G095	Erection / Dismantling of Welding Umbrella and Support	2	Dec 2000	A
TWI 2L001	How to Clean a Ballast Shoulder	1	Mar 2005	A
TWI 2L002	How to Maintain a Cess	1	Mar 2005	A
TWI 2L002	How to Install a Fence	2	Nov 2014	В
TWI 2L004	How to Maintain a Fence	2	Dec 2014	В
TWI 2L005	How to Carry out Weedkilling	1	Mar 2005	A
TWI 2L007	How to Maintain Signs	1	Mar 2005	A
TWI 2L008	How to Inspect Class III Boundary Measures	1	Mar 2017	С
TWI 2P002	How to Drill Other Than Normal Grade Rail	1	Mar 2005	A
TWI 2P003	How to Lubricate Fishplates	5 🗖	Oct 2015	с
TWI 2P004	How to Euclide I Islipiates	1	Mar 2005	A
TWI 2P004	How to Recognise Sleeper Types	1	Mar 2005	A
TWI 2P005	How to Recognise Sleeper Types How to Tighten Plain Line Rail Fastenings	1	Mar 2005	B
TWI 2P008	How to Identify Rail Section and Steel	1	Mar 2005	A
TWI 2P008	How to Recognise Rail Defects by Visual Inspection	1	Mar 2005	В
TWI 2P009	How to Maintain a Rail Flange Lubricator	1	Mar 2005	A
TWI 2P010	How to Move Rail	1	Mar 2005	A
TWI 2P010	How to Install Rail (in CWR)	1	Mar 2005	A
TWI 2P012	How to Inspect, Adjust and Maintain Adjustment Switches	3 🗖 🕻	Feb 2014	C
TWI 2P013	How to Understand Stressing	1	Mar 2005	B
TWI 2P014	How to Use Sidearms And Rollers	1	Mar 2005	A

NR/GN/TRK/7001	Title	Issue	Issue Date	Price
TWI 2P015	How to Carry out Stressing Plain Line	1	Mar 2005	A
TWI 2P016	How to Use a Rail Tensor	1	Mar 2005	А
TWI 2P017	How to Carry out Unclipping and Clipping up of Flat Bottom Rail	1	Mar 2005	A
TWI 2P018	How to Recognise Track Type	1	Mar 2005	А
TWI 2P020	How to Measure the Switch Toe Opening	1	Mar 2005	А
TWI 2P021	How to Recognise Longitudinal Timber Deterioration	1	Mar 2005	А
TWI 2P023	How to Recognise Seized Joints	1	Mar 2005	A
TWI 2P024	How to Repair Seized (Frozen) Joints	1	Mar 2005	А
TWI 2P025	How to Recognise Plain Line Joint Defects	1	Mar 2005	А
TWI 2P026	How to Carry out Joint Straightening	2 🗖	Jun 2017	В
TWI 2P027	How to Maintain Joints	1	Mar 2005	А
TWI 2P029	How to Change a Rail in Jointed Plain Line Track	1	Mar 2005	В
TWI 2P030	How to Carry out Resleepering	1	Mar 2005	А
TWI 2P031	How to Recognise Centre Bound Sleepers	1	Mar 2005	А
TWI 2P032	How to Recognise the Types of Concrete Sleeper	1	Mar 2005	А
TWI 2P033	How to Square Sleepers	1	Mar 2005	А
TWI 2P035	How to Maintain Steel Sleepered Track	1	Mar 2005	А
TWI 2P036	How to Change a Plain Wooden Sleeper by Hand	2 🗖	Mar 2012	С
TWI 2P037	How to Pull Through a Timber Sleeper	1	Mar 2005	А
TWI 2P038	How to Turn a Timber Sleeper	1	Mar 2005	A
TWI 2P040	How to Shim a Joint	2 🗖	Sep 2014	В
TWI 2P041	How to Adjust Sleeper Spacing	1	Mar 2005	A
TWI 2P042	How to Renew Adjustment Switch	1	Mar 2005	В
				В
TWI 2P043a	How to Change a Concrete Sleeper by Hand	2 💻 🕻	Mar 2012	
TWI 2P043b	How to Change a Concrete Sleeper Using an RRV	4 🗖	Apr 2015	В
TWI 2P044	How to Maintain Guard Rail	1	Mar 2005	A
TWI 2P046	How to Move Short Rail Lengths	1	Mar 2005	A
TWI 2P047	How to Recognise End Bound Sleepers	1	Mar 2005	A
TWI 2P048	How to Change a Plain Line Baseplate or Chair	3 🗖	Feb 2013	В
TWI 2S002	How to Recognise and Describe S&C Bearers	1	Mar 2005	A
TWI 2S003	How to Recognise Switch Types	1	Mar 2005	В
TWI 2S004	How to Lubricate Switches	1	Mar 2005	A
TWI 2S005	How to Change Blocks in S&C	1	Mar 2005	A
TWI 2S006	How to Tighten S&C Fastenings	1	Mar 2005	A
TWI 2S007	How to Recognise Strengthened S&C	1	Mar 2005	A
TWI 25008	How to Use De-Icer	1	Mar 2005	A
TWI 2S009	How to Replace Baseplates in S&C	1	Mar 2005	A
TWI 2S010	How to Replace Slide Baseplates or Chairs in S&C	1	Mar 2005	B
TWI 2S013	How to Change a Crossing Timber	1	Mar 2005	A
TWI 2S014	How to Pull through S&C Timbers	1	Mar 2005	A
TWI 2S015	How to Recognise Bolt Failure	1	Mar 2005	A
TWI 2S016	How to Replace a Single Stud Bolt	1	Mar 2005	A
TWI 2S018	How to Replace a Fishplated Common Crossing	1	Mar 2005	B
TWI 2S019	How to Maintain Built up Crossings	1	Mar 2005	A
TWI 2S021 TWI 2S026	How to Recognise Types of Crossing	1	Mar 2005 Mar 2005	A A
TWI 25026	How to Maintain Catchpoints and Spring Points How to Replace a Check Rail in S&C	1	Mar 2005 Mar 2005	A
TWI 25031	How to Change a Rail in CWR	1	Mar 2005	A
		-		
TWI 2S033	How to Carry out a Complete Treatment of Switches on Timber Bearers	4 🗖	Jun 2014	D
TWI 2S037	How to Maintain Dry Slide Inserts	1	Apr 2005	A
TWI 2S038	How to Install End Plates	1	Apr 2005	A
TWI 2S040	How to Maintain Hand Points	1	Mar 2005	A
TWI 2S044	How to Treat a Hogged Switch Rail	1	Mar 2005	A
TWI 2S048	How to Regauge a Turnout	1	Mar 2005	A
TWI 2S049	How to Assess Basic S&C Maintenance Needs	1	Mar 2005	A
TWI 28052	How to Secure Points out of Use – Selecting and Fitting the Correct Clip and Scotch	2	Aug 2014	B
TWI 2S055	How to Fit the Balfour Beatty Scotch Assembly to Secure Switches out of Use	-	Mar 2005	A
TWI 2S056	How to Maintain Switch Diamonds	1	Mar 2005	A
TWI 2S057 TWI 2S059	How to Replace a Switch Heater Pad or Cartridge	1	Mar 2005 Mar 2005	A A
TWI 25059	How to Inspect Switch Heaters How to Maintain a Swing Nose Crossing	1	Mar 2005 Mar 2005	A
TWI 23071 TWI 2S072	How to Maintain a Swing Nose Crossing How to Handle S&C	1	Mar 2005	A
		'	10101 2000	

Copyright Network Rail Network Rail Standards Provided by IHS Markit under license with Network Rail No reproduction or networking permitted without license from IHS

Page 203

NR/GN/TRK/7001	Title	Issue	Issue Date	Price
TWI 2S073	How to Maintain a Continuous Check Rail	1	Mar 2005	A
TWI 2S074	How to Replace an S&C Check Chair	1	Mar 2005	A
TWI 2S075	How to Install a Rail Seating Pad in S&C	1	Mar 2005	A
TWI 2S077	How to Recognise Baseplates and Chairs in S&C	1	Mar 2005	A
TWI 2S079	How to Provide Manual Assistance to S&C Tamping	1	Mar 2005	A
TWI 2S080	How to Stoneblow S&C Using Hand-Held Stoneblowers	1	Mar 2005	A
TWI 2S081	How to Change a Half Set of Switches on Timber Bearers	2 🗖	Feb 2013	С
TWI 2S082	How to Repair a Common Crossing Nose and Wingrail Using BV1000	1 💻	Aug 2013	в
TWI 2S083	How to Repair a Switch Blade Using BV1000	2 🗖	Sep 2014	в
TWI 2T001	How to Permanently Mark out a Curve for Tamping	1	Mar 2005	A
TWI 2T003	How to Link Site Conditions to Alignment	1	Mar 2005	A
TWI 2T007	How to Carry out Measured Shovel Packing (MSP)	5 🗖	Feb 2014	с
TWI 2T008	How to Prepare Track for Tamping	1	Mar 2005	A
TWI 2T009	How to Recognise Cyclic Top	1	Mar 2005	A
TWI 2T010	How to Carry out Kango Packing	2 🗖 (Mar 2012	В
TWI 2T010a	How to Carry out Orbital Tamper Packing	1 🗖	Jun 2013	В
TWI 2T012	How to Carry out Lift and Pack Plain Line	1 🗖	Dec 2011	В
TWI 2T013	How to Lift and Pack Plain Line	1	Mar 2005	A
TWI 2T014	How to Lift and Pack S&C	1	Mar 2005	A
TWI 2T018	How to Prepare Track for Stoneblowing	1	Mar 2005	A
TWI 2T019	How to Lower Track Under Traffic	1	Mar 2005	A
TWI 2T020	How to Look After Track After Lifting and Packing or Tamping	1	Mar 2005	A
TWI 2T023	How to Repair Misalignments by Hand	1	Mar 2005	A
TWI 2T024	How to Measure and Define Twist	1	Mar 2005	A
TWI 2T025	How to Carry out Hand-Held Stoneblowing on Plain Line	2	Jan 2016	A
TWI 2T026	How to Repair a Level 2 Exceedence	1	Mar 2005	A
TWI 3B002	How to Decide on Ballast Depth	1	Mar 2005	A
TWI 3B003	How to Understand Blanket Design	1	Mar 2005	A
TWI 3B004	How to Plan Ballast Regulation	1	Mar 2005	A
TWI 3B006	How to Manage Multiple Wet Bed Formation	1	Mar 2005	A
TWI 3B007	How to Carry out a Maintenance Ballast Drop	1	Mar 2005	A
TWI 3B008	How to Order Ballast	1	Mar 2005	A
TWI 3B009	How to Assess the Suitability of Stone	1	Mar 2005	A
TWI 3B010	How to Assess the Condition of Ballast	1	Mar 2005	A
TWI 3B011	How to Carry out Machine Reballasting	1	Mar 2005	A
TWI 3B013	How to Manage Subsidence	1	Mar 2005	В
TWI 3B014	How to Prepare Track for the Ballast Regulator	1	Mar 2005	A
TWI 3B015	How to Glue Ballast	1	Mar 2005	A
TWI 3B016	How to Regulate Ballast by Machine	1	Mar 2005	A
TWI 3B017	How to Assess the Quantity of Ballast Required for Maintenance	1	Mar 2005	A
TWI 3B018	How (& when) to Use Geotextiles	1	Mar 2005	A
TWI 3B019	How to Maintain a Syphon	1	Mar 2005	A
TWI 3B020	How to Clear a Culvert	1	Mar 2005	A
TWI 3B021	How to Manage Sub-Standard Ballast Depths	1	Mar 2005	A
TWI 3B022	How to Carry out Mechanical Ballast Cleaning	1	Mar 2005	A
TWI 3C003	How to Specify and Order Baseplates	1	Mar 2005	A
TWI 3C008	How to Order Pandrol Clips	1	Mar 2005	A
TWI 3C011	How to Specify the Correct Type of Insulator	1	Mar 2005	A
TWI 3C015	How to Manage Rail Creep	1	Mar 2005	A
TWI 3C025	How to Assess the Condition of Timber Sleepers and Bearers	1	Mar 2005	A
TWI 3C026	How to Manage Dynamic Gauge Spread in Sleepered Track	1	Mar 2005	A
TWI 3C029	How to Decide Whether To Use Serviceable Material	1	Mar 2005	A
TWI 3C031	How to Assess and Manage the Life of Concrete Sleepers	1	Mar 2005	A
TWI 3C032	How to Specify the Correct Type of Sleeper	1	Mar 2005	A
TWI 3C034	How to Manage Concrete Sleepered Track	1	Mar 2005	A
TWI 3C035	How to Repair a Concrete Sleeper or Slab Fastening	1	Mar 2005	A
TWI 3C038	How to Order Large Track Components	1	Mar 2005	A
TWI 3G002	How to Decide on an Appropriate "Condition of Track" Speed Restriction	1	Mar 2005	A
TWI 3G003	How Line Speeds Are Determined	1	Mar 2005	A
TWI 3G006	How to Manage Permanent Increases in Line Speed	1	Mar 2005	A

NR/GN/TRK/7001	Title	Issue	Issue Date	Price
TWI 3G008	How to Manage a Change in Traffic	1	Mar 2005	A
TWI 3G010	How to Decide on Whether to Use Steel Sleepers	1	Mar 2005	A
TWI 3G012	How to Install Cross-Track Ducts	1	Mar 2005	A
TWI 3G013	How to Manage Track with 3rd Rail Electrification	1	Mar 2005	A
TWI 3G014	How to Manage Track under OLE	1	Mar 2005	A
TWI 3G015	How to Order Fastenings	1	Mar 2005	A
TWI 3G016	How to Manage BR1 Track	1	Mar 2005	A
TWI 3G017	How to Order and Plan a Materials Train	1	Mar 2005	A
TWI 3G018	How to Maintain a Foot Crossing	2	Sep 2005	A
TWI 3G019	How to Maintain Track Through Level Crossings	1	Mar 2005	A
TWI 3G020	How to Manage Sidings and Depots	1	Mar 2005	A
TWI 3G023	How to Manage Cold Weather	1	Mar 2005	A
TWI 3G024	How to Manage Exceptionally Low Temperatures	1	Mar 2005	A
TWI 3G025	How to Manage Exceptionally Hot Weather	1	Mar 2005	A
TWI 3G026	How to Manage Hot Weather	1	Mar 2005	A
TWI 3G027	How to Manage Snow	1	Mar 2005	A
TWI 3G028	How to Manage Hot Weather Patrolling	1	Mar 2005	A
TWI 3G030	How to Manage a Reported Buckle	1	Mar 2005	A
TWI 3G031	How to Prevent Track Buckles	1	Mar 2005	A
TWI 3G032	How to Repair a Buckle	1	Mar 2005	A
TWI 3G033	How to Manage Alignment Faults	1	Mar 2005	A
TWI 3G034	How to Manage a Minor Derailment	1	Mar 2005	A
TWI 3G038	How to Manage a Blockade	1	Mar 2005	A
TWI 3G040	How to Plan a Blockade of the Line	1	Mar 2005	A
TWI 3G044	How to Manage a Watchman	1	Mar 2005	A
TWI 3G045	How to Manage a Bad Ride Report	1	Mar 2005	A
TWI 3G046	How to Manage Cab Riding	1	Mar 2005	A
TWI 3G047	How to Inspect a Closed Railway Prior to Re-opening to Traffic	1	Mar 2005	A
TWI 3G048	How to Inspect a Culvert	1	Mar 2005	A
TWI 3G053	How to Manage Track Geometry	1	Mar 2005	A
TWI 3G055	How to Carry out Reprofiling of the Railhead	1	Mar 2005	A
TWI 3G059	How to Assess the Number of Wagons Needed to Contain Spent Ballast	1	Mar 2005	A
TWI 3G060	How to Relay by Hand	1	Mar 2005	A
TWI 3G063	How to Relay Between Platforms	1	Mar 2005	A
TWI 3G065	How to Design Temporary Track Alignment	1	Mar 2005	A
TWI 3G066	How to Install a Built up S&C Layout	1	Mar 2005	A
TWI 3G070	How to Plan and Carry out Propelling	1	Mar 2005	A
TWI 3G073	How to Decide on Whether to Use a Wide Gap Weld	1	Mar 2005	A
TWI 3G077	How to Maintain Non-Ballasted Track	1	Mar 2005	A
TWI 3G079	How to Manage Maintenance on a Single Line	1	Mar 2005	A
TWI 3G082	How to Manage Rapid Response	1	Mar 2005	A
TWI 3G083	How to Decide on Whether to use a Watchman	1	Mar 2005	A
TWI 3G084	How to Plan the Use of Road/Rail Machinery	1	Mar 2005	A
TWI 3G086	How to Carry out Loose Sleeper Relaying	1	Mar 2005	A
TWI 3G089	How to Relay on a Single Line	1	Mar 2005	A
TWI 3G090	How to Use PUMs, PLUMS, PEMs and LEMs	1	Mar 2005	A
TWI 3G091	How to Use Sandite	1	Mar 2005	A
TWI 3G093	How to Remove an Emergency TSR	1	Mar 2005	A
TWI 3G094	How to Recognise a Bank Fire	1	Mar 2005	A
TWI 3G097	How to Manage the Operation of Manually Powered Points	1	Mar 2005	A
TWI 3G099	How to Understand Rail Welding Techniques	1	Mar 2005	A
TWI 3G101	How to Carry out a Cat Scan of a Site	1	Mar 2005	A
TWI 3G109	How to Plan Mobile Flash Butt Welding	1	Mar 2005	A
TWI 3G114	How to Determine the Minimum Permissible Rail Depth	1	Mar 2005	A
TWI 3G115	How to Plan a Trackside Access	1	Mar 2005	A
TWI 3G116	How to Use Powered Trolleys	1	Mar 2005	A
TWI 3G120	How to Maintain Gauge	1	Mar 2005	A
TWI 3G122	How to Plan a Road Closure	1	Mar 2005	A
TWI 3G123	How to Use and Maintain Small Plant	1	Mar 2005	A
TWI 3G125	How to Assess Track Condition	1	Mar 2005	A
TWI 3G127	How to Manage the Use of Detonators	1	Mar 2005	A

NR/GN/TRK/7001	Title	Issue	Issue Date	Price
TWI 3G128	How to Produce a Local Maintenance Plan	1	Mar 2005	В
TWI 3G129	How to Scope and Install a Head Repair Weld (HRW)	1 🗖	Aug 2013	С
TWI 3G130	How to Determine Higher or Unusual Risk of Derailment in Track Assets	1	Apr 2016	A
TWI 3G131	How to Manage Residual Risk when Specifying Work to the Asset	1	Dec 2016	В
TWI 3L002	How to Manage Developing Cutting Failure	1	Mar 2005	A
TWI 3L003	How to Manage a Developing Embankment Slip	1	Mar 2005	A
TWI 3L005	How to Manage Fencing in a Rural Environment	1	Mar 2005	A
TWI 3L006	How to Manage Fencing in an Urban Environment	1	Mar 2005	A
TWI 3L007	How to Manage Risks Associated with Lineside Developments	1	Mar 2005	A
TWI 3L008	How to Manage Leaf-Fall	1	Mar 2005	A
TWI 3L009	How to Manage Vegetation	1	Mar 2005	A
TWI 3L012	How to Maintain a Safe Walking Route	1	Mar 2005	A
TWI 3L013	How to Clear Fly Tipping	1	Mar 2005	A
TWI 3L016	How to Carry out Clearance of Burrowing Animals and Pests	1	Mar 2005	A
TWI 3L017	How to Use LiDAR Risk Models	1	Mar 2017	В
TWI 3P006	How to Decide on an Appropriate Rail Steel	1	Mar 2005	A
TWI 3P010	How to Handle Long Lengths of Rail	1	Mar 2005	A
TWI 3P011	How to Lay out Long Lengths of Welded Rail Before Installation	1	Mar 2005	A
TWI 3P012	How to Install Long Welded Rails	1	Mar 2005	A
TWI 3P013	How to Calculate Critical Rail Temperature	1	Mar 2005	A
TWI 3P014	How to Manage CWR Track	1	Mar 2005	A
TWI 3P015	How to Order Sidearms and Rollers	1	Mar 2005	A
TWI 3P017	How to Manage Stress Records	2	Dec 2016	A
TWI 3P018	How to Manage Bullhead Track	1	Mar 2005	A
TWI 3P020	How to Manage Corrugations	1	Mar 2005	A
TWI 3P024	How to Order Fishplates and Fishbolts	1	Mar 2005	A
TWI 3P026	How to Order a Factory Made Insulated Joint	1	Mar 2005	A
TWI 3P028	How to Order Shims	1	Mar 2005	A
TWI 3P029	How to Avoid a Crippled Rail	1	Mar 2005	A
TWI 3P030	How to Manage Gall	1	Mar 2005	A
TWI 3P032	How to Monitor Rolling Contact Fatigue (RCF)	1	Mar 2005	A
TWI 3P033	How to Manage Sidewear	1	Mar 2005	A
TWI 3P034	How to Plan and Carry out Transposing	1	Mar 2005	A
TWI 3P036	How to Plan the Rerailing of Jointed Track	1	Mar 2005	A
TWI 3P038	How to Manage Rail Weight	1	Mar 2005	A
TWI 3P039	How to Manage Rails in Tunnels	1	Mar 2005	A
TWI 3P040	How to Decide on Rerailing	1	Mar 2005	A
TWI 3P044	How to Order Rail	1	Mar 2005	A
TWI 3P047	How to Order a Twist Rail	1	Mar 2005	A
TWI 3P048	How to Plan the Removal of Longitudinal Timbers	1	Mar 2005	A
TWI 3P049	How to Specify a Rail Flange Lubricator	1	Mar 2005	A :
TWI 3P050	How to Decide on Whether to Use Strengthened Fishplates on Bullhead Track	1	Mar 2005	A
TWI 3P051	How to Refit a Continuous Check Rail	1	Mar 2005	A
TWI 3P052	How to Manage Intermittent Sidewear	1	Mar 2005	A
TWI 3P061	How to Measure and Define Lead and Lags	1	Mar 2005	A
TWI 3P066	How to Plan Rail Unclipping	1	Mar 2005	Α
TWI 3P067	How to Plan and Organise Rail Adjusting	1	Mar 2005	A
TWI 3P071	How to Change a Defective Rail on a Heavily Sideworn Curve	1	Mar 2005	A
TWI 3P073	How to Maintain Jointed Track	1	Mar 2005	A
TWI 3P074	How to Maintain Longitudinal Timbers	1	Mar 2005	A
TWI 3S011	How to Measure and Record the Critical Details of S&C for Replacement	1	Mar 2005	В
TWI 3S038	How to Define and Measure the knuckle stagger	1	Mar 2005	A
TWI 3S050	How to Prepare an Order for a Crossing Timber	1	Mar 2005	A
TWI 3S060	How to Measure and Define a Check Rail Gap	1	Mar 2005	A
TWI 3S062	How to Manage a Defective Switch / Stock Rail	1	Mar 2005	A
TWI 3S073	How to Decide on Strategic Spares	1	Mar 2005	А
TWI 3S079	How to Manage Switch Wear	1	Mar 2005	A
TWI 3S082	How to Replace a Soleplate	1	Mar 2005	A
TWI 3S084	How to Recognise Whether a Crossing Can Be Weld Repaired	1	Mar 2005	A
TWI 3S087	How to Repair a Run-Through	1	Mar 2005	A

NR/GN/TRK/7001	Title	Issue	Issue Date	Price
TWI 3S088	How to Recognise the Hand of a Crossing	1	Mar 2005	A
TWI 3S093	How to Tamp Switches and Crossings	1	Mar 2005	A
TWI 3S097	How to Re-Align S&C	1	Mar 2005	A
TWI 3S098	How to Change a Concrete S&C Bearer	1	Mar 2005	A
TWI 3S104	How to Unload Ballast through S & C	1	Mar 2005	A
TWI 3S105	How to Plain-Line S&C in an Emergency	1	Mar 2005	A
TWI 3S106	How To Install Gauge Management Shims for BPV Baseplates in S&C	1	Mar 2012	A
TWI 3S107	How to Install a Roller Baseplate	1	Jun 2014	С
TWI 3S108	Use of HP Rail within S&C	1	Oct 2015	В
TWI 3S109	Use of TGP8 and Protractor Gauges	1	Oct 2015	В
TWI 3T005	How to Define Alignment Schemes	1	Mar 2005	A
TWI 3T006	How to Use Cant and Cross Level Information	1	Mar 2005	A
TWI 3T007	How to Survey a Curve	1	Mar 2005	A
TWI 3T010	How to Set out a Curve	1	Mar 2005	A
TWI 3T011	How to Plan and Carry out Track Surveying	1	Mar 2005	A
TWI 3T012	How to Maintain Gauge	1	Mar 2005	A
TWI 3T019	How to Use a Continuous Action Tamper	1	Mar 2005	A
TWI 3T020	How to Plan a Dynamic Track Stabiliser (DTS)	1	Mar 2005	A
TWI 3T021	How to Recant Plain Line	1	Mar 2005	A
TWI 3T023	How to Maintain a Transition Curve	1	Mar 2005	A
TWI 3T028	How to Manage Cyclic Top	2 🗖	Dec 2015	в
TWI 3T030	How to Maintain a High Speed Curve	1	Mar 2005	A
TWI 3T031	How to Maintain Lateral Resistance	1	Mar 2005	A
TWI 3T033	How to Formulate a Strategy for Stone Blowing	1	Mar 2005	A
TWI 3T034	How to Formulate a Strategy to Stabilise and Improve Track Condition	1	Mar 2005	A
TWI 3T040	How to Set out Track	1	Mar 2005	A
TWI 3T041	How to Manage Plain Line Tamping	1	Mar 2005	A
TWI 3T043	How to Slue Track by Machine	1	Mar 2005	A
TWI 3T045	How to Recognise and Manage Ballast Memory	1	Mar 2005	A
TWI 3T046	How to Understand Track Geometry Reports	1 🗖	Dec 2013	D

* Withdrawn on the publication of NR/L2/CIV/005 iss 1

NR/GN/TRK/8001 Index of Track Bowties Issue 1; Jun 18

Compliance N/A **Replaces** New at Issue 108

This document provides the index and version control to the Track Bowties, diagrams that are used to visualise how risks are managed.

Price: C Standard only; Complete phone

‡ Owing to their size, these modules are available as digital downloads only. See below for details of modules

NR/GN/TRK/8001/	Title	Issue	Issue Date	Price
0101	Track Bowtie – Broken Rail – Level 1	1	Jun 2018	‡
0102	Track Bowtie – Broken Rail – Level 2		Jun 2018	‡
0103	Track Bowtie – Broken Rail – Level 3	1	Jun 2018	‡
0201	Track Bowtie – Loss of Geometry (Twist and Cyclic top) Beyond Safety Limits – Level 1	1	Jun 2018	‡
0202	Track Bowtie – Loss of Geometry (Twist and Cyclic top) Beyond Safety Limits – Level 2	1	Jun 2018	‡
0203	Track Bowtie – Loss of Geometry (Twist and Cyclic top) Beyond Safety Limits – Level 3	1	Jun 2018	‡
0301	Track Bowtie – Loss of Geometry (Track Gauge) Beyond Safety Limits – Level 1	1	Jun 2018	‡
0302	Track Bowtie – Loss of Geometry (Track Gauge) Beyond Safety Limits – Level 2	1	Jun 2018	‡
0303	Track Bowtie – Loss of Geometry (Track Gauge) Beyond Safety Limits – Level 3	1	Jun 2018	‡
0401	Track Bowtie – Buckle Leading to Loss of Geometry (Horizontal Alignment) Beyond Safety Limits– Level 1	1	Jun 2018	‡
0402	Track Bowtie – Buckle Leading to Loss of Geometry (Horizontal Alignment) Beyond Safety Limits– Level 2	1	Jun 2018	‡
0403	3 Track Bowtie – Buckle Leading to Loss of Geometry (Horizontal Alignment) Beyond Safety Limits– Level 3		Jun 2018	‡
0501	01 Track Bowtie – Loss of Rail Profile Beyond Safe Operating Limits – Level 1		Jun 2018	‡
502 Track Bowtie – Loss of Rail Profile Beyond Safe Operating Limits – Level 2		1	Jun 2018	‡
0503	Track Bowtie – Loss of Rail Profile Beyond Safe Operating Limits – Level 3	1	Jun 2018	‡
0601	Track Bowtie – Switches and Crossings: Failure to Provide Correct Guidance of Train Wheels – Level 1	1	Jun 2018	‡
0602	Track Bowtie – Switches and Crossings: Failure to Provide Correct Guidance of Train Wheels – Level 2	1	Jun 2018	‡
0603	Track Bowtie – Switches and Crossings: Failure to Provide Correct Guidance of Train Wheels – Level 3	1	Jun 2018	‡
Track Bowtie - Loss of Structure Gauge Clearance and/or Passing Gauge Clearance Beyond Safety Limits – Level 1		1	Jun 2018	‡
0702	Track Bowtie - Loss of Structure Gauge Clearance and/or Passing Gauge Clearance Beyond Safety Limits – Level 2	1	Jun 2018	‡
0703	Track Bowtie - Loss of Structure Gauge Clearance and/or Passing Gauge Clearance Beyond Safety Limits – Level 3	1	Jun 2018	‡

The purpose of this document is to give an overview of the NR56V Standardised S&C System. The document covers the differences between NR56V and the previous designs, and also details the main components used in NR56V.

Guidance is also included on recommended tooling for installation and maintenance. This will improve confidence in the system, and lead to increased reliability and productivity.

Price: D

Special Inspection Notices					
NR/SIN/150	Inspection of Concrete Bearers in Balfour Beatty RT60 S&C	Compliance	Replaces		
	Units Issue 1; Sep 16	23/03/17	New at Issue 102		

The purpose of this SIN is to identify the number of cracked concrete bearers in Balfour Beatty design RT60 S&C layouts.

Price: C Additional Excel Content Available: Phone

NR/SIN/157	Inspection of Tubular Stretcher Bars on Shallow Depth	Compliance	Replaces
	Switches Fitted with an Adaptor Block Issue 1; Feb 17	04/08/17	New at Issue 103

The purpose of this SIN is to check for loose rail fastenings that may have occurred due to settlement on web mounted tubular stretcher bars on shallow depth switches fitted with an adaptor block.

Price: C Additional Excel Content Available: Phone

	NR/SIN/163	Identification and Inspection of Two-Levelled S&C Issue 1; Jun 17	Compliance 23/02/18	Replaces New at Issue 104
--	------------	--	------------------------	------------------------------

The purpose of this SIN is to identify all two levelled S&C layouts within the network and to check that all baseplates are installed in the correct locations throughout each layout. The SIN will also enhance the quality of data held on two levelled layouts in Ellipse, identify the limits of two levelling with bearer mounted labels and increase the awareness of two levelled layouts at a local level.

Price: D Additional Excel Content Available: Phone

NR/SIN/167	Track Geometry and Rail Ultrasonic Testing Inspection Plans	Compliance	Replaces
	- Compliance Check Issue 1; Jul 17	31/03/18	New at Issue 104

The purpose of this Special Inspection Notice (SIN) is to identify any areas of track that do not have compliant inspection plans for the following types of inspection:

track geometry inspection

rail ultrasonic testing

and to require updates to track inspection plans to bring about compliance.

Price: C Additional Excel Content Available: Phone

NR/SIN/183	Cast Crossing Inspection and Replacement - NR56 JEZ 1:13	Compliance	Replaces
	Design Issue 1; Jul 18	26/07/19	New at Issue 109

The purpose of this Special Inspection Notice is to:

• Validate the list of assets within Appendix D.

Undertake detailed crossing inspection at sites listed in Appendix D.

Conduct a risk based review and asset replacement programme.

Price: C

	Historic 09/17	
References	Title	Replaced by/Status
NR/L1/1NI/CP0095 Issue 1	Network Rail Requirements Policy	NR/L2/INI/P3M/104 Issue 2
NR/L1/INI/PM/GRIP/100 Issue 4	Governance of Railway Investment Projects (GRIP) - Policy	NR/L2/INI/P3M/101 Issue 5
NR/L1/INI/PM/GRIP/102 Issue 1	GRIP for Programmes	NR/L2/INI/P3M/102 Issue 2
NR/L1/RMVP/0001 Issue 3	Network Rail's Plant and Traction and Rolling Stock (T&RS) Policy	NR/L1/RMVP/0001 Issue 4
NR/L2/CIV/086 Issue 5	Management of Earthworks	NR/L2/CIV/086 Issue 6
NR/L2/ELP/21015 Issue 3	Maintenance of Negative Traction Cables and Bonding for DC Conductor Rail Systems	NR/L2/ELP/21015 Issue 4
NR/L2/ELP/21048 Issue 1	Maintenance of Positive Conductor Rail and Traction Cables for DC Conductor Rail Systems	NR/L2/ELP/21048 Issue 2
NR/L2/ELP/27307 Issue 2	Management of Reports for Safety Related Events Applicable to Electrification and Plant	NR/L2/ELP/27307 Issue 3
NR/L2/OCS/041 Issue 6	The Operations Manual	NR/L3/OPS/045 Issue 1
NR/L2/OHS/00110 Issue 5	First Aid at Work	NR/L2/OHS/00110 Issue 6
NR/L2/OPS/021 Issue 6	Weather - Managing the Operational Risks (formerly NR/L2/OCS/021)	NR/L2/OPS/021 Issue 7
NR/L2/OPS/085 Issue 5	Permissive Platform Working	NR/L3/OPS/045 Issue 1
NR/L2/TRK/3100 Issue 2	Topographic, Engineering, Land and Measured Building Surveying - Strategy and General	NR/L2/TRK/3100 Issue 3
NR/L3/CIV/065 Issue 5	Examination of Earthworks	NR/L3/CIV/065 Issue 6
NR/L3/CIV/F010 Issue 9	Index of Standard Designs and Details for Building and Civil Engineering Works	NR/L3/CIV/F010 Issue 10
NR/L3/INI/PG115/PS/001 Issue 3	Management Level of Control Capital Projects	NR/L2/INI/P3M/101 Issue 5
NR/L3/MTC/RCS0216 Issue 9	Risk Control Manual	NR/L3/MTC/RCS0216 Issue 10
NR/L3/OPS/041 Issue 39	Operations Manual - Contents and Responsibilities Matrix	NR/L3/OPS/045 Issue 1
NR/L3/OPS/043 Issue 20	National Contreol Instructions (formerly NR/L3/OCS/043)	NR/L3/OPS/045 Issue 1
NR/L3/OPS/044 Issue 13	Managed Stations Manual - Content & Responsibilities Matrix (formerly NR/L3/OCS/044)	NR/L3/OPS/045 Issue 1
NR/SIN/100 Issue 2	Type M & AEI-GS Type Z Relays	Withdrawn
NR/SIN/111 Issue 1	Lever Modification Upgrade to Arthur Flury Single Rod Neutral Sections	Withdrawn
NR/SIN/126 Issue 3	Risk Based Campaign for the Installation of Tubular Stretcher Bars	NR/SIN/126 Issue 4
NR/SIN/132 Issue 1	36W Level Crossing Wig-Wag Units - Conversion to LED	Withdrawn
NR/SIN/136 Issue 1	Special Inspection of Architectural Features Attached to Station Train Shed Roofs	Withdrawn
NR/SIN/139 Issue 1	Assessment and Control of Flange Climb Risks on Sub-250 Metre Radius Plain Line Curves	Withdrawn
NR/SP/ELP/27048 Issue 2	Maintenance of Positive Conductor	NR/L2/ELP/21048 Issue 2
NR/SP/OCS/043 Issue 1	National Control Instructions	NR/L3/OPS/045 Issue 1

	Historic 12/17	
References	Title	Replaced by/Status
NR/GN/TRK/7001 Issue 13	Index of Track Work Information Sheets (TWI)	NR/GN/TRK/7001 Issue 14
NR/L2/ELP/27307 Issue 3	Management of M&EE Safety Related Event Reports	NR/L2/ELP/27307 Issue 4
NR/L2/ELP/27500 Issue 1	Production of Isolation Diagrams, Isolation Instructions, Comprehensive Track Diagrams and Operations Diagrams	NR/L2/ELP/27500 Issue 2
NR/L2/INI/EDT/CP0091 Issue 2	Specification for Computer Aided Design	NR/L2/INI/EDT/CP0091 Issue 3
NR/L2/RSE/0005 Issue 1	Product Design for Reliability	NR/L2/RSE/0005 Issue 2
NR/L2/RSE/100 Issue 3	Network Rail Assurance Panel Processes	NR/L2/RSE/100 Issue 4
NR/L2/SIG/10662 Issue 9	Process for the Implementation of new or Revised Maintenance Regimes using Reliability Centred Maintenance	NR/L2/MTC/10662 Issue 10
NR/L2/TEL/30025 Issue 4	Standby Power Supply Requirements for Telecommunications Equipment	NR/L2/TEL/30025 Issue 5
NR/L2/TEL/30081 Issue 3	Specification for the Maintenance of Telecommunication Power Plant, Batteries, Inverters and Uninterruptible Power Supplies	NR/L3/TEL/30081 Issue 4
NR/L2/TEL/30089 Issue 2	Specification for the Maintenance of the Plessey (Hixon) AHB Telephone System	Withdrawn
NR/L2/TEL/30150 Issue 1	Telecom Infrastructure Decision Support Tool Handbook	Withdrawn
NR/L2/TRK/3100 Issue 3	Topographic, Engineering, Land and Measured Building Surveying - Strategy and General	NR/L2/TRK/3100 Issue 4
NR/L3/CIV/142 Issue 2	The Management of the Movement of Abnormal Road Loads	NR/L3/CIV/142 Issue 3
NR/L3/ELP/27237 Issue 13	Overhead Line Working Instructions	NR/L3/ELP/27237 Issue 14
NR/L3/INF/02226 Issue 2	Corporate Records Retention Schedule	NR/L3/INF/02226 Issue 3
NR/L3/INF/02226/Schedules Issue 3	Corporate Records Retention Schedule	NR/L3/INF/02226 Issue 3
NR/L3/INI/CP0068 Issue 2	Investment Projects Forms Index	Withdrawn
NR/L3/MTC/EP0203 Issue 2	Control and Amendment of Electrification Isolation Documentation	NR/L2/ELP/27550 Issue 1
NR/L3/NDS/308 Issue 1	The Loading Manual for Infrastructure Traffic	NR/L3/SCO/308 Issue 2
NR/L3/OPS/045 Issue 1	National Operating Procedures (NOPs) Index	NR/L3/OPS/045 Issue 2
NR/L3/SIG/11761 Issue 4	Handbook for EBI Track 200 Audio Frequency Track Circuit	NR/L3/SIG/11761 Issue 5
NR/L3/SIGELP/50001 Issue 3	Signalling Power Distribution Equipment above 175 Volts (Work Instructions)	NR/L3/SIGELP/50001 Issue 4
NR/L3/TRK/003 Issue 24	Index of Track Engineering Forms	NR/L3/TRK/003 Issue 25
NR/L3/TRK/3104 Issue 2	Asset Data Extraction and Topographic Surveying - Signalling	NR/L2/TRK/3100 Issue 4

References	Title	Replaced by/Status
NR/SP/ASR/036 Issue 4	Network Rail Assurance Framework	NR/L2/ASR/036 Issue 5
NR/WI/ELP/27051 Issue 4	Working Instructions for d.c. Electrified Lines in the Liverpool Area	NR/L3/ELP/27051 Issue 5
RT/CE/S/035 Issue 2 (NR/SP/CIV/035)	Assessment of Structures	NR/L2/CIV/035 Issue 1
RT/CE/S/036 Issue E1	Management of Gauging and Clearances	NR/L2/TRK/036 Issue 2

NRLCS/TRK05200 issue 1 Vegetation NRL2/EDTK/5201 issue 1 NRCGMEL/P27716 issue 1 Layout of Overhead Line Equipment NRL0/EL/P27716 issue 1 NRCGMEM/P27702 issue 1 Pent Poduct Acceptance Process NRL0/RMM/P27702 issue 2 NRL1/RSK001 issue 4 Network Rall Risk Policy NRL1/RSK007 issue 7 NRL2/CV/088 issue 6 Management of Earthworks Manual NRL2/CV/088 issue 7 NRL2/CV/088 issue 6 Standards and Controls Management Manual NRL2/CV/088 issue 7 NRL2/EL/P2771 issue 1 Overhead Controls Management Manual NRL2/EL/P27716 issue 2 NRL2/EL/P2773 issue 1 Specification fr7 VD OC Switchpaar NRL2/EL/P2773 issue 2 NRL2/EL/P2773 issue 1 Specification fr7 VD OC Switchpaar NRL2/EL/P2773 issue 1 NRL2/EL/P2773 issue 2 Specification fr7 VD OC Switchpaar NRL2/EL/P2773 issue 1 NRL2/EL/P2773 issue 3 Operational Telecommunications - Telecom Maintenance Testing & Failure Investigation NRL2/EL/P2773 issue 1 NRL2/EL/P2773 issue 4 Joining of Raits by Aluminothermic Weiding NRL2/EL/P2773 issue 1 NRL2/EL/P2773 issue 4 Management of Lineside Vegetation NRL2/EL/P2773 issue 1 NRL2/EL/P27273 issue 4 Management of Lineside Veget		Historic 03/18	
NRGNELP27088 Issue 2 Layout of Overhead Line Equipment NRA2ELP27716 Issue 2 NRGNRMVP127702 Issue 1 Plant Product Acceptance Process NRA1/RSK0001 Issue 2 NRA2/RSK0010 Issue 1 NRA2/RSK0010 Issue 2 NRA1/RSK0001 Issue 2 NRA2/RSK07000 Issue 6 Management of Earthworks Mail Rak Policy NRA1/RSK0001 Issue 7 NRA2/RSK070000 Issue 1 SpaceIncetorios Management Menual NRA2/RSK0570001 Issue 2 NRA2/RSK07000 Issue 1 SpaceIncetorios Management Menual NRA2/RSK0570001 Issue 2 NRA2/RSK07000 Issue 1 Signalling Principles Handbook NRA2/RSK070000 Issue 3 NRA2/RSK070001 Issue 3 SpaceIncetorios for Management of Endocessor Controlled Concentrators NRA2/RSK070000 Issue 3 NRA2/RSK070001 Issue 4 Johning of Ralis by Aluminothermic Walding NRA2/REL03007 Issue 3 NRA2/RSK070001 Issue 4 Management of Lineside Vogelation NRA2/RKK0021 Issue 4 NRA2/RKK0021 Issue 4 Management of Lineside Vogelation NRA2/RKK0021 Issue 1 NRA2/RKK0021 Issue 4 Management of Lineside Vogelation NRA2/RKK0021 Issue 1 NRA2/RKK0021 Issue 4 Management of Lineside Vogelation NRA2/RKK0021 Issue 1 NRA2/RKK02021 Issue 4 Management of Lineside Voge	References	Title	Replaced by/Status
NRGNPEMP/P27702 Issue 1 Plant Product Acceptance Process NVGNPEMP/P27702 Issue 2 NRL1/RSK0001 Issue 6 Network Rail Risk Policy NRL1/RSK0001 Issue 7 NRL2/CSK085 Standards and Controls Management Manual NRL2/CSK075 NRL2/EC/2016 Issue 6 Standards and Controls Management Manual NRL2/ELP27715 NRL2/ELP27730 Issue 1 Specification for 750 V DC Switchgear NRL2/ELP27715 NRL2/SIG/30001 Issue 12 Signalling Principtes Handbook NRL2/SIG/30001 Issue 3 NRL2/SIG/30001 Issue 3 Specification for the Maintenance of Process Controlled Concentrators NRL2/SIG/30001 Issue 4 NRL2/SIG/30001 Issue 3 Specification for the Maintenance of Process Controlled Concentrators NRL2/SIG/30001 Issue 4 NRL2/SIG/30001 Issue 4 Process (IMT&FIP) NRL2/SIG/30001 Issue 4 NRL2/SIG/30001 Issue 4 NRL2/SIG/SIG/SIS Management of Fencing and Other Boundary Measures NRL2/SIG/SIG/SIS NRL2/SIG/SIG/SIS NRL2/SIG/SIG/SIS Management of Lineside Vegetation NRL2/ELP27235 NRL2/SIG/SIS NRL3/SIG/SIS/SIS Management of Verkin Istructorias NRL3/SIN/SIS NRL3/SIN/SIS NRL3/SIN/SIS/SIS Earmed Vuke Reporting in Investment Projects NRL	NR/CS/TRK/05200 Issue 1	Vegetation	NR/L2/OTK/5201 Issue 1
NRL1/RSK001 Issue 1 Network Rail Risk Policy NRL1/RSK001 Issue 2 NRL2/CV086 Issue 6 Management of Earthworks Manual NRL2/CV086 Issue 7 NRL2/CV086 Issue 6 Overhead Contact System Design Specification of TSV VD C Switchpaar NRL2/ELP2775 Issue 1 NRL2/ELP2775 Issue 1 Overhead Contact System Design Specification of TSV VD C Switchpaar NRL2/ELP2775 Issue 2 NRL2/SIG/30004 Issue 12 Signalling Principles Handbook NRL2/SIG/30004 Issue 13 NRL2/SIG/30004 Issue 12 Signalling Works Testing Handbook NRL2/SIG/30004 Issue 3 NRL2/EL2/2073 Issue 4 Operational Telecommunications - Telecom Maintenance Testing & Failure Investigation NRL2/EL3/1001 Issue 4 NRL2/TEK/3002 Issue 2 Management of Fancing and Other Boundary Measures NRL2/DTK/5002 Issue 1 NRL2/TEK/2072 Issue 4 Management of Lencing and Other Boundary Measures NRL2/DTK/5001 Issue 1 NRL3/DFK/3010 Issue 10 Index of Standard Design and Details for Building and Civil Engineering Works NRL2/EN/2073 Issue 1 NRL3/DFK/3010 Issue 2 Concurrent Rial Equipment Working Instructions NRL2/EN/2072 Issue 3 NRL3/DFK/3010 Issue 2 Docurrent Management (Fancing and Details for Building and Civil Engineering Works NRL3/EN/2076 Willssue 2 NRL3/DFK/301	NR/GN/ELP/27088 Issue 2	Layout of Overhead Line Equipment	NR/L2/ELP/27715 Issue 2
NRL2/CIV/086 Issue 7 NRL2/CIV/086 Issue 7 NRL2/CSGSTP001 Issue 6 Standards and Controls Management Manual NRL2/CSGSTP001 Issue 7 NRL2/CSGSTP001 Issue 1 Specification for 750 V DC Switchgaar NRL2/ELP2773 Issue 1 NRL2/SIG20001 Issue 2 Specification for 750 V DC Switchgaar NRL2/ELP2773 Issue 1 NRL2/SIG20001 Issue 3 Signalling Principse Handbook NRL2/SIG20001 Issue 4 NRL2/SIG20001 Issue 4 Signalling Principse Handbook NRL2/SIG20001 Issue 4 NRL2/ELP2775 Issue 5 Signalling Findershee Handbook NRL2/SIG20001 Issue 4 NRL2/SIG2001 Issue 4 Specification for the Maintenance of Processor Controlled Concentrators NRL2/SIG2001 Issue 4 NRL2/SIG2001 Issue 5 Operationa Tideornmunications - Telecom Maintenance Testing & Failure Investigation NRL2/SIG2001 Issue 4 NRL2/SIG1/SIG1 Issue 6 Management of Fencing and Other Boundary Measures NRL2/SIG2001 Issue 1 NRL2/SIG1/SIG1 Issue 10 Index of Standard Designs and Details for Building and Civil Engineering Works NRL3/SIG1/SIG101 Issue 1 NRL3/SIG1/SIG1 Issue 2 Conclutor Rait Equipment Working Instructions NRL3/SIG1/SIG1/SIG1/SIG1/SIG1/SIG1/SIG1/SIG1	NR/GN/RMVP/27702 Issue 1	Plant Product Acceptance Process	NR/GN/RMVP/27702 Issue 2
NRL2/CSG/STP001 Issue 6 Standards and Controls Management Manual NRL2/ELP/27715 Issue 7 NRL2/ELP/27715 Issue 1 Overhead Contact System Design Specification NRL2/ELP/27715 Issue 2 NRL2/ELP/27715 Issue 1 Specification for 50 V CS WithEgear NRL2/ELP/27715 Issue 2 NRL2/SIG/30009 Issue 12 Signalling Principles Handbock NRL2/SIG/30009 Issue 13 NRL2/SIG/3006 Issue 12 Signalling Vinciples Handbock NRL2/SIG/30004 Issue 13 NRL2/SIG/3007 Issue 2 Specification for the Maintenance of Processor Controlled Concentrators NRL2/SIG/30070 Issue 4 NRL2/SIG/3007 Issue 2 Operational Telecommunications - Telecom Maintenance Testing & Failure Investigation NRL2/SIG/SIG/SIG Issue 4 NRL2/SIG/SIG/SIG Issue 4 Management of Lencida Vediding NRL2/SIG/SIG/SIG Issue 1 NRL2/SIG/SIG/SIG Issue 4 Management of Lencida Vediding and Civil Engineering Works NRL3/SIG/YIG/SIG Issue 1 NRL3/SIG/SIG/SIG Issue 4 How to Change Utility Supples NRL3/SIG/YIG/SIG Issue 2 NRL3/SIG/YIG/SIG Issue 1 NRL3/SIG/YIG/SIG Issue 2 Conductor Ral Equipment Working Instructions NRL3/SIG/YIG/SIG Issue 1 NRL3/SIG/YIG/SIG Issue 1 NRL3/SIG/YIG/SIG Issue 2 Conductor Ral Equipment Working Instructions NRL3/SIG/YIG/SIG Issue 1	NR/L1/RSK/001 Issue 1	Network Rail Risk Policy	NR/L1/RSK/001 Issue 2
NRL2ELP27715 Issue 1 Overhead Contact System Design Specification NRL2ELP27730 Issue 2 NRL2ELP27730 Issue 1 Specification for 750 / DC Switchgear NRL2ELP27730 Issue 2 NRL2SIG/30006 Issue 12 Signaling Principles Handbook NRL2SIG/30006 Issue 13 NRL2SIG/30007 Issue 3 Specification for the Maintenance of Processor Controlled Concentrators NRL2SIG/30007 Issue 3 NRL2TEL/30076 Issue 2 Specification for the Maintenance of Processor Controlled Concentrators NRL2TEL/30076 Issue 3 NRL2TER/5010 Issue 4 Management of Fencing and Other Boundary Messures NRL2DTK/5100 Issue 1 NRL2TER/5100 Issue 1 Index of Standard Designs and Details for Building and Civil Engineering Works NRL3CV/16710 Issue 11 NRL3CV/16710F10 Issue 1 Index of Standard Designs and Details for Building and Civil Engineering Works NRL3CV/16710 Issue 12 NRL3CV/16710F01 Issue 2 Conductor Rail Equipment Working Instructions NRL3CV/16710 Issue 13 NRL3LSV/16710F01 Issue 2 Conductor Rail Equipment Working Instructions NRL3/ELP227250 Issue 2 NRL3LSV/16710F1 Conductor Rail Equipment Working Instructions NRL3/IN/P3/M130 Iss 1 NRL3LSV/16710F1 NRL3/IN/P3/M130 Iss 1 NRL3/IN/P3/M130 Iss 1 NRL3/IN/P3/M1511 Use o	NR/L2/CIV/086 Issue 6	Management of Earthworks Manual	NR/L2/CIV/086 Issue 7
NRL2/ELP/27730 issue 1 Specification for 750 V DC Switchgear NRL2/ELP/27730 issue 2 NRL2/SIG30009 issue 12 Signalling Principles Handbock NRL2/SIG30009 issue 13 NRL2/SIG30009 issue 13 NRL2/SIG30009 issue 2 Specification for the Maintenance of Processor Controlled Concentrators NRL2/EL/3007 issue 3 Operational Telecommunications - Telecom Maintenance Tosting & Failure Investigation NRL2/EL/31001 issue 4 NRL2/TEL/31001 issue 3 Operational Telecommunications - Telecom Maintenance Tosting & Failure Investigation NRL2/TRK10032 issue 7 NRL2/TRK5010 issue 4 Management of Iencing and Other Boundary Measures NRL2/TRK1001 issue 1 NRL2/TRK1001 issue 1 NRL3/CVF15/FUF01 issue 10 Index of Strandard Designs and Details for Building and Civil Engineering Works NRL3/CVF15/FUF10 issue 11 NRL3/CVF15/FUF01 issue 1 How to Change Utility Supplies NRL3/EL/27223 issue 15 NRL3/EL/27223 issue 15 NRL3/LINPG115/FS015 issue 2 Document Management (Formerly NRL3/INIVPG115/DM001) NRL3/INIVPG115/FS015 issue 1 NRL3/INIVPG115/FS015 issue 15 NRL3/INIVPG115/FS015 issue 2 Document Management (Formerly NRL3/INIVPG115/DM001) NRL3/INIVPG115/FS015 issue 1 NRL3/INIVPG115/FS015 issue 2 Earned Value Reporting - Guidance on Definitions and Acceptable Practices NRL3/INIVPG115/FS015 i	NR/L2/CSG/STP001 Issue 6	Standards and Controls Management Manual	NR/L2/CSG/STP001 Issue 7
NRL2/SIG/30009 Issue 12 Signalling Principles Handbook NRL2/SIG/30009 Issue 13 NRL2/SIG/30014 Issue 12 Signalling Works Testing Handbook NRL2/SIG/30014 Issue 3 NRL2/EICL3007 Issue 2 Specification for the Maintenance of Processor Controlled Concentrators NRL2/TEL/30076 Issue 3 NRL2/TEL/3007 Issue 3 Operational Telecommunications - Telecom Maintenance Testing & Failure Investigation NRL2/TEL/30076 Issue 3 NRL2/TEK/5100 Issue 2 Management of Fencing and Other Boundary Measures NRL2/TEK/5100 Issue 1 NRL2/TEK/5100 Issue 2 Management of Lineside Vegatation NRL2/TEK/5100 Issue 1 NRL2/TEK/5100 Issue 4 Management of Lineside Vegatation NRL3/CIV/151/F01 Issue 1 NRL3/CIV/151/F010 Issue 1 Index of Standard Designs and Details for Building and Civil Engineering Works NRL3/CIV/151/F01 Issue 1 NRL3/EIE/P27237 Issue 14 Overhead Line Work Instructions NRL3/EIE/P27237 Issue 15 NRL3/EIE/P27237 Issue 15 NRL3/EIE/P27237 Issue 2 Conductor Rail Equipment Working Intructions NRL3/INIP/G115/SI3/Si3/Si3 NRL3/SIN/P3/V13 Iss 1 NRL3/NIP/G115/SP3015 Issue 2 Earned Value Reporting In Investment Projects NRL3/NIP/M130 Iss 1 NRL3/NIP/G115/SP3015 Issue 2 Earned Value Reporting Quidance on S4U puint Adacceptable Pract	NR/L2/ELP/27715 Issue 1	Overhead Contact System Design Specification	NR/L2/ELP/27715 Issue 2
NRL2/EIG/30014 Issue 12 Signalling Works Testing Handbook NRL2/SIG/30014 Issue 13 NRL2/TEL/30076 Issue 2 Specification for the Maintenance of Processor Controlled Concentrators NRL3/TEL/30076 Issue 3 NRL2/TEL/30076 Issue 2 Operational Telecommunications - Telecom Maintenance Testing & Failure Investigation NRL2/TEL/31001 Issue 4 NRL2/TRK/5010 Issue 4 Management of Fencing and Other Boundary Measures NRL2/TKK/5010 Issue 1 NRL2/TRK/5010 Issue 4 Management of Fencing and Other Boundary Measures NRL2/TKK/5010 Issue 1 NRL2/TRK/5010 Issue 10 Index of Standard Designs and Details for Building and Civil Engineering Works NRL2/TKK/501 Issue 1 NRL3/CVF/15/101 Issue 14 How to Change Ultilly Supplies NRL3/EE/P27237 Issue 14 Overhead Line Work Instructions NRL3/EI/P27237 Issue 14 Overhead Line Work Instructions NRL3/EI/P27237 Issue 3 NRL3/EI/P27237 Issue 3 NRL3/INI/PG115/BS/001 Issue 2 Document Management (Formerly NRL3/INI/PG115/DM001) NRL3/INI/P3M/131 Iss 1 NRL3/INI/PG115/PS/016 Issue 2 Use of Earned Value Reporting - Guidance on Definitions and Acceptable Practices NRL3/INI/P3M/130 Iss 1 NRL3/INI/PG115/PS/017 Issue 1 Earned Value Reporting - Guidance on Set Up and Maintenance of Primavera Schedules NRL3/INI/P3M/130 Iss 1	NR/L2/ELP/27730 Issue 1	Specification for 750 V DC Switchgear	NR/L2/ELP/27730 Issue 2
NR/L2/TEL/30076 Issue 2 Specification for the Maintenance of Processor Controlled Concentrators NR/L3/TEL/30076 Issue 3 Operational Telecommunications - Telecom Maintenance Testing & Failure Investigation Process (TM F&IP) NR/L2/TRK/1001 Issue 4 NR/L2/TRK/1001 Issue 3 Joining of Rails by Aurimothermic Welding NR/L2/TRK/1002 Issue 7 NR/L2/TRK/1001 Issue 4 Management of Fencing and Other Boundary Measures NR/L2/OTK/5100 Issue 1 NR/L2/TRK/1001 Issue 10 Index of Standard Designs and Details for Building and Civil Engineering Works NR/L2/OTK/5100 Issue 1 NR/L3/CIV/15/1/F010 Issue 10 Index of Standard Designs and Details for Building and Civil Engineering Works NR/L3/CIV/S050 Issue 2 NR/L3/CIV/15/1/F010 Issue 11 How to Change Utility Supplies NR/L3/ELP/2720 Issue 2 NR/L3/ELP/2720 Issue 2 NR/L3/ELP/27250 Issue 2 Conductor Rail Equipment Working Instructions NR/L3/II/IP/3/1131 Iss 1 NR/L3/II/F9/F010 Issue 2 Learned Value Reporting - Guidance on Definitions and Acceptable Practices NR/L3/II/IP/3/1130 Iss 1 NR/L3/II/F9/F010 Issue 4 Index of Standard Maintenance Forms NR/L3/II/IP/3/1130 Iss 1 NR/L3/II/F9/F017 Issue 4 Index of Standard Maintenance Praces NR/L3/II/IP/3/1130 Iss 1 NR/L3/II/C/MG0213 Issue 8 Index of Standard Mainte	NR/L2/SIG/30009 Issue 12	Signalling Principles Handbook	NR/L2/SIG/30009 Issue 13
NRL2/TEL/31001 Issue 3 Operational Tolecommunications - Telecom Maintenance Testing & Failure Investigation Process (TMT&FIP) NRL2/TEL/31001 Issue 4 NRL2/TRK/5100 Issue 2 Management of Fencing and Other Boundary Measures NRL2/TKK/0032 Issue 1 NRL2/TRK/5100 Issue 2 Management of Lineside Vegetation NRL2/TKK/5100 Issue 1 NRL2/CIV/151/F010 Issue 1 Index of Standard Designs and Details for Building and Civil Engineering Works NRL2/CIV/151/F010 Issue 1 NRL3/CIV/151/F010 Issue 1 How to Change Utility Supplies NRL3/CIV/151/F010 Issue 1 NRL3/CIV/151/F010 Issue 1 NRL3/CIV/151/F010 Issue 1 How to Change Utility Supplies NRL3/CIV/151/F010 Issue 2 NRL3/CIV/151/F010 Issue 2 NRL3/LIV/F217220 Issue 1 How to Change Utility Supplies NRL3/NI/PG115/BU/0011 NRL3/NI/PG115/BU/0011 NRL3/NI/PG115/BIS/015 Issue 2 Conductor Rail Equipment Working Instructions NRL3/NI/PG115/BU/011 NRL3/NI/PG115/BU/011 NRL3/NI/PG115/BIS/015 Issue 2 Learned Value Reporting – Guidance on Definitions and Acceptable Practices NRL3/NI/PJM/30 Iss 1 NRL3/NI/PG115/BIS/015 Issue 3 Index of Standard Maintenance Forms NRL3/NI/PJM/30/NI/30 Iss 1 NRL3/MIC/PL0175 Issue 4 Index of Standard Maintenance Forms NRL3/MIC/RCM0213 Issue 2	NR/L2/SIG/30014 Issue 12	Signalling Works Testing Handbook	NR/L2/SIG/30014 Issue 13
Process (TMT&FIP) NRL2/TRK/0032 Issue 6 Joining of Rails by Aluminothermic Welding NRL2/TRK/0032 Issue 7 NRL2/LTRK/5100 Issue 2 Management of Enoring and Other Boundary Measures NRL2/OTK/5100 Issue 1 NRL2/TRK/501 Issue 4 Management of Lineside Vegetation NRL2/OTK/5101 Issue 1 NRL2/STRK/501 Issue 10 Index of Standard Designs and Details for Building and Civil Engineering Works NRL3/CIV/151/F10 Issue 1 NRL3/CEPR/305 Issue 1 How to Change Utility Supplies NRL3/ELP/27250 Issue 2 NRL3/ELP/27250 Issue 2 NRL3/LEP/27250 Issue 2 Conductor Rail Equipment Working Instructions NRL3/ELP/27250 Issue 3 NRL3/ILP/3/TS181 Iss 1 NRL2/SINUFG115/BS/001 Issue 2 Document Management (Formerly NRL3/INUFG115/DM/001) NRL3/INUF3/M130 Iss 1 NRL2/SINUFG115/BS/015 Issue 2 Lise of Earmed Value Reporting – Guidance on Definitions and Acceptable Practices NRL3/INUF3/M130 Iss 1 NRL2/INTC/MG0173 Issue 1 Monitoring of Spoken Safety Communications NRL3/INTC/MG0213 Issue 2 NRL2/INTC/MG0173 Issue 5 Infrastructure Maintenance Forms NRL3/INTC/MG0213 Issue 6 NRL2/INTC/RC0175 Issue 5 Infrastructure Maintenance Forms Index Withdrawn NRL2/INTC/RC0175 Issue 5 Infrastructure Maintenance Forms Index <t< td=""><td>NR/L2/TEL/30076 Issue 2</td><td>Specification for the Maintenance of Processor Controlled Concentrators</td><td>NR/L3/TEL/30076 Issue 3</td></t<>	NR/L2/TEL/30076 Issue 2	Specification for the Maintenance of Processor Controlled Concentrators	NR/L3/TEL/30076 Issue 3
NRIL2/TRK/5100 Issue 2 Management of Fencing and Other Boundary Measures NRIL2/OTK/5100 Issue 1 NRIL2/TRK/5201 Issue 4 Management of Lineside Vegetation NRIL2/TRK/5201 Issue 1 NRIL2/TRK/5201 Issue 4 Management of Lineside Vegetation NRIL2/TRK/5201 Issue 1 NRIL2/CIV/15/TF010 Issue 10 Index of Standard Designs and Details for Building and Civil Engineering Works NRIL3/ELP/27237 Issue 11 NRIL2/ELP/27237 Issue 14 Overhead Line Work Instructions NRIL3/ELP/27237 Issue 15 NRIL3/ELP/27237 Issue 12 Conductor Rail Equipment Working Instructions NRIL3/ILP/27137 Issue 15 NRIL2/IN/PG115/ES/001 Issue 2 Document Management (Formerly NRIL3/IN/PG115/DM001) NRIL3/IN/P3/M130 Iss 1 NRIL2/IN/PG115/ES/015 Issue 2 Use of Earned Value Reporting – Guidance on Set Up and Maintenance of Primavera Schedules NRIL3/IN/P3/M130 Iss 1 NRIL2/IN/PG115/ES/017 Issue 1 Monitoring of Spoken Safety Communications NRIL3/IN/P3/M130 Iss 1 NRIL2/IN/PG115/ES/017 Issue 5 Infrastructine Maintenance Forms NRIL3/IN/P3/M130 Iss 1 NRIL2/IN/PG115/ES/017 Issue 6 Infrastructine Maintenance Planning Handbook NRIL3/IN/P3/M130 Iss 1 NRIL2/IN/PG115/ES/016 Issue 10 Risk Control Manual Contents NRIL3/IN/P3/M130 Iss 1	NR/L2/TEL/31001 Issue 3		NR/L2/TEL/31001 Issue 4
NR/L2/TRK/5201 Issue 4 Management of Lineside Vegetation NR/L2/CITK/5201 Issue 1 NR/L3/CIV/15/1F/10 Issue 11 Index of Standard Designs and Details for Building and Civil Engineering Works NR/L3/CIV/15/1F/10 Issue 1 NR/L3/CIV/15/1F/10 Issue 11 How to Change Utility Supplies NR/L3/ELP/27237 Issue 14 Overhead Line Work Instructions NR/L3/ELP/27237 Issue 15 NR/L3/ELP/27237 Issue 2 Conductor Rail Equipment Working Instructions NR/L3/ELP/27237 Issue 15 NR/L3/ELP/27237 Issue 2 NR/L3/IN/PG115/BS/001 Issue 2 Document Management (Formerly NR/L3/IN/PG115/DM/001) NR/L3/IN/P3/M130 Iss 1 NR/L3/IN/PG115/PS/016 Issue 2 Earned Value Reporting – Guidance on Definitions and Acceptable Practices NR/L3/IN/P3/M130 Iss 1 NR/L3/IN/PG115/PS/017 Issue 1 Earned Value Reporting – Guidance on Set Up and Maintenance of Primavera Schedules NR/L3/IN/P3/M130 Iss 1 NR/L3/IN/C/MG0173 Issue 1 Monitoring of Spoken Safety Communications NR/L3/INTC/MG0173 Issue 2 NR/L3/INTC/MG0173 Issue 9 Infrastructure Maintenance Prims NR/L3/INTC/MG0173 Issue 9 NR/L3/INC/RC0216 Issue 10 Infrastructure Maintenance Parining Handbook NR/L3/INTC/MC0173 Issue 6 Infrastructure Maintenance Parining Handbook NR/L3/INTC/MC0013 Issue 2 NR/L3/NDS/047 Issue 1 National Derivery Service	NR/L2/TRK/0032 Issue 6	Joining of Rails by Aluminothermic Welding	NR/L2/TRK/0032 Issue 7
NR/L3/CIV/151/F010 Issue 10 Index of Standard Designs and Details for Building and Civil Engineering Works NR/L3/CIV/151/F10 Issue 11 NR/L3/CIV/251/S158ue 1 How to Change Utility Supplies NR/L3/ELP/2737 Issue 15 NR/L3/ELP/27237 Issue 14 Overhead Line Work Instructions NR/L3/ELP/27237 Issue 15 NR/L3/ELP/27250 Issue 2 Conductor Rail Equipment Working Instructions NR/L3/ELP/27237 Issue 3 NR/L3/ELP/27250 Issue 2 Document Management (Formerly NR/L3/IN/PG115/DM/001) NR/L3/IN/P3M/130 Iss 1 NR/L3/IN/PG115/PS/016 Issue 2 Les end Value Reporting - Guidance on Definitions and Acceptable Practices NR/L3/IN/P3M/130 Iss 1 NR/L3/IN/PG115/PS/017 Issue 1 Earned Value Reporting - Guidance on Set Up and Maintenance of Primavera Schedules NR/L3/IN/P3M/130 Iss 1 NR/L3/IN/C/MG0173 Issue 1 Monitoring of Spoken Safety Communications NR/L3/IN/C/MG0213 Issue 9 NR/L3/INC/RC0216 Issue 5 Infrastructure Maintenance Forms NR/L3/INTC/RC0216 Issue 6 NR/L3/INC/RCS0216 Issue 10 Risk Control Manual On-Track Machines (OTMs) NR/L3/INC/RCS0216 Issue 13 Train Operations Manual - Industry Mandatory Section Withdrawn NR/L3/INC/RCS0216 Issue 13 Train Operations Manual - Industry Mandatory Section NR/L3/SIG/10661 Issue 3 <tr< td=""><td>NR/L2/TRK/5100 Issue 2</td><td>Management of Fencing and Other Boundary Measures</td><td>NR/L2/OTK/5100 Issue 1</td></tr<>	NR/L2/TRK/5100 Issue 2	Management of Fencing and Other Boundary Measures	NR/L2/OTK/5100 Issue 1
NR/L3/CPR/305 Issue 1 How to Change Utility Supplies NR/L3/ELP/27237 NR/L3/ELP/27237 Issue 14 Overhead Line Work Instructions NR/L3/ELP/27237 NR/L3/ELP/27250 Issue 2 Conductor Rail Equipment Working Instructions NR/L3/ELP/27250 NR/L3/ELP/27250 Issue 2 Conductor Rail Equipment Working Instructions NR/L3/ILP/27250 NR/L3/IN/PG115/PS/015 Issue 2 Document Management (Formerly NR/L3/IN/PG115/D/M001) NR/L3/IN/P3M/130 Iss 1 NR/L3/IN/PG115/PS/017 Issue 1 Earned Value Reporting – Guidance on Definitions and Acceptable Practices NR/L3/IN/P3M/130 Iss 1 NR/L3/IN/PG115/PS/017 Issue 1 Earned Value Reporting – Guidance on Set Up and Maintenance of Primavera Schedules NR/L3/IN/C/M00173 Issue 2 NR/L3/INTC/MG0173 Issue 1 Monitoring of Spoken Safety Communications NR/L3/INTC/M00175 Issue 6 NR/L3/INTC/MG0173 Issue 1 Infrastructure Maintenance Forms NR/L3/INTC/RC0216 Issue 6 NR/L3/INTC/RC0216 Issue 10 Risk Control Manual NR/L3/INTC/RC0216 Issue 10 NR/L3/INTC/RC0216 Issue 13 Train Operations Manual - Industry Mandatory Section Withdrawn NR/L3/ISIG/10064 Issue 6 General Instructions to Staff Working on S&T Equipment NR/L3/SIG/10661 Issue 1 NR/L3/SIG/10663 Issue 15 Signall	NR/L2/TRK/5201 Issue 4	Management of Lineside Vegetation	NR/L2/OTK/5201 Issue 1
NR/L3/ELP/27237 Issue 14 Overhead Line Work Instructions NR/L3/ELP/27237 Issue 15 NR/L3/ELP/27237 Issue 2 Conductor Rail Equipment Working Instructions NR/L3/ELP/27236 Issue 3 NR/L3/ELP/27250 Issue 2 Document Management (Formerty NR/L3/INI/PG115/DM001) NR/L3/INI/P3/V131 Iss 1 NR/L3/INI/PG115/PS/015 Issue 2 Use of Earned Value Reporting in Investment Projects NR/L3/INI/P3/V130 Iss 1 NR/L3/INI/PG115/PS/016 Issue 2 Earned Value Reporting - Guidance on Set Up and Maintenance of Primavera Schedules NR/L3/INI/P3/V130 Iss 1 NR/L3/INI/PG115/PS/016 Issue 1 Earned Value Reporting - Guidance on Set Up and Maintenance of Primavera Schedules NR/L3/INI/P3/V130 Iss 1 NR/L3/INI/PG115/PS/016 Issue 1 Earned Value Reporting - Guidance on Set Up and Maintenance of Primavera Schedules NR/L3/INTC/MG0213 Issue 2 NR/L3/INTC/MG0213 Issue 5 Infrastructure Maintenance Forms NR/L3/INTC/MG0213 Issue 6 NR/L3/INTC/MG0213 Issue 1 Risk Control Manual Onchrack Machines (OTMs) Driver and Operations Manual NR/L3/INTC/MG021 Issue 1 NR/L3/INDS/047 Issue 13 Train Operations Manual - Industry Mandatory Section Withdrawn NR/L3/NDS/046 Issue 10 Nricarde Machines (OTMs) Driver and Operations Standards Manual NR/L3/SIG/10661 Issue 2 NR/L3/SIG/10664 Issue 13 <td>NR/L3/CIV/151/F010 Issue 10</td> <td>Index of Standard Designs and Details for Building and Civil Engineering Works</td> <td>NR/L3/CIV/151/F10 Issue 11</td>	NR/L3/CIV/151/F010 Issue 10	Index of Standard Designs and Details for Building and Civil Engineering Works	NR/L3/CIV/151/F10 Issue 11
NRL3/ELP/27250 Issue 2 Conductor Rail Equipment Working Instructions NRL3/ELP/27250 Issue 3 NRL3/INUPG115/BS/001 Issue 2 Document Management (Formerly NRL3/INUPG115/DM/001) NRL3/INUP3/M131 Iss 1 NRL3/INUPG115/PS/016 Issue 2 Use of Earned Value Reporting in Investment Projects NRL3/INUP3/M130 Iss 1 NRL3/INUPG115/PS/016 Issue 2 Earned Value Reporting - Guidance on Definitions and Acceptable Practices NRL3/INUP3/M130 Iss 1 NRL3/INUPG115/PS/017 Issue 1 Earned Value Reporting - Guidance on Definitions and Acceptable Practices NRL3/INUP3/M130 Iss 1 NRL3/INUPG115/PS/017 Issue 1 Monitoring of Spoken Safety Communications NRL3/INUP3/M130 Iss 1 NRL3/INTC/MG0173 Issue 5 Inferastructure Maintenance Forms NRL3/INTC/MG0173 Issue 9 NRL3/INTC/INCS0216 Issue 10 Risk Control Manual Contents NRL3/INTC/RCS0216 Issue 10 NRL3/INDS/047 Issue 21 Train Operations Manual - Contents Withdrawn NRL3/INSC/312 Issue 1 On-Track Machines (OTMs) Driver and Operations Standards Manual NRL3/OS/045 Issue 3 NRL3/IS/OPS/045 Issue 02 National Operating Procedures Index NRL3/IS/OF/0465 Issue 6 NRL3/IS/G/10661 Issue 15 Signalling Maintenance Task Intervals NRL3/IS/G/106661 Issue 6 NRL3/IS/	NR/L3/CPR/305 Issue 1	How to Change Utility Supplies	NR/L3/ENV/305 Issue 2
NRL23/IN/PG115/BIS/001 Issue 2 Document Management (Formerly NR/L3/IN/PG115/DM/001) NR/L3/IN/P3M/131 Iss 1 NR/L3/IN/PG115/PS/015 Issue 2 Use of Earned Value Reporting – Guidance on Definitions and Acceptable Practices NR/L3/IN/P3M/130 Iss 1 NR/L3/IN/PG115/PS/016 Issue 2 Earned Value Reporting – Guidance on Definitions and Acceptable Practices NR/L3/IN/P3M/130 Iss 1 NR/L3/IN/PG115/PS/017 Issue 1 Earned Value Reporting – Guidance on Set Up and Maintenance of Primavera Schedules NR/L3/INTC/MG0173 Issue 2 NR/L3/INTC/MG0173 Issue 1 Monitoring of Spoken Safety Communications NR/L3/INTC/MG0213 Issue 2 NR/L3/INTC/RG0213 Issue 8 Index of Standard Maintenance Forms NR/L3/INTC/RG0213 Issue 9 NR/L3/INTC/RC0216 Issue 10 Risk Control Manual Contents Withdrawn NR/L3/INTC/RC0216 Issue 11 NRIL3/INTC/RC0216 Issue 11 NR/L3/INTC/RC0216 Issue 11 NR/L3/INTC/RC0216 Issue 11 NR/L3/INDS/047 Issue 21 Train Operations Manual - Contents Withdrawn NR/L3/INTC/RC0213 Issue 1 NR/L3/INDS/048 Issue 10 On-Track Machines (OTMs) Driver and Operations Standards Manual NR/L3/SIC/013 Issue 2 NR/L3/SIG/10664 Issue 15 Signalling Maintenance Task Intervals NR/L3/SIG/10661 Issue 3 NR/L3/SIG/10663 Issue 15 Sign	NR/L3/ELP/27237 Issue 14	Overhead Line Work Instructions	NR/L3/ELP/27237 Issue 15
NR/L3/IN/PG115/PS/015 Issue 2 Use of Earned Value Reporting in Investment Projects NR/L3/IN/P3/N130 Iss 1 NR/L3/IN/PG115/PS/016 Issue 2 Earned Value Reporting – Guidance on Definitions and Acceptable Practices NR/L3/IN/P3/N130 Iss 1 NR/L3/IN/PG115/PS/016 Issue 1 Earned Value Reporting – Guidance on Set Up and Maintenance of Primavera Schedules NR/L3/IN/P3/M130 Iss 1 NR/L3/IN/PG0173 Issue 1 Monitoring of Spoken Safety Communications NR/L3/IN/P3/M130 Iss 1 NR/L3/INTC/MG0173 Issue 4 Index of Standard Maintenance Forms NR/L3/INTC/MG0173 Issue 9 NR/L3/INTC/MG0213 Issue 5 Infrastructure Maintenance Forms NR/L3/INTC/MC00216 Issue 6 NR/L3/INTC/MS0216 Issue 10 Risk Control Manual NR/L3/INTC/RCS0216 Issue 6 NR/L3/INDS/047 Issue 21 Train Operations Manual - Contents Withdrawn NR/L3/INSC/312 Issue 1 National Delivery Service Forms Index Withdrawn NR/L3/ISIG/10064 Issue 5 General Instructions to Staff Working on S&T Equipment NR/L3/ISIG/10064 Issue 6 NR/L3/ISIG/100661 Issue 15 Signalling Maintenance 6 Signalling Equipment NR/L3/SIG/10663 Issue 6 NR/L3/ISIG/106661 Issue 14 Reliability Centred Maintenance of Signalling Equipment NR/L3/SIG/10663 Issue 6 NR/L3/SIG/106661 Issue 14 </td <td>NR/L3/ELP/27250 Issue 2</td> <td>Conductor Rail Equipment Working Instructions</td> <td>NR/L3/ELP/27250 Issue 3</td>	NR/L3/ELP/27250 Issue 2	Conductor Rail Equipment Working Instructions	NR/L3/ELP/27250 Issue 3
NRL2JINI/PG115/PS/016 Issue 2 Earned Value Reporting – Guidance on Definitions and Acceptable Practices NR/L3/INI/P3M/130 Iss 1 NR/L3/INI/PG115/PS/017 Issue 1 Earned Value Reporting – Guidance on Set Up and Maintenance of Primavera Schedules NR/L3/INI/P3M/130 Iss 1 NR/L3/INI/PG115/PS/017 Issue 1 Monitoring of Spoken Safety Communications NR/L3/INI/P3M/130 Iss 1 NR/L3/INTC/MG0173 Issue 5 Infex of Standard Maintenance Forms NR/L3/INTC/MG0173 Issue 6 NR/L3/INTC/ING0175 Issue 5 Infrastructure Maintenance Planning Handbook NR/L2/INTC/PL0175 Issue 6 NR/L3/INTC/RCS0216 Issue 10 Risk Control Manual NR/L3/INTC/RCS0216 Issue 6 NR/L3/INDS/047 Issue 21 Train Operations Manual - Contents Withdrawn NR/L3/INDS/048 Issue 13 Train Operations Manual - Industry Mandatory Section Withdrawn NR/L3/INDS/048 Issue 1 On-Track Machines (OTMs) Driver and Operations Standards Manual NR/L3/OS/O13 Issue 2 NR/L3/ISIG/10664 Issue 5 General Instructions to Staff Working on S&T Equipment NR/L3/ISIG/10664 Issue 6 NR/L3/SIG/10661 Issue 15 Signalling Maintenance Task Intervals NR/L3/SIG/10663 Issue 7 NR/L3/SIG/10665 Issue 14 Reliability Centred Maintenance of Signalling Equipment NR/L3/SIG/10663 Issue 8 <	NR/L3/INI/PG115/BIS/001 Issue 2	Document Management (Formerly NR/L3/INI/PG115/DM/001)	NR/L3/INI/P3M/131 Iss 1
NRL3/INI/PG115/PS/017 Issue 1 Earned Value Reporting – Guidance on Set Up and Maintenance of Primavera Schedules NRL3/INI/P3M/130 Iss 1 NRL3/MTC/MG0173 Issue 1 Monitoring of Spoken Safety Communications NRL3/MTC/MG0173 Issue 2 NRL3/MTC/MG0213 Issue 8 Index of Standard Maintenance Forms NRL3/MTC/MG0213 Issue 9 NRL3/MTC/RG0213 Issue 5 Infrastructure Maintenance Forms NRL3/MTC/RC0216 Issue 10 NRL3/MTC/RC0216 Issue 10 Risk Control Manual NRL3/MTC/RC0216 Issue 11 NRL3/MTC/RC0213 Issue 21 Train Operations Manual - Contents Withdrawn NRL3/NDS/047 Issue 21 Train Operations Manual - Industry Mandatory Section Withdrawn NRL3/NDS/312 Issue 1 On-Track Machines (OTMs) Driver and Operations Standards Manual NRL3/SOC/313 Issue 2 NRL3/SIG/10064 Issue 02 National Operating Procedures Index NRL3/SIG/10064 Issue 6 NRL3/SIG/10664 Issue 15 Signalling Maintenance Task Intervals NRL3/SIG/10661 Issue 6 NRL3/SIG/10664 Issue 14 Reliability Centred Maintenance of Signalling Equipment NRL3/SIG/10663 Issue 8 NRL3/SIG/10665 Issue 14 Reliability Centred Maintenance of Signalling Equipment NRL3/SIG/10665 Issue 15 NRL3/SIG/10665 Issue 14 Signalling Maintenance Testing Handbook (SM	NR/L3/INI/PG115/PS/015 Issue 2	Use of Earned Value Reporting in Investment Projects	NR/L3/INI/P3M/130 lss 1
NR/L3/MTC/MG0173 Issue 1 Monitoring of Spoken Safety Communications NR/L3/MTC/MG0173 Issue 2 NR/L3/MTC/MG0213 Issue 8 Index of Standard Maintenance Forms NR/L3/MTC/MG0213 Issue 9 NR/L3/MTC/PL0175 Issue 5 Infrastructure Maintenance Planning Handbook NR/L3/MTC/PL0175 Issue 6 NR/L3/MTC/RCS0216 Issue 10 Risk Control Manual NR/L3/MTC/RCS0216 Issue 11 NR/L3/MTC/RCS0216 Issue 10 Risk Control Manual - Contents Withdrawn NR/L3/MTC/RCS0216 Issue 11 Train Operations Manual - Contents Withdrawn NR/L3/MDS/048 Issue 13 Train Operations Manual - Industry Mandatory Section Withdrawn NR/L3/NDS/048 Issue 1 On-Track Machines (OTMs) Driver and Operations Standards Manual NR/L3/SCO/313 Issue 2 NR/L3/SIG/10664 Issue 1 On-Track Machines (OTMs) Driver and Operations Standards Manual NR/L3/SIG/10664 Issue 3 NR/L3/SIG/10661 Issue 15 Signalling Maintenance Task Intervals NR/L3/SIG/10661 Issue 6 NR/L3/SIG/10663 Issue 7 Signal Maintenance Os Signalling Equipment NR/L3/SIG/10661 Issue 15 NR/L3/SIG/10663 Issue 7 Signalling Maintenance Testing Handbook (SMTH) NR/L3/SIG/10661 Issue 15 NR/L3/SIG/11231 Issue 10 Signalling Maintenance Testing Handbook (SMTH) NR/L3/SI	NR/L3/INI/PG115/PS/016 Issue 2	Earned Value Reporting – Guidance on Definitions and Acceptable Practices	NR/L3//INI/P3M/130 Iss 1
NR/L3/MTC/MG0213 Issue 8 Index of Standard Maintenance Forms NR/L3/MTC/MG0213 Issue 9 NR/L3/MTC/PL0175 Issue 5 Infrastructure Maintenance Planning Handbook NR/L2/MTC/PL0175 Issue 6 NR/L3/MTC/RCS0216 Issue 10 Risk Control Manual NR/L3/MTC/RCS0216 Issue 11 NR/L3/MTC/RCS0216 Issue 11 Train Operations Manual - Contents Withdrawn NR/L3/NDS/047 Issue 21 Train Operations Manual - Industry Mandatory Section Withdrawn NR/L3/NDS/048 Issue 13 Train Operations Manual - Industry Mandatory Section Withdrawn NR/L3/NDS/048 Issue 13 On-Track Machines (OTMs) Driver and Operations Standards Manual NR/L3/SC/0313 Issue 2 NR/L3/NDS/048 Issue 1 On-Track Machines (OTMs) Driver and Operations Standards Manual NR/L3/SIG/10064 Issue 2 NR/L3/SIG/10664 Issue 1 On-Track Machines (OTMs) Driver and Operations Standards Manual NR/L3/SIG/1064 Issue 3 NR/L3/SIG/10664 Issue 15 Signalling Maintenance Task Intervals NR/L3/SIG/10661 Issue 16 NR/L3/SIG/10661 Issue 15 NR/L3/SIG/10665 Issue 14 Reliability Centred Maintenance of Signalling Equipment NR/L3/SIG/10661 Issue 15 NR/L3/SIG/10661 Issue 16 NR/L3/SIG/10665 Issue 1 Installation of Modular S&C NR/L3/SIG/1023 Issue 26 NR/L3/SIG/1023 Issu	NR/L3/INI/PG115/PS/017 Issue 1	Earned Value Reporting - Guidance on Set Up and Maintenance of Primavera Schedules	NR/L3/INI//P3M/130 Iss 1
NR/L3/MTC/PL0175 Issue 5 Infrastructure Maintenance Planning Handbook NR/L2/MTC/PL0175 Issue 6 NR/L3/MTC/RCS0216 Issue 10 Risk Control Manual NR/L3/MTC/RCS0216 Issue 11 NR/L3/MDS/047 Issue 21 Train Operations Manual - Contents Withdrawn NR/L3/NDS/048 Issue 13 Train Operations Manual - Industry Mandatory Section Withdrawn NR/L3/NDS/048 Issue 13 Train Operations Manual - Industry Mandatory Section Withdrawn NR/L3/NDS/312 Issue 1 National Delivery Service Forms Index Withdrawn NR/L3/NSC/313 Issue 1 On-Track Machines (OTMs) Driver and Operations Standards Manual NR/L3/SCO/313 Issue 2 NR/L3/SIG/10064 Issue 5 General Instructions to Staff Working on S&T Equipment NR/L3/SIG/10064 Issue 6 NR/L3/SIG/10661 Issue 15 Signal Maintenance Task Intervals NR/L3/SIG/10661 Issue 16 NR/L3/SIG/10661 Issue 17 NR/L3/SIG/10663 Issue 14 Reliability Centred Maintenance of Signalling Equipment NR/L3/SIG/10665 Issue 15 NR/L3/SIG/10665 Issue 14 NR/L3/SIG/11231 Issue 10 Signalling Maintenance Testing Handbook (SMTH) NR/L3/SIG/11231 Issue 11 NR/L3/SIG/11231 Issue 12 NR/L3/SIG/11231 Issue 2 Index of Track Engineering Forms NR/L3/SIG/11231 Issue 2 NR/L3/TRK/3406 Iss	NR/L3/MTC/MG0173 Issue 1	Monitoring of Spoken Safety Communications	NR/L3/MTC/MG0173 Issue 2
NR/L3/MTC/RCS0216 Issue 10 Risk Control Manual NR/L3/MTC/RCS0216 Issue 11 NR/L3/NDS/047 Issue 21 Train Operations Manual - Contents Withdrawn NR/L3/NDS/048 Issue 13 Train Operations Manual - Industry Mandatory Section Withdrawn NR/L3/NDS/312 Issue 1 National Delivery Service Forms Index Withdrawn NR/L3/NDS/313 Issue 1 On-Track Machines (OTMs) Driver and Operations Standards Manual NR/L3/SCO/313 Issue 2 NR/L3/NDS/045 Issue 02 National Operating Procedures Index NR/L3/SIG/10064 Issue 5 General Instructions to Staff Working on S&T Equipment NR/L3/SIG/10664 Issue 6 NR/L3/SIG/10661 Issue 15 Signalling Maintenance Task Intervals NR/L3/SIG/10663 Issue 7 Signal Maintenance Specifications (SMS) NR/L3/SIG/10663 Issue 14 Reliability Centred Maintenance of Signalling Equipment NR/L3/SIG/10665 Issue 15 NR/L3/SIG/10665 Issue 14 Reliability Centred Maintenance of Signalling Equipment NR/L3/SIG/10665 Issue 15 NR/L3/SIG/10665 Issue 14 Reliability Centred Maintenance Testing Handbook (SMTH) NR/L3/SIG/10665 Issue 15 NR/L3/SIG/10665 Issue 15 Signalling Maintenance Testing Handbook (SMTH) NR/L3/SIG/10665 Issue 2 NR/L3/SIG/10666 Issue 2 NR/L3/SIG/10665 Issue 1 Installatio	NR/L3/MTC/MG0213 Issue 8	Index of Standard Maintenance Forms	NR/L3/MTC/MG0213 Issue 9
NR/L3/NDS/047 Issue 21Train Operations Manual - ContentsWithdrawnNR/L3/NDS/048 Issue 13Train Operations Manual - Industry Mandatory SectionWithdrawnNR/L3/NDS/312 Issue 1National Delivery Service Forms IndexWithdrawnNR/L3/NSC/313 Issue 1On-Track Machines (OTMs) Driver and Operations Standards ManualNR/L3/SCO/313 Issue 2NR/L3/NSC/313 Issue 02National Operating Procedures IndexNR/L3/OPS/045 Issue 3NR/L3/SIG/10064 Issue 5General Instructions to Staff Working on S&T EquipmentNR/L3/SIG/10064 Issue 6NR/L3/SIG/10661 Issue 15Signalling Maintenance Task IntervalsNR/L3/SIG/10661 Issue 16NR/L3/SIG/10663 Issue 7Signal Maintenance Specifications (SMS)NR/L3/SIG/10663 Issue 8NR/L3/SIG/10665 Issue 14Reliability Centred Maintenance of Signalling EquipmentNR/L3/SIG/10665 Issue 15NR/L3/SIG/11231 Issue 10Signalling Maintenance Testing Handbook (SMTH)NR/L3/SIG/11231 Issue 11NR/L3/TRK/003 Issue 25Index of Track Engineering FormsNR/L3/TRK/3003 Issue 26NR/L3/TRK/3406 Issue 1Installation of Modular S&CNR/L3/TRK/3406 Issue 2NR/SP/ELP/21074 Issue 2Overhead Line Equipment Allocation Design for Railway Electrification (formerly RT/E/S/21074)NR/L2/ELP/27715 Issue 2NR/SP/ELP/27042 Issue 2The Location and Design of Designated Earth Points for Overhead Line EquipmentNR/L2/ELP/27715 Issue 2NR/SP/ELP/27044 Issue 2Specification for the Screening of SignalsNR/L2/ELP/27715 Issue 2	NR/L3/MTC/PL0175 Issue 5	Infrastructure Maintenance Planning Handbook	NR/L2/MTC/PL0175 Issue 6
NR/L3/NDS/048 Issue 13 Train Operations Manual - Industry Mandatory Section Withdrawn NR/L3/NDS/312 Issue 1 National Delivery Service Forms Index Withdrawn NR/L3/NDS/313 Issue 1 On-Track Machines (OTMs) Driver and Operations Standards Manual NR/L3/SCO/313 Issue 2 NR/L3/OPS/045 Issue 02 National Operating Procedures Index NR/L3/OPS/045 Issue 3 NR/L3/OPS/045 Issue 02 National Operating Procedures Index NR/L3/SIG/10064 Issue 5 General Instructions to Staff Working on S&T Equipment NR/L3/SIG/10064 Issue 6 NR/L3/SIG/10661 Issue 15 Signalling Maintenance Task Intervals NR/L3/SIG/10663 Issue 7 NR/L3/SIG/10665 Issue 14 Reliability Centred Maintenance of Signalling Equipment NR/L3/SIG/10665 Issue 15 NR/L3/SIG/11231 Issue 10 Signalling Maintenance Testing Handbook (SMTH) NR/L3/SIG/11231 Issue 11 NR/L3/TRK/003 Issue 25 Index of Track Engineering Forms NR/L3/TRK/003 Issue 26 NR/L3/TRK/3406 Issue 1 Installation of Modular S&C NR/L3/TRK/3406 Issue 2 NR/SP/ELP/21074 Issue 2 Overhead Line Equipment Allocation Design for Railway Electrification (formerly RT/E/S/21078) NR/L2/ELP/27715 Issue 2 NR/SP/ELP/27042 Issue 2 Design of Return Conductor Systems for AC Electrified Lines (former	NR/L3/MTC/RCS0216 Issue 10	Risk Control Manual	NR/L3/MTC/RCS0216 Issue 11
NR/L3/NDS/312 Issue 1 National Delivery Service Forms Index Withdrawn NR/L3/NSC/313 Issue 1 On-Track Machines (OTMs) Driver and Operations Standards Manual NR/L3/SCO/313 Issue 2 NR/L3/OPS/045 Issue 02 National Operating Procedures Index NR/L3/OPS/045 Issue 3 NR/L3/SIG/10064 Issue 5 General Instructions to Staff Working on S&T Equipment NR/L3/SIG/10064 Issue 6 NR/L3/SIG/10661 Issue 15 Signalling Maintenance Task Intervals NR/L3/SIG/10661 Issue 16 NR/L3/SIG/10665 Issue 7 Signal Maintenance Specifications (SMS) NR/L3/SIG/10663 Issue 7 NR/L3/SIG/10665 Issue 14 Reliability Centred Maintenance of Signalling Equipment NR/L3/SIG/10665 Issue 15 NR/L3/SIG/11231 Issue 10 Signalling Maintenance Testing Handbook (SMTH) NR/L3/SIG/11231 Issue 11 NR/L3/TRK/030 Issue 25 Index of Track Engineering Forms NR/L3/TRK/030 Issue 26 NR/L3/TRK/3406 Issue 1 Installation of Modular S&C NR/L3/TRK/3406 Issue 2 NR/SP/ELP/21074 Issue 2 Overhead Line Equipment Allocation Design for Railway Electrification (formerly RT/E/S/21074) NR/L2/ELP/27715 Issue 2 NR/SP/ELP/21078 Issue 2 Design of Return Conductor Systems for AC Electrified Lines (formerly RT/E/S/21078) NR/L2/ELP/27715 Issue 2 NR/SP/ELP/27042 Issue 2 The Location and Design of Designated Ea	NR/L3/NDS/047 Issue 21	Train Operations Manual - Contents	Withdrawn
NR/L3/NSC/313 Issue 1On-Track Machines (OTMs) Driver and Operations Standards ManualNR/L3/SCO/313 Issue 2NR/L3/OPS/045 Issue 02National Operating Procedures IndexNR/L3/OPS/045 Issue 3NR/L3/SIG/10064 Issue 5General Instructions to Staff Working on S&T EquipmentNR/L3/SIG/10064 Issue 6NR/L3/SIG/10661 Issue 15Signalling Maintenance Task IntervalsNR/L3/SIG/10661 Issue 16NR/L3/SIG/10663 Issue 7Signal Maintenance Specifications (SMS)NR/L3/SIG/10663 Issue 8NR/L3/SIG/10665 Issue 14Reliability Centred Maintenance of Signalling EquipmentNR/L3/SIG/10665 Issue 15NR/L3/SIG/10655 Issue 14Reliability Centred Maintenance of Signalling EquipmentNR/L3/SIG/10665 Issue 15NR/L3/SIG/11231 Issue 10Signalling Maintenance Testing Handbook (SMTH)NR/L3/SIG/11231 Issue 11NR/L3/TRK/003 Issue 25Index of Track Engineering FormsNR/L3/TRK/003 Issue 26NR/L3/TRK/3406 Issue 1Installation of Modular S&CNR/L3/TRK/3406 Issue 2NR/SP/ELP/21074 Issue 2Overhead Line Equipment Allocation Design for Railway Electrification (formerly RT/E/S/21074)NR/L2/ELP/27715 Issue 2NR/SP/ELP/21078 Issue 2Design of Return Conductor Systems for AC Electrified Lines (formerly RT/E/S/21078)NR/L2/ELP/27715 Issue 2NR/SP/ELP/27042 Issue 2The Location and Design of Designated Earth Points for Overhead Line Equipment (formerly RT/E/C/27042)NR/L2/ELP/27715 Issue 2NR/SP/ELP/2704 Issue 2Specification for the Screening of SignalsNR/L2/ELP/27715 Issue 2	NR/L3/NDS/048 Issue 13	Train Operations Manual - Industry Mandatory Section	Withdrawn
NR/L3/OPS/045 Issue 02 National Operating Procedures Index NR/L3/OPS/045 Issue 3 NR/L3/SIG/10064 Issue 5 General Instructions to Staff Working on S&T Equipment NR/L3/SIG/10064 Issue 6 NR/L3/SIG/10661 Issue 15 Signalling Maintenance Task Intervals NR/L3/SIG/10661 Issue 16 NR/L3/SIG/10663 Issue 7 Signal Maintenance Specifications (SMS) NR/L3/SIG/10663 Issue 8 NR/L3/SIG/10665 Issue 14 Reliability Centred Maintenance of Signalling Equipment NR/L3/SIG/10665 Issue 15 NR/L3/SIG/11231 Issue 10 Signalling Maintenance Testing Handbook (SMTH) NR/L3/SIG/11231 Issue 11 NR/L3/TRK/003 Issue 25 Index of Track Engineering Forms NR/L3/TRK/003 Issue 26 NR/L3/TRK/3406 Issue 1 Installation of Modular S&C NR/L3/TRK/3406 Issue 2 NR/SP/ELP/21074 Issue 2 Overhead Line Equipment Allocation Design for Railway Electrification (formerly RT/E/S/21074) NR/L2/ELP/27715 Issue 2 NR/SP/ELP/27042 Issue 2 The Location and Design of Designated Earth Points for Overhead Line Equipment NR/L2/ELP/27715 Issue 2 NR/L2/ELP/27715 Issue 2 NR/SP/ELP/27204 Issue 2 Specification for the Screening of Signals NR/L2/ELP/27715 Issue 2	NR/L3/NDS/312 Issue 1	National Delivery Service Forms Index	Withdrawn
NR/L3/SIG/10064 Issue 5General Instructions to Staff Working on S&T EquipmentNR/L3/SIG/10064 Issue 6NR/L3/SIG/10661 Issue 15Signalling Maintenance Task IntervalsNR/L3/SIG/10661 Issue 16NR/L3/SIG/10663 Issue 7Signal Maintenance Specifications (SMS)NR/L3/SIG/10663 Issue 8NR/L3/SIG/10665 Issue 14Reliability Centred Maintenance of Signalling EquipmentNR/L3/SIG/10665 Issue 15NR/L3/SIG/11231 Issue 10Signalling Maintenance Testing Handbook (SMTH)NR/L3/SIG/11231 Issue 11NR/L3/TRK/003 Issue 25Index of Track Engineering FormsNR/L3/TRK/003 Issue 26NR/L3/TRK/3406 Issue 1Installation of Modular S&CNR/L3/TRK/3406 Issue 2NR/SP/ELP/21074 Issue 2Overhead Line Equipment Allocation Design for Railway Electrification (formerly RT/E/S/21074)NR/L2/ELP/27715 Issue 2NR/SP/ELP/21078 Issue 2Design of Return Conductor Systems for AC Electrified Lines (formerly RT/E/S/21078)NR/L2/ELP/27715 Issue 2NR/SP/ELP/27042 Issue 2The Location and Design of Designated Earth Points for Overhead Line Equipment (formerly RT/E/C/27042)NR/L2/ELP/27715 Issue 2NR/SP/ELP/27204 Issue 2Specification for the Screening of SignalsNR/L2/ELP/27715 Issue 2	NR/L3/NSC/313 Issue 1	On-Track Machines (OTMs) Driver and Operations Standards Manual	NR/L3/SCO/313 Issue 2
NR/L3/SIG/10661 Issue 15 Signalling Maintenance Task Intervals NR/L3/SIG/10661 Issue 16 NR/L3/SIG/10663 Issue 7 Signal Maintenance Task Intervals NR/L3/SIG/10663 Issue 8 NR/L3/SIG/10665 Issue 14 Reliability Centred Maintenance of Signalling Equipment NR/L3/SIG/10665 Issue 15 NR/L3/SIG/11231 Issue 10 Signalling Maintenance Testing Handbook (SMTH) NR/L3/SIG/10665 Issue 15 NR/L3/SIG/11231 Issue 10 Signalling Maintenance Testing Handbook (SMTH) NR/L3/SIG/11231 Issue 11 NR/L3/TRK/003 Issue 25 Index of Track Engineering Forms NR/L3/TRK/003 Issue 26 NR/L3/TRK/3406 Issue 1 Installation of Modular S&C NR/L3/TRK/3406 Issue 2 NR/SP/ELP/21074 Issue 2 Overhead Line Equipment Allocation Design for Railway Electrification (formerly RT/E/S/21074) NR/L2/ELP/27715 Issue 2 NR/SP/ELP/21078 Issue 2 Design of Return Conductor Systems for AC Electrified Lines (formerly RT/E/S/21078) NR/L2/ELP/27715 Issue 2 NR/SP/ELP/27042 Issue 2 The Location and Design of Designated Earth Points for Overhead Line Equipment (formerly RT/E/C/27042) NR/L2/ELP/27715 Issue 2 NR/SP/ELP/27204 Issue 2 Specification for the Screening of Signals NR/L2/ELP/27715 Issue 2	NR/L3/OPS/045 Issue 02	National Operating Procedures Index	NR/L3/OPS/045 Issue 3
NR/L3/SIG/10663 Issue 7 Signal Maintenance Specifications (SMS) NR/L3/SIG/10663 Issue 8 NR/L3/SIG/10665 Issue 14 Reliability Centred Maintenance of Signalling Equipment NR/L3/SIG/10665 Issue 15 NR/L3/SIG/11231 Issue 10 Signalling Maintenance Testing Handbook (SMTH) NR/L3/SIG/11231 Issue 11 NR/L3/SIG/11231 Issue 25 Index of Track Engineering Forms NR/L3/TRK/003 Issue 26 NR/L3/TRK/3406 Issue 1 Installation of Modular S&C NR/L3/TRK/3406 Issue 2 NR/SP/ELP/21074 Issue 2 Overhead Line Equipment Allocation Design for Railway Electrification (formerly RT/E/S/21074) NR/L2/ELP/27715 Issue 2 NR/SP/ELP/21078 Issue 2 Design of Return Conductor Systems for AC Electrified Lines (formerly RT/E/S/21078) NR/L2/ELP/27715 Issue 2 NR/SP/ELP/27042 Issue 2 The Location and Design of Designated Earth Points for Overhead Line Equipment (formerly RT/E/C/27042) NR/L2/ELP/27715 Issue 2 NR/SP/ELP/27204 Issue 2 Specification for the Screening of Signals NR/L2/ELP/27715 Issue 2	NR/L3/SIG/10064 Issue 5	General Instructions to Staff Working on S&T Equipment	NR/L3/SIG/10064 Issue 6
NR/L3/SIG/10665 Issue 14 Reliability Centred Maintenance of Signalling Equipment NR/L3/SIG/10665 Issue 15 NR/L3/SIG/11231 Issue 10 Signalling Maintenance Testing Handbook (SMTH) NR/L3/SIG/11231 Issue 11 NR/L3/SIG/11231 Issue 25 Index of Track Engineering Forms NR/L3/TRK/003 Issue 26 NR/L3/TRK/3406 Issue 1 Installation of Modular S&C NR/L3/TRK/3406 Issue 2 NR/SP/ELP/21074 Issue 2 Overhead Line Equipment Allocation Design for Railway Electrification (formerly RT/E/S/21074) NR/L2/ELP/27715 Issue 2 NR/SP/ELP/21078 Issue 2 Design of Return Conductor Systems for AC Electrified Lines (formerly RT/E/S/21078) NR/L2/ELP/27715 Issue 2 NR/SP/ELP/27042 Issue 2 The Location and Design of Designated Earth Points for Overhead Line Equipment (formerly RT/E/C/27042) NR/L2/ELP/27715 Issue 2 NR/SP/ELP/27204 Issue 2 Specification for the Screening of Signalls NR/L2/ELP/27715 Issue 2	NR/L3/SIG/10661 Issue 15	Signalling Maintenance Task Intervals	NR/L3/SIG/10661 Issue 16
NR/L3/SIG/11231 Issue 10 Signalling Maintenance Testing Handbook (SMTH) NR/L3/SIG/11231 Issue 11 NR/L3/TRK/003 Issue 25 Index of Track Engineering Forms NR/L3/TRK/003 Issue 26 NR/L3/TRK/3406 Issue 1 Installation of Modular S&C NR/L3/TRK/3406 Issue 2 NR/SP/ELP/21074 Issue 2 Overhead Line Equipment Allocation Design for Railway Electrification (formerly RT/E/S/21074) NR/L2/ELP/27715 Issue 2 NR/SP/ELP/21078 Issue 2 Design of Return Conductor Systems for AC Electrified Lines (formerly RT/E/S/21078) NR/L2/ELP/27715 Issue 2 NR/SP/ELP/27042 Issue 2 The Location and Design of Designated Earth Points for Overhead Line Equipment (formerly RT/E/C/27042) NR/L2/ELP/27715 Issue 2 NR/SP/ELP/27204 Issue 2 Specification for the Screening of Signals NR/L2/ELP/27715 Issue 2	NR/L3/SIG/10663 Issue 7	Signal Maintenance Specifications (SMS)	NR/L3/SIG/10663 Issue 8
NR/L3/TRK/003 Issue 25 Index of Track Engineering Forms NR/L3/TRK/003 Issue 26 NR/L3/TRK/3406 Issue 1 Installation of Modular S&C NR/L3/TRK/3406 Issue 2 NR/SP/ELP/21074 Issue 2 Overhead Line Equipment Allocation Design for Railway Electrification (formerly RT/E/S/21074) NR/L2/ELP/27715 Issue 2 NR/SP/ELP/21078 Issue 2 Design of Return Conductor Systems for AC Electrified Lines (formerly RT/E/S/21078) NR/L2/ELP/27715 Issue 2 NR/SP/ELP/27042 Issue 2 The Location and Design of Designated Earth Points for Overhead Line Equipment (formerly RT/E/C/27042) NR/L2/ELP/27715 Issue 2 NR/SP/ELP/27204 Issue 2 Specification for the Screening of Signals NR/L2/ELP/27715 Issue 2	NR/L3/SIG/10665 Issue 14	Reliability Centred Maintenance of Signalling Equipment	NR/L3/SIG/10665 Issue 15
NR/L3/TRK/3406 Issue 1 Installation of Modular S&C NR/L3/TRK/3406 Issue 2 NR/SP/ELP/21074 Issue 2 Overhead Line Equipment Allocation Design for Railway Electrification (formerly RT/E/S/21074) NR/L2/ELP/27715 Issue 2 NR/SP/ELP/21078 Issue 2 Design of Return Conductor Systems for AC Electrified Lines (formerly RT/E/S/21078) NR/L2/ELP/27715 Issue 2 NR/SP/ELP/27042 Issue 2 The Location and Design of Designated Earth Points for Overhead Line Equipment (formerly RT/E/C/27042) NR/L2/ELP/27715 Issue 2 NR/SP/ELP/27204 Issue 2 Specification for the Screening of Signals NR/L2/ELP/27715 Issue 2	NR/L3/SIG/11231 Issue 10	Signalling Maintenance Testing Handbook (SMTH)	NR/L3/SIG/11231 Issue 11
NR/SP/ELP/21074 Issue 2 Overhead Line Equipment Allocation Design for Railway Electrification (formerly RT/E/S/21074) NR/L2/ELP/27715 Issue 2 NR/SP/ELP/21078 Issue 2 Design of Return Conductor Systems for AC Electrified Lines (formerly RT/E/S/21078) NR/L2/ELP/27715 Issue 2 NR/SP/ELP/27042 Issue 2 The Location and Design of Designated Earth Points for Overhead Line Equipment (formerly RT/E/C/27042) NR/L2/ELP/27715 Issue 2 NR/SP/ELP/27204 Issue 2 Specification for the Screening of Signals NR/L2/ELP/27715 Issue 2	NR/L3/TRK/003 Issue 25	Index of Track Engineering Forms	NR/L3/TRK/003 Issue 26
(formerly RT/E/S/21074) NR/SP/ELP/21078 Issue 2 Design of Return Conductor Systems for AC Electrified Lines (formerly RT/E/S/21078) NR/L2/ELP/27715 Issue 2 NR/SP/ELP/27042 Issue 2 The Location and Design of Designated Earth Points for Overhead Line Equipment (formerly RT/E/C/27042) NR/L2/ELP/27715 Issue 2 NR/SP/ELP/27204 Issue 2 Specification for the Screening of Signals NR/L2/ELP/27715 Issue 2	NR/L3/TRK/3406 Issue 1	Installation of Modular S&C	NR/L3/TRK/3406 Issue 2
NR/SP/ELP/27042 Issue 2 The Location and Design of Designated Earth Points for Overhead Line Equipment (formerly RT/E/C/27042) NR/L2/ELP/27715 Issue 2 NR/SP/ELP/27204 Issue 2 Specification for the Screening of Signals NR/L2/ELP/27715 Issue 2	NR/SP/ELP/21074 Issue 2		NR/L2/ELP/27715 Issue 2
(formerly RT/E/C/27042) Image: Constraint of the screening of Signals NR/SP/ELP/27204 Issue 2 Specification for the Screening of Signals	NR/SP/ELP/21078 Issue 2	Design of Return Conductor Systems for AC Electrified Lines (formerly RT/E/S/21078)	NR/L2/ELP/27715 Issue 2
	NR/SP/ELP/27042 Issue 2		NR/L2/ELP/27715 Issue 2
RT/E/C/11711 Issue 1 RTMS Readiness NR/L2/SIG/11711 Issue 2	NR/SP/ELP/27204 Issue 2	Specification for the Screening of Signals	NR/L2/ELP/27715 Issue 2
	RT/E/C/11711 Issue 1	ERTMS Readiness	NR/L2/SIG/11711 Issue 2

	Historic 06/18	
References	Title	Replaced by/Status
NR/GN/SIG/CAT005 Issue 51	Index of Network Rail Documents Relating to Signalling & Communications Equipment	NR/GN/SIG/CAT005 Issue 52
NR/GN/TRK/7001/TWI2B009 Issue 1	How to Maintain Catchpits	NR/L2/CIV/005/13 Issue 1
NR/GN/TRK/7001/TWI2B011 Issue 1	How to Recognise a Drain Failure	NR/L2/CIV/005 Issue 1
NR/GN/TRK/7001/TWI2B012 Issue 1	How to Maintain Drains	NR/L2/CIV/005/13 Issue 1

References	Title	Replaced by/Status
NR/GN/TRK/7001/TWI2B013 Issue 1	How to Inspect Drainage	NR/L2/CIV/005 Issue 1
NR/GN/TRK/7001/TWI2B014 Issue 1	How to Carry out Flood Warning Inspection	NR/L2/CIV/005 Issue 1
NR/GN/TRK/7001/TWI2B017 Issue 1	How to Maintain Open Drains, Watercourses and Ditches	NR/L2/CIV/005/14 Issue 1
NR/L1/TEL/30093 Issue 3	Telecoms Maintenance	NR/L2/TEL/31002 Issue 5
NR/L2/CPR/306 Issue 2	Disposal of Redundant Railway Assets	NR/L2/SCO/306 Issue 3
NR/L2/ENV/015 Issue 6	Contract Requirements Environment	NR/L2/ENV/015 Issue 7
NR/L2/ERG/003 Issue 5	Management of Fatigue: Control of Working Hours for Staff Undertaking Safety Critical Work	NR/L2/OHS/003 Issue 6
NR/L2/INF/02223 Issue 2	Information Security Classification	NR/L2/INF/02223 Issue 3
NR/L2/MTC/10662 Issue 10	Process for the Implementation of New or Revised Maintenance Regimes Using Reliability Centred Maintenance	NR/L2/MTC/10662 Issue 11
NR/L2/SIG/11201 Issue 10	Signalling Design Handbook	NR/L2/SIG/11201 Issue 11
NR/L2/SIG/3009 Issue 13	Signalling Principles Handbook	NR/L2/SIG/3009 Issue 14
NR/L2/TEL/30127 Issue 3	GSM-R Air Interface Functionality, Availability Management and Compliance Validation	NR/L2/TEL/30127 issue 4
NR/L2/TEL/31002 Issue 4	Maintenance of Telecommunications Equipment	NR/L2/TEL/31002 Issue 5
NR/L2/TRK/038 Issue 5	Track Geometry: Management of Recording and of Immediate and Urgent Actions	NR/L2/TRK/038 Issue 6 RT/D/P/085 Issue 4
NR/L3/CIV/005 Issue 2	Railway Drainage Systems Manual	NR/L2/CIV/005 Issue 1
NR/L3/ENV/044 Issue 3	Track Maintenance, Renewal or Alteration – Used Ballast Handling	NR/L3/ENV/044 Issue 4
NR/L3/INI/CP0046 Issue 2	The Reporting and Investigation of Accidents and Incidents within Investment Projects and Asset Management Works Delivery	NR/L3/OHS/0046 Issue 3
NR/L3/INI/PG115/BIS/002 Issue 2	Corporate KPIs – Generation of the IPI Measures for Investment Projects	NR/L3/INI/P3M/129 Issue 1
NR/L3/MTC/MG0213 Issue 9	Index of Standard Maintenance Forms	NR/L3/MTC/MG0213 Issue 10
NR/L3/MTC/RCS0216 Issue 11	Risk Control Manual	NR/L3/MTC/RCS0216 Issue 12
NR/L3/NSC/311 Issue 2	Engineering and Management Control Arrangements for the National Supply Chain T&RS and OTM Fleet	NR/L3/SCO/311 Issue 3
NR/L3/OPS/045 Issue 3	National Operating Procedures Index	NR/L3/OPS/045 Issue 04
NR/L3/RVE/1006 Issue 1	Technical Audit Procedure for Rail Vehicle Engineering	NR/L3/RMVP/1006 Issue 2
NR/L3/SCO/313 Issue 2	On-Track Machines (OTMs) Driver and Operations Standards Manual	NR/L3/SCO/313 Issue 3
NR/L3/TEL/30090 Issue 3	Specification for the Maintenance of Telecoms Equipment Rooms	NR/L3/TEL/30090 Issue 4
NR/L3/TEL/30181 Issue 1	Telecoms Maintenance Work Instructions	NR/L3/TEL/30181 Issue 2
NR/SP/TEL/30133 Issue 1	Asset Condition Assessment for Telecommunications Equipment	NR/L3/TEL/30133 Issue 2
NR/L3/TRK/002/D08 Issue 1	Piped Drainage and Catchpit Maintenance	NR/L2/CIV/005 Issue 1
NR/L3/TRK/002/D18 Issue 1	Drainage Inspection	NR/L2/CIV/005 Issue 1
NR/SIN/164 Issue 1	Special Inspection of OLE Electrical Sections to Identify Staggered Limits	Closed
NR/SP/OHS/00106 Issue 2	Specialist Risk Assessment - Manual Handling	NR/L2/OHS/00106 Issue 3
RT/D/P/085 Issue 4	Management of Track Faults Found by Track Recording Vehicle	NR/L2/TRK/038 Issue 6

Historic 09/18

References	Title	Replaced by/Status
NR/GN/SIG/14202 Issue 2	Prevention and Mitigation of Overruns – Risk Assessment of Signals	NR/L2/SIG/14201 Issue 3
NR/GN/TRK/7001 Issue 14	Index of Track Work Information Sheets (TWI)	NR/GN/TRK/7001 Issue 15
NR/GN/TRK/8203 Issue 1	NR56V Standardised S & C – Assembly and Maintenance	NR/GN/TRK/8203 Issue 2
NR/L2/CIV/086 Issue 7	Management of Earthworks	NR/L2/CIV/086 Issue 8
NR/L2/CIV/295 Issue 1	Scour Assessment of Bridges, Culverts and Retaining Walls	NR/L2/CIV/295 Issue 2
NR/L2/ELP/21087 Issue 7	Risk Based Maintenance for Overhead Line Electrification Assets	NR/L2/ELP/21087 Issue 8
NR/L2/ELP/27715 Issue 2	Overhead Contact System Design Specification	NR/L2/ELP/27715 Issue 3
NR/L2/ENV/015 Issue 7	Environment and Social Minimum Requirements – Design and Construction	WITHDRAWN
NR/L2/MTC/MG0012 Issue 5	Network Operations [Non-Operations] Briefing Process	NR/L2/MTC/MG0012 Issue 6
NR/L2/MTC/MG0042 Issue 4	The Reporting and Review of Maintenance Compliance Indicators	NR/L2/MTC/MG0042 Issue 5
NR/L2/RSK/001 Issue 1	Enterprise Risk Management	NR/L2/RSK/001 Issue 2
NR/L2/SIG/14201 Issue 2	Prevention and Mitigation of Overruns – Risk Assessment of Signals	NR/L2/SIG/14201 Issue 3
NR/L2/SIG/17002 Issue 25	SSI Applications Manual	NR/L2/SIG/17002 Issue 26
NR/L2/SIG/30009 Issue 13	Signalling Principles Handbook	NR/L2/SIG/30009 Issue 14
NR/L2/TRK/001 Issue 11	Inspection and Maintenance of Permanent Way	NR/L2/TRK/001 Issue 12
NR/L3/CTM/302 Issue 1	Production and Management of Training and Assessment Solutions	NR/L3/CTM/302 Issue 2
NR/L3/ELP/27115 Issue 3	Arrangements for Isolation of the Conductor Rail for Pre-Planned Possessions of the Line	NR/L3/ELP/27115 Issue 4
NR/L3/ELP/27237 Issue 15	Overhead Line Work Instructions	NR/L3/ELP/27237 Issue 16
NR/L3/MTC/MG0180 Issue 2	Production of Compliance Indicator Reports	NR/L3/MTC/MG0180 Issue 3
NR/L3/MTC/MG0213 Issue 10	Index of Standard Maintenance Forms	NR/L3/MTC/MG0213 Issue 11
NR/L3/MTC/MG0221 Issue 4	Network Operations Non-Operations Staff Management Self-Assurance Procedure	NR/L3/MTC/MG0221 Issue 5
NR/L3/MTC/RCS0216 Issue 12	Risk Control Manual	NR/L3/MTC/RCS0216 Issue 13

Issue 110: 01 December 2018 - 01 March 2019 Page 211

Licensee=Network Rail/1121233006, User=Whitaker, Neil Not for Resale, 11/28/2018 06:40:50 MST

References	Title	Replaced by/Status
NR/L3/MTC/SE0117 Issue 3	Planned General Safety Inspections and Site Surveillance	NR/L2/MTC/SE0117 Issue 4
NR/L3/OCS/002 Issue 6	Driving Cab Passes	NR/L3/OPS/002 Issue 7
NR/L3/OPS/045 Issue 4	National Operating Procedures Index	NR/L3/OPS/045 Issue 5
NR/L3/OCS/084 Issue 3	Line Clear Arrangements Following Engineering Works in Axle Counter Areas – Line Clear Verification Process	NR/L3/OPS/084 Issue 4
RT/E/S/40028 Issue 1	Core Maintenance Specification for Traversers	NR/L3/RMVP/40028 Issue 2
RT/E/S/40031 Issue 1	Core Maintenance Specification for Wheeldrops	NR/L3/RMVP/40031 Issue 2
NR/L3/SIG/10064 Issue 6	General Instructions to Staff Working on S&T Equipment	NR/L3/SIG/10064 Issue 7
NR/L3/SIG/10661 Issue 16	Signal Maintenance Task Intervals	NR/L3/SIG/10661 Issue 17
NR/L3/SIG/10663 Issue 8	Signal Maintenance Specifications	NR/L3/SIG/10663 Issue 9
NR/L3/SIG/10665 Issue 15	Reliability Centred Maintenance of Signalling Equipment (RoSE)	NR/L3/SIG/10665 Issue 16
NR/L3/SIG/11231 Issue 11	Signal Maintenance Testing Handbook	NR/L3/SIG/11231 Issue 12
NR/L3/TRK/003 Issue 26	Index of Track Engineering Forms	NR/L3/TRK/003 Issue 27
NR/L3/TRK/3406 Issue 2	Installation of Modular S&C	NR/L3/TRK/3406 Issue 3
NR/TI095 Issue 4	Signal Overrun Risk Assessment	NR/L2/SIG/14201 Issue 3
NR/WI/ELP/3091 Issue E2	DC Electrified Lines Working Instructions	NR/L3/ELP/3091 Issue 4
NR/WI/ELP/27140 Issue 2	Application of Short Circuiting Straps for Conductor Rail Isolations	NR/L3/ELP/27140 Issue 3
RT/E/S/14200 Issue 1 (NT/SP/SIG/14200)	Prevention and Mitigation of Overruns – Risk Assessment Tools	NR/L2/SIG/14201 Issue 3
RT/E/WI/00109 Issue E1	Machine Switch out in Conjunction with the Trial of on Track Maintenance Machines	NR/L3/ELP/3091 Issue 4

Catalogue Index

Catalogue Index

By Reference Number

NR/CAT/STP001 23 NR/CS/CTM/001 39 NR/CS/CTM/001 69 NR/CS/CHV/001 69 NR/CS/OHS/002 119 NR/CS/OHS/005 119 NR/CS/CVIV/001 65 NR/GN/CIV/001 35 NR/GN/CIV/002 35 NR/GN/CIV/163 35 NR/GN/CIV/165 35 NR/GN/CIV/165 35 NR/GN/CIV/166 35 NR/GN/CIV/201 35 NR/GN/CIV/203 35 NR/GN/CIV/204 35 NR/GN/CIV/203 35 NR/GN/CIV/204 36 NR/GN/CIV/205 35 NR/GN/CIV/204 36 NR/GN/CIV/205 35 NR/GN/CIV/204 44 NR/GN/CIV/401 44 NR/GN/ELP/20011 65 NR/GN/ELP/20015 65 NR/GN/ELP/27019 66 NR/GN/ELP/27019 66 NR/GN/ELP/27036 66 NR/GN/ELP/27036 66 NR/GN/ELP/27038 66 NR/GN/ELP/27038
NR/CS/CTM/001
NR/CS/ENV/001 69 NR/CS/OHS/002 119 NR/CS/OHS/005 119 NR/CS/OHS/005 119 NR/CS/OHS/005 119 NR/CS/TEL/30101 165 NR/GN/CIV/001 35 NR/GN/CIV/022 35 NR/GN/CIV/163 35 NR/GN/CIV/164 35 NR/GN/CIV/165 35 NR/GN/CIV/166 35 NR/GN/CIV/202 35 NR/GN/CIV/203 35 NR/GN/CIV/208 36 NR/GN/CIV/208 36 NR/GN/CIV/208 36 NR/GN/CIV/208 36 NR/GN/CIV/208 36 NR/GN/CIV/208 36 NR/GN/CIV/401 44 NR/GN/CIM/402 44 NR/GN/ELP/200015 65 NR/GN/ELP/20015 65 NR/GN/ELP/27019 66 NR/GN/ELP/2702 66 NR/GN/ELP/27036 66 NR/GN/ELP/27043 66 NR/GN/ELP/27043 66
NR/CS/OHS/002 119 NR/CS/CS/OHS/005 119 NR/CS/TEL/30101 165 NR/GN/CIV/001 35 NR/GN/CIV/002 35 NR/GN/CIV/163 35 NR/GN/CIV/165 35 NR/GN/CIV/201 35 NR/GN/CIV/201 35 NR/GN/CIV/203 35 NR/GN/CIV/204 35 NR/GN/CIV/203 35 NR/GN/CIV/204 35 NR/GN/CIV/203 35 NR/GN/CIV/204 36 NR/GN/CIV/205 35 NR/GN/CIV/204 36 NR/GN/CIV/205 35 NR/GN/CIV/204 36 NR/GN/CIV/205 35 NR/GN/CIV/204 44 NR/GN/ELP/20001 65 NR/GN/ELP/20015 65 NR/GN/ELP/27010 65 NR/GN/ELP/27019 66 NR/GN/ELP/2702 66 NR/GN/ELP/2704 66 NR/GN/ELP/2704 66 NR/GN/ELP/2704 66 NR/GN/ELP/2704 66 NR/GN/ELP/2718
NR/CS/TEL/30101 165 NR/GN/CIV/001 35 NR/GN/CIV/002 35 NR/GN/CIV/163 35 NR/GN/CIV/163 35 NR/GN/CIV/165 35 NR/GN/CIV/166 35 NR/GN/CIV/201 35 NR/GN/CIV/202 35 NR/GN/CIV/203 35 NR/GN/CIV/203 35 NR/GN/CIV/203 35 NR/GN/CIV/204 36 NR/GN/CIV/203 35 NR/GN/CIV/204 44 NR/GN/CTM/401 44 NR/GN/CIV/201 65 NR/GN/ELP/200014 65 NR/GN/ELP/20015 65 NR/GN/ELP/2010 65 NR/GN/ELP/27010 65 NR/GN/ELP/27010 65 NR/GN/ELP/27040 66 NR/GN/ELP/27041 66 NR/GN/ELP/27043 66 NR/GN/ELP/27043 66 NR/GN/ELP/27138 66 NR/GN/ELP/27198 67 NR/GN/ELP/27235 67 NR/GN/ELP/27244 NR/GN/ELP/27235
NR/GN/CIV/001
NR/GN/CIV/002 35 NR/GN/CIV/163 35 NR/GN/CIV/163 35 NR/GN/CIV/165 35 NR/GN/CIV/166 35 NR/GN/CIV/161 35 NR/GN/CIV/202 35 NR/GN/CIV/203 35 NR/GN/CIV/203 35 NR/GN/CIV/203 35 NR/GN/CIV/204 36 NR/GN/CIV/203 35 NR/GN/CIV/204 36 NR/GN/CIV/203 35 NR/GN/CIV/204 44 NR/GN/CTM/401 44 NR/GN/CLP/00004 65 NR/GN/ELP/00015 65 NR/GN/ELP/20015 65 NR/GN/ELP/27010 65 NR/GN/ELP/27019 66 NR/GN/ELP/27022 66 NR/GN/ELP/27036 66 NR/GN/ELP/27041 66 NR/GN/ELP/27043 66 NR/GN/ELP/27138 66 NR/GN/ELP/27138 66 NR/GN/ELP/27138 67 NR/GN/ELP/27233 67 NR/GN/ELP/27244 67 NR/GN/E
NR/GN/CIV/025 35 NR/GN/CIV/163 35 NR/GN/CIV/165 35 NR/GN/CIV/166 35 NR/GN/CIV/166 35 NR/GN/CIV/201 35 NR/GN/CIV/202 35 NR/GN/CIV/203 35 NR/GN/CIV/203 35 NR/GN/CIV/204 35 NR/GN/CIV/203 35 NR/GN/CIV/204 36 NR/GN/CIV/208 36 NR/GN/CIV/208 36 NR/GN/CIV/401 44 NR/GN/CTM/402 44 NR/GN/ELP/00011 65 NR/GN/ELP/20015 65 NR/GN/ELP/2015 65 NR/GN/ELP/27010 65 NR/GN/ELP/27019 66 NR/GN/ELP/27020 66 NR/GN/ELP/27036 66 NR/GN/ELP/27041 66 NR/GN/ELP/27043 66 NR/GN/ELP/27138 66 NR/GN/ELP/27138 66 NR/GN/ELP/27235 67 NR/GN/ELP/27235 67 NR/GN/ELP/27244 67 NR/GN/EL
NR/GN/CIV/163 35 NR/GN/CIV/165 35 NR/GN/CIV/166 35 NR/GN/CIV/201 35 NR/GN/CIV/202 35 NR/GN/CIV/202 35 NR/GN/CIV/203 35 NR/GN/CIV/204 35 NR/GN/CIV/205 35 NR/GN/CIV/208 36 NR/GN/CIV/208 36 NR/GN/CIV/201 44 NR/GN/CTM/401 44 NR/GN/CLP/401 44 NR/GN/ELP/00004 65 NR/GN/ELP/00015 65 NR/GN/ELP/2006 65 NR/GN/ELP/27010 65 NR/GN/ELP/27019 66 NR/GN/ELP/27022 66 NR/GN/ELP/27036 66 NR/GN/ELP/27041 66 NR/GN/ELP/27043 66 NR/GN/ELP/27043 66 NR/GN/ELP/27138 66 NR/GN/ELP/27138 67 NR/GN/ELP/27233 67 NR/GN/ELP/27244 67 NR/GN/ELP/27244 67<
NR/GN/CIV/165
NR/GN/CIV/166
NR/GN/CIV/202 35 NR/GN/CIV/203 35 NR/GN/CIV/203 35 NR/GN/CIV/203 36 NR/GN/CIV/208 36 NR/GN/CIV/208 36 NR/GN/CIV/801 36 NR/GN/CIV/401 45 NR/GN/CTM/401 44 NR/GN/CIV/2004 65 NR/GN/ELP/00015 65 NR/GN/ELP/20015 65 NR/GN/ELP/27010 65 NR/GN/ELP/27019 66 NR/GN/ELP/27020 66 NR/GN/ELP/27036 66 NR/GN/ELP/27041 66 NR/GN/ELP/27043 66 NR/GN/ELP/27186 66 NR/GN/ELP/27188 66 NR/GN/ELP/27186 67 NR/GN/ELP/27233 67 NR/GN/ELP/27244 67 NR/GN/ELP/27244 67 NR/GN/ELP/27310 67
NR/GN/CIV/203
NR/GN/CIV/208 36 NR/GN/CIV/801 36 NR/GN/CPR/401 45 NR/GN/CTM/401 44 NR/GN/CTM/402 44 NR/GN/ELP/00004 65 NR/GN/ELP/00015 65 NR/GN/ELP/2006 65 NR/GN/ELP/27010 65 NR/GN/ELP/27019 66 NR/GN/ELP/27020 66 NR/GN/ELP/27036 66 NR/GN/ELP/27040 66 NR/GN/ELP/27043 66 NR/GN/ELP/27043 66 NR/GN/ELP/27186 66 NR/GN/ELP/27188 67 NR/GN/ELP/27235 67 NR/GN/ELP/27236 67 NR/GN/ELP/27138 67 NR/GN/ELP/27138 67 NR/GN/ELP/27138 67 NR/GN/ELP/27235 67 NR/GN/ELP/27235 67 NR/GN/ELP/27244 67 NR/GN/ELP/27247 67 NR/GN/ELP/27310 67
NR/GN/CIV/801 36 NR/GN/CPR/401 45 NR/GN/CTM/401 44 NR/GN/CTM/401 44 NR/GN/CTM/402 44 NR/GN/ELP/00004 65 NR/GN/ELP/00015 65 NR/GN/ELP/20015 65 NR/GN/ELP/2006 65 NR/GN/ELP/27010 65 NR/GN/ELP/27019 66 NR/GN/ELP/27020 66 NR/GN/ELP/27036 66 NR/GN/ELP/27041 66 NR/GN/ELP/27043 66 NR/GN/ELP/27188 66 NR/GN/ELP/27188 67 NR/GN/ELP/27233 67 NR/GN/ELP/27235 67 NR/GN/ELP/27235 67 NR/GN/ELP/27235 67 NR/GN/ELP/27244 67 NR/GN/ELP/27247 67 NR/GN/ELP/27247 67 NR/GN/ELP/27310 67
NR/GN/CPR/401 .45 NR/GN/CTM/401 .44 NR/GN/CTM/402 .44 NR/GN/ELP/00004 .65 NR/GN/ELP/00011 .65 NR/GN/ELP/20015 .65 NR/GN/ELP/20015 .65 NR/GN/ELP/2010 .65 NR/GN/ELP/27010 .65 NR/GN/ELP/27020 .66 NR/GN/ELP/27020 .66 NR/GN/ELP/27036 .66 NR/GN/ELP/27040 .66 NR/GN/ELP/27043 .66 NR/GN/ELP/27138 .66 NR/GN/ELP/27186 .67 NR/GN/ELP/27185 .67 NR/GN/ELP/27233 .67 NR/GN/ELP/27244 .67 NR/GN/ELP/27247 .67 NR/GN/ELP/27310 .67
NR/GN/CTM/402 .44 NR/GN/ELP/00004 .65 NR/GN/ELP/00011 .65 NR/GN/ELP/20015 .65 NR/GN/ELP/24015 .65 NR/GN/ELP/27016 .65 NR/GN/ELP/27019 .66 NR/GN/ELP/27020 .66 NR/GN/ELP/27020 .66 NR/GN/ELP/27036 .66 NR/GN/ELP/27040 .66 NR/GN/ELP/27043 .66 NR/GN/ELP/27186 .66 NR/GN/ELP/27188 .66 NR/GN/ELP/27233 .67 NR/GN/ELP/27244 .67 NR/GN/ELP/27244 .67 NR/GN/ELP/27244 .67 NR/GN/ELP/27247 .67 NR/GN/ELP/27310 .67
NR/GN/ELP/00004 .65 NR/GN/ELP/00011 .65 NR/GN/ELP/00015 .65 NR/GN/ELP/24015 .65 NR/GN/ELP/27006 .65 NR/GN/ELP/27010 .65 NR/GN/ELP/27019 .66 NR/GN/ELP/27020 .66 NR/GN/ELP/27036 .66 NR/GN/ELP/27040 .66 NR/GN/ELP/27043 .66 NR/GN/ELP/27043 .66 NR/GN/ELP/27043 .66 NR/GN/ELP/27043 .66 NR/GN/ELP/27043 .66 NR/GN/ELP/27043 .66 NR/GN/ELP/27045 .67 NR/GN/ELP/27045 .67 NR/GN/ELP/27045 .67 NR/GN/ELP/27045 .67 NR/GN/ELP/27045 .67 NR/GN/ELP/27046 .66 NR/GN/ELP/27186 .66 NR/GN/ELP/27186 .67 NR/GN/ELP/27235 .67 NR/GN/ELP/27244 .67 NR/GN/ELP/27247 .67 NR/GN/ELP/27310 .67
NR/GN/ELP/00011 .65 NR/GN/ELP/00015 .65 NR/GN/ELP/24015 .65 NR/GN/ELP/27006 .65 NR/GN/ELP/27010 .65 NR/GN/ELP/27019 .66 NR/GN/ELP/27020 .66 NR/GN/ELP/27020 .66 NR/GN/ELP/27036 .66 NR/GN/ELP/27040 .66 NR/GN/ELP/27043 .66 NR/GN/ELP/27043 .66 NR/GN/ELP/27138 .66 NR/GN/ELP/27138 .66 NR/GN/ELP/27230 .67 NR/GN/ELP/27235 .67 NR/GN/ELP/27244 .67 NR/GN/ELP/27235 .67 NR/GN/ELP/27236 .67 NR/GN/ELP/27230 .67 NR/GN/ELP/27230 .67 NR/GN/ELP/27235 .67 NR/GN/ELP/27244 .67 NR/GN/ELP/27247 .67 NR/GN/ELP/27310 .67
NR/GN/ELP/00015
NR/GN/ELP/24015
NR/GN/ELP/27006 .65 NR/GN/ELP/27010 .65 NR/GN/ELP/27019 .66 NR/GN/ELP/27020 .66 NR/GN/ELP/27022 .66 NR/GN/ELP/27036 .66 NR/GN/ELP/27040 .66 NR/GN/ELP/27041 .66 NR/GN/ELP/27043 .66 NR/GN/ELP/27138 .66 NR/GN/ELP/27138 .66 NR/GN/ELP/27186 .67 NR/GN/ELP/27230 .67 NR/GN/ELP/27235 .67 NR/GN/ELP/27244 .67 NR/GN/ELP/27247 .67 NR/GN/ELP/27244 .67 NR/GN/ELP/27310 .67
NR/GN/ELP/27010 .65 NR/GN/ELP/27019 .66 NR/GN/ELP/27020 .66 NR/GN/ELP/27022 .66 NR/GN/ELP/27036 .66 NR/GN/ELP/27040 .66 NR/GN/ELP/27041 .66 NR/GN/ELP/27043 .66 NR/GN/ELP/27138 .66 NR/GN/ELP/27138 .66 NR/GN/ELP/27138 .67 NR/GN/ELP/27230 .67 NR/GN/ELP/27235 .67 NR/GN/ELP/27244 .67 NR/GN/ELP/27247 .67 NR/GN/ELP/27247 .67 NR/GN/ELP/27310 .67
NR/GN/ELP/27020
NR/GN/ELP/27022
NR/GN/ELP/27036
NR/GN/ELP/27040 .66 NR/GN/ELP/27041 .66 NR/GN/ELP/27043 .66 NR/GN/ELP/27138 .66 NR/GN/ELP/27138 .66 NR/GN/ELP/27138 .66 NR/GN/ELP/27138 .66 NR/GN/ELP/27138 .67 NR/GN/ELP/27198 .67 NR/GN/ELP/27230 .67 NR/GN/ELP/27235 .67 NR/GN/ELP/27244 .67 NR/GN/ELP/27247 .67 NR/GN/ELP/27310 .67
NR/GN/ELP/27041 .66 NR/GN/ELP/27043 .66 NR/GN/ELP/27138 .66 NR/GN/ELP/27138 .67 NR/GN/ELP/27198 .67 NR/GN/ELP/27198 .67 NR/GN/ELP/27130 .67 NR/GN/ELP/27230 .67 NR/GN/ELP/27235 .67 NR/GN/ELP/27244 .67 NR/GN/ELP/27247 .67 NR/GN/ELP/27310 .67
NR/GN/ELP/27043
NR/GN/ELP/27186
NR/GN/ELP/27198 .67 NR/GN/ELP/27230 .67 NR/GN/ELP/27233 .67 NR/GN/ELP/27235 .67 NR/GN/ELP/27235 .67 NR/GN/ELP/27244 .67 NR/GN/ELP/27247 .67 NR/GN/ELP/27247 .67 NR/GN/ELP/27310 .67
NR/GN/ELP/27230 .67 NR/GN/ELP/27233 .67 NR/GN/ELP/27235 .67 NR/GN/ELP/27244 .67 NR/GN/ELP/27244 .67 NR/GN/ELP/27247 .67 NR/GN/ELP/27310 .67
NR/GN/ELP/27233
NR/GN/ELP/27235
NR/GN/ELP/27244
NR/GN/ELP/27247
NR/GN/ELP/27312
NR/GN/ELP/27313
NR/GN/ELP/27319
NR/GN/ELP/27407
NR/GN/ELP/27415
NR/GN/ELP/2760068
NR/GN/ENV/004
NR/GN/INF/00850
NR/GN/INI/001
NR/GN/MTC/00011
NR/GN/MTC/MG022691
NR/GN/MTC/MG022791
NR/GN/MTC/MG0228
NR/GN/OHS/00150
NR/GN/RMVP/0200
NR/GN/RMVP/27700
NR/GN/SIG/02022155
NR/GN/SIG/02025
NR/GN/SIG/10099
NR/GN/SIG/10670
NR/GN/SIG/17902
NR/GN/SIG/17903
NR/GN/SIG/19002156
NR/GN/SIG/19012156
NR/GN/SIG/19020
NR/GN/SIG/19047156
NR/GN/SIG/19047
NR/GN/SIG/19047156
NR/GN/SIG/19047
NR/GN/SIG/19047 156 NR/GN/SIG/19053 156 NR/GN/SIG/19054 156 NR/GN/SIG/19101 157 NR/GN/SIG/19800 157 NR/GN/SIG/19801 157
NR/GN/SIG/19047 156 NR/GN/SIG/19053 156 NR/GN/SIG/19054 156 NR/GN/SIG/19101 157 NR/GN/SIG/19801 157 NR/GN/SIG/19801 157 NR/GN/SIG/19801 157 NR/GN/SIG/19801 157 NR/GN/SIG/50014 157
NR/GN/SIG/19047 156 NR/GN/SIG/19053 156 NR/GN/SIG/19054 156 NR/GN/SIG/19101 157 NR/GN/SIG/19800 157 NR/GN/SIG/19801 157 NR/GN/SIG/50014 157 NR/GN/SIG/50014 157 NR/GN/SIG/50014 23
NR/GN/SIG/19047 156 NR/GN/SIG/19053 156 NR/GN/SIG/19054 156 NR/GN/SIG/19101 157 NR/GN/SIG/19801 157 NR/GN/SIG/19801 157 NR/GN/SIG/19801 157 NR/GN/SIG/19801 157 NR/GN/SIG/50014 157 NR/GN/SIG/CAT005 23 NR/GN/SIG/CAT006 23
NR/GN/SIG/19047 156 NR/GN/SIG/19053 156 NR/GN/SIG/19054 156 NR/GN/SIG/19101 157 NR/GN/SIG/19800 157 NR/GN/SIG/19801 157 NR/GN/SIG/50014 157 NR/GN/SIG/50014 157 NR/GN/SIG/CAT005 23 NR/GN/SIG/CAT006 23 NR/GN/TEL/30037 178
NR/GN/SIG/19047 156 NR/GN/SIG/19053 156 NR/GN/SIG/19054 156 NR/GN/SIG/19101 157 NR/GN/SIG/19800 157 NR/GN/SIG/19801 157 NR/GN/SIG/19801 157 NR/GN/SIG/50014 157 NR/GN/SIG/CAT005 23 NR/GN/SIG/CAT006 23 NR/GN/TEL/30037 178
NR/GN/SIG/19047 156 NR/GN/SIG/19053 156 NR/GN/SIG/19054 156 NR/GN/SIG/19101 157 NR/GN/SIG/19800 157 NR/GN/SIG/19801 157 NR/GN/SIG/19801 157 NR/GN/SIG/0014 157 NR/GN/SIG/CAT005 23 NR/GN/SIG/CAT006 23 NR/GN/TEL/30037 178 NR/GN/TEL/30137 178 NR/GN/TEL/30138 178
NR/GN/SIG/19047 156 NR/GN/SIG/19053 156 NR/GN/SIG/19054 156 NR/GN/SIG/19101 157 NR/GN/SIG/19800 157 NR/GN/SIG/19801 157 NR/GN/SIG/19801 157 NR/GN/SIG/50014 157 NR/GN/SIG/CAT005 23 NR/GN/SIG/CAT006 23 NR/GN/TEL/30037 178 NR/GN/TEL/30137 178

NR/GN/TEL/31106	
	178
NR/GN/TEL/31109	
NR/GN/TEL/50017	179
NR/GN/TRK/058	
NR/GN/TRK/059	
NR/GN/TRK/060	200
NR/GN/TRK/060/PG	200
NR/GN/TRK/065	200
NR/GN/TRK/7001	200
NR/GN/TRK/8001	
NR/GN/TRK/8203	208
NR/L1/ADG/001	25
NR/L1/AMG/1010	
NR/L1/CIV/032	27
NR/L1/CIV/04	27
NR/L1/CIV/094	
NR/L1/CPR/101	45
NR/L1/CPR/102	45
NR/L1/CPR/103	
NR/L1/ELP/27000	54
NR/L1/ENV/100	69
NR/L1/FIR/100	
NR/L1/HSS/00126	118
NR/L1/INF/02232	. 73
NR/L1/INI/P3M/100	
NR/L1/OHS/051	119
NR/L1/OHS/210	
NR/L1/OPS/010	
NR/L1/OPS/290	106
NR/L1/RMVP/0001	
NR/L1/RSE/30040	
NR/L1/RSK/001	92
NR/L1/SIG/30040	
NR/L1/SIG/50021	
NR/L1/TEL/30029	167
NR/L1/TEL/30092	167
NR/L1/TEL/30099	
NR/L1/TEL/30100	167
NR/L1/TEL/30102	167
NR/L1/TRK/002	184
NR/L1/XNG/100	99
NR/L2/ADG/002	
NR/L2/AMG/02106	163
NR/L2/AMG/1020	163
NR/L2/AMG/1030	163
NR/L2/AMG/1040	
NR/L2/ASR/036	118
NR/L2/CIV/003	
NR/L2/CIV/005	27
	27
NR/L2/CIV/035	
NR/L2/CIV/044	
NR/L2/CIV/044 NR/L2/CIV/072 NR/L2/CIV/073	28 28
NR/L2/CIV/044 NR/L2/CIV/072 NR/L2/CIV/073	28 28
NR/L2/CIV/044 NR/L2/CIV/072 NR/L2/CIV/073 NR/L2/CIV/074	28 28 28
NR/L2/CIV/044 NR/L2/CIV/072 NR/L2/CIV/073 NR/L2/CIV/074 NR/L2/CIV/086	28 28 28 28
NR/L2/CIV/044 NR/L2/CIV/072 NR/L2/CIV/073 NR/L2/CIV/074	28 28 28 28
NR/L2/CIV/044 NR/L2/CIV/072 NR/L2/CIV/073 NR/L2/CIV/074 NR/L2/CIV/076 NR/L2/CIV/074 NR/L2/CIV/086 NR/L2/CIV/140	28 28 28 28 28 28
NR/L2/CIV/044 NR/L2/CIV/072 NR/L2/CIV/073 NR/L2/CIV/074 NR/L2/CIV/076 NR/L2/CIV/078 NR/L2/CIV/1086 NR/L2/CIV/168	28 28 28 28 28 28 30
NR/L2/CIV/044 NR/L2/CIV/072 NR/L2/CIV/073 NR/L2/CIV/074 NR/L2/CIV/086 NR/L2/CIV/1086 NR/L2/CIV/168 NR/L2/CIV/168 NR/L2/CIV/171	28 28 28 28 28 28 30 31
NR/L2/CIV/044 NR/L2/CIV/072 NR/L2/CIV/073 NR/L2/CIV/074 NR/L2/CIV/076 NR/L2/CIV/078 NR/L2/CIV/1086 NR/L2/CIV/168	28 28 28 28 28 28 30 31
NR/L2/CIV/044 NR/L2/CIV/072 NR/L2/CIV/073 NR/L2/CIV/074 NR/L2/CIV/086 NR/L2/CIV/140 NR/L2/CIV/168 NR/L2/CIV/171	
NR/L2/CIV/044 NR/L2/CIV/072 NR/L2/CIV/073 NR/L2/CIV/074 NR/L2/CIV/074 NR/L2/CIV/074 NR/L2/CIV/1086 NR/L2/CIV/140 NR/L2/CIV/168 NR/L2/CIV/171 NR/L2/CIV/171 NR/L2/CIV/171	28 28 28 28 28 30 31 31 31
NR/L2/CIV/044 NR/L2/CIV/072 NR/L2/CIV/073 NR/L2/CIV/074 NR/L2/CIV/074 NR/L2/CIV/0766 NR/L2/CIV/140 NR/L2/CIV/168 NR/L2/CIV/171 NR/L2/CIV/171 NR/L2/CIV/171 NR/L2/CIV/177 NR/L2/CIV/177	28 28 28 28 28 30 31 31 31 31
NR/L2/CIV/044 NR/L2/CIV/072 NR/L2/CIV/073 NR/L2/CIV/074 NR/L2/CIV/074 NR/L2/CIV/074 NR/L2/CIV/1086 NR/L2/CIV/140 NR/L2/CIV/168 NR/L2/CIV/171 NR/L2/CIV/171 NR/L2/CIV/171	28 28 28 28 28 30 31 31 31 31
NR/L2/CIV/044 NR/L2/CIV/072 NR/L2/CIV/073 NR/L2/CIV/074 NR/L2/CIV/074 NR/L2/CIV/0766 NR/L2/CIV/140 NR/L2/CIV/168 NR/L2/CIV/171 NR/L2/CIV/171 NR/L2/CIV/171 NR/L2/CIV/177 NR/L2/CIV/177	
NR/L2/CIV/044 NR/L2/CIV/072 NR/L2/CIV/073 NR/L2/CIV/074 NR/L2/CIV/076 NR/L2/CIV/1086 NR/L2/CIV/168 NR/L2/CIV/168 NR/L2/CIV/171 NR/L2/CIV/172 NR/L2/CIV/172 NR/L2/CIV/172 NR/L2/CIV/295 NR/L2/CIV/295 NR/L2/CPR/201 NR/L2/CPR/302	
NR/L2/CIV/044 NR/L2/CIV/072 NR/L2/CIV/073 NR/L2/CIV/074 NR/L2/CIV/086 NR/L2/CIV/1086 NR/L2/CIV/168 NR/L2/CIV/168 NR/L2/CIV/171 NR/L2/CIV/172 NR/L2/CIV/175 NR/L2/CIV/195 NR/L2/CPR/201 NR/L2/CPR/302 NR/L2/CSG/10072	
NR/L2/CIV/044 NR/L2/CIV/072 NR/L2/CIV/073 NR/L2/CIV/074 NR/L2/CIV/086 NR/L2/CIV/1086 NR/L2/CIV/168 NR/L2/CIV/168 NR/L2/CIV/171 NR/L2/CIV/172 NR/L2/CIV/175 NR/L2/CIV/177 NR/L2/CIV/295 NR/L2/CPR/201 NR/L2/CSG/10072 NR/L2/CSG/STP001	
NR/L2/CIV/044 NR/L2/CIV/072 NR/L2/CIV/073 NR/L2/CIV/074 NR/L2/CIV/086 NR/L2/CIV/1086 NR/L2/CIV/168 NR/L2/CIV/168 NR/L2/CIV/171 NR/L2/CIV/172 NR/L2/CIV/175 NR/L2/CIV/195 NR/L2/CPR/201 NR/L2/CPR/302 NR/L2/CSG/10072	
NR/L2/CIV/044 NR/L2/CIV/072 NR/L2/CIV/073 NR/L2/CIV/074 NR/L2/CIV/074 NR/L2/CIV/174 NR/L2/CIV/186 NR/L2/CIV/168 NR/L2/CIV/171 NR/L2/CIV/172 NR/L2/CIV/175 NR/L2/CIV/177 NR/L2/CIV/175 NR/L2/CIV/176 NR/L2/CIV/177 NR/L2/CIV/295 NR/L2/CPR/201 NR/L2/CPR/302 NR/L2/CSG/STP001 NR/L2/CTM/012	
NR/L2/CIV/044 NR/L2/CIV/072 NR/L2/CIV/073 NR/L2/CIV/074 NR/L2/CIV/074 NR/L2/CIV/074 NR/L2/CIV/1066 NR/L2/CIV/168 NR/L2/CIV/168 NR/L2/CIV/171 NR/L2/CIV/172 NR/L2/CIV/177 NR/L2/CIV/177 NR/L2/CIV/177 NR/L2/CIV/295 NR/L2/CIV/201 NR/L2/CPR/201 NR/L2/CSG/10072 NR/L2/CSG/STP001 NR/L2/CTM/013	
NR/L2/CIV/044 NR/L2/CIV/072 NR/L2/CIV/073 NR/L2/CIV/074 NR/L2/CIV/074 NR/L2/CIV/074 NR/L2/CIV/074 NR/L2/CIV/174 NR/L2/CIV/168 NR/L2/CIV/171 NR/L2/CIV/172 NR/L2/CIV/177 NR/L2/CIV/177 NR/L2/CIV/176 NR/L2/CIV/177 NR/L2/CIV/175 NR/L2/CIV/176 NR/L2/CIV/177 NR/L2/CIV/175 NR/L2/CIV/176 NR/L2/CIV/177 NR/L2/CIV/175 NR/L2/CIV/176 NR/L2/CIV/176 NR/L2/CIV/177 NR/L2/CIV/175 NR/L2/CIV/176 NR/L2/CIV/175 NR/L2/CIM/012 NR/L2/CIM/014	
NR/L2/CIV/044 NR/L2/CIV/072 NR/L2/CIV/073 NR/L2/CIV/074 NR/L2/CIV/074 NR/L2/CIV/074 NR/L2/CIV/1066 NR/L2/CIV/168 NR/L2/CIV/168 NR/L2/CIV/171 NR/L2/CIV/172 NR/L2/CIV/177 NR/L2/CIV/177 NR/L2/CIV/177 NR/L2/CIV/295 NR/L2/CIV/201 NR/L2/CPR/201 NR/L2/CSG/10072 NR/L2/CSG/STP001 NR/L2/CTM/013	
NR/L2/CIV/044 NR/L2/CIV/072 NR/L2/CIV/073 NR/L2/CIV/074 NR/L2/CIV/074 NR/L2/CIV/074 NR/L2/CIV/1086 NR/L2/CIV/168 NR/L2/CIV/168 NR/L2/CIV/171 NR/L2/CIV/172 NR/L2/CIV/175 NR/L2/CIV/176 NR/L2/CIV/177 NR/L2/CIV/295 NR/L2/CPR/201 NR/L2/CPR/302 NR/L2/CSG/10072 NR/L2/CSG/10072 NR/L2/CTM/012 NR/L2/CTM/013 NR/L2/CTM/013 NR/L2/CTM/018	
NR/L2/CIV/044 NR/L2/CIV/072 NR/L2/CIV/073 NR/L2/CIV/074 NR/L2/CIV/086 NR/L2/CIV/1086 NR/L2/CIV/168 NR/L2/CIV/171 NR/L2/CIV/172 NR/L2/CIV/172 NR/L2/CIV/173 NR/L2/CIV/174 NR/L2/CIV/175 NR/L2/CIV/176 NR/L2/CIV/177 NR/L2/CIV/176 NR/L2/CIV/172 NR/L2/CIV/174 NR/L2/CIV/175 NR/L2/CIV/176 NR/L2/CIV/176 NR/L2/CIV/177 NR/L2/CIV/174 NR/L2/CIV/175 NR/L2/CIV/175 NR/L2/CIV/176 NR/L2/CIV/176 NR/L2/CIM/012 NR/L2/CIM/013 NR/L2/CIM/014 NR/L2/CIM/014 NR/L2/CIM/021	
NR/L2/CIV/044 NR/L2/CIV/072 NR/L2/CIV/073 NR/L2/CIV/074 NR/L2/CIV/086 NR/L2/CIV/1086 NR/L2/CIV/168 NR/L2/CIV/171 NR/L2/CIV/172 NR/L2/CIV/172 NR/L2/CIV/173 NR/L2/CIV/174 NR/L2/CIV/175 NR/L2/CIV/177 NR/L2/CIV/177 NR/L2/CPR/201 NR/L2/CPR/201 NR/L2/CPR/302 NR/L2/CSG/STP001 NR/L2/CTM/013 NR/L2/CTM/014 NR/L2/CTM/018 NR/L2/CTM/021	
NR/L2/CIV/044 NR/L2/CIV/072 NR/L2/CIV/073 NR/L2/CIV/074 NR/L2/CIV/086 NR/L2/CIV/1086 NR/L2/CIV/168 NR/L2/CIV/171 NR/L2/CIV/172 NR/L2/CIV/172 NR/L2/CIV/173 NR/L2/CIV/174 NR/L2/CIV/175 NR/L2/CIV/176 NR/L2/CIV/177 NR/L2/CIV/176 NR/L2/CIV/172 NR/L2/CIV/174 NR/L2/CIV/175 NR/L2/CIV/176 NR/L2/CIV/176 NR/L2/CIV/177 NR/L2/CIV/174 NR/L2/CIV/175 NR/L2/CIV/175 NR/L2/CIV/176 NR/L2/CIV/176 NR/L2/CIM/012 NR/L2/CIM/013 NR/L2/CIM/014 NR/L2/CIM/014 NR/L2/CIM/021	
NR/L2/CIV/044 NR/L2/CIV/072 NR/L2/CIV/073 NR/L2/CIV/074 NR/L2/CIV/074 NR/L2/CIV/074 NR/L2/CIV/074 NR/L2/CIV/168 NR/L2/CIV/168 NR/L2/CIV/171 NR/L2/CIV/172 NR/L2/CIV/177 NR/L2/CIV/177 NR/L2/CIV/177 NR/L2/CIV/177 NR/L2/CIV/175 NR/L2/CIV/175 NR/L2/CVPR/201 NR/L2/CCR/302 NR/L2/CCR/10072 NR/L2/CSG/STP001 NR/L2/CTM/013 NR/L2/CTM/014 NR/L2/CTM/018 NR/L2/CTM/021 NR/L2/CTM/025	
NR/L2/CIV/044 NR/L2/CIV/072 NR/L2/CIV/073 NR/L2/CIV/074 NR/L2/CIV/074 NR/L2/CIV/074 NR/L2/CIV/1086 NR/L2/CIV/140 NR/L2/CIV/168 NR/L2/CIV/171 NR/L2/CIV/172 NR/L2/CIV/177 NR/L2/CIV/177 NR/L2/CIV/177 NR/L2/CIV/177 NR/L2/CIV/177 NR/L2/CIV/172 NR/L2/CIV/172 NR/L2/CIV/172 NR/L2/CIV/172 NR/L2/CIV/172 NR/L2/CIV/172 NR/L2/CIV/172 NR/L2/CIV/174 NR/L2/CIV/175 NR/L2/CIV/175 NR/L2/CIV/175 NR/L2/CIV/013 NR/L2/CIV/014 NR/L2/CIV/021 NR/L2/CIV/021 NR/L2/CIV/025 NR/L2/CIV/028	
NR/L2/CIV/044 NR/L2/CIV/072 NR/L2/CIV/073 NR/L2/CIV/074 NR/L2/CIV/074 NR/L2/CIV/074 NR/L2/CIV/074 NR/L2/CIV/1086 NR/L2/CIV/140 NR/L2/CIV/168 NR/L2/CIV/171 NR/L2/CIV/172 NR/L2/CIV/172 NR/L2/CIV/173 NR/L2/CIV/174 NR/L2/CIV/175 NR/L2/CIV/176 NR/L2/CIV/177 NR/L2/CIV/175 NR/L2/CIV/175 NR/L2/CIV/175 NR/L2/CIV/175 NR/L2/CIV/175 NR/L2/CIV/175 NR/L2/CIV/175 NR/L2/CIV/175 NR/L2/CIM/012 NR/L2/CIM/014 NR/L2/CIM/015 NR/L2/CIM/021 NR/L2/CIM/025 NR/L2/CIM/025 NR/L2/CIM/028 NR/L2/CIM/201	
NR/L2/CIV/044 NR/L2/CIV/072 NR/L2/CIV/073 NR/L2/CIV/074 NR/L2/CIV/074 NR/L2/CIV/074 NR/L2/CIV/1086 NR/L2/CIV/140 NR/L2/CIV/168 NR/L2/CIV/171 NR/L2/CIV/172 NR/L2/CIV/177 NR/L2/CIV/177 NR/L2/CIV/177 NR/L2/CIV/177 NR/L2/CIV/177 NR/L2/CIV/172 NR/L2/CIV/172 NR/L2/CIV/172 NR/L2/CIV/172 NR/L2/CIV/172 NR/L2/CIV/172 NR/L2/CIV/172 NR/L2/CIV/174 NR/L2/CIV/175 NR/L2/CIV/175 NR/L2/CIV/175 NR/L2/CIV/013 NR/L2/CIV/014 NR/L2/CIV/021 NR/L2/CIV/021 NR/L2/CIV/025 NR/L2/CIV/028	
NR/L2/CIV/044 NR/L2/CIV/072 NR/L2/CIV/073 NR/L2/CIV/074 NR/L2/CIV/076 NR/L2/CIV/076 NR/L2/CIV/1086 NR/L2/CIV/168 NR/L2/CIV/168 NR/L2/CIV/171 NR/L2/CIV/172 NR/L2/CIV/173 NR/L2/CIV/174 NR/L2/CIV/175 NR/L2/CIV/176 NR/L2/CIV/177 NR/L2/CIV/295 NR/L2/CPR/302 NR/L2/CPR/302 NR/L2/CPR/302 NR/L2/CPR/302 NR/L2/CFM/01072 NR/L2/CTM/012 NR/L2/CTM/013 NR/L2/CTM/014 NR/L2/CTM/021 NR/L2/CTM/022 NR/L2/CTM/025 NR/L2/CTM/028 NR/L2/CTM/021 NR/L2/CTM/021 NR/L2/CTM/021 NR/L2/CTM/021 NR/L2/CTM/021 NR/L2/CTM/021 NR/L2/CTM/021 NR/L2/CTM/021	
NR/L2/CIV/044 NR/L2/CIV/072 NR/L2/CIV/073 NR/L2/CIV/074 NR/L2/CIV/086 NR/L2/CIV/108 NR/L2/CIV/168 NR/L2/CIV/171 NR/L2/CIV/172 NR/L2/CIV/172 NR/L2/CIV/173 NR/L2/CIV/174 NR/L2/CIV/175 NR/L2/CIV/176 NR/L2/CIV/177 NR/L2/CIV/175 NR/L2/CIV/176 NR/L2/CIV/177 NR/L2/CIV/175 NR/L2/CIV/175 NR/L2/CIV/175 NR/L2/CIV/175 NR/L2/CIV/175 NR/L2/CIV/175 NR/L2/CIV/175 NR/L2/CIV/175 NR/L2/CIV/0101 NR/L2/CIM/012 NR/L2/CIM/013 NR/L2/CIM/021 NR/L2/CIM/025 NR/L2/CIM/025 NR/L2/CIM/028 NR/L2/CIM/0201 NR/L2/CIM/0202 NR/L2/CIM/0203 NR/L2/CIM/205	
NR/L2/CIV/044 NR/L2/CIV/072 NR/L2/CIV/073 NR/L2/CIV/074 NR/L2/CIV/074 NR/L2/CIV/074 NR/L2/CIV/106 NR/L2/CIV/140 NR/L2/CIV/168 NR/L2/CIV/171 NR/L2/CIV/172 NR/L2/CIV/177 NR/L2/CIV/177 NR/L2/CIV/177 NR/L2/CIV/173 NR/L2/CIV/175 NR/L2/CVPR/201 NR/L2/CPR/201 NR/L2/CSG/10072 NR/L2/CSG/STP001 NR/L2/CSG/STP001 NR/L2/CTM/012 NR/L2/CTM/013 NR/L2/CTM/014 NR/L2/CTM/021 NR/L2/CTM/025 NR/L2/CTM/025 NR/L2/CTM/025 NR/L2/CTM/026 NR/L2/CTM/205 NR/L2/CTM/205 NR/L2/CTM/205 NR/L2/CTM/205 NR/L2/CTM/206	
NR/L2/CIV/044 NR/L2/CIV/072 NR/L2/CIV/073 NR/L2/CIV/074 NR/L2/CIV/086 NR/L2/CIV/108 NR/L2/CIV/168 NR/L2/CIV/171 NR/L2/CIV/172 NR/L2/CIV/172 NR/L2/CIV/173 NR/L2/CIV/174 NR/L2/CIV/175 NR/L2/CIV/176 NR/L2/CIV/177 NR/L2/CIV/175 NR/L2/CIV/176 NR/L2/CIV/177 NR/L2/CIV/175 NR/L2/CIV/175 NR/L2/CIV/175 NR/L2/CIV/175 NR/L2/CIV/175 NR/L2/CIV/175 NR/L2/CIV/175 NR/L2/CIV/175 NR/L2/CIV/0101 NR/L2/CIM/012 NR/L2/CIM/013 NR/L2/CIM/021 NR/L2/CIM/025 NR/L2/CIM/025 NR/L2/CIM/028 NR/L2/CIM/0201 NR/L2/CIM/0202 NR/L2/CIM/0203 NR/L2/CIM/205	
NR/L2/CIV/044 NR/L2/CIV/072 NR/L2/CIV/073 NR/L2/CIV/074 NR/L2/CIV/074 NR/L2/CIV/074 NR/L2/CIV/106 NR/L2/CIV/140 NR/L2/CIV/168 NR/L2/CIV/171 NR/L2/CIV/172 NR/L2/CIV/177 NR/L2/CIV/177 NR/L2/CIV/177 NR/L2/CIV/177 NR/L2/CIV/177 NR/L2/CIV/176 NR/L2/CIV/177 NR/L2/CIV/172 NR/L2/CIV/172 NR/L2/CIV/172 NR/L2/CIV/172 NR/L2/CIV/172 NR/L2/CIV/172 NR/L2/CIV/172 NR/L2/CIV/172 NR/L2/CCM/012 NR/L2/CTM/013 NR/L2/CTM/014 NR/L2/CTM/025 NR/L2/CTM/028 NR/L2/CTM/028 NR/L2/CTM/0201 NR/L2/CTM/202 NR/L2/CTM/205 NR/L2/CTM/205 NR/L2/CTM/206 NR/L2/CTM/207	
NR/L2/CIV/044 NR/L2/CIV/072 NR/L2/CIV/073 NR/L2/CIV/074 NR/L2/CIV/074 NR/L2/CIV/074 NR/L2/CIV/1086 NR/L2/CIV/140 NR/L2/CIV/168 NR/L2/CIV/171 NR/L2/CIV/172 NR/L2/CIV/177 NR/L2/CIV/172 NR/L2/CIV/173 NR/L2/CIV/174 NR/L2/CIV/175 NR/L2/CIV/176 NR/L2/CIV/177 NR/L2/CIV/175 NR/L2/CIV/175 NR/L2/CIV/175 NR/L2/CIV/175 NR/L2/CIV/175 NR/L2/CIV/175 NR/L2/CIV/175 NR/L2/CIV/175 NR/L2/CTM/012 NR/L2/CTM/014 NR/L2/CTM/021 NR/L2/CTM/025 NR/L2/CTM/028 NR/L2/CTM/202 NR/L2/CTM/202 NR/L2/CTM/204 NR/L2/CTM/205 NR/L2/CTM/206 NR/L2/CTM/206 NR/L2/CTM/207 NR/L2/CTM/209	
NR/L2/CIV/044 NR/L2/CIV/072 NR/L2/CIV/073 NR/L2/CIV/074 NR/L2/CIV/074 NR/L2/CIV/074 NR/L2/CIV/1086 NR/L2/CIV/140 NR/L2/CIV/168 NR/L2/CIV/171 NR/L2/CIV/172 NR/L2/CIV/172 NR/L2/CIV/173 NR/L2/CIV/174 NR/L2/CIV/175 NR/L2/CIV/176 NR/L2/CIV/177 NR/L2/CIV/295 NR/L2/CPR/302 NR/L2/CPR/302 NR/L2/CCR/302 NR/L2/CCR/0072 NR/L2/CCR/0072 NR/L2/CCR/0013 NR/L2/CTM/013 NR/L2/CTM/014 NR/L2/CTM/025 NR/L2/CTM/025 NR/L2/CTM/025 NR/L2/CTM/205 NR/L2/CTM/205 NR/L2/CTM/205 NR/L2/CTM/205 NR/L2/CTM/206 NR/L2/CTM/207 NR/L2/CTM/208 NR/L2/CTM/209 NR/L2/CTM/209 NR/L2/CTM/220	
NR/L2/CIV/044 NR/L2/CIV/072 NR/L2/CIV/073 NR/L2/CIV/074 NR/L2/CIV/074 NR/L2/CIV/074 NR/L2/CIV/1086 NR/L2/CIV/174 NR/L2/CIV/174 NR/L2/CIV/174 NR/L2/CIV/174 NR/L2/CIV/176 NR/L2/CIV/177 NR/L2/CIV/177 NR/L2/CIV/177 NR/L2/CIV/177 NR/L2/CIV/175 NR/L2/CIV/176 NR/L2/CIV/177 NR/L2/CIV/175 NR/L2/CIV/176 NR/L2/CIV/177 NR/L2/CIV/175 NR/L2/CIV/175 NR/L2/CIV/175 NR/L2/CIV/175 NR/L2/CSG/STP001 NR/L2/CTM/012 NR/L2/CTM/014 NR/L2/CTM/021 NR/L2/CTM/025 NR/L2/CTM/025 NR/L2/CTM/202 NR/L2/CTM/202 NR/L2/CTM/204 NR/L2/CTM/205 NR/L2/CTM/206 NR/L2/CTM/206 NR/L2/CTM/207 NR/L2/CTM/209	
NR/L2/CIV/044 NR/L2/CIV/072 NR/L2/CIV/073 NR/L2/CIV/074 NR/L2/CIV/076 NR/L2/CIV/074 NR/L2/CIV/1086 NR/L2/CIV/140 NR/L2/CIV/168 NR/L2/CIV/171 NR/L2/CIV/172 NR/L2/CIV/173 NR/L2/CIV/174 NR/L2/CIV/175 NR/L2/CIV/176 NR/L2/CIV/177 NR/L2/CIV/175 NR/L2/CIV/295 NR/L2/CPR/302 NR/L2/CPR/302 NR/L2/CPR/302 NR/L2/CPR/302 NR/L2/CPR/302 NR/L2/CCM/01072 NR/L2/CTM/012 NR/L2/CTM/013 NR/L2/CTM/014 NR/L2/CTM/025 NR/L2/CTM/025 NR/L2/CTM/026 NR/L2/CTM/201 NR/L2/CTM/205 NR/L2/CTM/205 NR/L2/CTM/206 NR/L2/CTM/207 NR/L2/CTM/208 NR/L2/CTM/209 NR/L2/CTM/220 NR/L2/CTM/220 NR/L2/CTM/220 NR/L2/CTM/220 <tr td=""> NR/L2/CTM/220</tr>	
NR/L2/CIV/044 NR/L2/CIV/072 NR/L2/CIV/073 NR/L2/CIV/074 NR/L2/CIV/074 NR/L2/CIV/074 NR/L2/CIV/074 NR/L2/CIV/168 NR/L2/CIV/168 NR/L2/CIV/171 NR/L2/CIV/172 NR/L2/CIV/175 NR/L2/CIV/177 NR/L2/CIV/175 NR/L2/CIV/175 NR/L2/CIV/175 NR/L2/CIV/175 NR/L2/CVPR/201 NR/L2/CCR/302 NR/L2/CSG/STP001 NR/L2/CSG/STP001 NR/L2/CTM/012 NR/L2/CTM/013 NR/L2/CTM/014 NR/L2/CTM/025 NR/L2/CTM/028 NR/L2/CTM/028 NR/L2/CTM/028 NR/L2/CTM/202 NR/L2/CTM/204 NR/L2/CTM/205 NR/L2/CTM/206 NR/L2/CTM/207 NR/L2/CTM/208 NR/L2/CTM/209 NR/L2/CTM/220 NR/L2/CTM/222 NR/L2/CTM/223	
NR/L2/CIV/044 NR/L2/CIV/072 NR/L2/CIV/073 NR/L2/CIV/074 NR/L2/CIV/076 NR/L2/CIV/076 NR/L2/CIV/140 NR/L2/CIV/168 NR/L2/CIV/171 NR/L2/CIV/172 NR/L2/CIV/177 NR/L2/CIV/177 NR/L2/CIV/177 NR/L2/CIV/177 NR/L2/CIV/177 NR/L2/CIV/177 NR/L2/CIV/177 NR/L2/CVPR/201 NR/L2/CVPR/302 NR/L2/CVPR/302 NR/L2/CCR/0072 NR/L2/CCM/01072 NR/L2/CCM/013 NR/L2/CTM/014 NR/L2/CTM/018 NR/L2/CTM/025 NR/L2/CTM/026 NR/L2/CTM/025 NR/L2/CTM/201 NR/L2/CTM/205 NR/L2/CTM/205 NR/L2/CTM/206 NR/L2/CTM/206 NR/L2/CTM/207 NR/L2/CTM/208 NR/L2/CTM/209 NR/L2/CTM/222 NR/L2/CTM/223 NR/L2/CTM/229	
NR/L2/CIV/044 NR/L2/CIV/072 NR/L2/CIV/073 NR/L2/CIV/074 NR/L2/CIV/074 NR/L2/CIV/1086 NR/L2/CIV/140 NR/L2/CIV/168 NR/L2/CIV/171 NR/L2/CIV/172 NR/L2/CIV/173 NR/L2/CIV/174 NR/L2/CIV/174 NR/L2/CIV/174 NR/L2/CIV/175 NR/L2/CIV/176 NR/L2/CIV/177 NR/L2/CIV/175 NR/L2/CIV/176 NR/L2/CIV/177 NR/L2/CIV/175 NR/L2/CIV/175 NR/L2/CIV/176 NR/L2/CIV/175 NR/L2/CIV/175 NR/L2/CSG/10072 NR/L2/CSG/STP001 NR/L2/CTM/012 NR/L2/CTM/013 NR/L2/CTM/021 NR/L2/CTM/021 NR/L2/CTM/022 NR/L2/CTM/025 NR/L2/CTM/202 NR/L2/CTM/204 NR/L2/CTM/205 NR/L2/CTM/206 NR/L2/CTM/209 NR/L2/CTM/220 NR/L2/CTM/223 NR/L2/CTM/223 NR/L2/CTM/224	
NR/L2/CIV/044 NR/L2/CIV/072 NR/L2/CIV/073 NR/L2/CIV/074 NR/L2/CIV/076 NR/L2/CIV/076 NR/L2/CIV/140 NR/L2/CIV/168 NR/L2/CIV/171 NR/L2/CIV/172 NR/L2/CIV/177 NR/L2/CIV/177 NR/L2/CIV/177 NR/L2/CIV/177 NR/L2/CIV/177 NR/L2/CIV/177 NR/L2/CIV/177 NR/L2/CVPR/201 NR/L2/CVPR/302 NR/L2/CVPR/302 NR/L2/CCR/0072 NR/L2/CCM/01072 NR/L2/CCM/013 NR/L2/CTM/014 NR/L2/CTM/018 NR/L2/CTM/025 NR/L2/CTM/026 NR/L2/CTM/025 NR/L2/CTM/201 NR/L2/CTM/205 NR/L2/CTM/205 NR/L2/CTM/206 NR/L2/CTM/206 NR/L2/CTM/207 NR/L2/CTM/208 NR/L2/CTM/209 NR/L2/CTM/222 NR/L2/CTM/223 NR/L2/CTM/229	
NR/L2/CIV/044 NR/L2/CIV/072 NR/L2/CIV/073 NR/L2/CIV/074 NR/L2/CIV/074 NR/L2/CIV/1086 NR/L2/CIV/140 NR/L2/CIV/168 NR/L2/CIV/171 NR/L2/CIV/172 NR/L2/CIV/173 NR/L2/CIV/174 NR/L2/CIV/174 NR/L2/CIV/174 NR/L2/CIV/174 NR/L2/CIV/175 NR/L2/CIV/176 NR/L2/CIV/177 NR/L2/CIV/172 NR/L2/CIV/172 NR/L2/CIV/174 NR/L2/CIV/175 NR/L2/CIV/176 NR/L2/CCR/302 NR/L2/CCR/001 NR/L2/CTM/012 NR/L2/CTM/013 NR/L2/CTM/014 NR/L2/CTM/025 NR/L2/CTM/025 NR/L2/CTM/025 NR/L2/CTM/026 NR/L2/CTM/206 NR/L2/CTM/206 NR/L2/CTM/206 NR/L2/CTM/220 NR/L2/CTM/220 NR/L2/CTM/220 NR/L2/CTM/220 NR/L2/CTM/229 NR/L2/CTM/229 NR/L2/CTM/229 <t< td=""><td></td></t<>	
NR/L2/CIV/044 NR/L2/CIV/072 NR/L2/CIV/073 NR/L2/CIV/074 NR/L2/CIV/074 NR/L2/CIV/1086 NR/L2/CIV/140 NR/L2/CIV/168 NR/L2/CIV/171 NR/L2/CIV/172 NR/L2/CIV/173 NR/L2/CIV/174 NR/L2/CIV/174 NR/L2/CIV/174 NR/L2/CIV/175 NR/L2/CIV/176 NR/L2/CIV/177 NR/L2/CIV/175 NR/L2/CIV/176 NR/L2/CIV/177 NR/L2/CIV/175 NR/L2/CIV/175 NR/L2/CIV/176 NR/L2/CIV/175 NR/L2/CIV/175 NR/L2/CSG/10072 NR/L2/CSG/STP001 NR/L2/CTM/012 NR/L2/CTM/013 NR/L2/CTM/021 NR/L2/CTM/021 NR/L2/CTM/022 NR/L2/CTM/025 NR/L2/CTM/202 NR/L2/CTM/204 NR/L2/CTM/205 NR/L2/CTM/206 NR/L2/CTM/209 NR/L2/CTM/220 NR/L2/CTM/223 NR/L2/CTM/223 NR/L2/CTM/224	

NR/L2/ELP/21087	54
NR/L2/ELP/21120	
NR/L2/ELP/21131	55
NR/L2/ELP/24011	
NR/L2/ELP/24013	
NR/L2/ELP/25001	
NR/L2/ELP/27009	55
NR/L2/ELP/27032	57
NR/L2/ELP/27212	
NR/L2/ELP/27213	
NR/L2/ELP/27214	57
NR/L2/ELP/27229	57
NR/L2/ELP/27238	
NR/L2/ELP/27239	
NR/L2/ELP/27275	58
NR/L2/ELP/27307	58
NR/L2/ELP/27311	
NR/L2/ELP/27314	
NR/L2/ELP/27320	59
NR/L2/ELP/27325	59
NR/L2/ELP/27400	
NR/L2/ELP/27401	
NR/L2/ELP/27402	59
NR/L2/ELP/27411	
NR/L2/ELP/27428	50
NR/L2/ELP/27500	
NR/L2/ELP/27550	
NR/L2/ELP/27715	60
NR/L2/ELP/27730	
NR/L2/ELP/40045	
NR/L2/ELP/40068	60
NR/L2/ELP/40069	60
NR/L2/ENV/050	
NR/L2/ENV/115	
NR/L2/ERG/24020	
NR/L2/HAM/02201	163
NR/L2/HSS/020	
NR/L2/INF/02018	
NR/L2/INF/02202	73
NR/L2/INF/02203	73
NR/L2/INF/02220	
NR/L2/INF/02223	
NR/L2/INF/02223 NR/L2/INF/02230	
	73
NR/L2/INF/02230 NR/L2/INF/02237	73 73
NR/L2/INF/02230	73 73 74
NR/L2/INF/02230	73 73 74 93
NR/L2/INF/02230 NR/L2/INF/02237 NR/L2/INF/02242 NR/L2/INF/02009 NR/L2/INI/CP0043	73 73 74 93 93
NR/L2/INF/02230	73 73 74 93 93
NR/L2/INF/02230 NR/L2/INF/02237 NR/L2/INF/02242 NR/L2/INI/02009 NR/L2/INI/CP0043 NR/L2/INI/CP0061	73 73 74 93 93 93
NR/L2/INF/02230	73 73 74 93 93 93 93 94
NR/L2/INF/02230	73 73 74 93 93 93 94 94
NR/L2/INF/02230	73 73 74 93 93 93 94 94 94
NR/L2/INF/02230	73 73 74 93 93 93 94 94 94
NR/L2/INF/02230 NR/L2/INF/02237 NR/L2/INF/02242 NR/L2/INI/02009 NR/L2/INI/CP0043 NR/L2/INI/CP0061 NR/L2/INI/CP0070 NR/L2/INI/CP0075 NR/L2/INI/CP0091 NR/L2/INI/CP0075 NR/L2/INI/CP0071	73 74 93 93 93 94 94 94 94 94
NR/L2/INF/02230 NR/L2/INF/02237 NR/L2/INF/02242 NR/L2/INI/02009 NR/L2/INI/CP0043 NR/L2/INI/CP0061 NR/L2/INI/CP0070 NR/L2/INI/CP0075 NR/L2/INI/CP0091 NR/L2/INI/CP0075 NR/L2/INI/CP0091 NR/L2/INI/CP0075 NR/L2/INI/CP1/CP0091 NR/L2/INI/P3M/101 NR/L2/INI/P3M/102	73 74 93 93 93 94 94 94 94 94 94 94
NR/L2/INF/02230 NR/L2/INF/02237 NR/L2/INF/02242 NR/L2/INI/02009 NR/L2/INI/CP0043 NR/L2/INI/CP0061 NR/L2/INI/CP0070 NR/L2/INI/CP0075 NR/L2/INI/CP0091 NR/L2/INI/CP0075 NR/L2/INI/CP0091 NR/L2/INI/CP0075 NR/L2/INI/P3M/101 NR/L2/INI/P3M/102 NR/L2/INI/P3M/104	73 74 93 93 93 94 94 94 94 94 94 94 94
NR/L2/INF/02230 NR/L2/INF/02237 NR/L2/INF/02242 NR/L2/INI/02009 NR/L2/INI/CP0043 NR/L2/INI/CP0061 NR/L2/INI/CP0070 NR/L2/INI/CP0075 NR/L2/INI/CP0075 NR/L2/INI/P3M/101 NR/L2/INI/P3M/104 NR/L2/INI/P3M/105	73 74 93 93 93 94 94 94 94 94 94 94 94
NR/L2/INF/02230 NR/L2/INF/02237 NR/L2/INF/02242 NR/L2/INI/02009 NR/L2/INI/CP0043 NR/L2/INI/CP0061 NR/L2/INI/CP0070 NR/L2/INI/CP0075 NR/L2/INI/CP0091 NR/L2/INI/CP0075 NR/L2/INI/CP0091 NR/L2/INI/CP0075 NR/L2/INI/P3M/101 NR/L2/INI/P3M/102 NR/L2/INI/P3M/104	73 74 93 93 93 94 94 94 94 94 94 94 94
NR/L2/INF/02230 NR/L2/INF/02237 NR/L2/INF/02242 NR/L2/INI/C0009 NR/L2/INI/CP0043 NR/L2/INI/CP0061 NR/L2/INI/CP0070 NR/L2/INI/CP0075 NR/L2/INI/CP0075 NR/L2/INI/P3M/101 NR/L2/INI/P3M/102 NR/L2/INI/P3M/105 NR/L2/INI/P3M/105	73 74 93 93 94 94 94 94 94 94 94 94 94 94
NR/L2/INF/02230 NR/L2/INF/02237 NR/L2/INF/02242 NR/L2/INI/C0009 NR/L2/INI/CP0043 NR/L2/INI/CP0061 NR/L2/INI/CP0070 NR/L2/INI/CP0075 NR/L2/INI/CP0075 NR/L2/INI/CP0075 NR/L2/INI/CP0075 NR/L2/INI/P3M/101 NR/L2/INI/P3M/102 NR/L2/INI/P3M/104 NR/L2/INI/P3M/105 NR/L2/INI/P3M/105 NR/L2/INI/P3M/105 NR/L2/INI/P3M/105 NR/L2/INI/P3M/105 NR/L2/INI/P3M/105	73 74 93 93 94 94 94 94 94 94 94 94 94 94 94 94 94 94 94 94
NR/L2/INF/02230 NR/L2/INF/02237 NR/L2/INF/02242 NR/L2/INI/02009 NR/L2/INI/CP0043 NR/L2/INI/CP0043 NR/L2/INI/CP0061 NR/L2/INI/CP0075 NR/L2/INI/CP0075 NR/L2/INI/CP1/CP0091 NR/L2/INI/P3M/101 NR/L2/INI/P3M/102 NR/L2/INI/P3M/104 NR/L2/INI/P3M/105 NR/L2/INI/PG114 NR/L2/INV/002 NR/L2/INTC/006	73 74 93 93 93 94 94 94 94 94 94 94 94 94 94 94 94 94 94 94
NR/L2/INF/02230 NR/L2/INF/02237 NR/L2/INF/02242 NR/L2/INI/02009 NR/L2/INI/CP0043 NR/L2/INI/CP0043 NR/L2/INI/CP0070 NR/L2/INI/CP0075 NR/L2/INI/CP0091 NR/L2/INI/CP0075 NR/L2/INI/CP0075 NR/L2/INI/CP0075 NR/L2/INI/PDT/CP0091 NR/L2/INI/P3M/101 NR/L2/INI/P3M/102 NR/L2/INI/P3M/104 NR/L2/INI/P3M/105 NR/L2/INI/P3M/105 NR/L2/INI/P0114 NR/L2/INI/P02 NR/L2/INI/C002 NR/L2/INI/C006 NR/L2/IMTC/02020	73 73 74 93 93 94 94 94 94 94 94 94 94 94 94 94 94 94 94 94 94 94 94
NR/L2/INF/02230 NR/L2/INF/02237 NR/L2/INF/02242 NR/L2/INI/02009 NR/L2/INI/CP0043 NR/L2/INI/CP0061 NR/L2/INI/CP0075 NR/L2/INI/CP0075 NR/L2/INI/CP0075 NR/L2/INI/CP0075 NR/L2/INI/CP0075 NR/L2/INI/P3M/101 NR/L2/INI/P3M/102 NR/L2/INI/P3M/104 NR/L2/INI/P3M/105 NR/L2/INI/PG114 NR/L2/INI/C006 NR/L2/INTC/006 NR/L2/INTC/02020 NR/L2/INTC/0289	73 74 93 93 94 94 94 94 94 94 94 94 94 94 94 94 94 94 94 94
NR/L2/INF/02230 NR/L2/INF/02237 NR/L2/INF/02242 NR/L2/INI/02009 NR/L2/INI/CP0043 NR/L2/INI/CP0043 NR/L2/INI/CP0070 NR/L2/INI/CP0075 NR/L2/INI/CP0091 NR/L2/INI/CP0075 NR/L2/INI/CP0075 NR/L2/INI/CP0075 NR/L2/INI/PDT/CP0091 NR/L2/INI/P3M/101 NR/L2/INI/P3M/102 NR/L2/INI/P3M/104 NR/L2/INI/P3M/105 NR/L2/INI/P3M/105 NR/L2/INI/P0114 NR/L2/INI/P02 NR/L2/INI/C002 NR/L2/INI/C006 NR/L2/IMTC/02020	73 74 93 93 94 94 94 94 94 94 94 94 94 94 94 94 94 94 94 94
NR/L2/INF/02230 NR/L2/INF/02237 NR/L2/INF/02242 NR/L2/INI/02009 NR/L2/INI/CP0043 NR/L2/INI/CP0061 NR/L2/INI/CP0075 NR/L2/INI/CP0075 NR/L2/INI/CP0075 NR/L2/INI/CP0075 NR/L2/INI/P3M/101 NR/L2/INI/P3M/102 NR/L2/INI/P3M/104 NR/L2/INI/P3M/105 NR/L2/INI/PG114 NR/L2/INI/C006 NR/L2/INTC/006 NR/L2/INTC/02020 NR/L2/INTC/062	73 74 93 93 94 94 94 94 94 94 94 94 94 94 94 94 94 94 94 94 94 94 94
NR/L2/INF/02230 NR/L2/INF/02237 NR/L2/INF/02242 NR/L2/INI/02009 NR/L2/INI/CP0043 NR/L2/INI/CP0061 NR/L2/INI/CP0070 NR/L2/INI/CP0075 NR/L2/INI/CP0075 NR/L2/INI/CP0075 NR/L2/INI/CP0075 NR/L2/INI/P3M/101 NR/L2/INI/P3M/102 NR/L2/INI/P3M/105 NR/L2/INI/P3M/105 NR/L2/INI/P3M/105 NR/L2/INI/PG114 NR/L2/INI/C002 NR/L2/INTC/006 NR/L2/INTC/0068 NR/L2/INTC/10662 NR/L2/INTC/10218	73 74 93 93 94 94 94 94 94 94 94 94 94 94 94 94 94 94 94 94 94 94
NR/L2/INF/02230 NR/L2/INF/02237 NR/L2/INF/02242 NR/L2/INI/02009 NR/L2/INI/CP0043 NR/L2/INI/CP0061 NR/L2/INI/CP0075 NR/L2/INI/CP0075 NR/L2/INI/CP0075 NR/L2/INI/CP0075 NR/L2/INI/CP0075 NR/L2/INI/CP0075 NR/L2/INI/P3M/101 NR/L2/INI/P3M/102 NR/L2/INI/P3M/104 NR/L2/INI/P3M/105 NR/L2/INTC/0066 NR/L2/MTC/10662 NR/L2/MTC/I06218 NR/L2/MTC/MG0012	73 74 93 93 94 94 94 94 94 94 94 94 94 94 94 94 76 76 76 76
NR/L2/INF/02230 NR/L2/INF/02237 NR/L2/INF/02242 NR/L2/INI/C0009 NR/L2/INI/CP0043 NR/L2/INI/CP0061 NR/L2/INI/CP0070 NR/L2/INI/CP0075 NR/L2/INI/CP0075 NR/L2/INI/CP0091 NR/L2/INI/CP0075 NR/L2/INI/CP0075 NR/L2/INI/P3M/101 NR/L2/INI/P3M/102 NR/L2/INI/P3M/104 NR/L2/INI/P3M/105 NR/L2/INI/P3M/105 NR/L2/INI/P3M/105 NR/L2/INI/P3M/105 NR/L2/INI/P3M/105 NR/L2/INI/P3M/105 NR/L2/INI/P3M/105 NR/L2/INI/P3M/105 NR/L2/INI/P3M/105 NR/L2/INTC/00200 NR/L2/INTC/0066 NR/L2/INTC/0089 NR/L2/INTC/I0618 NR/L2/INTC/I0218 NR/L2/INTC/I0218 NR/L2/INTC/IMG0012 NR/L2/INTC/IMG0042	73 74 93 93 94 94 94 94 94 94 94 94 94 94 94 94 94 76 76 76 76
NR/L2/INF/02230 NR/L2/INF/02237 NR/L2/INF/02242 NR/L2/INI/02009 NR/L2/INI/CP0043 NR/L2/INI/CP0061 NR/L2/INI/CP0075 NR/L2/INI/CP0075 NR/L2/INI/CP0075 NR/L2/INI/CP0075 NR/L2/INI/CP0075 NR/L2/INI/CP0075 NR/L2/INI/P3M/101 NR/L2/INI/P3M/102 NR/L2/INI/P3M/104 NR/L2/INI/P3M/105 NR/L2/INTC/0066 NR/L2/MTC/10662 NR/L2/MTC/I06218 NR/L2/MTC/MG0012	73 74 93 93 94 94 94 94 94 94 94 94 94 94 94 94 94 76 76 76 76
NR/L2/INF/02230 NR/L2/INF/02237 NR/L2/INF/02242 NR/L2/INI/02009 NR/L2/INI/CP0043 NR/L2/INI/CP0043 NR/L2/INI/CP0061 NR/L2/INI/CP0070 NR/L2/INI/CP0075 NR/L2/INI/CP0075 NR/L2/INI/CP0076 NR/L2/INI/CP0075 NR/L2/INI/P3M/101 NR/L2/INI/P3M/102 NR/L2/INI/P3M/104 NR/L2/INI/P3M/105 NR/L2/INI/P3M/105 NR/L2/INI/P3M/104 NR/L2/INI/P3M/105 NR/L2/INI/P3M/105 NR/L2/INI/P3M/105 NR/L2/INI/P3M/105 NR/L2/INI/P3M/105 NR/L2/INI/P3M/105 NR/L2/INTC/006 NR/L2/INTC/006 NR/L2/INTC/006 NR/L2/INTC/10662 NR/L2/INTC/I0612 NR/L2/INTC/I0612 NR/L2/INTC/I0612 NR/L2/INTC/I0612 NR/L2/INTC/I060042 NR/L2/INTC/PL0175	73 74 93 93 94 94 94 94 94 94 94 94 94 94 94 94 94 76 76 76 76 76 77 77
NR/L2/INF/02230 NR/L2/INF/02237 NR/L2/INF/02242 NR/L2/INI/02009 NR/L2/INI/CP0043 NR/L2/INI/CP0061 NR/L2/INI/CP0070 NR/L2/INI/CP0075 NR/L2/INI/CP0075 NR/L2/INI/CP1/CP0091 NR/L2/INI/P3M/101 NR/L2/INI/P3M/102 NR/L2/INI/P3M/104 NR/L2/INI/P3M/105 NR/L2/INI/P3M/105 NR/L2/INI/P3M/105 NR/L2/INI/P3M/105 NR/L2/INI/P3M/105 NR/L2/INI/P3M/105 NR/L2/INI/P3M/105 NR/L2/INI/P3M/105 NR/L2/INI/P3M/105 NR/L2/INTC/006 NR/L2/INTC/006 NR/L2/INTC/006 NR/L2/INTC/0061 NR/L2/INTC/10662 NR/L2/INTC/I0218 NR/L2/INTC/IMG0012 NR/L2/INTC/IMG0012 NR/L2/INTC/ID075 NR/L2/INTC/SE0117	$\begin{array}{c} \dots .73 \\ \dots .73 \\ \dots .74 \\ \dots .93 \\ \dots .93 \\ \dots .94 \\ \dots .76 \\ \dots .77 \\ \dots .77 \\ \dots .77 \end{array}$
NR/L2/INF/02230. NR/L2/INF/02237. NR/L2/INF/02242. NR/L2/INI/C0009 NR/L2/INI/CP0043. NR/L2/INI/CP0061. NR/L2/INI/CP0075. NR/L2/INI/CP0075. NR/L2/INI/P3M/101 NR/L2/INI/P3M/102 NR/L2/INI/P3M/102. NR/L2/INI/P3M/104. NR/L2/INI/P3M/105. NR/L2/INI/P3M/105. NR/L2/INI/P3M/105. NR/L2/INI/P3M/105. NR/L2/INI/P3M/105. NR/L2/INI/P3M/105. NR/L2/INI/P3M/105. NR/L2/INI/P3M/105. NR/L2/INI/PG114. NR/L2/INIC/006. NR/L2/INTC/006. NR/L2/INTC/0062. NR/L2/INTC/10662. NR/L2/INTC/I0618. NR/L2/INTC/I0618. NR/L2/INTC/I0618. NR/L2/INTC/I0612. NR/L2/INTC/I0617. NR/L2/INTC/PL0175. NR/L2/INTC/SE0117. NR/L2/INTC/SE0117. NR/L2/INDS/203.	73 74 93 93 94 94 94 94 94 94 94 94 94 94 94 94 94 76 76 76 76 77 77 77 77 77
NR/L2/INF/02230 NR/L2/INF/02237 NR/L2/INF/02237 NR/L2/INI/C02242 NR/L2/INI/CP009 NR/L2/INI/CP0043 NR/L2/INI/CP0070 NR/L2/INI/CP0075 NR/L2/INI/CP0075 NR/L2/INI/P3M/101 NR/L2/INI/P3M/101 NR/L2/INI/P3M/102 NR/L2/INI/P3M/105 NR/L2/INI/P3M/105 NR/L2/INI/P3M/105 NR/L2/INI/P3M/105 NR/L2/INI/P3M/105 NR/L2/INI/P3M/105 NR/L2/INI/P3M/105 NR/L2/INI/O62 NR/L2/INTC/0066 NR/L2/MTC/0662 NR/L2/MTC/10662 NR/L2/MTC/10662 NR/L2/MTC/I06218 NR/L2/MTC/I0662 NR/L2/MTC/I0612 NR/L2/MTC/I0612 NR/L2/MTC/I0612 NR/L2/MTC/I0612 NR/L2/MTC/I0218 NR/L2/MTC/I0218 NR/L2/MTC/I0218 NR/L2/MTC/I0218 NR/L2/MTC/I0218 NR/L2/MTC/I0218 NR/L2/MTC/I0218 NR/L2/MTC/I0218 NR/L2/MTC/I0218 NR/L2/MTC/SE0117 NR/L2/INTC/SE0117 NR/L2/INDS/203 NR/L2/NDS/205	73 74 93 93 93 94 94 94 94 94 94 94 94 94 94 94 94 76 76 76 76 76 77 77 77 77 77 71
NR/L2/INF/02230 NR/L2/INF/02237 NR/L2/INF/02242 NR/L2/INI/02009 NR/L2/INI/CP0043 NR/L2/INI/CP0043 NR/L2/INI/CP0070 NR/L2/INI/CP0075 NR/L2/INI/P3M/101 NR/L2/INI/P3M/101 NR/L2/INI/P3M/102 NR/L2/INI/P3M/102 NR/L2/INI/P3M/105 NR/L2/INI/P3M/105 NR/L2/INI/P3M/105 NR/L2/INI/P3M/105 NR/L2/INI/P3M/105 NR/L2/INI/P3M/105 NR/L2/INI/P3M/105 NR/L2/INI/P3M/105 NR/L2/INI/O202 NR/L2/INI/C/0202 NR/L2/INTC/066 NR/L2/INTC/0662 NR/L2/INTC/10662 NR/L2/INTC/I0612 NR/L2/INTC/I0612 NR/L2/INTC/I0612 NR/L2/INTC/I0612 NR/L2/INTC/I0218 NR/L2/INTC/I0218 NR/L2/INTC/I0218 NR/L2/INTC/I0218 NR/L2/INTC/I0218 NR/L2/INTC/I0218 NR/L2/INTC/I0218 NR/L2/INTC/I0218 NR/L2/INTC/SE0117 NR/L2/INTC/SE0117 NR/L2/INDS/203 NR/L2/INDS/205 NR/L2/INDS/205 NR/L2/INDS/205	73 74 93 93 94 94 94 94 94 94 94 94 94 94 94 94 94 94 94 76 76 76 76 76 77 77 77 77 71
NR/L2/INF/02230 NR/L2/INF/02237 NR/L2/INF/02237 NR/L2/INI/C02242 NR/L2/INI/CP009 NR/L2/INI/CP0043 NR/L2/INI/CP0070 NR/L2/INI/CP0075 NR/L2/INI/CP0075 NR/L2/INI/P3M/101 NR/L2/INI/P3M/101 NR/L2/INI/P3M/102 NR/L2/INI/P3M/105 NR/L2/INI/P3M/105 NR/L2/INI/P3M/105 NR/L2/INI/P3M/105 NR/L2/INI/P3M/105 NR/L2/INI/P3M/105 NR/L2/INI/P3M/105 NR/L2/INI/O62 NR/L2/INTC/0066 NR/L2/MTC/0662 NR/L2/MTC/10662 NR/L2/MTC/10662 NR/L2/MTC/I06218 NR/L2/MTC/I0662 NR/L2/MTC/I0612 NR/L2/MTC/I0612 NR/L2/MTC/I0612 NR/L2/MTC/I0612 NR/L2/MTC/I0218 NR/L2/MTC/I0218 NR/L2/MTC/I0218 NR/L2/MTC/I0218 NR/L2/MTC/I0218 NR/L2/MTC/I0218 NR/L2/MTC/I0218 NR/L2/MTC/I0218 NR/L2/MTC/I0218 NR/L2/MTC/SE0117 NR/L2/INTC/SE0117 NR/L2/INDS/203 NR/L2/NDS/205	73 74 93 93 94 94 94 94 94 94 94 94 94 94 94 94 94 94 94 76 76 76 76 76 77 77 77 77 71
NR/L2/INF/02230 NR/L2/INF/02237 NR/L2/INF/02242 NR/L2/INI/02009 NR/L2/INI/CP0043 NR/L2/INI/CP0061 NR/L2/INI/CP0070 NR/L2/INI/CP0075 NR/L2/INI/CP0075 NR/L2/INI/CP0075 NR/L2/INI/CP0075 NR/L2/INI/CP0075 NR/L2/INI/P3M/101 NR/L2/INI/P3M/102 NR/L2/INI/P3M/104 NR/L2/INI/P3M/105 NR/L2/INI/P3M/105 NR/L2/INI/P3M/105 NR/L2/INI/P3M/105 NR/L2/INI/P3M/105 NR/L2/INI/P3M/105 NR/L2/INI/P3M/105 NR/L2/INTC/006 NR/L2/INTC/006 NR/L2/INTC/006 NR/L2/INTC/006 NR/L2/INTC/006 NR/L2/INTC/10662 NR/L2/INTC/I0612 NR/L2/INTC/I0012 NR/L2/INTC/I0012 NR/L2/INTC/I0218 NR/L2/INTC/I0218 NR/L2/INTC/SE0117 NR/L2/INDS/203 NR/L2/INDS/204 NR/L2/INDS/205 NR/L2/OCS/009 NR/L2/OCS/009	73 74 93 93 94 94 94 94 94 94 94 94 94 94 94 94 94 94 94 94 94
NR/L2/INF/02230 NR/L2/INF/02237 NR/L2/INF/02242 NR/L2/INI/02009 NR/L2/INI/CP0043 NR/L2/INI/CP0061 NR/L2/INI/CP0070 NR/L2/INI/CP0075 NR/L2/INI/CP0075 NR/L2/INI/CP1/CP0091 NR/L2/INI/CP0075 NR/L2/INI/CP0075 NR/L2/INI/P3M/101 NR/L2/INI/P3M/102 NR/L2/INI/P3M/104 NR/L2/INI/P3M/105 NR/L2/INI/P3M/105 NR/L2/INI/P3M/104 NR/L2/INI/P3M/105 NR/L2/INI/P3M/105 NR/L2/INI/P3M/105 NR/L2/INI/P3M/105 NR/L2/INTC/006 NR/L2/INTC/006 NR/L2/INTC/006 NR/L2/INTC/0061 NR/L2/INTC/10662 NR/L2/INTC/I0612 NR/L2/INTC/I0612 NR/L2/INTC/I0612 NR/L2/INTC/I06012 NR/L2/INTC/I0218 NR/L2/INTC/ID0175 NR/L2/INTC/SE0117 NR/L2/INDS/203 NR/L2/INDS/203 NR/L2/INDS/205 NR/L2/IOS/009 NR/L2/OCS/009 NR/L2/OCS/042 <	73 74 93 93 94 94 94 94 94 94 94 94 94 94 94 94 94 94 94 94 94 94 76 76 76 77 77 77 77 77 77 77 77 71
NR/L2/INF/02230 NR/L2/INF/02237 NR/L2/INF/02242 NR/L2/INI/02009 NR/L2/INI/CP0043 NR/L2/INI/CP0061 NR/L2/INI/CP0075 NR/L2/INI/CP0075 NR/L2/INI/CP0075 NR/L2/INI/CP0075 NR/L2/INI/CP0075 NR/L2/INI/P3M/101 NR/L2/INI/P3M/102 NR/L2/INI/P3M/104 NR/L2/INI/P3M/105 NR/L2/INI/P3M/105 NR/L2/INI/P3M/105 NR/L2/INI/P3M/105 NR/L2/INI/P3M/104 NR/L2/INI/P3M/105 NR/L2/INI/P3M/105 NR/L2/INTC/006 NR/L2/INTC/006 NR/L2/INTC/006 NR/L2/INTC/006 NR/L2/INTC/006 NR/L2/INTC/006 NR/L2/INTC/I0612 NR/L2/INTC/I0612 NR/L2/INTC/I0612 NR/L2/INTC/I0612 NR/L2/INTC/I0612 NR/L2/INTC/I06042 NR/L2/INTC/PLO175 NR/L2/INTC/IDS/203 NR/L2/INTC/IDS/205 NR/L2/INDS/205 NR/L2/IOS/009 NR/L2/OCS/001 NR/L2/OCS/031 <	73 74 93 93 94 94 94 94 94 94 94 94 94 94 94 94 94 94 94 94 94 94 76 76 76 76 77 77 77 77 77 77 77 77 77
NR/L2/INF/02230 NR/L2/INF/02237 NR/L2/INF/02242 NR/L2/INI/C0009 NR/L2/INI/CP0061 NR/L2/INI/CP0070 NR/L2/INI/CP0075 NR/L2/INI/CP0075 NR/L2/INI/CP0075 NR/L2/INI/CP0075 NR/L2/INI/CP0075 NR/L2/INI/CP0075 NR/L2/INI/CP0075 NR/L2/INI/P3M/101 NR/L2/INI/P3M/102 NR/L2/INI/P3M/104 NR/L2/INI/P3M/105 NR/L2/INTC/0061 NR/L2/INTC/0062 NR/L2/INTC/I06218 NR/L2/MTC/I0612 NR/L2/MTC/I0612 NR/L2/MTC/P0175 NR/L2/INTC/SE0117 NR/L2/INTC/SE0117 NR/L2/INTC/SE0117 NR/L2/INDS/203 NR/L2/INDS/205 NR/L2/INDS/205 NR/L2/OCS/009	73 74 93 93 93 94 76 76 76 776 776 776 776 776 770 770 710 101 105 105 105 105
NR/L2/INF/02230 NR/L2/INF/02237 NR/L2/INF/02242 NR/L2/INI/02009 NR/L2/INI/CP0043 NR/L2/INI/CP0061 NR/L2/INI/CP0075 NR/L2/INI/CP0075 NR/L2/INI/CP0075 NR/L2/INI/CP0075 NR/L2/INI/CP0075 NR/L2/INI/P3M/101 NR/L2/INI/P3M/102 NR/L2/INI/P3M/104 NR/L2/INI/P3M/105 NR/L2/INI/P3M/105 NR/L2/INI/P3M/105 NR/L2/INI/P3M/105 NR/L2/INI/P3M/104 NR/L2/INI/P3M/105 NR/L2/INI/P3M/105 NR/L2/INTC/006 NR/L2/INTC/006 NR/L2/INTC/006 NR/L2/INTC/006 NR/L2/INTC/006 NR/L2/INTC/006 NR/L2/INTC/I0612 NR/L2/INTC/I0612 NR/L2/INTC/I0612 NR/L2/INTC/I0612 NR/L2/INTC/I0612 NR/L2/INTC/I06042 NR/L2/INTC/PLO175 NR/L2/INTC/IDS/203 NR/L2/INTC/IDS/205 NR/L2/INDS/205 NR/L2/IOS/009 NR/L2/OCS/001 NR/L2/OCS/031 <	73 74 93 93 93 94 76 76 76 776 776 776 776 776 770 770 710 101 105 105 105 105
NR/L2/INF/02230 NR/L2/INF/02237 NR/L2/INF/02242 NR/L2/INI/CP009 NR/L2/INI/CP0061 NR/L2/INI/CP0070 NR/L2/INI/CP0075 NR/L2/INI/CP0075 NR/L2/INI/CP0071 NR/L2/INI/CP0075 NR/L2/INI/CP0071 NR/L2/INI/CP0075 NR/L2/INI/CP0071 NR/L2/INI/P3M/101 NR/L2/INI/P3M/102 NR/L2/INI/P3M/104 NR/L2/INI/P3M/105 NR/L2/INI/P3M/105 NR/L2/INI/P3M/104 NR/L2/INI/P3M/105 NR/L2/INTC/0066 NR/L2/MTC/I0612 NR/L2/MTC/I0612 NR/L2/MTC/I0612 NR/L2/INTC/SE0117 NR/L2/INDS/203 NR/L2/INDS/203 NR/L2/INDS/203 NR/L2/INDS/203 NR/L2/OCS/042 <	73 74 74 93 93 94
NR/L2/INF/02230 NR/L2/INF/02237 NR/L2/INF/02242 NR/L2/INI/C0009 NR/L2/INI/CP0043 NR/L2/INI/CP0043 NR/L2/INI/CP0070 NR/L2/INI/CP0075 NR/L2/INI/CP0075 NR/L2/INI/CP0091 NR/L2/INI/CP0075 NR/L2/INI/CP0076 NR/L2/INI/P3M/101 NR/L2/INI/P3M/102 NR/L2/INI/P3M/104 NR/L2/INI/P3M/105 NR/L2/INI/P3M/105 NR/L2/INI/P3M/104 NR/L2/INI/P3M/105 NR/L2/INI/P3M/104 NR/L2/INI/P3M/105 NR/L2/INI/P3M/105 NR/L2/INTC/006 NR/L2/INTC/006 NR/L2/INTC/006 NR/L2/INTC/006 NR/L2/INTC/10662 NR/L2/INTC/I0618 NR/L2/INTC/I0618 NR/L2/INTC/I06012 NR/L2/INTC/I0218 NR/L2/INTC/I0218 NR/L2/INTC/SE0117 NR/L2/INTC/SE0117 NR/L2/INDS/205 NR/L2/OCS/0041 NR/L2/OCS/060 NR/L2/OCS/061 NR/L2/OCS/061 NR/L2/OCS/061	73 74 93 93 94
NR/L2/INF/02230 NR/L2/INF/02237 NR/L2/INF/02242 NR/L2/INI/C0009 NR/L2/INI/CP0043 NR/L2/INI/CP0061 NR/L2/INI/CP0070 NR/L2/INI/CP0075 NR/L2/INI/CP0075 NR/L2/INI/CP0091 NR/L2/INI/CP0075 NR/L2/INI/CP0076 NR/L2/INI/P3M/101 NR/L2/INI/P3M/102 NR/L2/INI/P3M/104 NR/L2/INI/P3M/105 NR/L2/INI/P3M/105 NR/L2/INI/P3M/105 NR/L2/INI/P3M/105 NR/L2/INI/P3M/105 NR/L2/INI/P3M/105 NR/L2/INI/P3M/105 NR/L2/INTC/006 NR/L2/INTC/006 NR/L2/INTC/006 NR/L2/INTC/006 NR/L2/INTC/006 NR/L2/INTC/10662 NR/L2/INTC/I0612 NR/L2/INTC/I0612 NR/L2/INTC/I0612 NR/L2/INTC/I0218 NR/L2/INTC/I0203 NR/L2/INTC/SE0117 NR/L2/INDS/203 NR/L2/INDS/205 NR/L2/OCS/042 NR/L2/OCS/042 NR/L2/OCS/060 NR/L2/OCS/060	73 73 74 93 93 94
NR/L2/INF/02230 NR/L2/INF/02237 NR/L2/INF/02242 NR/L2/INI/C0009 NR/L2/INI/CP0043 NR/L2/INI/CP0061 NR/L2/INI/CP0075 NR/L2/INI/CP0075 NR/L2/INI/CP0075 NR/L2/INI/CP0075 NR/L2/INI/CP0075 NR/L2/INI/CP0075 NR/L2/INI/P3M/101 NR/L2/INI/P3M/102 NR/L2/INI/P3M/104 NR/L2/INI/P3M/105 NR/L2/INI/P3M/105 NR/L2/INI/P3M/105 NR/L2/INI/P3M/105 NR/L2/INI/P3M/105 NR/L2/INI/P3M/105 NR/L2/INI/P3M/105 NR/L2/INTC/006 NR/L2/INTC/I0662 NR/L2/INTC/MG0012 NR/L2/INTC/I0662 NR/L2/INTC/I0662 NR/L2/INTC/ING0012 NR/L2/INTC/ING00102 <t< td=""><td>73 74 93 93 94 </td></t<>	73 74 93 93 94
NR/L2/INF/02230 NR/L2/INF/02237 NR/L2/INF/02237 NR/L2/INF/02237 NR/L2/INF/02237 NR/L2/INI/CP009 NR/L2/INI/CP0061 NR/L2/INI/CP0070 NR/L2/INI/CP0075 NR/L2/INI/CP0075 NR/L2/INI/CP0075 NR/L2/INI/CP0075 NR/L2/INI/CP0075 NR/L2/INI/P3M/101 NR/L2/INI/P3M/102 NR/L2/INI/P3M/104 NR/L2/INI/P3M/105 NR/L2/INTC/0061 NR/L2/INTC/0062 NR/L2/INTC/I0218 NR/L2/MTC/I0612 NR/L2/MTC/P0075 NR/L2/MTC/P0075 NR/L2/INTC/SE0117 NR/L2/INTC/SE0117 NR/L2/INDS/203 NR/L2/INDS/203 NR/L2/OCS/009 NR/L2/OCS/009 NR/L2/OCS/031	73 74 93 93 93 94 76 76 76 77 77 77 710 101 105 105 105 105 121 121
NR/L2/INF/02230 NR/L2/INF/02237 NR/L2/INF/02242 NR/L2/INI/C0009 NR/L2/INI/CP0043 NR/L2/INI/CP0061 NR/L2/INI/CP0075 NR/L2/INI/CP0075 NR/L2/INI/CP0075 NR/L2/INI/CP0075 NR/L2/INI/CP0075 NR/L2/INI/CP0075 NR/L2/INI/P3M/101 NR/L2/INI/P3M/102 NR/L2/INI/P3M/104 NR/L2/INI/P3M/105 NR/L2/INI/P3M/105 NR/L2/INI/P3M/105 NR/L2/INI/P3M/105 NR/L2/INI/P3M/105 NR/L2/INI/P3M/105 NR/L2/INI/P3M/105 NR/L2/INTC/006 NR/L2/INTC/I0662 NR/L2/INTC/MG0012 NR/L2/INTC/I0662 NR/L2/INTC/I0662 NR/L2/INTC/ING0012 NR/L2/INTC/ING00102 <t< td=""><td>73 74 93 93 93 94 76 76 76 77 77 77 710 101 105 105 105 105 121 121</td></t<>	73 74 93 93 93 94 76 76 76 77 77 77 710 101 105 105 105 105 121 121
NR/L2/INF/02230 NR/L2/INF/02237 NR/L2/INI/C02242 NR/L2/INI/CP009 NR/L2/INI/CP0043 NR/L2/INI/CP0061 NR/L2/INI/CP0075 NR/L2/INI/CP0075 NR/L2/INI/P3M/101 NR/L2/INI/P3M/101 NR/L2/INI/P3M/102 NR/L2/INI/P3M/102 NR/L2/INI/P3M/105 NR/L2/INI/P3M/105 NR/L2/INI/P3M/105 NR/L2/INI/P3M/105 NR/L2/INI/P3M/105 NR/L2/INI/P3M/105 NR/L2/INI/P3M/105 NR/L2/INI/P3M/105 NR/L2/INI/P3M/105 NR/L2/INI/P3M/105 NR/L2/INI/O06 NR/L2/INIC/006 NR/L2/INTC/006 NR/L2/INTC/006 NR/L2/INTC/10662 NR/L2/INTC/I0662 NR/L2/INTC/I0662 NR/L2/INTC/I0662 NR/L2/INTC/I0662 NR/L2/INTC/I0662 NR/L2/INTC/I067 NR/L2/INTC/I068 NR/L2/INTC/I068 NR/L2/INTC/I068 NR/L2/INTC/I068 NR/L2/INTC/I007 NR/L2/INTC/I05/003 NR/L2/OCS/095 NR/L2/OCS/095 NR/L2/OCS/095 NR/L2/OCS/095 NR/L2/OCS/098 NR/L2/OCS/095 NR/L2/OCS/098 NR/L2/ONS/00102 NR/L2/OHS/00106 NR/L2/OHS/00106 NR/L2/OHS/00107	73 74 74 93 93 94
NR/L2/INF/02230 NR/L2/INF/02237 NR/L2/INF/02242 NR/L2/INI/CP009 NR/L2/INI/CP0061 NR/L2/INI/CP0070 NR/L2/INI/CP0075 NR/L2/INI/CP0076 NR/L2/INI/CP0071 NR/L2/INI/CP0091 NR/L2/INI/CP0091 NR/L2/INI/CP0091 NR/L2/INI/CP0091 NR/L2/INI/P3M/101 NR/L2/INI/P3M/102 NR/L2/INI/P3M/104 NR/L2/INI/P3M/105 NR/L2/INI/P3M/104 NR/L2/INI/P3M/105 NR/L2/INI/P3M/104 NR/L2/INI/P3M/105 NR/L2/INI/P3M/105 NR/L2/INI/P3M/104 NR/L2/INI/P3M/105 NR/L2/INTC/0020 NR/L2/INTC/002 NR/L2/INTC/006 NR/L2/INTC/0061 NR/L2/INTC/I0612 NR/L2/INTC/I0218 NR/L2/INTC/I0218 NR/L2/INTC/I0203 NR/L2/INTC/I0218 NR/L2/INTC/I0218 NR/L2/INTC/I0218 NR/L2/INTC/I0218 NR/L2/INTC/ID2175 NR/L2/INTC/ID203 NR/L2/INTC/ID203 NR/L2/OCS/0042	73 74 93 93 94 76 76 76 76 76 105 105 105 105 105 105 105 121 121 121 121 121 121 121 121 121 121 121 121 121 121 121
NR/L2/INF/02230 NR/L2/INF/02237 NR/L2/INF/02242 NR/L2/INI/C0009 NR/L2/INI/CP0043 NR/L2/INI/CP0061 NR/L2/INI/CP0070 NR/L2/INI/CP0075 NR/L2/INI/CP0075 NR/L2/INI/CP0091 NR/L2/INI/CP0075 NR/L2/INI/CP0076 NR/L2/INI/P3M/101 NR/L2/INI/P3M/102 NR/L2/INI/P3M/104 NR/L2/INI/P3M/105 NR/L2/INI/P3M/105 NR/L2/INI/P3M/106 NR/L2/INI/P3M/105 NR/L2/INI/P3M/104 NR/L2/INI/P3M/105 NR/L2/INI/P3M/105 NR/L2/INTC/006 NR/L2/INTC/006 NR/L2/INTC/006 NR/L2/INTC/006 NR/L2/INTC/006 NR/L2/INTC/006 NR/L2/INTC/I0612 NR/L2/INTC/I0612 NR/L2/INTC/I0612 NR/L2/INTC/I0612 NR/L2/INTC/I0612 NR/L2/INTC/I0218 NR/L2/INTC/I0218 NR/L2/INTC/SE0117 NR/L2/INTC/SE0117 NR/L2/INTC/SC031 NR/L2/OCS/0060 NR/L2/OCS/060	73 73 74 93 93 94 95 76 76 76 105 105 105 105 105 105 121 121 121 121 121 122 122 122
NR/L2/INF/02230 NR/L2/INF/02237 NR/L2/INF/02242 NR/L2/INI/C0009 NR/L2/INI/CP0043 NR/L2/INI/CP0061 NR/L2/INI/CP0070 NR/L2/INI/CP0075 NR/L2/INI/CP0075 NR/L2/INI/CP0075 NR/L2/INI/CP0076 NR/L2/INI/CP0075 NR/L2/INI/P3M/101 NR/L2/INI/P3M/102 NR/L2/INI/P3M/104 NR/L2/INI/P3M/105 NR/L2/INI/P3M/105 NR/L2/INI/P3M/105 NR/L2/INI/P3M/105 NR/L2/INI/P3M/104 NR/L2/INI/P3M/105 NR/L2/INI/P3M/105 NR/L2/INTC/006 NR/L2/INTC/006 NR/L2/INTC/006 NR/L2/INTC/00612 NR/L2/INTC/10662 NR/L2/INTC/I0612 NR/L2/INTC/I06012 NR/L2/INTC/I06012 NR/L2/INTC/I06012 NR/L2/INTC/I06012 NR/L2/INTC/I06012 NR/L2/INTC/SE0117 NR/L2/INTC/SE0117 NR/L2/INDS/203 NR/L2/OCS/009 NR/L2/OCS/0095 NR/L2/OCS/0095 NR/L2/OCS/0095 <td>73 74 93 93 94 </td>	73 74 93 93 94
NR/L2/INF/02230 NR/L2/INF/02237 NR/L2/INF/02242 NR/L2/INI/C0009 NR/L2/INI/CP0043 NR/L2/INI/CP0061 NR/L2/INI/CP0070 NR/L2/INI/CP0075 NR/L2/INI/CP0075 NR/L2/INI/CP0091 NR/L2/INI/CP0075 NR/L2/INI/CP0076 NR/L2/INI/P3M/101 NR/L2/INI/P3M/102 NR/L2/INI/P3M/104 NR/L2/INI/P3M/105 NR/L2/INI/P3M/105 NR/L2/INI/P3M/106 NR/L2/INI/P3M/105 NR/L2/INI/P3M/104 NR/L2/INI/P3M/105 NR/L2/INI/P3M/105 NR/L2/INTC/006 NR/L2/INTC/006 NR/L2/INTC/006 NR/L2/INTC/006 NR/L2/INTC/006 NR/L2/INTC/006 NR/L2/INTC/I0612 NR/L2/INTC/I0612 NR/L2/INTC/I0612 NR/L2/INTC/I0612 NR/L2/INTC/I0612 NR/L2/INTC/I0218 NR/L2/INTC/I0218 NR/L2/INTC/SE0117 NR/L2/INTC/SE0117 NR/L2/INTC/SC031 NR/L2/OCS/0060 NR/L2/OCS/060	73 74 93 93 94
NR/L2/INF/02230 NR/L2/INF/02237 NR/L2/INF/02237 NR/L2/INF/02237 NR/L2/INF/02237 NR/L2/INF/02237 NR/L2/INI/CP009 NR/L2/INI/CP0061 NR/L2/INI/CP0070 NR/L2/INI/CP0075 NR/L2/INI/CP0075 NR/L2/INI/CP0075 NR/L2/INI/CP0075 NR/L2/INI/P3M/101 NR/L2/INI/P3M/102 NR/L2/INI/P3M/104 NR/L2/INI/P3M/105 NR/L2/INI/P3M/105 NR/L2/INI/P3M/105 NR/L2/INI/P3M/105 NR/L2/INI/P3M/105 NR/L2/INI/P3M/105 NR/L2/INI/P3M/105 NR/L2/INI/P3M/105 NR/L2/INTC/0061 NR/L2/INTC/0062 NR/L2/INTC/10622 NR/L2/MTC/I06218 NR/L2/MTC/I0612 NR/L2/MTC/MG0042 NR/L2/MTC/P0175 NR/L2/MTC/SE0117 NR/L2/INDS/203 NR/L2/INDS/203 NR/L2/INDS/203 NR/L2/INDS/203 NR/L2/OCS/031 NR/L2/OCS/031 NR/L2/OCS/035 NR/L2/OCS/036	73 74 93 93 93 94 76 76 76 77 77 7101 105 105 105 105 121 121 121 121 121 122 122 122 122 122
NR/L2/INF/02230 NR/L2/INF/02242 NR/L2/INI/C0009 NR/L2/INI/CP0043 NR/L2/INI/CP0070 NR/L2/INI/CP0075 NR/L2/INI/CP0075 NR/L2/INI/CP0075 NR/L2/INI/CP0075 NR/L2/INI/CP0071 NR/L2/INI/CP0075 NR/L2/INI/CP0075 NR/L2/INI/CP0071 NR/L2/INI/P3M/101 NR/L2/INI/P3M/102 NR/L2/INI/P3M/104 NR/L2/INI/P3M/105 NR/L2/INI/P3M/104 NR/L2/INI/P3M/105 NR/L2/INI/P3M/105 NR/L2/INI/P3M/105 NR/L2/INI/P3M/105 NR/L2/INI/P3M/105 NR/L2/INI/P3M/105 NR/L2/INI/P3M/104 NR/L2/INI/P3M/105 NR/L2/INI/P3M/105 NR/L2/INI/P3M/105 NR/L2/INTC/02020 NR/L2/INTC/02020 NR/L2/INTC/10662 NR/L2/INTC/I0612 NR/L2/INTC/I0612 NR/L2/INTC/I0612 NR/L2/INTC/SE0117 NR/L2/INTC/SE0117 NR/L2/INS/203 NR/L2/INS/203 NR/L2/INS/203 NR/L2/OCS/095	73 73 74 93 93 94 91 105 105 105 105 121 121 122 122 122 122 122 122 122 122
NR/L2/INF/02230 NR/L2/INF/02237 NR/L2/INF/02237 NR/L2/INF/02237 NR/L2/INF/02237 NR/L2/INF/02237 NR/L2/INI/CP009 NR/L2/INI/CP0061 NR/L2/INI/CP0070 NR/L2/INI/CP0075 NR/L2/INI/CP0075 NR/L2/INI/CP0075 NR/L2/INI/CP0075 NR/L2/INI/P3M/101 NR/L2/INI/P3M/102 NR/L2/INI/P3M/104 NR/L2/INI/P3M/105 NR/L2/INI/P3M/105 NR/L2/INI/P3M/105 NR/L2/INI/P3M/105 NR/L2/INI/P3M/105 NR/L2/INI/P3M/105 NR/L2/INI/P3M/105 NR/L2/INI/P3M/105 NR/L2/INTC/0061 NR/L2/INTC/0062 NR/L2/INTC/10622 NR/L2/MTC/I06218 NR/L2/MTC/I0612 NR/L2/MTC/MG0042 NR/L2/MTC/P0175 NR/L2/MTC/SE0117 NR/L2/INDS/203 NR/L2/INDS/203 NR/L2/INDS/203 NR/L2/INDS/203 NR/L2/OCS/031 NR/L2/OCS/031 NR/L2/OCS/035 NR/L2/OCS/036	73 73 74 93 93 94 91 105 105 105 105 121 121 122 122 122 122 122 122 122 122

Copyright Network Rail Network Rail Standards Provided by IHS Markit under license with Network Rail No reproduction or networking permitted without license from IHS

					400
NR/L2/OHS/00124					
NR/L2/OHS/003					
NR/L2/OHS/0044 .					
NR/L2/OHS/0047.		 	 	 	 121
NR/L2/OHS/005		 	 	 	 120
NR/L2/OHS/019		 	 	 	 120
NR/L2/OHS/020		 	 	 	 120
NR/L2/OHS/021		 	 	 	 120
NR/L2/OHS/022		 	 	 	 120
NR/L2/OHS/050					
NR/L2/OHS/052					
NR/L2/OHS/053					
NR/L2/OHS/157					
NR/L2/OPS/015					
NR/L2/OPS/021					
NR/L2/OPS/033					
NR/L2/OPS/034					
NR/L2/OPS/035					
NR/L2/OPS/037					
NR/L2/OPS/060					
NR/L2/OPS/100		 	 	 	 107
NR/L2/OPS/101		 	 	 	 107
NR/L2/OPS/104		 	 	 	 107
NR/L2/OPS/110		 	 	 	 107
NR/L2/OPS/202		 	 	 	 107
NR/L2/OPS/250					
NR/L2/OPS/251					
NR/L2/OPS/254					
NR/L2/OPS/290					
NR/L2/OTK/5100 .					
NR/L2/OTK/5201 .					
NR/L2/PRO/001					
NR/L2/RMVP/0001					111
NR/L2/RMVP/0002		 	 	 	 111
NR/L2/RMVP/0090					111
NR/L2/RMVP/0131					111
NR/L2/RMVP/0139					111
NR/L2/RMVP/0140		 	 	 	 112
NR/L2/RMVP/0142		 	 	 	 112
NR/L2/RMVP/0172		 	 	 	 112
NR/L2/RMVP/0200		 	 	 	 112
NR/L2/RMVP/1332		 	 	 	 113
NR/L2/RMVP/2770	1.	 	 	 	 113
NR/L2/RSE/0005 .		 	 	 	 164
NR/L2/RSE/070		 	 	 	 164
NR/L2/RSE/100		 	 	 	 164
NR/L2/RSE/30041		 	 	 	 164
NR/L2/RSK/001		 	 	 	 92
NR/L2/RVE/0003 .		 	 	 	 113
NR/L2/RVE/0130 .		 	 	 	 113
NR/L2/RVE/0132 .		 	 	 	 113
NR/L2/RVE/01327		 	 	 	 114
					 113
NR/L2/RVE/0134 .		 	 	 	 113
NR/L2/RVE/0135 .		 	 	 	 113
NR/L2/RVE/0136 .		 	 	 	 113
NR/L2/RVE/1350 .		 	 	 	 114
NR/L2/SCO/306		 	 	 	 102
NR/L2/SIG/10013		 	 	 	 130
NR/L2/SIG/10016		 	 	 	 130
NR/L2/SIG/10027		 	 	 	 130
NR/L2/SIG/10028					131
NR/L2/SIG/10047		 	 	 	 131
NR/L2/SIG/10157.		 	 	 	 131
NR/L2/SIG/10158.		 	 	 	 131
NR/L2/SIG/10160		 	 	 	 131
NR/L2/SIG/10173		 	 	 	 131
NR/L2/SIG/11010		 	 	 	 131
NR/L2/SIG/11107 .		 	 	 	 131
					131
NR/L2/SIG/11129.		 	 	 	 132
NR/L2/SIG/11201					132
NR/L2/SIG/11213					134
NR/L2/SIG/11400					134
					134
NR/L2/SIG/11704					134
					134
NR/L2/SIG/11766					134
NR/L2/SIG/11774					135
NR/L2/SIG/13251					135
NR/L2/SIG/14201					135
					135
NR/L2/SIG/19608					138
NR/L2/SIG/19609		 	 	 	 138
					138 138
	· · ·	 	 	 	

NR/L2/SIG/19809												138
NR/L2/SIG/19809	• • •	• •	• •									138
	• • •											
NR/L2/SIG/30003	• • •	• •	• •	•								139
NR/L2/SIG/30004		• •	• •	•								139
NR/L2/SIG/30009												139
NR/L2/SIG/30010												139
NR/L2/SIG/30014												140
NR/L2/SIG/30015												.142
NR/L2/SIG/30017		• •	• •		• •	• •						
	• • •	• •	• •	•	• •	• •	• •	•	• •	•		
NR/L2/SIG/30019	• • •	• •	• •	•	• •	• •	• •	•	• •	•		142
NR/L2/SIG/30021		• •	• •	•								142
NR/L2/SIG/30027												142
NR/L2/SIG/30035												143
NR/L2/SIG/30036												143
NR/L2/SIG/30038												143
NR/L2/SIG/30050	• • •	• •			• •	• •	• •					
	• • •	• •	• •	•	• •	• •	• •					
NR/L2/SIG/30060	• • •	• •	• •	•	• •	• •	• •					143
NR/L2/SIG/30070		• •	• •	•		• •	• •					143
NR/L2/SIG/30080				•								143
NR/L2/SIG/30081												143
NR/L2/SIG/30097/0	001	Ι.										144
NR/L2/SIG/30099												.144
NR/L2/SIG/50010		• •	• •	•	• •	• •						
	• • •	• •	• •		• •	• •						
NR/L2/SIG/50019	• • •	• •	• •	•	• •	• •	• •					144
NR/L2/SIG/CAT003		• •	• •	•	• •	• •	• •					23
NR/L2/SIGELP/274	80											145
NR/L2/SIGELP/274	09											145
NR/L2/SIGELP/274	10											145
NR/L2/SIGELP/274	16											145
NR/L2/SIGELP/274		• •	• •		•••	• •	• •					145
NR/L2/SIGELP/274		• •	• •	•	• •	• •	• •					
		• •	• •	•	• •	• •	• •					145
NR/L2/SIGELP/274		• •	• •	•	• •	• •	• •					145
NR/L2/SIGELP/274	21			•						•		146
NR/L2/SIGELP/274	22											146
NR/L2/SIGELP/274	23											146
NR/L2/SIGELP/275	01											146
NR/L2/SIGELP/277		• •			• •	• •	• •					
NR/L2/SIGELP/300		• •	• •	•	• •	• •	• •					
		• •	• •	•	• •	• •	• •					
NR/L2/SIGELP/500	00	• •	• •	•	• •	• •	• •					146
NR/L2/TEL/00013		• •	• •	•		• •	• •					167
NR/L2/TEL/30003												167
NR/L2/TEL/30022												167
NR/L2/TEL/30025												167
NR/L2/TEL/30026		• •	• •		• •	• •						168
NR/L2/TEL/30027	• • •	• •			• •	• •	• •					168
	• • •	• •	• •	•	• •	• •	• •					
NR/L2/TEL/30028	• • •	• •	• •	•	• •	• •	• •					168
NR/L2/TEL/30033		• •	• •	•						•		168
NR/L2/TEL/30034												168
NR/L2/TEL/30036												168
NR/L2/TEL/30066												.168
NR/L2/TEL/30067		• •	• •		•••				• •			168
NR/L2/TEL/30069	• • •	• •	• •		• •	• •	• •		• •		• • •	168
	• • •	• •	• •	•	• •	• •	• •	•	• •	•	• • •	
NR/L2/TEL/30070	• • •										• • •	
		• •	• •	•						•		169
NR/L2/TEL/30073												169
NR/L2/TEL/30075												169
NR/L2/TEL/30078												169
												.169
												. 169
												169
												169
												169
												170
NR/L2/TEL/30087												170
NR/L2/TEL/30094												170
												170
												170
		• •	• •	•						•		170
NR/L2/TEL/30109												170
NR/L2/TEL/30110												170
												171
												171
												171
												171
NR/L2/TEL/30118												171
												.171
												171
												172
ND/LO/TEL/20404												
	 											172
	 											172 172
NR/L2/TEL/30125	 	•••	• •			· · · ·	•••	•	 	•		
NR/L2/TEL/30125 NR/L2/TEL/30126	· · · ·	 	· · ·	-	 	· · · ·	· · · · ·		 			172 172
NR/L2/TEL/30125 NR/L2/TEL/30126	· · · ·	 	· · ·	-	 	· · · ·	· · · · ·		 			172

NR/L2/TEL/30130													.172
NR/L2/TEL/30132													.172
NR/L2/TEL/30134									•				.172
NR/L2/TEL/30135													.172
NR/L2/TEL/30136													.173
NR/L2/TEL/30141													
	• •												.173
NR/L2/TEL/30143													.173
NR/L2/TEL/30146													.173
NR/L2/TEL/30147													.173
NR/L2/TEL/30151													.173
NR/L2/TEL/30156									•				.173
NR/L2/TEL/30160													.173
NR/L2/TEL/30161													.173
NR/L2/TEL/30182	• •												.174
	• •	•											
NR/L2/TEL/30184	• •	·											.174
NR/L2/TEL/31001													.174
NR/L2/TEL/31002													.174
NR/L2/TEL/31107	• •												.174
	• •												
NR/L2/TEL/31108													.174
NR/L2/TEL/31111 .													.174
NR/L2/TEL/31114													.174
													.184
NR/L2/TRK/001/BF	RIF	:+	IN	G					• •				.185
NR/L2/TRK/0032 .													.185
													.186
													.185
													.185
NR/L2/TRK/036													.185
													.185
													.185
		-											
									•	• • •			.186
NR/L2/TRK/070													.186
NR/L2/TRK/1019 .													.186
													.186
													.186
NR/L2/TRK/2102 .													.186
NR/L2/TRK/2102/B													.186
													.187
													.187
NR/L2/TRK/3038 .													.187
NR/L2/TRK/3100 .													.187
NR/L2/TRK/3201 .	• •												.187
	• •												
													.187
													.187
NR/L2/TRK/4100 .													.187
	• •												.187
NR/L2/TRK/6001 .	• •	·	• •	• •	• •	• •	• •	• •	•	• • •		• •	.188
NR/L2/TRK/6100 .													.188
NR/L2/TRK/8100 .													.188
NR/I 2/TRK/9016	• •	•	• •			• •							.188
	• •	·	• •	• •	• •	• •	• •			• • •	• •		
NR/L2/XNG/200									•	• • •			99
NR/L2/XNG/300													99
NR/L2/XNG/310													
NR/L3/AIF/003													
NR/L3/AIF/005									•	• • •			25
NR/L3/AMG/02107													.163
NR/L3/CIV/00012													32
													31
													32
NR/L3/CIV/023													32
NR/L3/CIV/024													32
													32
													32
NR/L3/CIV/037													32
NR/L3/CIV/038													33
													33
													33
NR/L3/CIV/039													
NR/L3/CIV/039 NR/L3/CIV/040													33
NR/L3/CIV/039 NR/L3/CIV/040													
NR/L3/CIV/039 NR/L3/CIV/040 NR/L3/CIV/041	· ·	•	 	•••		· ·	•••	· · · ·	• •		 	 	33 33
NR/L3/CIV/039 NR/L3/CIV/040 NR/L3/CIV/041 NR/L3/CIV/065	 		 	 		· · ·		· · · ·			 	 	33 33 33
NR/L3/CIV/039 NR/L3/CIV/040 NR/L3/CIV/041 NR/L3/CIV/065 NR/L3/CIV/071	· · · · · ·		 	· · · ·	· ·	· · · · · ·		· · · · ·	• •		 	•••	33 33 33 33
NR/L3/CIV/039 NR/L3/CIV/040 NR/L3/CIV/041 NR/L3/CIV/065 NR/L3/CIV/071	· · · · · ·		 	· · · ·	· ·	· · · · · ·		· · · · ·	• •		 	•••	33 33 33
NR/L3/CIV/039 NR/L3/CIV/040 NR/L3/CIV/041 NR/L3/CIV/045 NR/L3/CIV/065 NR/L3/CIV/071 NR/L3/CIV/076	· · · · · · · ·		 	· · · · · ·	· ·	· · · · · · ·		· · · · · · · ·			 	· · ·	33 33 33 33
NR/L3/CIV/039 NR/L3/CIV/040 NR/L3/CIV/041 NR/L3/CIV/065 NR/L3/CIV/071 NR/L3/CIV/076 NR/L3/CIV/142	· · · · · · · ·		 	· · · · · · · ·		· · · · · · · · ·		· · · · · · · · ·			· · · · · ·		33 33 33 33 33 33
NR/L3/CIV/039 NR/L3/CIV/040 NR/L3/CIV/041 NR/L3/CIV/065 NR/L3/CIV/071 NR/L3/CIV/076 NR/L3/CIV/142 NR/L3/CIV/151	· · · · · · · · ·	• • • •	· · · · · ·	· · · · · · · ·		· · · · · · · · ·		· · · · · · · · · · ·			· · ·		33 33 33 33 33 33 33 34
NR/L3/CIV/039 NR/L3/CIV/040 NR/L3/CIV/041 NR/L3/CIV/065 NR/L3/CIV/076 NR/L3/CIV/142 NR/L3/CIV/151 NR/L3/CIV/151/F01	 	· · · · · · · ·	· · · · · · · · ·	· · · · · · · · ·		· · · · · · · · ·		· · · · · · · · ·	•••		· · · · · · · · ·		33 33 33 33 33 33 34 34
NR/L3/CIV/039 NR/L3/CIV/040 NR/L3/CIV/041 NR/L3/CIV/065 NR/L3/CIV/076 NR/L3/CIV/142 NR/L3/CIV/142 NR/L3/CIV/151/F01	 	· · · · · · ·	· · · · · · · · ·	· · · · · · · · ·		· · · · · · · · ·		· · · · · · · · ·	•••		· · · · · · · · ·		33 33 33 33 33 33 33 34
NR/L3/CIV/039 NR/L3/CIV/040 NR/L3/CIV/041 NR/L3/CIV/065 NR/L3/CIV/076 NR/L3/CIV/142 NR/L3/CIV/142 NR/L3/CIV/151 NR/L3/CIV/151/F01 NR/L3/CIV/160	· · · · · · · · ·	• • • • • • •	· · · · · · · · · · · ·	· · · · · · · · ·		· · · · · · · · · · ·		· · · · · · · · · · ·	· · · · · · · · · · · · · · · · · · ·		· · · · · · · · · · · ·		33 33 33 33 33 33 33 34 34 34
NR/L3/CIV/039 NR/L3/CIV/040 NR/L3/CIV/041 NR/L3/CIV/065 NR/L3/CIV/076 NR/L3/CIV/076 NR/L3/CIV/142 NR/L3/CIV/151 /F07 NR/L3/CIV/160 NR/L3/CIV/162	 	· · · · · · · · · ·	· · · · · · · · · · · ·	· · · · · · · · · · · · · · · · · · ·		· · · · · · · · · · · ·	· · · · · · · · · · · · · · · · · · ·	· · · · · · · · · · · ·	· · · · · · · · · · · · · · · · · · ·		· · · · · · · · · · · ·	· · · · · · · · · · · · · · · · · · ·	33 33 33 33 33 33 33 34 34 34
NR/L3/CIV/039 NR/L3/CIV/040 NR/L3/CIV/041 NR/L3/CIV/065 NR/L3/CIV/076 NR/L3/CIV/171 NR/L3/CIV/151 NR/L3/CIV/151 NR/L3/CIV/150 NR/L3/CIV/160 NR/L3/CIV/162 NR/L3/CIV/164	· · · · · · · · · · · ·	· · · · · · · · · ·	· · · · · · · · · · · · · · ·	· · · · · · · · · · · · · · · · · · ·		· · · · · · · · · · · · · ·		· · · · · · · · · · · · · ·	· · · · · · · · · · · · · · · · · · ·		· · · · · · · · · · · · · · ·		33 33 33 33 33 33 34 34 34 34 34
NR/L3/CIV/039 NR/L3/CIV/040 NR/L3/CIV/041 NR/L3/CIV/065 NR/L3/CIV/076 NR/L3/CIV/076 NR/L3/CIV/151 NR/L3/CIV/151/F07 NR/L3/CIV/161 NR/L3/CIV/162 NR/L3/CIV/164 NR/L3/CIV/164	· · · · · · · · · · · · · · ·			· · · · · · · · · · · · · · · · · · ·		· · · · · · · · · · · · · ·		· · · · · · · · · · · · · ·			· · · · · · · · · · · · · · ·		33 33 33 33 33 33 34 34 34 34 34 34
NR/L3/CIV/039 NR/L3/CIV/040 NR/L3/CIV/041 NR/L3/CIV/065 NR/L3/CIV/076 NR/L3/CIV/076 NR/L3/CIV/151 NR/L3/CIV/151/F07 NR/L3/CIV/161 NR/L3/CIV/162 NR/L3/CIV/164 NR/L3/CIV/164	· · · · · · · · · · · · · · ·			· · · · · · · · · · · · · · · · · · ·		· · · · · · · · · · · · · ·		· · · · · · · · · · · · · ·			· · · · · · · · · · · · · · ·		33 33 33 33 33 33 34 34 34 34 34
NR/L3/CIV/039 NR/L3/CIV/040 NR/L3/CIV/041 NR/L3/CIV/065 NR/L3/CIV/076 NR/L3/CIV/076 NR/L3/CIV/151 NR/L3/CIV/151 NR/L3/CIV/160 NR/L3/CIV/160 NR/L3/CIV/164 NR/L3/CIV/164 NR/L3/CIV/165 NR/L3/CIV/185	· · · · · · · · · · · · · · ·		· · · · · · · · · · · · · · · · · ·	· · · · · · · · · · · · · · · · · · ·				· · · · · · · · · · · · · · · · ·			· · · · · · · · · · · · · · · · · ·	· · · · · · · · · · · · · · · · · · ·	33 33 33 33 33 33 34 34 34 34 34 34
NR/L3/CIV/039 NR/L3/CIV/040 NR/L3/CIV/041 NR/L3/CIV/045 NR/L3/CIV/065 NR/L3/CIV/065 NR/L3/CIV/076 NR/L3/CIV/171 NR/L3/CIV/1742 NR/L3/CIV/151 NR/L3/CIV/151 NR/L3/CIV/151 NR/L3/CIV/164 NR/L3/CIV/162 NR/L3/CIV/164 NR/L3/CIV/176 NR/L3/CIV/176 NR/L3/CIV/176 NR/L3/CIV/1785 NR/L3/CIV/190	· · · · · · · · · · · · · · · · · · ·										· ·		33 33 33 33 33 33 34 34 34 34 34 34 34 34 34
NR/L3/CIV/039 NR/L3/CIV/040 NR/L3/CIV/041 NR/L3/CIV/045 NR/L3/CIV/065 NR/L3/CIV/065 NR/L3/CIV/065 NR/L3/CIV/065 NR/L3/CIV/142 NR/L3/CIV/142 NR/L3/CIV/151 NR/L3/CIV/160 NR/L3/CIV/162 NR/L3/CIV/164 NR/L3/CIV/164 NR/L3/CIV/165 NR/L3/CIV/164 NR/L3/CIV/165 NR/L3/CIV/176 NR/L3/CIV/1785 NR/L3/CIV/180	· ·												33 33 33 33 33 33 34 34 34 34 34 34 34 34 34 34
NR/L3/CIV/039 NR/L3/CIV/040 NR/L3/CIV/041 NR/L3/CIV/045 NR/L3/CIV/065 NR/L3/CIV/076 NR/L3/CIV/151 NR/L3/CIV/151 NR/L3/CIV/151 NR/L3/CIV/151 NR/L3/CIV/164 NR/L3/CIV/164 NR/L3/CIV/165 NR/L3/CIV/185 NR/L3/CIV/190 NR/L3/CIV/190 NR/L3/CIV/131	· ·												33 33 33 33 33 33 34 34 34 34 34 34 34 34 34 34
NR/L3/CIV/039 NR/L3/CIV/040 NR/L3/CIV/041 NR/L3/CIV/045 NR/L3/CIV/065 NR/L3/CIV/076 NR/L3/CIV/151 NR/L3/CIV/151 NR/L3/CIV/151 NR/L3/CIV/151 NR/L3/CIV/164 NR/L3/CIV/164 NR/L3/CIV/165 NR/L3/CIV/185 NR/L3/CIV/190 NR/L3/CIV/190 NR/L3/CIV/131	· ·												33 33 33 33 33 33 34 34 34 34 34 34 34 34 34 34
NR/L3/CIV/039 NR/L3/CIV/040 NR/L3/CIV/041 NR/L3/CIV/041 NR/L3/CIV/041 NR/L3/CIV/041 NR/L3/CIV/041 NR/L3/CIV/041 NR/L3/CIV/041 NR/L3/CIV/041 NR/L3/CIV/051 NR/L3/CIV/151 NR/L3/CIV/151 NR/L3/CIV/151 NR/L3/CIV/151 NR/L3/CIV/164 NR/L3/CIV/164 NR/L3/CIV/185 NR/L3/CIV/190 NR/L3/CIV/190 NR/L3/CIV/190 NR/L3/CIV/190 NR/L3/CIV/190 NR/L3/CIV/104 NR/L3/CIV/190 NR/L3/CIV/190 NR/L3/CIV/191 NR/L3/CIV/131	· · · · · · · · · · · · · · · · · · ·												33 33 33 33 33 33 34 34 34 34 34 34 34 34 34 34
NR/L3/CIV/039 NR/L3/CIV/040 NR/L3/CIV/041 NR/L3/CIV/045 NR/L3/CIV/065 NR/L3/CIV/065 NR/L3/CIV/076 NR/L3/CIV/176 NR/L3/CIV/151 NR/L3/CIV/151 NR/L3/CIV/151 NR/L3/CIV/164 NR/L3/CIV/164 NR/L3/CIV/185 NR/L3/CIV/190 NR/L3/CIV/185 NR/L3/CIV/190 NR/L3/CIV/185 NR/L3/CIV/180 NR/L3/CIV/181 NR/L3/CIV/1300 NR/L3/CIV/1301 NR/L3/CIM/1312													33 33 33 33 33 33 34
NR/L3/CIV/039 NR/L3/CIV/040 NR/L3/CIV/041 NR/L3/CIV/045 NR/L3/CIV/045 NR/L3/CIV/045 NR/L3/CIV/056 NR/L3/CIV/076 NR/L3/CIV/171 NR/L3/CIV/151 NR/L3/CIV/151 NR/L3/CIV/151 NR/L3/CIV/151 NR/L3/CIV/151 NR/L3/CIV/151 NR/L3/CIV/151 NR/L3/CIV/151 NR/L3/CIV/164 NR/L3/CIV/165 NR/L3/CIV/185 NR/L3/CIV/190 NR/L3/CIM/131 NR/L3/CIM/132 NR/L3/CIM/132 NR/L3/CIM/132 NR/L3/CIM/1302													. 33 . 33 . 33 . 33 . 33 . 33 . 33 . 33
NR/L3/CIV/039 NR/L3/CIV/040 NR/L3/CIV/041 NR/L3/CIV/045 NR/L3/CIV/065 NR/L3/CIV/065 NR/L3/CIV/076 NR/L3/CIV/176 NR/L3/CIV/151 NR/L3/CIV/151 NR/L3/CIV/151 NR/L3/CIV/164 NR/L3/CIV/164 NR/L3/CIV/185 NR/L3/CIV/190 NR/L3/CIV/185 NR/L3/CIV/190 NR/L3/CIV/185 NR/L3/CIV/180 NR/L3/CIV/181 NR/L3/CIV/1300 NR/L3/CIV/1301 NR/L3/CIM/1312													. 33 . 33 . 33 . 33 . 33 . 33 . 33 . 33

NR/L3/CTM/30443	NR/L3/MTC/EP0185	NR/L3/SIG/19810150
NR/L3/CTM/305	NR/L3/MTC/EP018779	NR/L3/SIG/20047151
NR/L3/CTM/306	NR/L3/MTC/EP018979	NR/L3/SIG/30011151
NR/L3/CTM/307	NR/L3/MTC/EP019680	NR/L3/SIG/30051151
NR/L3/ELP/0011061	NR/L3/MTC/EP023280	NR/L3/SIG/30071151
NR/L3/ELP/2106761	NR/L3/MTC/II0219	NR/L3/SIG/30075151
NR/L3/ELP/2200161	NR/L3/MTC/MG002080	NR/L3/SIG/30082151
NR/L3/ELP/2705161	NR/L3/MTC/MG002180	NR/L3/SIG/31655151
NR/L3/ELP/2707761	NR/L3/MTC/MG004380	NR/L3/SIG/MG0110152
NR/L3/ELP/2707861	NR/L3/MTC/MG0063	NR/L3/SIG/SG0053
NR/L3/ELP/2711562	NR/L3/MTC/MG0082	NR/L3/SIG/SG0054
NR/L3/ELP/27122	NR/L3/MTC/MG0164	NR/L3/SIG/SG0057
NR/L3/ELP/27134	NR/L3/MTC/MG017381	NR/L3/SIG/SG0058
NR/L3/ELP/2713562	NR/L3/MTC/MG0176	NR/L3/SIG/SG0055
NR/L3/ELP/2713562 NR/L3/ELP/2714062		NR/L3/SIG/SG0065
	NR/L3/MTC/MG0180	
NR/L3/ELP/27218	NR/L3/MTC/MG0183	NR/L3/SIG/SG0093
NR/L3/ELP/2723262	NR/L3/MTC/MG0194	NR/L3/SIG/SG0108
NR/L3/ELP/2723762	NR/L3/MTC/MG019781	NR/L3/SIG/SG0111
NR/L3/ELP/2724062	NR/L3/MTC/MG020882	NR/L3/SIG/SG0138153
NR/L3/ELP/2724163	NR/L3/MTC/MG021082	NR/L3/SIG/SG0139153
NR/L3/ELP/2725063	NR/L3/MTC/MG0213	NR/L3/SIG/SG0154153
NR/L3/ELP/2740463	NR/L3/MTC/MG021482	NR/L3/SIG/SG0155153
NR/L3/ELP/2740663	NR/L3/MTC/MG021782	NR/L3/SIG/SG0162153
NR/L3/ELP/2998764	NR/L3/MTC/MG0221	NR/L3/SIG/SG0163153
NR/L3/ELP/309161	NR/L3/MTC/MG022482	NR/L3/SIG/SG0166
NR/L3/ENV/044	NR/L3/MTC/MG0229	NR/L3/SIGELP/27420
NR/L3/ENV/305	NR/L3/MTC/MG023083	NR/L3/SIGELP/27425
NR/L3/FIR/101	NR/L3/MTC/MG023183	NR/L3/SIGELP/27427
NR/L3/FIR/102	NR/L3/MTC/PL006783	NR/L3/SIGELP/50001
NR/L3/FIR/10272	NR/L3/MTC/PL009583	NR/L3/SIGELP/50001
NR/L3/FIR/105	NR/L3/MTC/PL0151	NR/L3/SIGELP/50003155
NR/L3/FIR/106	NR/L3/MTC/PL015983	NR/L3/TEL/0022175
NR/L3/FIR/107	NR/L3/MTC/PL016083	NR/L3/TEL/0023175
NR/L3/FIR/108	NR/L3/MTC/PL021183	NR/L3/TEL/0092175
NR/L3/FIR/109	NR/L3/MTC/PL021584	NR/L3/TEL/30071175
NR/L3/INF/02204	NR/L3/MTC/RCS021684	NR/L3/TEL/30074
NR/L3/INF/02221	NR/L3/MTC/SE0089	NR/L3/TEL/30076
NR/L3/INF/02222	NR/L3/MTC/SE0090	NR/L3/TEL/30077
NR/L3/INF/02224	NR/L3/MTC/SE0091	NR/L3/TEL/30081
NR/L3/INF/02225	NR/L3/MTC/SE0116	NR/L3/TEL/30082
NR/L3/INF/02226	NR/L3/MTC/SE0120	NR/L3/TEL/30088
NR/L3/INF/02231	NR/L3/MTC/SE0195	NR/L3/TEL/30090
NR/L3/INF/02236	NR/L3/MTC/SE0206	NR/L3/TEL/30105
NR/L3/INF/02245	NR/L3/MTC/SE020790	NR/L3/TEL/30106
NR/L3/INI/Cl002995	NR/L3/MTC/SE021290	NR/L3/TEL/30108176
NR/L3/INI/CP0028	NR/L3/MTC/SE022090	NR/L3/TEL/30133176
NR/L3/INI/CP003695	NR/L3/MTC/SG001990	NR/L3/TEL/30162176
NR/L3/INI/CP0063	NR/L3/MTC/TE006690	NR/L3/TEL/30170176
NR/L3/INI/CP0064	NR/L3/NDS/006	NR/L3/TEL/30181176
NR/L3/INI/CP0074	NR/L3/NDS/305	NR/L3/TEL/31103177
NR/L3/INI/CP0077	NR/L3/NDS/306	NR/L3/TEL/31104
NR/L3/INI/P3M/12096	NR/L3/NDS/307	NR/L3/TEL/33000177
NR/L3/INI/P3M/12196	NR/L3/OHS/00125	NR/L3/TEL/33001
NR/L3/INI/P3M/12296	NR/L3/OHS/00133	NR/L3/TEL/40047
NR/L3/INI/P3M/12396	NR/L3/OHS/0046	NR/L3/TRK/002
NR/L3/INI/P3M/12497	NR/L3/OHS/019-IP	NR/L3/TRK/003
NR/L3/INI/P3M/125	NR/L3/OHS/MTC/0150	NR/L3/TRK/0030
NR/L3/INI/P3M/126	NR/L3/OHS/NDS/301	NR/L3/TRK/02201
NR/L3/INI/P3M/127	NR/L3/OPS/002	NR/L3/TRK/055
NR/L3/INI/P3W/12797 NR/L3/INI/P3M/12897	NR/L3/OPS/002	NR/L3/TRK/055
NR/L3/INI/P3M/129	NR/L3/OPS/045	NR/L3/TRK/1011
NR/L3/INI/P3M/130	NR/L3/OPS/084	NR/L3/TRK/1012
NR/L3/INI/P3M/13198	NR/L3/OPS/111	NR/L3/TRK/1013
NR/L3/INI/P3M/13298	NR/L3/OPS/303	NR/L3/TRK/1014194
NR/L3/INI/PG115	NR/L3/RMVP/0201114	NR/L3/TRK/1015194
NR/L3/INI/TK002798	NR/L3/RMVP/1006116	NR/L3/TRK/1016194
	NR/L3/RMVP/40028116	NR/L3/TRK/1017194
NR/L3/INI/TRU040		NR/L3/TRK/1018
NR/L3/INV/3001117	NR/L3/RMVP/40031116	
NR/L3/INV/3001117 NR/L3/MTC/EN009877	NR/L3/RMVP/40031116 NR/L3/SCO/308102	NR/L3/TRK/1101194
NR/L3/INV/3001117 NR/L3/MTC/EN009877 NR/L3/MTC/EN009977	NR/L3/RMVP/40031	NR/L3/TRK/1101194 NR/L3/TRK/1102195
VR/L3/INV/3001	NR/L3/RMVP/40031	NR/L3/TRK/1101194 NR/L3/TRK/1102195 NR/L3/TRK/2049195
VR/L3/INV/3001	NR/L3/RMVP/40031 .116 NR/L3/SCO/308 .102 NR/L3/SCO/311 .103 NR/L3/SCO/313 .103 NR/L3/SCO/314 .104	NR/L3/TRK/1101194 NR/L3/TRK/1102195 NR/L3/TRK/2049195 NR/L3/TRK/2070195
NR/L3/INV/3001	NR/L3/RMVP/40031 .116 NR/L3/SCO/308 .102 NR/L3/SCO/311 .103 NR/L3/SCO/313 .103 NR/L3/SCO/314 .104	NR/L3/TRK/1101194 NR/L3/TRK/1102195 NR/L3/TRK/2049195 NR/L3/TRK/2070195 NR/L3/TRK/3001195
NR/L3/INV/3001	NR/L3/RMVP/40031 .116 NR/L3/SCO/308 .102 NR/L3/SCO/311 .103 NR/L3/SCO/313 .103 NR/L3/SCO/314 .104 NR/L3/SCO/320 .104 NR/L3/SIG/10046 .147	NR/L3/TRK/1101 .194 NR/L3/TRK/1102 .195 NR/L3/TRK/2049 .195 NR/L3/TRK/2070 .195 NR/L3/TRK/3001 .195 NR/L3/TRK/3011 .195
NR/L3/INV/3001	NR/L3/RMVP/40031 .116 NR/L3/SCO/308 .102 NR/L3/SCO/311 .103 NR/L3/SCO/313 .103 NR/L3/SCO/314 .104 NR/L3/SCO/320 .104 NR/L3/SIG/10046 .147 NR/L3/SIG/10064 .147	NR/L3/TRK/1101 .194 NR/L3/TRK/1102 .195 NR/L3/TRK/2049 .195 NR/L3/TRK/2070 .195 NR/L3/TRK/3001 .195 NR/L3/TRK/3011 .195 NR/L3/TRK/3012 .195
NR/L3/INV/3001	NR/L3/RMVP/40031 .116 NR/L3/SCO/308 .102 NR/L3/SCO/311 .103 NR/L3/SCO/313 .103 NR/L3/SCO/314 .104 NR/L3/SCO/320 .104 NR/L3/SIG/10046 .147	NR/L3/TRK/1101 .194 NR/L3/TRK/1102 .195 NR/L3/TRK/2049 .195 NR/L3/TRK/2070 .195 NR/L3/TRK/3001 .195 NR/L3/TRK/3011 .195
NR/L3/INV/3001 117 NR/L3/MTC/EN0098 77 NR/L3/MTC/EN0099 77 NR/L3/MTC/EN0100 77 NR/L3/MTC/EN0101 77 NR/L3/MTC/EN0102 78 NR/L3/MTC/EN0103 78 NR/L3/MTC/EN0104 78 NR/L3/MTC/EN0105 78	NR/L3/RMVP/40031 .116 NR/L3/SCO/308 .102 NR/L3/SCO/311 .103 NR/L3/SCO/313 .103 NR/L3/SCO/314 .104 NR/L3/SCO/320 .104 NR/L3/SIG/10046 .147 NR/L3/SIG/10064 .147	NR/L3/TRK/1101 .194 NR/L3/TRK/1102 .195 NR/L3/TRK/2049 .195 NR/L3/TRK/2070 .195 NR/L3/TRK/3001 .195 NR/L3/TRK/3011 .195 NR/L3/TRK/3012 .195
NR/L3/INV/3001 117 NR/L3/MTC/EN0098 77 NR/L3/MTC/EN0099 77 NR/L3/MTC/EN0100 77 NR/L3/MTC/EN0101 77 NR/L3/MTC/EN0102 78 NR/L3/MTC/EN0103 78 NR/L3/MTC/EN0104 78 NR/L3/MTC/EN0104 78 NR/L3/MTC/EN0105 78 NR/L3/MTC/EN0104 78 NR/L3/MTC/EN0105 78 NR/L3/MTC/EN0105 78 NR/L3/MTC/EN0105 78 NR/L3/MTC/EN0105 78 NR/L3/MTC/EN0105 78	NR/L3/RMVP/40031 .116 NR/L3/SCO/308 .102 NR/L3/SCO/311 .103 NR/L3/SCO/313 .103 NR/L3/SCO/314 .104 NR/L3/SCO/320 .104 NR/L3/SIG/10046 .147 NR/L3/SIG/10120 .147 NR/L3/SIG/10661 .147	NR/L3/TRK/1101 194 NR/L3/TRK/1102 195 NR/L3/TRK/2049 195 NR/L3/TRK/2070 195 NR/L3/TRK/3001 195 NR/L3/TRK/3011 195 NR/L3/TRK/3012 195 NR/L3/TRK/3012 195 NR/L3/TRK/3013 195 NR/L3/TRK/3013 195 NR/L3/TRK/3105 196
NR/L3/INV/3001 117 NR/L3/MTC/EN0098 77 NR/L3/MTC/EN0099 77 NR/L3/MTC/EN0100 77 NR/L3/MTC/EN0100 77 NR/L3/MTC/EN0101 77 NR/L3/MTC/EN0102 78 NR/L3/MTC/EN0103 78 NR/L3/MTC/EN0104 78 NR/L3/MTC/EN0105 78	NR/L3/RMVP/40031 .116 NR/L3/SCO/308 .102 NR/L3/SCO/311 .103 NR/L3/SCO/313 .103 NR/L3/SCO/314 .104 NR/L3/SCO/320 .104 NR/L3/SIG/10046 .147 NR/L3/SIG/10064 .147 NR/L3/SIG/10661 .147 NR/L3/SIG/10661 .147	NR/L3/TRK/1101 194 NR/L3/TRK/1102 195 NR/L3/TRK/2049 195 NR/L3/TRK/3001 195 NR/L3/TRK/3011 195 NR/L3/TRK/3012 195 NR/L3/TRK/3012 195 NR/L3/TRK/3012 195 NR/L3/TRK/3012 195 NR/L3/TRK/3013 195 NR/L3/TRK/3105 196 NR/L3/TRK/3122 196
NR/L3/INV/3001 117 NR/L3/MTC/EN0098 77 NR/L3/MTC/EN0099 77 NR/L3/MTC/EN0100 77 NR/L3/MTC/EN0101 77 NR/L3/MTC/EN0102 78 NR/L3/MTC/EN0103 78 NR/L3/MTC/EN0104 78 NR/L3/MTC/EN0105 78 NR/L3/MTC/EN025 78 NR/L3/MTC/EP0036 78 NR/L3/MTC/EP0037 78	NR/L3/RMVP/40031 116 NR/L3/SCO/308 102 NR/L3/SCO/311 103 NR/L3/SCO/313 103 NR/L3/SCO/314 104 NR/L3/SCO/320 104 NR/L3/SIG/10046 147 NR/L3/SIG/10064 147 NR/L3/SIG/10120 147 NR/L3/SIG/10661 147 NR/L3/SIG/10663 147	NR/L3/TRK/1101 194 NR/L3/TRK/1102 195 NR/L3/TRK/2049 195 NR/L3/TRK/2070 195 NR/L3/TRK/3001 195 NR/L3/TRK/3011 195 NR/L3/TRK/3012 195 NR/L3/TRK/3012 195 NR/L3/TRK/3012 195 NR/L3/TRK/3012 196 NR/L3/TRK/3201 196
NR/L3/INV/3001 117 NR/L3/MTC/EN0098 77 NR/L3/MTC/EN0099 77 NR/L3/MTC/EN0100 77 NR/L3/MTC/EN0101 77 NR/L3/MTC/EN0102 78 NR/L3/MTC/EN0103 78 NR/L3/MTC/EN0104 78 NR/L3/MTC/EN0105 78 NR/L3/MTC/EN0105 78 NR/L3/MTC/EN0105 78 NR/L3/MTC/EN0105 78 NR/L3/MTC/EN0105 78 NR/L3/MTC/EN0105 78 NR/L3/MTC/EN036 78 NR/L3/MTC/EP0036 78 NR/L3/MTC/EP0037 78 NR/L3/MTC/EP0038 78	NR/L3/RMVP/40031 116 NR/L3/SCO/308 102 NR/L3/SCO/311 103 NR/L3/SCO/313 103 NR/L3/SCO/314 104 NR/L3/SCO/320 104 NR/L3/SCO/320 104 NR/L3/SIG/10046 147 NR/L3/SIG/10064 147 NR/L3/SIG/10661 147 NR/L3/SIG/10663 147 NR/L3/SIG/10665 147 NR/L3/SIG/10665 147 NR/L3/SIG/11231 148	NR/L3/TRK/1101 194 NR/L3/TRK/1102 195 NR/L3/TRK/2049 195 NR/L3/TRK/2070 195 NR/L3/TRK/3011 195 NR/L3/TRK/3011 195 NR/L3/TRK/3012 195 NR/L3/TRK/3013 195 NR/L3/TRK/3013 196 NR/L3/TRK/3105 196 NR/L3/TRK/3201 196 NR/L3/TRK/3201 196 NR/L3/TRK/3202 196 NR/L3/TRK/3202 196
NR/L3/INV/3001 117 NR/L3/MTC/EN0098 77 NR/L3/MTC/EN0099 77 NR/L3/MTC/EN0100 77 NR/L3/MTC/EN0101 77 NR/L3/MTC/EN0102 78 NR/L3/MTC/EN0103 78 NR/L3/MTC/EN0104 78 NR/L3/MTC/EN0105 78 NR/L3/MTC/EN0105 78 NR/L3/MTC/EN0105 78 NR/L3/MTC/EN025 78 NR/L3/MTC/EP0036 78 NR/L3/MTC/EP0037 78 NR/L3/MTC/EP0038 78 NR/L3/MTC/EP0038 78 NR/L3/MTC/EP0039 79	NR/L3/RMVP/40031 116 NR/L3/SCO/308 102 NR/L3/SCO/311 103 NR/L3/SCO/313 103 NR/L3/SCO/314 104 NR/L3/SCO/320 104 NR/L3/SIG/10046 147 NR/L3/SIG/10046 147 NR/L3/SIG/10064 147 NR/L3/SIG/10661 147 NR/L3/SIG/10665 147 NR/L3/SIG/10665 147 NR/L3/SIG/11231 148 NR/L3/SIG/11303 148	NR/L3/TRK/1101 194 NR/L3/TRK/1102 195 NR/L3/TRK/2049 195 NR/L3/TRK/2070 195 NR/L3/TRK/3001 195 NR/L3/TRK/3011 195 NR/L3/TRK/3012 195 NR/L3/TRK/3013 195 NR/L3/TRK/3105 196 NR/L3/TRK/3201 196 NR/L3/TRK/3201 196 NR/L3/TRK/3201 196 NR/L3/TRK/3202 196
NR/L3/INV/3001 117 NR/L3/MTC/EN0098 77 NR/L3/MTC/EN0099 77 NR/L3/MTC/EN0100 77 NR/L3/MTC/EN0101 77 NR/L3/MTC/EN0102 78 NR/L3/MTC/EN0103 78 NR/L3/MTC/EN0104 78 NR/L3/MTC/EN0105 78 NR/L3/MTC/EN0105 78 NR/L3/MTC/EN0105 78 NR/L3/MTC/EN036 78 NR/L3/MTC/EP0036 78 NR/L3/MTC/EP0037 78 NR/L3/MTC/EP0038 78 NR/L3/MTC/EP0038 78 NR/L3/MTC/EP0039 79 NR/L3/MTC/EP0140 79	NR/L3/RMVP/40031 116 NR/L3/SCO/308 102 NR/L3/SCO/311 103 NR/L3/SCO/313 103 NR/L3/SCO/314 104 NR/L3/SCO/320 104 NR/L3/SIG/10046 147 NR/L3/SIG/10046 147 NR/L3/SIG/10120 147 NR/L3/SIG/10661 147 NR/L3/SIG/10663 147 NR/L3/SIG/10663 147 NR/L3/SIG/11231 148 NR/L3/SIG/11303 148 NR/L3/SIG/11761 149	NR/L3/TRK/1101 194 NR/L3/TRK/1102 195 NR/L3/TRK/2049 195 NR/L3/TRK/2070 195 NR/L3/TRK/3001 195 NR/L3/TRK/3011 195 NR/L3/TRK/3012 195 NR/L3/TRK/3013 195 NR/L3/TRK/3105 196 NR/L3/TRK/3201 196 NR/L3/TRK/3202 196 NR/L3/TRK/3202 196 NR/L3/TRK/3202 196 NR/L3/TRK/3202 196 NR/L3/TRK/3202 196 NR/L3/TRK/3203 196 NR/L3/TRK/3203 196 NR/L3/TRK/3203 196 NR/L3/TRK/3203 196 NR/L3/TRK/3203 196
NR/L3/INV/3001 117 NR/L3/MTC/EN0098 77 NR/L3/MTC/EN0099 77 NR/L3/MTC/EN0100 77 NR/L3/MTC/EN0100 77 NR/L3/MTC/EN0101 77 NR/L3/MTC/EN0102 78 NR/L3/MTC/EN0103 78 NR/L3/MTC/EN0104 78 NR/L3/MTC/EN0105 78 NR/L3/MTC/EN0105 78 NR/L3/MTC/EN0105 78 NR/L3/MTC/EP0036 78 NR/L3/MTC/EP0038 78 NR/L3/MTC/EP0039 79 NR/L3/MTC/EP0140 79 NR/L3/MTC/EP0141 79	NR/L3/RMVP/40031 116 NR/L3/SCO/308 102 NR/L3/SCO/311 103 NR/L3/SCO/313 103 NR/L3/SCO/314 104 NR/L3/SCO/320 104 NR/L3/SCO/320 104 NR/L3/SIG/10064 147 NR/L3/SIG/10661 147 NR/L3/SIG/10661 147 NR/L3/SIG/10663 147 NR/L3/SIG/10663 147 NR/L3/SIG/10663 147 NR/L3/SIG/11201 148 NR/L3/SIG/11761 149 NR/L3/SIG/11767 150	NR/L3/TRK/1101 194 NR/L3/TRK/1102 195 NR/L3/TRK/2049 195 NR/L3/TRK/2070 195 NR/L3/TRK/3001 195 NR/L3/TRK/3011 195 NR/L3/TRK/3012 195 NR/L3/TRK/3013 195 NR/L3/TRK/3105 196 NR/L3/TRK/3202 196 NR/L3/TRK/3200 196 NR/L3/TRK/3200 196 NR/L3/TRK/3240 196
NR/L3/INV/3001 117 NR/L3/MTC/EN0098 77 NR/L3/MTC/EN0099 77 NR/L3/MTC/EN0100 77 NR/L3/MTC/EN0100 77 NR/L3/MTC/EN0101 77 NR/L3/MTC/EN0102 78 NR/L3/MTC/EN0103 78 NR/L3/MTC/EN0104 78 NR/L3/MTC/EN0105 78 NR/L3/MTC/EN0105 78 NR/L3/MTC/EN0105 78 NR/L3/MTC/EP0036 78 NR/L3/MTC/EP0037 78 NR/L3/MTC/EP0038 78 NR/L3/MTC/EP0039 79 NR/L3/MTC/EP0140 79 NR/L3/MTC/EP0141 79 NR/L3/MTC/EP0143 79	NR/L3/RMVP/40031 116 NR/L3/SCO/308 102 NR/L3/SCO/311 103 NR/L3/SCO/313 103 NR/L3/SCO/314 104 NR/L3/SCO/320 104 NR/L3/SIG/10046 147 NR/L3/SIG/1064 147 NR/L3/SIG/10661 147 NR/L3/SIG/10663 147 NR/L3/SIG/10663 147 NR/L3/SIG/10663 147 NR/L3/SIG/10665 147 NR/L3/SIG/11201 148 NR/L3/SIG/11665 147 NR/L3/SIG/11665 147 NR/L3/SIG/11761 149 NR/L3/SIG/11767 150 NR/L3/SIG/19102 150	NR/L3/TRK/1101 194 NR/L3/TRK/1102 195 NR/L3/TRK/2049 195 NR/L3/TRK/2070 195 NR/L3/TRK/3010 195 NR/L3/TRK/3011 195 NR/L3/TRK/3012 195 NR/L3/TRK/3012 195 NR/L3/TRK/3012 195 NR/L3/TRK/3012 196 NR/L3/TRK/3201 196 NR/L3/TRK/3202 196 NR/L3/TRK/3202 196 NR/L3/TRK/3203 196 NR/L3/TRK/3204 196 NR/L3/TRK/3204 196 NR/L3/TRK/3204 196 NR/L3/TRK/3210 196 NR/L3/TRK/3220 196 NR/L3/TRK/3240 196 NR/L3/TRK/3240 196 NR/L3/TRK/3240 196 NR/L3/TRK/3240 196 NR/L3/TRK/3241 197
NR/L3/INI/TK0040 .98 NR/L3/INI/TK0040 .117 NR/L3/INI/ZEN0098 .77 NR/L3/MTC/EN0098 .77 NR/L3/MTC/EN0100 .77 NR/L3/MTC/EN0100 .77 NR/L3/MTC/EN0101 .77 NR/L3/MTC/EN0102 .78 NR/L3/MTC/EN0103 .78 NR/L3/MTC/EN0104 .78 NR/L3/MTC/EN0105 .78 NR/L3/MTC/EN0105 .78 NR/L3/MTC/EN0105 .78 NR/L3/MTC/EP0036 .78 NR/L3/MTC/EP0037 .78 NR/L3/MTC/EP0038 .79 NR/L3/MTC/EP0140 .79 NR/L3/MTC/EP0140 .79 NR/L3/MTC/EP0143 .79 NR/L3/MTC/EP0143 .79 NR/L3/MTC/EP0144 .79 NR/L3/MTC/EP0143 .79 NR/L3/MTC/EP0143 .79 NR/L3/MTC/EP0144 .79 NR/L3/MTC/EP0143 .79 NR/L3/MTC/EP0144 .79	NR/L3/RMVP/40031 116 NR/L3/SCO/308 102 NR/L3/SCO/311 103 NR/L3/SCO/313 103 NR/L3/SCO/314 104 NR/L3/SCO/320 104 NR/L3/SCO/320 104 NR/L3/SIG/10064 147 NR/L3/SIG/10661 147 NR/L3/SIG/10661 147 NR/L3/SIG/10663 147 NR/L3/SIG/10663 147 NR/L3/SIG/10663 147 NR/L3/SIG/11201 148 NR/L3/SIG/11761 149 NR/L3/SIG/11767 150	NR/L3/TRK/1101 194 NR/L3/TRK/1102 195 NR/L3/TRK/2049 195 NR/L3/TRK/2070 195 NR/L3/TRK/3001 195 NR/L3/TRK/3011 195 NR/L3/TRK/3012 195 NR/L3/TRK/3013 195 NR/L3/TRK/3105 196 NR/L3/TRK/3202 196 NR/L3/TRK/3200 196 NR/L3/TRK/3200 196 NR/L3/TRK/3240 196

Copyright Network Rail Provided by IHS Markit under license with Network Rail No reproduction or networking permitted without license from IHS

Page 216

	_
NR/L3/TRK/3260	
NR/L3/TRK/3261	
NR/L3/TRK/326219	
NR/L3/TRK/3310	
NR/L3/TRK/340219	
NR/L3/TRK/340519	
NR/L3/TRK/340619	
NR/L3/TRK/3407	
NR/L3/TRK/3510	
NR/L3/TRK/3530	
NR/L3/TRK/3701	
NR/L3/TRK/4004	
NR/L3/TRK/4041	
NR/L3/TRK/4900	
NR/L3/TRK/6001	
NR/L3/TRK/6002	
NR/L3/TRK/7002	
NR/L3/TRK/7004	
NR/L3/TRK/7005	
NR/PRC/MPI/CP0037	
NR/PRC/MPI/ST0029	
NR/PRC/MPI/TK0022	
NR/PS/ELP/00003	
NR/PS/ELP/00006	
NR/PS/ELP/000075	
NR/PS/ELP/00008	
NR/PS/ELP/000215	
NR/PS/ELP/00022	
NR/PS/ELP/210725	
NR/PS/ELP/211015	
NR/PS/ELP/27182	
NR/PS/ELP/27188	
NR/PS/ELP/27196	
NR/PS/ELP/271905	
NR/PS/ELP/27220	
NR/PS/ELP/27236	
NR/PS/SIG/00018	
NR/PS/TEL/00014	
NR/PS/TEL/00015	
NR/PS/TEL/00025	
NR/PS/TEL/00026	
NR/PS/TEL/00027	
NR/PS/TEL/00028	
NR/PS/TEL/30107	
NR/PS/TEL/31102	
NR/SIN/092	
NR/SIN/1136	
NR/SIN/126	51
NR/SIN/143	
NR/SIN/150)8
NR/SIN/155	51
NR/SIN/157)8
NR/SIN/158	99
NR/SIN/160	99
NR/SIN/161	31
NR/SIN/16216	
NR/SIN/163	
NR/SIN/165	
NR/SIN/166	
NR/SIN/167	
NR/SIN/169	
NR/SIN/17310	
NR/SIN/180	
NR/SIN/18010	
NR/SIN/181	
NR/SIN/183	
NR/SP/CTM/011	
NR/SP/CTM/015	
NR/SP/CTM/016	
NR/SP/CTM/017	
NR/SP/CTM/032	
NR/SP/ELP/21014	
NR/SP/ELP/21018	
NR/SP/ELP/21019	
NR/SP/ELP/21020	
NR/SP/ELP/21021	
NR/SP/ELP/21026	
NR/SP/ELP/21028	
NR/SP/ELP/21030	
	r 1

NR/SP/ELP/21033 .																		17
NR/SP/ELP/21036 .																		
NR/SP/ELP/21041 .																		
NR/SP/ELP/21046 .																		
																		.47 .47
NR/SP/ELP/21051 . NR/SP/ELP/21060 .																		
																		.48
																		.48
																		.48
																		.48
																		.48
																		.48
																		.48
																		.48
																		.49
																		.49
		•		·					•				• •				·	.49
NR/SP/ELP/27021 .									•									.49
																		.49
NR/SP/ELP/27044 .																		.49
NR/SP/ELP/27169.																		.49
NR/SP/ELP/27175 .																		.49
NR/SP/ELP/27176.																		.49
NR/SP/ELP/27178.																		.49
NR/SP/ELP/27183.																		.50
NR/SP/ELP/27192.																		.50
NR/SP/ELP/27193.																		.50
NR/SP/ELP/27195.																		.50
NR/SP/ELP/27200 .																		.50
NR/SP/ELP/27202 .																		
NR/SP/ELP/27203 .																		
NR/SP/ELP/27205.																		
NR/SP/ELP/27210 .																		
NR/SP/ELP/27217 .																		
NR/SP/ELP/27224 .																		
NR/SP/ELP/27228 .																		
NR/SP/ELP/27234 .																		
NR/SP/ELP/27242 .																		
NR/SP/ELP/27243 .																		
NR/SP/ELP/27300 .																		
NR/SP/ELP/40041 .																		
NR/SP/ELP/40042 .																		
NR/SP/ELP/40067 .																		
																		.69
NR/SP/ERG/00005																		
NR/SP/OHS/00114 NR/SP/OHS/00122																		119
																		119
					·													119
	·	·	• •	·	·													124
NR/SP/SIG/02024 .	·	·	• •	·	·													124
NR/SP/SIG/10040 .	·	·	• •	·	·	•	• •	·	•	• •	·	·	• •		•	·		124
NR/SP/SIG/11130 .	·	·	• •	·	·	·	• •	·	•	• •	·	·	• •	•	•	·		124
NR/SP/SIG/19253 .	·	·	• •	·	·	·	• •	·	•	• •	·	·	• •	•	•	·		124
																		124
																		124
NR/SP/SIG/50003 .	·	•		·	·	•	• •	·	•	• •	·	·	• •		•	·	·	124
																		124
																		125
																		125
																		125
																		125
																		165
																		165
																		165
		-		-	-	-					-	-				-	-	165
									•								. '	165
NR/SP/TEL/50016 .									•								. '	165
NR/SP/TRK/0133 .																	.'	180
NR/SP/TRK/1110																	. '	180
NR/SP/TRK/8011																	.'	180
NR/SP/TRK/9003 .																	.'	180
NR/SPEC/1003																	.'	128
NR/WI/ELP/27052 .																		.64
																		.64
																		.64
																		.64
																		.64
																		.64
																		.65
																		.65
																		155
																		177
																		177
																		177
																		177
																		199
	·	Ĩ		·	ſ	•	• •	•	Ĩ.,		•	•				`	Ċ	20

																	000
NR/WI/TRK/03																	
RT/CE/C/015		• •						• •	• •	• •		•	•				.36
RT/CE/P/018												•					180
RT/CE/P/027																	180
RT/CE/P/044																	.26
RT/CE/S/001																	182
RT/CE/S/002																	180
RT/CE/S/002	• • •	• •															182
	• • •	• •															
RT/CE/S/008	• • •	• •	·	·	• •	•									• •		180
RT/CE/S/009	• • •	• •	·	·	• •	·											180
RT/CE/S/010																	182
RT/CE/S/012																	182
RT/CE/S/013																	182
RT/CE/S/014																	181
RT/CE/S/016																	182
RT/CE/S/019																	182
RT/CE/S/021						-											183
RT/CE/S/023		• •	•	•	• •												183
	• • •	• •	•	•	• •	•											
RT/CE/S/024	• • •	• •	·	·	• •	•									• •		183
RT/CE/S/025	• • •	• •	·	·	• •	·	•										183
RT/CE/S/026																	183
RT/CE/S/027																	183
RT/CE/S/028																	183
RT/CE/S/033																	183
RT/CE/S/034																	181
RT/CE/S/037		. '															
RT/CE/S/042																	
RT/CE/S/042		• •	•	•	• •												183
RT/CE/S/043	• • •	• •	•	•	• •	•											181
	• • •	• •	•	·	• •	•	• •								• •		
RT/CE/S/051	• • •	• •	·	·	• •	•											181
RT/CE/S/052																	183
RT/CE/S/056		• •															181
RT/CE/S/057												•					181
RT/CE/S/063																	181
RT/CE/S/064																	182
RT/CE/S/069																	119
RT/CE/S/077																	182
RT/CE/S/080																	.26
RT/CE/S/082		• •	•	•													.26
	• • •	• •	•	•	• •		• •										.20
RT/CE/S/084	• • •	• •	•	·	• •	•	•										
RT/CE/S/087	• • •																.26
RT/CE/S/089																	.26
RT/CE/S/091																	.26
RT/CE/S/130																	184
RT/CE/S/131																	184
RT/D/P/003 .																	.69
RT/D/S/006 .																	125
RT/E/C/11724		• •	Ċ	Ċ													157
RT/E/C/11772	• •	• •	•	•	• •												157
RT/E/C/11821	• •	• •	•	•	• •		•										157
	• •	• •	•	•	• •		• •	• •	• •	• •	• •	•	•	• •			
RT/E/C/17904	• • •	• •	•	·	• •	•	•	• •	• •	• •	• •	•	·	• •	• •		157
RT/E/C/19008		• •	·	·	• •	·	• •	• •	• •	• •	• •	•	·	• •	• •		157
RT/E/C/19010																	157
RT/E/C/19014																	158
RT/E/C/19015							•										158
RT/E/C/19016																	158
RT/E/C/19019																	158
RT/E/C/19023																	158
RT/E/C/19024																	158
RT/E/C/19025																	158
RT/E/C/19026																	158
RT/E/C/19030																	158
RT/E/C/19032																	158
RT/E/C/19032																	
																	159
RT/E/C/19039																	159
RT/E/C/19040																	159
RT/E/C/19041																	159
RT/E/C/19044																	159
RT/E/C/19045																	159
RT/E/C/19046																	159
RT/E/C/19048																	159
RT/E/C/19050																	159
RT/E/C/19050																	159
RT/E/C/19051 RT/E/C/19052																	159
RT/E/C/19254																	160
RT/E/C/19257																	160
RT/E/C/19258																	160
RT/E/C/19259																	160
RT/E/C/19262																	160
RT/E/C/19265																	160
RT/E/C/19269																	160
RT/E/C/27003																	.68
RT/E/C/27035																	116
RT/E/C/45002																	.68
RT/E/C/45002																	.00 160
RT/E/C/50007													·	• •	• •	• •	160

By Reference Number

RT/E/C/50008160	F
RT/E/C/50009161	R
RT/E/C/50013161	R
RT/E/C/50018161	R
RT/E/G/00007	R
RT/E/G/00013161	R
RT/E/G/00028161	R
RT/E/G/2722568	R
RT/E/P/10024	R
RT/E/P/10025125	R
RT/E/P/24000	R
RT/E/P/24010	F
RT/E/P/27180	F
RT/E/PS/00002128	F
RT/E/PS/00005128	F
RT/E/PS/00009128	F
RT/E/PS/00011128	F
RT/E/PS/00012128	F
RT/E/PS/00016111	F
RT/E/PS/00032128	R
RT/E/PS/00801128	R
RT/E/PS/11755129	R
RT/E/PS/11756129	F
RT/E/PS/11757129	F
RT/E/PS/11760129	F
RT/E/PS/11762129	F

RT/E/PS/11763	3
RT/E/PS/11764	
RT/E/PS/11765	5
RT/E/S/02026	
RT/E/S/10015	
RT/E/S/10029	
RT/E/S/10031	
RT/E/S/10041	
RT/E/S/10059	
RT/E/S/10060	
RT/E/S/10062	
RT/E/S/10065	
RT/E/S/10067	126
RT/E/S/10073	
RT/E/S/10073	
RT/E/S/10083	
RT/E/S/10003	
RT/E/S/10110 RT/E/S/10127	
RT/E/S/10131	
RT/E/S/10133	
RT/E/S/10134	
RT/E/S/10137	
RT/E/S/10138	
RT/E/S/10178	
RT/E/S/11189.	
RT/E/S/11752	

RT/E/S/17004127
RT/E/S/17005127
RT/E/S/17503127
RT/E/S/17504
RT/E/S/21136
RT/E/S/24017
RT/E/S/27223
RT/E/S/40017
RT/E/WI/0011265
RT/E/WI/00113178
RT/E/WI/27130
RT/ENGP/06
RT/LS/CAT004
RT/LS/G/00002
RT/LS/G/00022
RT/LS/G/00023
RT/LS/P/00769
RT/LS/P/034118
RT/LS/P/200106
RT/LS/P/250106
RT/SRS/2001127
STDCHAL-APP-A8
STDCHAL-GUIDE-A

251/V Overhead Line Equipment Insulators	4	0
25kV Overhead Line Equipment Insulators		
25kV Rotating Post Type Isolators		
25kVAC Single Phase Switchgear and Ancillary Equipment	5	4
3 Phase High Voltage Outage Management		
33C1 Check Rails		
50 Cycle Single Phase AC Electrification Overhead Line Equipment		
750V DC Track Voltage Relays		
A Guide to Track Geometry Trend Analysis as a Precursor to Speed Restrictions		
A Guide to Track Geometry Trend Analysis as a Precursor to Speed Restrictions		
A.C. Electric Traction Energy Subsystems - System Design Principles		
AC Electrified Lines Earthing and Bonding AC Phase-sensitive Track Circuits		
Acceptance of High Mast Winching Mechanisms and Associated Equipment	4	9
Access Through Land Belonging to an Outside Party		
Accident and Incident Reporting and Investigation		
Adjustable Tie Bar for Rail Clamp Point Lock		
Advanced Apprenticeship Scheme and Foundation Degree (Part-time) Programme Administration		
Advanced SSI Go/No-Go Tester Specification		
All operation of Designations for Switching Stations, Auxiliary Supply Points, Electrical Sections, Overhead Line Switches, Circuit Breakers and the Like,	. 10	0
for AC Electrified Lines	4	9
Alterations to Authorised Line Speeds	. 14	2
Alterations to Signalling Power Systems		
Ancillary Equipment Enclosures for 25kV Structure Mounted Outdoor Switchgear		
Application of a BR Standard Short Circuiting Bar in an Emergency Application of Short Circuits for Conductor Rail Isolations		
Application of the Construction (Design and Management) Regulations to Network Rail Construction Projects		
Arrangements for Isolation of the Conductor Rail for Pre-planned Possessions of the Line		
Arrangements for the Exchange of Asset Data and the Continuing Maintenance of Assets Undergoing Change		
Asbestos Management		
Assembly of BR Mk111 4-and 6-hole insulated Joints		
Assessing the Risk of Stress in the Workplace		
Assessment of Footbridges Assessment of Operational Property Structures		
Assessment of Strength of Rails with Localised Head Loss in Tunnels		
Asset Condition Assessments for Telecoms Renewals & Enhancement Planning	. 17	6
Asset Data Governance Framework Manual		
Asset Data Management for Ellipse and GEOGIS		
Asset Data Policy		
Asset Management of Station Information and Surveillance Systems (SISS) Asset Management Policy for Electrical Power Assets	.17	2
Asser Management Policy for Electrical Power Assers		
Assurance, Performance and Monitoring of Rail Vehicles.		
Aster and Aster21 Track Circuit Manual		
ATG (Absolute Track Geometry) Maintenance Process Using 'ATG Geometry Methods'		
ATG (Absolute Track Geometry) Maintenance Process Using 'ATG Lite Method'		
Audit Protocol Preparation Within Maintenance Organisation		
Automated Route Setting Specification.		
Axle Counter System – Operational and safety principles		
Axle Counter System Design Principles & Generic Application Rules		
Axle Counter System Handbook		
Barrier Boom Light Units for Level Crossings		
Bedford - Bletchley: Control and use of VHLC Local Panels Best Practicable Means: Control of Noise and Vibration From Construction Operations		
Best Practicable Means. Control of Noise and Vibration From Construction Operations		
Booster Transformer Outages		
Booster Transformer Outages: Managing the Consequences for Telecommunication Systems		
Boundary Management Manual		
Briefing Materials for NR/L2/TRK/2102 Issue 8: Design and Construction of Track - Summary and Details of Changes and Further Explanation Behind Changes .		
Buildings and Architecture: Instructing Reactive, Minor Emerging Works and Business Plan Interventions		
Buildings, Stations & Depots Engineering Policy Buried Cable Route and Cable Route Through Station Platform		
Buried Services Data Feedback		
Buried Services Data Provision		
Business Continuity Management		
Business Process for Selection of Point Operating Equipment		
Business Process for Special Inspection Notices	- 3	
CAD Cell Library Calculation and Analysis of Overhead Contact System Geometry	. 13	
Calculation and Analysis of Overhead Contact System Geometry	. 13 6	8
	. 13 6 4	8 9
Calculation and Analysis of Overhead Contact System Geometry Calculation of Protection Settings for 3-phase H.V. Distribution Systems	. 13 6 4 6	8 9 5
Calculation and Analysis of Overhead Contact System Geometry Calculation of Protection Settings for 3-phase H.V. Distribution Systems Calculation of Protection Settings for DC Track Feeders Calibration Work Instruction Manual Cast Austenitic Manganese Steel Crossings	. 13 6 4 6 11 . 18	8 9 5 4 2
Calculation and Analysis of Overhead Contact System Geometry Calculation of Protection Settings for 3-phase H.V. Distribution Systems Calculation of Protection Settings for DC Track Feeders Calibration Work Instruction Manual Cast Austenitic Manganese Steel Crossings Cast Chairs, Baseplates and Blocks	. 13 6 4 6 11 . 18	8 9 5 4 2
Calculation and Analysis of Overhead Contact System Geometry Calculation of Protection Settings for 3-phase H.V. Distribution Systems Calculation of Protection Settings for DC Track Feeders Calibration Work Instruction Manual Cast Austenitic Manganese Steel Crossings Cast Chairs, Baseplates and Blocks Cast Crossing Inspection and Replacement - NR56 JEZ 1:13 Design	. 13 6 4 6 11 . 18 . 18 . 20	8 9 5 4 2 8
Calculation and Analysis of Overhead Contact System Geometry Calculation of Protection Settings for 3-phase H.V. Distribution Systems Calculation of Protection Settings for DC Track Feeders . Calibration Work Instruction Manual Cast Austenitic Manganese Steel Crossings Cast Chairs, Baseplates and Blocks Cast Crossing Inspection and Replacement - NR56 JEZ 1:13 Design Catalogue of Network Rail Standards	. 13 6 4 6 11 . 18 . 18 . 20 2	8 9 5 4 2 2 8 3
Calculation and Analysis of Overhead Contact System Geometry Calculation of Protection Settings for 3-phase H.V. Distribution Systems Calculation of Protection Settings for DC Track Feeders Calibration Work Instruction Manual Cast Austenitic Manganese Steel Crossings Cast Chairs, Baseplates and Blocks Cast Crossing Inspection and Replacement - NR56 JEZ 1:13 Design	. 13 6 4 6 . 11 . 18 . 18 . 20 2 . 18	8 9 5 4 2 2 8 3 4
Calculation and Analysis of Overhead Contact System Geometry Calculation of Protection Settings for 3-phase H.V. Distribution Systems Calculation of Protection Settings for DC Track Feeders Calibration Work Instruction Manual Cast Austenitic Manganese Steel Crossings Cast Chairs, Baseplates and Blocks Cast Crossing Inspection and Replacement - NR56 JEZ 1:13 Design Catalogue of Network Rail Standards Categorisation of Track.	. 13 6 4 6 11 . 18 . 18 . 20 2 . 18 2 . 18	8 9 5 4 2 2 8 3 4 9
Calculation and Analysis of Overhead Contact System Geometry	. 13 6 4 6 11 . 18 . 18 . 18 20 2 2 6 7	895422834978
Calculation and Analysis of Overhead Contact System Geometry	. 13 6 4 . 11 . 18 . 18 . 20 20 2 . 18 17 6 7 13	8954228349785
Calculation and Analysis of Overhead Contact System Geometry	. 13 6 4 6 11 . 18 . 18 . 18 . 20 2 . 18 17 6 7 6 7 7 8	89542283497854

Communications with Emergency Services - ETD Network Testing Procedures	
Competence & Training in On Track Plant Operation.	
Competence and Training for Emergency Evacuation Wardens and Persons Responsible for Fire Safety	
Competence and Training for the Maintenance of Traction and Rolling Stock and On-track Machines	
Competence and Training in Civil Engineering	
Competence and Training in Die Conductor Rain Engineering	
Competence and Training in Lookout Operated Warning Systems.	33
Competence and Training in Managing Site Safety	
Competence and Training In OLE Construction Engineering	
Competence and Training in Overhead Line Engineering	
Competence and Training in Planning	
Competence and Training in Portable Transportable and Mobile Plant Operation	
Competence and Training in Safe System of Work Planner	
Competence and Training in Signal Engineering	
Competence and Training in the Loading and Load Examination of Infrastructure Wagons (Including Special Vehicles)	
Competence and Training in Track Engineering	
Competence and Training in Track Safety	
Competence and Training in Track Welding, Weld Inspection and Ancillary Processes	
Competence and Training in Traction Power Distribution	
Competence Management	
Competence Management	
Compliance with Fixed Telecoms Network Design Criteria	
Component Kits for BR MkIII 4- and 6-Hole Glued Insulated Joints.	
Concrete for Overhead Line Equipment Structures.	
Conductor Rail Equipment Working Instructions	
Configuration Management and Change to Protection and Control Systems	
Construction Noise Mitigation Through Section 61 Consent Process	
Content and Preparation of Control Room Instructions	
Continuous Welded Rail (CWR) Track	187
Contract Requirements - Quality	95
Control and Testing with Rolling Stock Using Special Operating Instructions	110
Control of On-track Machines	
Control of Rail Vehicle Testing	
Control of the Issue of S & T Keys from Unipart Rail	
Control of Wheel Impact Forces	
Control Room Design Specification, Process and Guidance	
Controlled Climate Trackside Housing for Telecommunications Equipment Controlled Publications - Document Control Handbook	
Controlled Publications - Document Control Handbook	
Controlled Publications - Issue and Accountabilities	
Controls Manual	/ 4
Core Maintenance for Traversers	
Core Maintenance for Wheel/Bogie Drops	
Core Maintenance Specification for Overhead Trolley Jumper Systems	
Core Maintenance Specification for Powered Scrubber/ Sweeper	111
Corporate Archive Policy	73
Corporate Environment Manual	69
Corporate Records Retention Schedule	
Corrective Maintenance (Faulting) of Operational Telecoms Assets	
Corrective Maintenance of Signalling Assets	
Covtec Supplementary Audible Warning Device (SAWD)	
Critical Asset – Repeat Failure Escalation Process	
Critical Rail Temperature (CRT) Management Plan	
Cross Track Cable Management Customer requirements for the Provision of Train Running Information on Stations	
DC Electrified Lines Working Instructions	
DC Electrified Track, Electrical Protection Arrangements for Work on or Near Conductor Rails	
DC Track Circuits	
De-icing of Operational Property Assets	
Delivering High Quality S&C Renewals	
Delivering Works Within Possessions	
Depot Facilities	114
Depot Protection Equipment List (formerly CP-PM-023)	116
Design and Construction of Track	
Design and Installation of Carriage Washing Machines	
Design and Installation of Composite Aluminium/stainless Steel Conductor Rail and Associated Equipment on DC Electrified Lines	
Design and Installation of Cranes	
Design and Installation of Electric Track Equipment for DC Electrified Lines	
Design and Installation of Fuelling, Lubrication Oil and Coolant Storage and Delivery Systems	
Design and Installation of Negative Bonding and Associated Equipment on DC Electrified Lines Design and Installation of Negative Bonding and Associated Equipment on High Current DC Electrified Lines	
Design and installation of Overhead Line Foundations	
Design and Installation of Station Cabling	
Design and Installation of Station Cabling	
Design and Installation of Steel Conductor Kair and Associated Equipment for DC Electrined Lines	
Design and Installation of Turntables	
Design and Installation of Underfloor Wheel Lathes	
Design and Installation Requirements for Driver Only Operation (Passenger) Systems	
Design and Installation Requirements for Public Announcement, Voice Alarm and Long Line Public Announcement Systems	172
Design of Bridges	32
Design of Earthing and Bonding Systems for 25kV AC Electrified Lines	
Design of Emergency and Temporary Speed Restrictions	
Design of Overhead Line Structures	
Design of Retention Toilet Servicing Installations	49

Page 220

By Document Title

Design Specification S&C System:- NR60/HPSS and NR60/Hydrive Configurations	
Design, Acquisition and Engineering Change for Rail Vehicles and On-track Plant.	
Design, Installation and Maintenance of Modular Bearer Joints	
Design, Installation and Testing of Earthing in Signalling Power Systems	
Developing Extreme Weather Plans	
Digital Railway Ready Signalling	
Digital Subscriber Line Transmission Equipment	
Disposal of Records	7
Disposal of Redundant Assets	
Dissemination of Urgent Operating Advice	
Distribution Work Instructions	6
Do Maintenance Task	
Document and Records Management	
Document Creation and Approval	
Document Index for In-sourcing of Thales	
Document Index for Transfer of Stoke Telecoms Engineering Centre Staff from the FTN/GSM-R Project	
Document Management Manual	
Drainage Systems Manual	
Driving Cab Passes	
Drugs and Alcohol Policy	
E&P Records Management Process	
Earthing and Bonding at North Pole International Depot Earthing Systems for DC Traction Substations, Track Paralleling Huts and Similar Equipment Locations	
Electric Point Heating	
Electric Track Equipment Layout Design for DC Electrified Lines	
Electric frack Equipment Layout Design for DC Electrified Lines.	
Electromagnetic Compatibility (EMC) Assurance Process	
Electronic Signatures	
Electronic Visual Customer Information Systems	
Electroslag Welded Vees for Part-welded Crossings	
Ellipse for Network Rail Work Management	7
Ellipse Management Handbook	
EMC Strategy for Network Rail	
EMC Strategy for Network Rail	
Emergency Disconnection of Grid Supply Feeders for DC Electrification	
Emergency Response Manual	
Energisation of Commercial and Operational Radio Antenna Systems	
Engineering Architectural Assurance of Building and Civil Engineering Works	2
Engineering Assurance Arrangements for Communications Engineering Schemes and Services	
Engineering Assurance Arrangements for Signalling Engineering Schemes and Services	
Engineering Assurance Arrangements for Track Engineering Projects	
Engineering Assurance for T&RS, OTM and OTP Projects	
Engineering Assurance of Standard Designs and Details for Building and Civil Engineering Works	
Engineering Assurance Requirements for Design and Implementation of Electrical Power Engineering Infrastructure Projects	
Engineering Assurance Requirements for Ergonomics Within Design and Development Projects	
Engineering Deliverable Requirements for Electrical Power Asset Design	
Engineering Management for Projects	
Engineering Verification	
Enterprise Risk Management	
Environment and Social Management System Requirements Environment and Social Performance Policy	
Environment Management Standard	
Environment Management System for Infrastructure Maintenance	
Environmental Performance Indicators	
Equipment Specification for the Filament Lamp (Type SL35) for use in the Long Range Colour Light Signal	
Equivalent Cable Sizes for Signalling Power Distribution Cables	
ERSE Mk.4 Product Specification	
Evaluation and Assessment of Earthworks	
Examination of DC Traction Electrification Equipment in Light Maintenance Depots	
Examination of Earthworks Manual	
Examination of Pressure Vessels	
Examinations, Inspections and Assessments of Buildings & Architecture Assets: Structures and Fabric	
Exploiting New Technology	
Failure Escalation of Servo Type Hot Axle Bearing Detector (HABD) Equipment	
Fatigue Risk Management	
Fault Priority and Response Times for Operational Telecommunications Services	
Fire Safety – Fire Extinguishers	
Fire Safety – Fire Log Book	
	7
Fire Safety – Maintenance	
Fire Safety – Maintenance Fire Safety – Managed Stations	
Fire Safety – Maintenance Fire Safety – Managed Stations Fire Safety – Offices and Competency and Training Delivery Centres	7
Fire Safety – Maintenance Fire Safety – Managed Stations Fire Safety – Offices and Competency and Training Delivery Centres Fire Safety – Operational Estate	
Fire Safety – Maintenance Fire Safety – Managed Stations Fire Safety – Offices and Competency and Training Delivery Centres Fire Safety – Operational Estate Fire Safety – Property: Business Space, Freight & Miscellaneous Portfolios	
Fire Safety – Maintenance Fire Safety – Managed Stations Fire Safety – Offices and Competency and Training Delivery Centres Fire Safety – Operational Estate Fire Safety – Property: Business Space, Freight & Miscellaneous Portfolios Fire Safety Policy	
Fire Safety – Maintenance Fire Safety – Managed Stations Fire Safety – Offices and Competency and Training Delivery Centres Fire Safety – Operational Estate Fire Safety – Property: Business Space, Freight & Miscellaneous Portfolios Fire Safety Policy First Aid at Work	
Fire Safety – Maintenance Fire Safety – Managed Stations Fire Safety – Offices and Competency and Training Delivery Centres Fire Safety – Operational Estate Fire Safety – Property: Business Space, Freight & Miscellaneous Portfolios Fire Safety Policy First Aid at Work First Aid at Work Fixed Plant Equipment Reporting	7 7 7 7 7 7 7 7 12 5
Fire Safety – Maintenance Fire Safety – Managed Stations Fire Safety – Offices and Competency and Training Delivery Centres Fire Safety – Operational Estate Fire Safety – Property: Business Space, Freight & Miscellaneous Portfolios Fire Safety Policy First Aid at Work Fixed Plant Equipment Reporting Fixed Plant Standards Maps	
Fire Safety – Maintenance Fire Safety – Managed Stations Fire Safety – Offices and Competency and Training Delivery Centres Fire Safety – Operational Estate Fire Safety – Property: Business Space, Freight & Miscellaneous Portfolios Fire Safety Policy First Aid at Work First Aid at Work Fixed Plant Equipment Reporting. Fixed Plant Standards Maps Fixed Plant Work Instructions	
Fire Safety – Fire Risk Assessment Fire Safety – Maintenance Fire Safety – Managed Stations Fire Safety – Offices and Competency and Training Delivery Centres Fire Safety – Operational Estate Fire Safety – Property: Business Space, Freight & Miscellaneous Portfolios Fire Safety Policy First Aid at Work Fixed Plant Equipment Reporting Fixed Plant Standards Maps Fixed Plant Work Instructions Fixed Plant Work Instructions Fiash-weld Rails: Depot-welded Strings Flash-welded Pails: Crossinge. Switch Pails and Transition Pails	7 7 7 7 7 7 7 7 7 7 7 7 7 7 7 7 7 7 7
Fire Safety – Maintenance Fire Safety – Managed Stations . Fire Safety – Offices and Competency and Training Delivery Centres . Fire Safety – Operational Estate . Fire Safety – Property: Business Space, Freight & Miscellaneous Portfolios . Fire Safety Policy First Aid at Work . Fixed Plant Equipment Reporting . Fixed Plant Equipment Reporting . Fixed Plant Standards Maps . Fixed Plant Work Instructions . Flash-weld Rails: Depot-welded Strings . Flash-welded Rails: Crossings, Switch Rails and Transition Rails	7 7 7 7 7 7 7 7 7 7 7 7 7 7 7 7 7 7 7
Fire Safety – Maintenance Fire Safety – Managed Stations Fire Safety – Offices and Competency and Training Delivery Centres Fire Safety – Operational Estate Fire Safety – Property: Business Space, Freight & Miscellaneous Portfolios Fire Safety Policy First Aid at Work Fixed Plant Equipment Reporting Fixed Plant Equipment Reporting Fixed Plant Standards Maps Fixed Plant Work Instructions Fixed Plant Work Instructions Flash-welded Rails: Crossings, Switch Rails and Transition Rails Flash-welded Rails: Site-welded Strings	7 7 7 7 7 7 7 7 7 7 7 7 7 7 7 7 7 7 7
Fire Safety – Maintenance Fire Safety – Managed Stations Fire Safety – Offices and Competency and Training Delivery Centres Fire Safety – Operational Estate Fire Safety – Property: Business Space, Freight & Miscellaneous Portfolios Fire Safety Policy. First Aid at Work Fixed Plant Equipment Reporting Fixed Plant Standards Maps . Fixed Plant Work Instructions Fixed Plant Work Instructions Flash-weld Rails: Depot-welded Strings Flash-welded Rails: Site-welded Strings Functional Requirements for Safety Related Communications Equipment for On Track Plant Working	7 7 7 7 7 7 7 7 7 7 7 7 7 7 7 7 7 7 7
Fire Safety – Maintenance Fire Safety – Managed Stations Fire Safety – Offices and Competency and Training Delivery Centres Fire Safety – Operational Estate Fire Safety – Property: Business Space, Freight & Miscellaneous Portfolios Fire Safety Policy First Aid at Work Fixed Plant Equipment Reporting Fixed Plant Equipment Reporting Fixed Plant Standards Maps Fixed Plant Work Instructions Fixed Plant Work Instructions Flash-welded Rails: Crossings, Switch Rails and Transition Rails Flash-welded Rails: Site-welded Strings	7 7 7 7 7 12 5 5 6 6 6 6 6 6 6 8 8 8 8 8 8 18 18 18 18 18 18 18 18 18

General Maintenance Parameters for Overhead Line Electrification Equipment	
	55
Generic Environmental Management for Light Maintenance Depots	70
Geotechnical Design	
Geotextiles	
Good Practice Guide - Acic Track Circuit Leaf Fall Detection Unit	
Governance for Railway Investment Projects (GRIP) - Closing a Project	
Governance for Railway Investment Projects (GRIP) - Controlling a Stage	
Governance for Railway Investment Projects (GRIP) – Initiating a Project	
Governance for Railway Investment Projects (GRIP) - Leading a Project	
Governance for Railway Investment Projects (GRIP) - Managing a Stage Boundary	
Governance for Railway Investment Projects (GRIP) – Programmes	
Governance for Railway Investment Projects (GRIP) – Projects	
Governance for Railway Investment Projects (GRIP) – Starting a Project	
Graffiti, Litter and Fly-tipping Management	78
Ground Investigation	
GSM-R Air Interface Functionality, Availability Management and Compliance Validation	172
Guidance for Compatibility Between Electric Trains and Electrification Systems	
Guidance for Completing the Standards Challenge Application Form	
Guidance for Consideration of TASS Balises During Railway Engineering Activities.	
Guidance For Consideration of TPWS During Railway Engineering Activities	
Guidance for Electric Cable Installations Associated With Plant and Machinery in B.R. Underground and Other Specified Locations	
Guidance for Electrical Installations on Rail Premises (Including Plugs, Sockets, Trailing Leads and Appliances)	67
Guidance for Signalling Power Supplies	
Guidance for the Design, Specification and Maintenance of Hydraulic Systems	
Guidance for the Technical Management of Booster Transformer Outages	
Guidance Manual for Stations and Depots – Equipment Maintenance	
Guidance Note for New and Upgraded Lifts	
Guidance Note for Signalling Power Supply Design	
Guidance Note for the Management of Safety Related Reports for Telecoms Failures	178
Guidance Note for Uninterruptible Power Supply (UPS) Equipment	
Guidance on Contractual Health and Safety Requirements	
Guidance on Taking Possession of Withdrawable DC Circuit Breakers	
Guidance on the Management of Door to Door Work and Travel Time	
Hand Arm Vibration Management	90
Handbook for EBI Track 200 Audio Frequency Track Circuit	
Handbook for EBI Track 400 Audio Frequency Track Circuit	
Handbook for the Examination of Structures	
Health & Safety Notice Boards	
Health Screening and Health Surveillance for Noise Induced Hearing Loss	
Health Surveillance and Management of Diagnoses for Hand-Arm Vibration Syndrome	
Health Surveillance for Silica and Asbestos and the Management of Diagnosed Occupational Respiratory Conditions	
High Risk Sites for Wrong Side Track Circuit Failures in Leaf Fall Areas and for Low Rail Adhesion	105
High Street Environment & Conditions for Work Outside Network Rail Managed Infrastructure	
Highways Interface Planning in Infrastructure Maintenance	
How to Change Utility Supplies	
HPSS Handbook	
HVI Track Circuits	
Hy-Drive Supplementary Point Drive System	150
Identification and Colours for Signalling Power Distribution Cables	
Identification and Inspection of Two-Levelled S&C	208
Identification of Bonds on all Electrified Lines Except the Southern Areas of Network Rail	
Identification of Component Failures in 25kV Overhead Line Equipment	
Identification of Component Failures in 25kV Overhead Line Equipment IECC Applications Manual Contents	
Identification of Component Failures in 25kV Overhead Line Equipment	
Identification of Component Failures in 25kV Overhead Line Equipment IECC Applications Manual Contents IECC Internal Subsystems Communications Requirements	127
Identification of Component Failures in 25kV Overhead Line Equipment IECC Applications Manual Contents IECC Internal Subsystems Communications Requirements IECC Operating Specification for Signalling Control and Indications Purposes	127 127
Identification of Component Failures in 25kV Overhead Line Equipment IECC Applications Manual Contents IECC Internal Subsystems Communications Requirements IECC Operating Specification for Signalling Control and Indications Purposes IECC Technicians Manual	127 127 156
Identification of Component Failures in 25kV Overhead Line Equipment IECC Applications Manual Contents IECC Internal Subsystems Communications Requirements IECC Operating Specification for Signalling Control and Indications Purposes IECC Technicians Manual IECC Timetable Processor Edit Facilities User Guide	
Identification of Component Failures in 25kV Overhead Line Equipment IECC Applications Manual Contents IECC Internal Subsystems Communications Requirements IECC Operating Specification for Signalling Control and Indications Purposes IECC Technicians Manual IECC Timetable Processor Edit Facilities User Guide Immunity Test Requirements for Lineside Communications Systems	
Identification of Component Failures in 25kV Overhead Line Equipment IECC Applications Manual Contents IECC Internal Subsystems Communications Requirements IECC Operating Specification for Signalling Control and Indications Purposes IECC Technicians Manual IECC Timetable Processor Edit Facilities User Guide Immunity Test Requirements for Lineside Communications Systems Impedance Bonds	
Identification of Component Failures in 25kV Overhead Line Equipment IECC Applications Manual Contents IECC Internal Subsystems Communications Requirements IECC Operating Specification for Signalling Control and Indications Purposes IECC Technicians Manual IECC Timetable Processor Edit Facilities User Guide Immunity Test Requirements for Lineside Communications Systems Impedance Bonds Impedances of 25kV AC Overhead Lines for Classic System	
Identification of Component Failures in 25kV Overhead Line Equipment IECC Applications Manual Contents IECC Internal Subsystems Communications Requirements IECC Operating Specification for Signalling Control and Indications Purposes IECC Technicians Manual IECC Timetable Processor Edit Facilities User Guide Immunity Test Requirements for Lineside Communications Systems Impedance Bonds	
Identification of Component Failures in 25kV Overhead Line Equipment IECC Applications Manual Contents IECC Internal Subsystems Communications Requirements IECC Operating Specification for Signalling Control and Indications Purposes IECC Technicians Manual IECC Timetable Processor Edit Facilities User Guide Immunity Test Requirements for Lineside Communications Systems Impedance Bonds Impedances of 25kV AC Overhead Lines for Classic System	
Identification of Component Failures in 25kV Overhead Line Equipment IECC Applications Manual Contents IECC Internal Subsystems Communications Requirements IECC Operating Specification for Signalling Control and Indications Purposes IECC Technicians Manual IECC Timetable Processor Edit Facilities User Guide Immunity Test Requirements for Lineside Communications Systems Impedances of 25kV AC Overhead Lines for Classic System Implementation of the Network Rail Project Control Cycle Imposition and Removal of Emergency and Temporary Speed Restrictions	
Identification of Component Failures in 25kV Overhead Line Equipment IECC Applications Manual Contents IECC Internal Subsystems Communications Requirements IECC Operating Specification for Signalling Control and Indications Purposes IECC Technicians Manual IECC Timetable Processor Edit Facilities User Guide Immunity Test Requirements for Lineside Communications Systems Impedance Bonds Impedances of 25kV AC Overhead Lines for Classic System Implementation of the Network Rail Project Control Cycle Imposition and Removal of Emergency and Temporary Speed Restrictions Index of Network Rail Documents relating to Signalling & Communications Equipment	
Identification of Component Failures in 25kV Overhead Line Equipment IECC Applications Manual Contents IECC Internal Subsystems Communications Requirements IECC Operating Specification for Signalling Control and Indications Purposes IECC Technicians Manual IECC Timetable Processor Edit Facilities User Guide Immunity Test Requirements for Lineside Communications Systems Impedance Bonds Impedances of 25kV AC Overhead Lines for Classic System Implementation of the Network Rail Project Control Cycle Imposition and Removal of Emergency and Temporary Speed Restrictions Index of Network Rail Documents Relating to Signalling and Communications Equipment: Part 2 – Signalling Structure Drawings	127 127 156 125 167 129 167 129 67 94 152 23 23
Identification of Component Failures in 25kV Overhead Line Equipment IECC Applications Manual Contents IECC Internal Subsystems Communications Requirements IECC Operating Specification for Signalling Control and Indications Purposes IECC Technicians Manual IECC Timetable Processor Edit Facilities User Guide Immunity Test Requirements for Lineside Communications Systems Impedance Bonds Impedances of 25kV AC Overhead Lines for Classic System Implementation of the Network Rail Project Control Cycle. Imposition and Removal of Emergency and Temporary Speed Restrictions Index of Network Rail Documents relating to Signalling and Communications Equipment. Index of Network Rail Documents Relating to Signalling Equipment: Mechanical & Electrical Drawings	127 127 156 125 167 129 67 94 152 23 23 23 23
Identification of Component Failures in 25kV Overhead Line Equipment IECC Applications Manual Contents IECC Internal Subsystems Communications Requirements IECC Operating Specification for Signalling Control and Indications Purposes IECC Technicians Manual IECC Timetable Processor Edit Facilities User Guide Immunity Test Requirements for Lineside Communications Systems Impedance Bonds Impedances of 25kV AC Overhead Lines for Classic System Implementation of the Network Rail Project Control Cycle Imposition and Removal of Emergency and Temporary Speed Restrictions Index of Network Rail Documents relating to Signalling and Communications Equipment Index of Network Rail Documents Relating to Signalling Equipment: Mechanical & Electrical Drawings Index of NR Documents Relating to Signalling and Communications Equipment	127 127 156 125 167 129 67 94 152 23 23 23 23 23
Identification of Component Failures in 25kV Overhead Line Equipment IECC Applications Manual Contents IECC Internal Subsystems Communications Requirements IECC Operating Specification for Signalling Control and Indications Purposes IECC Technicians Manual IECC Timetable Processor Edit Facilities User Guide Immunity Test Requirements for Lineside Communications Systems Impedance Bonds Impedances of 25kV AC Overhead Lines for Classic System Implementation of the Network Rail Project Control Cycle. Imposition and Removal of Emergency and Temporary Speed Restrictions. Index of Network Rail Documents relating to Signalling & Communications Equipment Index of Network Rail Documents Relating to Signalling and Communications Equipment: Part 2 – Signalling Structure Drawings Index of Network Rail Documents Relating to Signalling Equipment: Mechanical & Electrical Drawings Index of Network Rail Documents Relating to Signalling Equipment Index of Network Relating to Signalling and Communications Equipment Index of Standard Designs and Details for Building and Civil Engineering Works	127 127 156 125 125 167 129 67 94 152 23 23 23 23 23 23 23 34
Identification of Component Failures in 25kV Overhead Line Equipment IECC Applications Manual Contents IECC Internal Subsystems Communications Requirements IECC Operating Specification for Signalling Control and Indications Purposes IECC Technicians Manual IECC Timetable Processor Edit Facilities User Guide Immunity Test Requirements for Lineside Communications Systems Impedance Bonds Impedances of 25kV AC Overhead Lines for Classic System Implementation of the Network Rail Project Control Cycle Imposition and Removal of Emergency and Temporary Speed Restrictions Index of Network Rail Documents relating to Signalling and Communications Equipment Index of Network Rail Documents Relating to Signalling Equipment: Mechanical & Electrical Drawings Index of NR Documents Relating to Signalling and Communications Equipment	127 127 156 125 125 167 129 67 94 152 23 23 23 23 23 23 23 34
Identification of Component Failures in 25kV Overhead Line Equipment IECC Applications Manual Contents IECC Internal Subsystems Communications Requirements IECC Operating Specification for Signalling Control and Indications Purposes IECC Technicians Manual IECC Timetable Processor Edit Facilities User Guide Immunity Test Requirements for Lineside Communications Systems Impedance Bonds Impedances of 25kV AC Overhead Lines for Classic System Implementation of the Network Rail Project Control Cycle. Imposition and Removal of Emergency and Temporary Speed Restrictions. Index of Network Rail Documents relating to Signalling & Communications Equipment Index of Network Rail Documents Relating to Signalling and Communications Equipment: Part 2 – Signalling Structure Drawings Index of Network Rail Documents Relating to Signalling Equipment: Mechanical & Electrical Drawings Index of Network Rail Documents Relating to Signalling Equipment Index of Network Relating to Signalling and Communications Equipment Index of Standard Designs and Details for Building and Civil Engineering Works	
Identification of Component Failures in 25kV Overhead Line Equipment IECC Applications Manual Contents IECC Internal Subsystems Communications Requirements IECC Operating Specification for Signalling Control and Indications Purposes IECC Technicians Manual IECC Timetable Processor Edit Facilities User Guide Immunity Test Requirements for Lineside Communications Systems Impedance Bonds Impedances of 25kV AC Overhead Lines for Classic System Implementation of the Network Rail Project Control Cycle Index of Network Rail Documents relating to Signalling & Communications Equipment Index of Network Rail Documents Relating to Signalling and Communications Equipment Index of Network Rail Documents Relating to Signalling Equipment: Mechanical & Electrical Drawings Index of Network Rail Documents Relating to Signalling Equipment Index of Standard Designs and Details for Building and Civil Engineering Works Index of Standard Electrical Power Forms	127 127 156 125 125 167 129 67 94 152 23 23 23 23 23 23 23 34 68 82
Identification of Component Failures in 25kV Overhead Line Equipment IECC Applications Manual Contents. IECC Internal Subsystems Communications Requirements IECC Operating Specification for Signalling Control and Indications Purposes IECC Technicians Manual IECC Timetable Processor Edit Facilities User Guide Immunity Test Requirements for Lineside Communications Systems Impedance Bonds. Impedances of 25kV AC Overhead Lines for Classic System Implementation of the Network Rail Project Control Cycle Imposition and Removal of Emergency and Temporary Speed Restrictions. Index of Network Rail Documents relating to Signalling & Communications Equipment Index of Network Rail Documents Relating to Signalling and Communications Equipment. Index of Network Rail Documents Relating to Signalling Equipment Index of Network Rail Documents Relating to Signalling and Communications Equipment. Index of Network Rail Documents Relating to Signalling and Communications Equipment. Index of Network Rail Documents Relating to Signalling and Communications Equipment. Index of Standard Designs and Details for Building and Civil Engineering Works. Index of Standard Maintenance Forms Index of Track Bowties	127 127 127 156 125 167 129 67 94 152 23 23 23 23 23 23 23 23 23 23 23 23 23
Identification of Component Failures in 25kV Overhead Line Equipment IECC Applications Manual Contents IECC Internal Subsystems Communications Requirements IECC Operating Specification for Signalling Control and Indications Purposes IECC Technicians Manual IECC Timetable Processor Edit Facilities User Guide Immunity Test Requirements for Lineside Communications Systems Impedances onds Impedances of 25kV AC Overhead Lines for Classic System Implementation of the Network Rail Project Control Cycle Imposition and Removal of Emergency and Temporary Speed Restrictions. Equipment Index of Network Rail Documents relating to Signalling & Communications Equipment Part 2 – Signalling Structure Drawings Index of Network Rail Documents Relating to Signalling Equipment Index of Standard Designs and Details for Building and Communications Equipment Index of Standard Electrical Power Forms Index of Standard Electrical Power Forms Index of Track Bowties Index of Track Engineering Forms	
Identification of Component Failures in 25kV Overhead Line Equipment	
Identification of Component Failures in 25kV Overhead Line Equipment IECC Applications Manual Contents. IECC Internal Subsystems Communications Requirements IECC Operating Specification for Signalling Control and Indications Purposes IECC Technicians Manual IECC Timetable Processor Edit Facilities User Guide. Immunity Test Requirements for Lineside Communications Systems. Impedances Bonds. Impedances of 25kV AC Overhead Lines for Classic System Implementation of the Network Rail Project Control Cycle. Imposition and Removal of Emergency and Temporary Speed Restrictions. Index of Network Rail Documents relating to Signalling & Communications Equipment Index of Network Rail Documents Relating to Signalling and Communications Equipment. Index of Network Rail Documents Relating to Signalling Equipment: Mechanical & Electrical Drawings. Index of Network Rail Documents Relating to Signalling Equipment. Index of Standard Designs and Details for Building and Communications Equipment. Index of Standard Designs and Details for Building and Civil Engineering Works. Index of Standard Designs and Details for Building and Civil Engineering Works. Index of Standard Designs and Details for Signalling A Communications Equipment. Index of Track Bowties. Index of Track Bowties. Index of Track Bowties. Index of Track Bowties. Index of Track Movik Information Sheets Infection Control Guidance.	127 127 126 126 129 129 167 129 167 129 167 129 129 129 23 23 23 23 23 23 23 23 23 23 23 23 23
Identification of Component Failures in 25kV Overhead Line Equipment	127 127 126 156 125 129 167 129 67 94 152 23 23 23 23 23 23 23 23 23 23 23 23 23
Identification of Component Failures in 25kV Overhead Line Equipment IECC Applications Manual Contents. IECC Internal Subsystems Communications Requirements IECC Operating Specification for Signalling Control and Indications Purposes IECC Technicians Manual IECC Timetable Processor Edit Facilities User Guide. Immunity Test Requirements for Lineside Communications Systems. Impedances Bonds. Impedances of 25kV AC Overhead Lines for Classic System Implementation of the Network Rail Project Control Cycle. Imposition and Removal of Emergency and Temporary Speed Restrictions. Index of Network Rail Documents relating to Signalling & Communications Equipment Index of Network Rail Documents Relating to Signalling and Communications Equipment. Index of Network Rail Documents Relating to Signalling Equipment: Mechanical & Electrical Drawings. Index of Network Rail Documents Relating to Signalling Equipment. Index of Standard Designs and Details for Building and Communications Equipment. Index of Standard Designs and Details for Building and Civil Engineering Works. Index of Standard Designs and Details for Building and Civil Engineering Works. Index of Standard Designs and Details for Signalling A Communications Equipment. Index of Standard Designs of Details for Building and Civil Engineering Works. Index of Standard Designs of Details for Building and Civil Engineering Works. Index of Standard Designs of Details for Building and Civil Engineering Works. Index of Track Bowties. Index of Track Bowties. Index of Track Bowties. Index of Track Bowties. Index of Track Movik Information Sheets Infection Control Guidance.	127 127 126 156 125 129 167 129 67 94 152 23 23 23 23 23 23 23 23 23 23 23 23 23
Identification of Component Failures in 25kV Overhead Line Equipment	127 127 127 156 167 129 67 94 152 23 23 23 23 23 23 23 23 23 23 23 23 23
Identification of Component Failures in 25kV Overhead Line Equipment	127 127 125 156 125 167 129 67 94 152 23 23 23 23 23 23 23 23 23 23 23 23 23
Identification of Component Failures in 25kV Overhead Line Equipment	127 127 127 125 166 129 167 94 152 23 23 23 23 23 23 23 23 23 23 23 23 23
Identification of Component Failures in 25kV Overhead Line Equipment. IECC Applications Manual Contents	
Identification of Component Failures in 25kV Overhead Line Equipment	127 127 127 156 167 129 67 94 152 23 23 23 23 23 23 23 23 23 23 23 23 23
Identification of Component Failures in 25kV Overhead Line Equipment	127 127 127 156 167 129 67 94 152 23 23 23 23 23 23 23 23 23 23 23 23 23
Identification of Component Failures in 25kV Overhead Line Equipment	127 127 127 156 167 129 67 94 152 23 23 23 23 23 23 23 23 23 23 23 23 23
Identification of Component Failures in 25kV Overhead Line Equipment	127 127 127 125 166 129 167 94 152 23 23 23 23 23 23 23 23 23 23 23 23 23
Identification of Component Failures in 25kV Overhead Line Equipment	127 127 127 125 166 129 167 94 152 23 23 23 23 23 23 23 23 23 23 23 23 23
Identification of Component Failures in 25kV Overhead Line Equipment	127 127 127 156 125 167 94 152 23 24 70 190 200 123 73 82 77 82 83 82 91 91
Identification of Component Failures in 25kV Overhead Line Equipment	127 127 127 126 167 129 67 94 94 92 23 34 68 82 200 123 73 74 73 73 74 77 82 83 82 82 82 82 91
Identification of Component Failures in 25kV Overhead Line Equipment	127 127 127 127 127 127 127 127 127 127 127 125 167 129 67 94 152 23
Identification of Component Failures in 25kV Overhead Line Equipment. IECC Applications Manual Contents IECC Coperating Specification for Signalling Control and Indications Purposes. IECC Conticians Manual IECC Trinicians Manual Impedances of 25kV AC Overhead Lines for Classic Systems Impedances of 25kV AC Overhead Lines for Classic System Implementation of the Network Rail Project Control Cycle Imposition and Removal of Emergency and Temporary Speed Restrictions Index of Network Rail Documents Relating to Signalling & Communications Equipment Index of Network Rail Documents Relating to Signalling and Communications Equipment Index of Network Rail Documents Relating to Signalling and Communications Equipment. Index of Network Rail Documents Relating to Signalling and Communications Equipment Index of Network Rail Documents Relating to Signalling and Communications Equipment. Index of Standard Designs and Details for Building and Civil Engineering Works Index of Standard Designs and Details for Building and Civil Engineering Works Index of Standard Designs and Details for Building and Civil Engineering Works Index of Track Engineering Forms Index of Track Borwies Index of Track Engineering Forms Index of Track Engineering Forms Index of Track Borwies Infersticutor Control Guidance Infrastructure Maintenance Forms Infrastructure Maintenance Process for the Management Plan for Projects Infrastructure Maintenance Restructure - Competency Matrix Infrastructure Maintenance Restructure - Competency Matrix Infrastructure Maintenance Restructure - Competency Matrix Infrastructure Maintenance Restructure - Cross Boundary Working for S&T Response Infrastructure Maintenance Restructure - Cross Boundary Workin	127 127 127 125 167 129 67 94 152 23 200 200 200 200 200 200 200 200 200 200 200 200 201 34 35 </td

Inspection and Maintenance of OLE	
Inspection and Maintenance of Permanent Way	
Inspection and Repair to Control the Risk of Derailment at Switches	
Inspection and Surveillance of Telecommunications Engineering Activities.	
Inspection and Surveillance of Telecoms Activities	
Inspection for Raising / Removing Speed Restrictions And Inspecting the Line After Track Maintenance and Refurbishment Work	
Inspection for Raising/removing Speed Restrictions and Inspecting the Line After Track Renewal Work	
Inspection of Cable & Wire Degradation Inspection of Concrete Bearers in Balfour Beatty RT60 S&C Units	
Inspection of Dorman Classic and CLS LITE LED Signals	
Inspection of Howells Re-Engineered Level Crossing Power Packs	
Inspection of Signal Engineering Maintenance Assests	
Inspection of Signal Engineering Maintenance Assess	
Inspection of Tubular Stretcher Bars on Shallow Depth Switches Fitted with an Adaptor Block	
Inspection, Maintenance and Repair Procedures for Cast, Welded and Fabricated Crossings in the Track	
Installation and Maintenance of Longitudinal Timbers	
Installation of Lineside Telephones.	17
Installation of Operational Telecommunications Equipment	
Installation of Operational Voice Recorders	
Installation of Telecommunications Equipment and Systems	
Instructions for Making out Issuing and Cancelling High Voltage Permits to Work, Sanctions for Test and Circuit State Certificates	
Insulated Rail Joints	
Insulating Shroud for Foot of Conductor Rail	
Insulation Monitoring and Fault Location Systems for Use on Signalling Power Systems	
Insulators for Concrete Sleepers with Pandrol Shoulders	
Intelligent Infrastructure Management - Data Logging Specification	
Intelligent Infrastructure Remote Condition Monitoring Manual	
Intelligent Infrastructure Remote Condition Monitoring Process	
Introduction and Management of Lookout Operated Warning System (LOWS) Equipment	
Investigation of Signalling Equipment	
IRSE Assessing Agency Network Rail Watford	
Isolation and Earthing Instructions for Cauldwell Depot TSC	6
Isolation of Switching Stations at Electrical Control Room Boundaries to Comply with issue of Permits-to-work and Sanctions-for-test Certificates	
Issue of Safety Documentation for Work on 650/750VDC Apparatus	
Issue, Storage, Routine Inspection and Testing of Rubber Gloves	
Joining of Rails by Aluminothermic Welding	
Leaks and Spills Incident Response	
Legionnaires' Disease — The Control of Legionella Bacteria in Water Systems	
Level Crossing Asset Inspection and Implementation of Minmum Action Codes	
Level Crossing Asset Management Policy	
Level Crossing Pedestal Trunion Bolts	
Level Crossing Surface Systems Level Crossing Train Detection Configuration	
Life Management of Signalling Relays, Searchlight and Banner Signals	
Lighting Requirements for Visual Track Inspection	
Limits and Test Method of Induced Voltages on Telecommunications Cables due to Electrification Systems	
Line Clear Arrangements Following Engineering Works in Axle Counter Areas – Line Clear Verification Process	11
Line Side Telephones Product Specification	17:
Lineside Facilities For Personal Safety	
Lineside Hot Axle Bearing Detectors	
Lineside Vegetation Management Manual	
Loading and Securing of Infrastructure Traffic	
Local Operation Instruction – Weymouth Station Alternative Track Feeding Arrangements	
Longitudinal timbers – Design, Installation and Maintenance (formerly RT/CE/S/038)	
Loss of High Voltage Supply to, or the Tripping of, a High Voltage Circuit Breaker for no Known Reason in a Substation Building Containing Metal C	lad
Switchgear With Bitumastic Compound Filled Busbar Chambers	
Loudspeaker Selection for PA and VA Systems	
Maintaining Track Assets at Level Crossings	
Maintenance and Contents of the National Hazard Directory	7
Maintenance Arc Welding of Rails, Switches and Crossings	
Maintenance Compliance Indicator Reporting.	
Maintenance of an EPS (Enhanced Permissible Speed) Railway.	
Maintenance of Electrification, Plant, Signalling and Telecommunications Equipment, Incorporating Asbestos Materials or Components	
Maintenance of Electro-mechanical Supervisory Equipment	
Maintenance of Mark I Overhead Line Equipment	
Maintenance of Mark Illa Overhead Line Equipment	
Maintenance of Mark IIIb Overhead Line Equipment	
Maintenance of Negative Traction Cables and Bonding for DC Conductor Rail Systems	
Maintenance of Plasma Displays (SISS)	
Maintenance of Positive Conductor Rail and Traction Cables for DC Conductor Rail Systems	
Maintenance of Track Assets	
Maintenance of Track Assets	
Valitenance Specification for Fixed Plant Equipment	
Maintenance Specification for Fixed Flant Equipment	
Major Infrastructure Changes – the Provision of Staff Briefing Material to Train Operators	
Manage Risk of Extended Closure Times at Automatic Level Crossings	
Management and Control of Projects by the OCR Team	
Management of a Problem Statement.	10
Management of Amey 3rd Line HABD Support Contract	
Management of Asset Data and Information in the Rail Vehicle Asset Register	
Management of Asset Data and information in the Rail vehicle Asset Register	
Management of Broken Rails	
Management of Building Services	
Management of Cable & Wire Insulation	

Management of Cold Weather Precautions (Track)	195	ō
Management of Contractors	90	0
Management of Data from Logging Systems & Event Recorders	150	ś
Management of Defective Cables		
Management of Disconnections that Affect Signalling Equipment	152	2
Management of Earthworks	20	2
Management of Existing Ancillary Structures		3
Management of Existing Bridges and Culverts		3
Management of Existing Buildings and Station Structures	26	2
Management of Existing Duratings and oracion of dotations		2
Management of Existing Coastal, Estuarine and River Defences		
Management of Existing Retaining Walls		3
Management of Existing Tunnels		
Management of Hot Weather Precautions (Track)	195	5
Management of Incidents Involving Damage to the OLE	57	7
Management of Industrial Rail Vehicles	440	2
Management of Industrial Rall vehicles		5
Management of Isolation, Re-sets & Restoration On Axle Counter Equipment	153	3
Management of M&EE Safety Related Event Reports	58	a
Management of Maintenance for Traction and Rolling Stock, On Track Machines and On Track Plant		
Management of Maintenance Work Within a Worksite to Prevent a Possession Overrun	82	2
Management of Manual Handling Risk	121	1
Management of Manual Ultrasonic Weld Testing		
Management of Occupational Road Risk Policy	119	Э
Management of Operational Signalling Equipment Involved in Wrong Side Failures and Incidents		
Management of Open and Leghaning Equipment involved in Wrong older and restard insidents	400	~
Management of Pan 8 and Lockspiked Track		
Management of Permanent Way Inspections	193	3
Management of Power Supplies to Telecomms Equipment		
Management of Rail Defects	195	כ
Management of Rail Stress and Critical Rail Temperatures	195	5
Management of Rail Testing using Train Based Sperry-Equipped Ultrasonic Test Unit (Sperry UTU)	186	6
Management of Rail Welding	198	٢
Management of Reports of Safety Related Geotechnical Incidents		4
Management of Reports on Bridge Strikes		
Management of Request for Extended DC Feeding Arrangements		3
Management of Responses to Extreme Weather Conditions at Structures, Earthworks and Other Key Locations	193	3
Management of Right On Arrival and Repeat Signal Failures	153	R
	4.00	2
Management of Risk Arising from Deferred Renewals		
Management of Risk Arising from Deferred Renewals (Track)	195	ō
Management of Risk at User Worked Level Crossings Equipped with Power Gate Openers (POGOs) or with Barriers and Miniature Stop Lights (MSLs)	100	h
Management of Nak a cool with or cost of cost ings Equipped with tower oute openers (10000) of with barries and Miniatale outp Eigns (MoEs)	4.0-	_
Management of Rule Book Change		
Management of Safety Related Reports for Signalling and Telecoms Failures	131	1
Management of Safety Related Reports for Signalling Failures Appendix	151	1
Management of Safety Related Reports for Telecoms Failures Appendix	177	ſ
Management of Short-term Network Change	105	5
Management of Signal Relay Reservicing		
Management of Signalling and Communication Systems		
Management of Signalling Defects	153	3
Management of Signalling Maintenance Diagrams	153	3
Management of Signalling Power Supplies	67	7
Management of Signalling Wrong Side Failures	153	3
Management of SINCS Records for Telecoms Assets	175	ō
Management of Spoken Safety Communication		
Management of the Control and Calibration of Inspection, Measuring and Test Equipment		2
Management of the Rick of Bridge Strikes		ō
	22	2
Management of the Risk of Bridge Strikes		
Management of the Risk of Bridge Strikes from Road Vehicles and Waterborne Vessels		
Management of the Risk of Bridge Strikes from Road Vehicles and Waterborne Vessels Management of Third Party Complaints	81	1
Management of the Risk of Bridge Strikes from Road Vehicles and Waterborne Vessels	81	1
Management of the Risk of Bridge Strikes from Road Vehicles and Waterborne Vessels Management of Third Party Complaints Management of Third Party Works on Network Rail Infrastructure	81 93	1 3
Management of the Risk of Bridge Strikes from Road Vehicles and Waterborne Vessels Management of Third Party Complaints Management of Third Party Works on Network Rail Infrastructure Management of Tight Clearances and Track Position	81 93 187	1 3 7
Management of the Risk of Bridge Strikes from Road Vehicles and Waterborne Vessels Management of Third Party Complaints Management of Third Party Works on Network Rail Infrastructure Management of Tight Clearances and Track Position Management of Tight Clearances and Track Position	81 93 187 196	1 3 7 6
Management of the Risk of Bridge Strikes from Road Vehicles and Waterborne Vessels Management of Third Party Complaints Management of Third Party Works on Network Rail Infrastructure Management of Tight Clearances and Track Position	81 93 187 196	1 3 7 6
Management of the Risk of Bridge Strikes from Road Vehicles and Waterborne Vessels Management of Third Party Complaints Management of Tright Clearances and Track Position	81 93 187 196 196	1 3 7 6 6
Management of the Risk of Bridge Strikes from Road Vehicles and Waterborne Vessels	81 93 187 196 196 52	1 3 7 6 2
Management of the Risk of Bridge Strikes from Road Vehicles and Waterborne Vessels		1 3 7 6 2 5
Management of the Risk of Bridge Strikes from Road Vehicles and Waterborne Vessels		1 3 7 6 2 5 1
Management of the Risk of Bridge Strikes from Road Vehicles and Waterborne Vessels		1 3 7 6 2 5 1
Management of the Risk of Bridge Strikes from Road Vehicles and Waterborne Vessels		1 3 7 6 6 2 5 1 5
Management of the Risk of Bridge Strikes from Road Vehicles and Waterborne Vessels Management of Third Party Complaints Management of Third Party Works on Network Rail Infrastructure Management of Tight Clearances and Track Position Management of Track Geometry Recording and Remedial Actions Management of Warnings and Alarms Received from Trackside Pantograph Monitoring Equipment Management of Vater Supply Management Procedure - Display Screen Equipment Managing bridge strike incidents - Good Practice Guide for Bridge Strike Nominees Managing Claims Within Maintenance Organisation	81 93 187 196 52 52 35 35 35 	1 3 7 6 6 2 5 1 5 0
Management of the Risk of Bridge Strikes from Road Vehicles and Waterborne Vessels Management of Third Party Complaints Management of Third Party Works on Network Rail Infrastructure Management of Tight Clearances and Track Position Management of Tight Clearances and Track Position Management of Track Geometry Recording and Remedial Actions Management of Warnings and Alarms Received from Trackside Pantograph Monitoring Equipment Management of Water Supply Management of Vater Supply Management Strike incidents - Good Practice Guide for Bridge Strike Nominees Managing Claims Within Maintenance Organisation Managing Complaints About Pigeons	81 93 93 187 196 196 52 35 35 35 121 35 36 34 34 34 34 34 34 34 34 34 34 34 34 34	1 3 7 6 6 2 5 1 5 0 4
Management of the Risk of Bridge Strikes from Road Vehicles and Waterborne Vessels Management of Third Party Complaints Management of Third Party Works on Network Rail Infrastructure Management of Tight Clearances and Track Position Management of Tight Clearances and Track Position Management of Track Geometry Recording and Remedial Actions Management of Warnings and Alarms Received from Trackside Pantograph Monitoring Equipment Management of Water Supply Management of Vater Supply Management Strike incidents - Good Practice Guide for Bridge Strike Nominees Managing Claims Within Maintenance Organisation Managing Complaints About Pigeons	81 93 93 187 196 196 52 35 35 121 35 80 80 34	1 3 7 6 6 2 5 1 5 0 4
Management of the Risk of Bridge Strikes from Road Vehicles and Waterborne Vessels	81 93 187 196 196 52 35 35 121 35 80 34 77	137662515047
Management of the Risk of Bridge Strikes from Road Vehicles and Waterborne Vessels	81 93 187 196 196 196 196 197 121 35 35 34 34 77 26	1376625150476
Management of the Risk of Bridge Strikes from Road Vehicles and Waterborne Vessels	81 93 187 196 196 52 35 121 35 	13766251504763
Management of the Risk of Bridge Strikes from Road Vehicles and Waterborne Vessels	81 93 187 196 196 52 35 121 35 	13766251504763
Management of the Risk of Bridge Strikes from Road Vehicles and Waterborne Vessels	81 93 187 196 196 52 35 121 35 35 36 80 34 77 26 33 32 194	137662515047634
Management of the Risk of Bridge Strikes from Road Vehicles and Waterborne Vessels	81 93 187 196 196 52 35 35 80 34 77 26 33 33 194 32	1376625150476342
Management of the Risk of Bridge Strikes from Road Vehicles and Waterborne Vessels	81 93 187 196 196 52 35 35 80 34 77 72 26 33 33 32 194 32 32 108	13766251504763428
Management of the Risk of Bridge Strikes from Road Vehicles and Waterborne Vessels	81 93 187 196 196 52 35 35 80 34 77 72 26 33 33 32 194 32 32 108	13766251504763428
Management of the Risk of Bridge Strikes from Road Vehicles and Waterborne Vessels	81 93 187 196 52 35 35 80 34 34 34 32 33 32 32 32 32 32 33 32 34 32 32 32 33 32 32 33 32 32 33 32 34 32 32 33 32 32 32 33 33 34 34 34 35 34 34 35 34 34 35 34 34 35 34 34 35 34 34 35 34 34 35 34 35 34 34 35 34 35 34 34 35 34 34 34 34 35 34 34 34 34 34 34 34 34 34 34 34 34 34	137662515047634287
Management of the Risk of Bridge Strikes from Road Vehicles and Waterborne Vessels	81 93 187 196 52 355 121 35 80 34 77 77 26 33 34 32 32 32 194 32 108 197 197	1376625150476342877
Management of the Risk of Bridge Strikes from Road Vehicles and Waterborne Vessels	81 93 93 196 196 52 35 121 35 36 34 37 77 77 26 33 194 32 194 197 197 197	13766251504763428774
Management of the Risk of Bridge Strikes from Road Vehicles and Waterborne Vessels	81 93 93 196 196 52 35 121 35 36 34 37 77 77 26 33 194 32 194 197 197 197	13766251504763428774
Management of the Risk of Bridge Strikes from Road Vehicles and Waterborne Vessels	81 93 196 196 52 35 35 35 35 36 37 35 36 37 37 32 194 32 108 32 194 32 194 32 194 32 196 32 196 32 196 34 34 34 34 34 34 35 35 36 36 36 36 36 36 36 36 36 36	137662515047634287743
Management of the Risk of Bridge Strikes from Road Vehicles and Waterborne Vessels	81 93 93 196 196 52 35 35 36 34 77 26 33 34 77 26 32 32 194 197 197 197 197 44 32	1376625150476342877434
Management of the Risk of Bridge Strikes from Road Vehicles and Waterborne Vessels	81 93 93 196 196 52 35 121 23 5 35 35 35 36 36 34 77 26 33 34 77 26 32 33 34 194 32 2 194 32 33 44 44 44 44 44 44	1 3 7 6 6 2 5 1 5 0 4 7 6 3 4 2 8 7 7 4 3 4 8
Management of the Risk of Bridge Strikes from Road Vehicles and Waterborne Vessels	81 93 93 196 196 52 35 121 23 5 35 35 35 36 36 34 77 26 33 34 77 26 32 33 34 194 32 2 194 32 33 44 44 44 44 44 44	1 3 7 6 6 2 5 1 5 0 4 7 6 3 4 2 8 7 7 4 3 4 8
Management of the Risk of Bridge Strikes from Road Vehicles and Waterborne Vessels Management of Third Party Complaints	81 93 93 196 196 52 35 121 121 35 80 34 32 33 33 32 106 32 32 106 32 32 107 197 197 197 197 197 197 26 32 32 32 107 197 197 26 32 32 32 32 32 32 32 32 32 32 32 32 32	1 3 7 6 6 2 5 1 5 0 4 7 6 3 4 2 8 7 7 4 3 4 8 4
Management of the Risk of Bridge Strikes from Road Vehicles and Waterborne Vessels	81 93 93 196 196 52 35 121 35 36 34 34 32 33 33 34 34 34 194 32 106 83 44 197 197 197 197 197 197 197 197 197 197	1 3 7 6 6 2 5 1 5 0 4 7 6 3 4 2 8 7 7 4 3 4 8 4 5
Management of the Risk of Bridge Strikes from Road Vehicles and Waterborne Vessels	81 93 187 196 52 35 121 35 80 34 77 26 33 194 32 108 32 108 32 108 32 194 32 108 32 108 197 197 197 196 196 196 196 196 196 196 196	13766251504763428774348450
Management of the Risk of Bridge Strikes from Road Vehicles and Waterborne Vessels	81 93 187 196 52 35 121 35 80 34 77 26 33 194 32 108 32 108 32 108 32 194 32 108 32 108 197 197 197 196 196 196 196 196 196 196 196	13766251504763428774348450
Management of the Risk of Bridge Strikes from Road Vehicles and Waterborne Vessels Management of Third Party Complaints Management of Third Party Works on Network Rail Infrastructure Management of Tight Clearances and Track Position Management of Tight Clearances and Track Position Management of Tack Geometry Recording and Remedial Actions Management of Warnings and Alarms Received from Trackside Pantograph Monitoring Equipment Management of Water Supply. Managing bridge strike incidents - Good Practice Guide for Bridge Strike Nominees Managing Discharges to Severs and Controlled Waters. Managing the Potential Effects of Coal Mining Subsidence. Managing the Potential Effects of Coal Mining Subsidence. Managing the Raising / Removing of Track Speed Restrictions and Inspecting the Line After Track Engineering Work Managing the Risk Arising from Mineral Extraction and Landfill Operations. Marking of Track for Stoneblowing Machines. Marking of Track for Stoneblowing Machines. Marking of Track for Stoneblowing Requirements Between Processor Based Systems Metadating and Data Transmission Requirements Between Processor Based Systems Metadating of Documents and Records. Methodology for the Demonstration of Compatibility with 50Hz Double Rail Track Circuits Methodology for the Demonstration of Compa	81 93 196 196 196 196 196 52 35 34 77 26 32 194 121 32 108 197 197 197 197 197 197 197 197	137662515047634287743484501
Management of the Risk of Bridge Strikes from Road Vehicles and Waterborne Vessels	81 93 93 93 94 94 95 95 95 95 95 95 95 95 95 95	1376625150476342877434845010
Management of the Risk of Bridge Strikes from Road Vehicles and Waterborne Vessels Management of Third Party Complaints Management of Tight Clearances and Track Position Management of Tight Clearances and Track Position Management of Tight Clearances and Track Position Management of Track Geometry Recording and Remedial Actions Management of Warnings and Alarms Received from Trackside Pantograph Monitoring Equipment Management of Water Supply. Management of Vater Supply. Management Procedure - Display Screen Equipment Managing bridge strike incidents - Good Practice Guide for Bridge Strike Nominees Managing Complaints About Pigeons. Managing Complaints About Pigeons. Managing Discharges to Sewers and Controlled Waters Managing Bructures Works. Managing Bructures Works. Managing the Potential Effects of Coal Mining Subsidence. Managing the Raising / Removing of Track Speed Restrictions and Inspecting the Line After Track Engineering Work Managing the Raisis of Alemoving of Track Speed Restrictions and Inspecting the Line After Track Engineering Work Managing the Raising / Removing of Track Speed Restrictions and Inspecting the Line After Track Engineering Work Managing the Raising / Removing of Track Speed Restrictions and Inspecting the Line After Track Engineering Work Managing the Raising / Ramoving of Track Speed Restrictions and Inspecting the Line After Track Engineering Work Managing the Raising / Ramoving of Track Speed Restrictions and Inspecting the Line After Track Engineering Work Managing the Potential Effects of Operational Simulation Marking of Track for Tamping Machines. Merking of Track for Tamping Machines. Methodology for the Demonstration of Compatibility with 50Hz Double Rail Track Circuits. Methodology for the Demonstration of Compatibility with 50Hz Double Rail Track Circuits. Methodology for the Demonstration of Compatibility with 50Hz Double Rail Track Circuits on the DC Railway. Methodology for the Demonst	81 93 93 93 94 94 95 95 95 95 95 95 95 95 95 95	13766251504763428774348450101
Management of the Risk of Bridge Strikes from Road Vehicles and Waterborne Vessels	81 93 93 93 94 94 95 95 95 95 95 95 95 95 95 95	13766251504763428774348450101
Management of the Risk of Bridge Strikes from Road Vehicles and Waterborne Vessels Management of Third Party Works on Network Rail Infrastructure Management of Third Party Works on Network Rail Infrastructure Management of Tipht Clearances and Track Position Management of Tipht Clearances and Track Position Management of Track Geometry Recording and Remedial Actions Management of Water Supply Management of Water Supply Management for Coduce - Display Screen Equipment Managing the Procedure - Display Screen Equipment Managing Claims Within Maintenance Organisation Managing Claims Within Maintenance Organisation Managing Discharges to Sewers and Controlled Waters Managing Ischarges to Sewers and Controlled Waters Managing the Potential Effects of Coal Mining Subsidence Managing the Raising / Removing of Track Speed Restrictions and Inspecting the Line After Track Engineering Work Managing the Risk Arising from Mineral Extraction and Landfill Operations Marking of Track for Stoneblowing Machines Marking of Track for Stoneblowing Machines Methanize Learning Support Methanize Learning Support Message Handling and Data Transmission Requirements Between Processor Based Systems Methadology for the Demonstration of Compatibility with 50Hz Double Rail Track Circuits Methadology for the Demonstration of Compatibility with 50Hz Double Rail Track Circuits Methodology for the Demonstration of Compatibility with 50Hz Double Rail Track Circuits Methodology for the Demonstration of Compatibility with 50Hz Double Rail Track Circuits Methodology for the Demonstration of Compatibility with 150Hz Double Rail Track Circuits Methodology for the Demonstration of Compatibility with Hortack Circuits on the DC Railway Methodology for the Demonstration of Compatibility with 16Hz Single Rail Track Circuits Methodology for the Demonstration of Compatibility with Hortack Circuits on the DC Railway Methodology for the Demonst	81 93 93 93 196 196 196 52 35 121 121 35 80 34 32 106 197 197 197 197 197 197 197 197	137662515047634287743484501017
Management of the Risk of Bridge Strikes from Road Vehicles and Waterborne Vessels. Management of Third Party Complaints. Management of Third Party Works on Network Rail Infrastructure. Management of Tight Clearances and Track Position. Management of Tight Clearances and Track Position. Management of Track Geometry Recording and Remedial Actions. Management of Track Geometry Recording and Remedial Actions. Management of Vater Supply. Management of Vater Supply. Management of Vater Supply. Management Procedure - Display Screen Equipment. Managing bridge strike incidents - Good Practice Guide for Bridge Strike Nominees. Managing Claims Within Maintenance Organisation. Managing Claims Within Maintenance Organisation. Managing Claims Within Maintenance Organisation. Managing Discharges to Sewers and Controlled Waters. Managing Structures Works. Managing Tructures Works. Managing the Potential Effects of Coal Mining Subsidence. Managing the Raising / Removing of Track Speed Restrictions and Inspecting the Line After Track Engineering Work. Managing the Raising from Mineral Extraction and Landfill Operations. Marking of Track for Stoneblowing Machines. Marking of Track for Tamping Machines. Marking of Track for Tamping Machines. Methading and Data Transmission Requirements Between Processor Based Systems. Metadata for Documents and Records. Methodology for the Demonstration of Compatibility with 50Hz Double Rail Track Circuits. Methodology for the Demonstration of Compatibility with 50Hz Double Rail Track Circuits. Methodology for the Demonstration of Compatibility with FAF2600 Track Circuits. Methodology for the Demonstration of Compatibility with FAF2600 Track Circuits. Methodology for the Demonstration of Compatibility with FAF2600 Track Circuits. Methodology for the Demonstration of Compatibility with FAF2600 Track Circuits. Methodology for the Demonstration of Compatibility with FAF2600 Track Circuits. Methodology for the Demonstration of Compatibility with FAF2600 Track Circuits	81 93 196 196 196 52 35 35 35 35 36 34 77 77 126 33 32 108 32 108 32 108 32 108 197 197 197 197 197 196 121 125 121 125 121 125 121 125 121 125 121 125 121 125 121 125 121 125 121 125 125	1376625150476342877434845010175
Management of the Risk of Bridge Strikes from Road Vehicles and Waterborne Vessels Management of Third Party Works on Network Rail Infrastructure Management of Third Party Works on Network Rail Infrastructure Management of Tipht Clearances and Track Position Management of Tipht Clearances and Track Position Management of Track Geometry Recording and Remedial Actions Management of Water Supply Management of Water Supply Management for Coduce - Display Screen Equipment Managing the Procedure - Display Screen Equipment Managing Claims Within Maintenance Organisation Managing Claims Within Maintenance Organisation Managing Discharges to Sewers and Controlled Waters Managing Ischarges to Sewers and Controlled Waters Managing the Potential Effects of Coal Mining Subsidence Managing the Raising / Removing of Track Speed Restrictions and Inspecting the Line After Track Engineering Work Managing the Risk Arising from Mineral Extraction and Landfill Operations Marking of Track for Stoneblowing Machines Marking of Track for Stoneblowing Machines Methanize Learning Support Methanize Learning Support Message Handling and Data Transmission Requirements Between Processor Based Systems Methadology for the Demonstration of Compatibility with 50Hz Double Rail Track Circuits Methadology for the Demonstration of Compatibility with 50Hz Double Rail Track Circuits Methodology for the Demonstration of Compatibility with 50Hz Double Rail Track Circuits Methodology for the Demonstration of Compatibility with 50Hz Double Rail Track Circuits Methodology for the Demonstration of Compatibility with 150Hz Double Rail Track Circuits Methodology for the Demonstration of Compatibility with Hortack Circuits on the DC Railway Methodology for the Demonstration of Compatibility with 16Hz Single Rail Track Circuits Methodology for the Demonstration of Compatibility with Hortack Circuits on the DC Railway Methodology for the Demonst	81 93 196 196 196 52 35 35 36 34 77 26 32 108 32 108 32 108 32 108 32 108 32 108 197 144 125 166 161 157 125 165 166 166 167 166 167 166 167 167	13766251504763428774348450101755

Methodology for the Demonstration of Compatibility with TPWS Trackside Equipment		
Methodology for the Demonstration of Compliance with Single Rail Reed Track Circuits on the AC Railway	1	24
Methodology for the Demonstration of Electrical Compatibility with Axle Counters		
Methodology for the Demonstration of Electrical Compatibility with DC (AC-immune) Track Circuits		
Methodology for the Demonstration of Electrical Compatibility with Double Rail Reed Track Circuits on the DC Railway		
Methodology for the Demonstration of Electrical Compatibility with Train Detection System in use on Non-Electrified Lines		
Methodology for the Determination of Interaction with Neighbouring Railways		
Miniature Stop Light Unit	1	29
Mobile Wheel Reprofiling Machines	1	13
Model Clauses for Civil Engineering Works		
Modular Signalling Handbook		
Monitoring of Spoken Safety Communications		81
Monitoring Track Over or Adjeacent to Building and Civil Engineering Works		31
National Asset Protection and Optimisation Delivery Framework		27
National Asset Protection and Optimisation Delivery Framework		27
National Operating Procedures Index		
NDS Process for the Management of Fatigue and Working Hours for Employees Undertaking Safety Critical Work	1	01
NDS Waste Management		
Network Capability Management Procedure		
Network Operations Non-Operations Staff Management Self Assurance Procedure		
Network Rail Asset Management Policy – Telecommunications Engineering		
Network Rail Assurance Framework	1	18
Network Rail Assurance Panel Processes		
Network Rail Business Continuity Management		
Network Rail National Emergency Plan (formerly NR/L2/OCS/250)		
Network Rail Requirements		94
Network Rail Requirements Manual		97
Network Rail Risk Policy		
Network Rail Security Manual		
New Starters Mentoring (Passport Scheme)		
Noise and Vibration Complaints		69
Noise and Vibration Management from Maintenance Activities		78
Non-intrusive Earth Leakage Test Adapter for Reed FDM Systems		
Notification of Energisation of New AC and DC Electrified Lines		55
NR 56V Standardised S&C - Assembly and Maintenance	2	208
NR 60 Mark 2 Standardised S&C – Assembly and Maintenance		
Oak Keys For Bullhead Rail		
OCR Incident Support for LNW Route E&P Engineers		
OCR Team Materials Process		80
Office Telephone System Installations	1	78
On-Track Machines (OTMs) Driver and Operations Standards Manual	1	03
Operating & Maintaining Escalator Trolleys at London Victoria		
Operation and Maintenance of Non-intrusive Earth Leakage Test Adapter for Reed FDM Systems Produced to Specification EDS 01/96 MOD State 3	1	25
Operation and Management of the National Radio Network	1	68
Operation and Use of Rail Vehicles and On-track Plant		
Overhead Condition Renewals (OCR) - Allocation Design		
Overhead Contact System Design Specification		
Overhead Electrified Lines – Passage of High Vehicles or Loads, or Those With Large Overhangs, over Accommodation and Occupation Level Crossings		66
Overhead Line Equipment as Installed Data Records		49
Overhead Line Equipment Campaign Changes		
Overhead Line Work Instructions		
Overlay Miniature Stop Light Equipment Specification		
Overview of Electromagnetic Coupling Between Traction Systems and Telecommunications Cables	1	78
Paired Core Compound Filled Supervisory Cable		
Pearlitic Rails		
Peer Reviews of Project, Programme and Portfolio (P3M) Investment		
Periodic Inspection and Testing of Electrical Installations, Appliances and Equipment		51
Permanent Speed Restrictions Fitted with TPWS		
Personal Protective Equipment and Workwear		
Personal Security		
Pest Management		
Piling Adjacent to the Running Line		95
Planned Assurance Inspections and Site Surveillance		77
Planned General Safety Inspections		
Planned General Safety Inspections		
Planned Preventative Maintenance of Radio Structures, Antennas and Feeders		
		07
Planned Preventative Maintenance of Radio Structures, Antennas and Feeders Planning & Programme Controls Standard Planning and Control of Steam Locomotive Operation	1	07
Planned Preventative Maintenance of Radio Structures, Antennas and Feeders Planning & Programme Controls Standard Planning and Control of Steam Locomotive Operation	1	23
Planned Preventative Maintenance of Radio Structures, Antennas and Feeders Planning & Programme Controls Standard Planning and Control of Steam Locomotive Operation Planning and Delivering Safe Work - Implementation Principles for Infrastructure Projects	1 1	23
Planned Preventative Maintenance of Radio Structures, Antennas and Feeders Planning & Programme Controls Standard Planning and Control of Steam Locomotive Operation Planning and Delivering Safe Work - Implementation Principles for Infrastructure Projects Planning and Delivering Safe Work Using Proscient in the East Midlands	1 1 1	23 23
Planned Preventative Maintenance of Radio Structures, Antennas and Feeders Planning & Programme Controls Standard Planning and Control of Steam Locomotive Operation Planning and Delivering Safe Work - Implementation Principles for Infrastructure Projects Planning and Delivering Safe Work Using Proscient in the East Midlands Planning and Managing Construction Work	1 1 1 1	23 23 20
Planned Preventative Maintenance of Radio Structures, Antennas and Feeders Planning & Programme Controls Standard Planning and Control of Steam Locomotive Operation Planning and Delivering Safe Work - Implementation Principles for Infrastructure Projects Planning and Delivering Safe Work Using Proscient in the East Midlands Planning and Managing Construction Work Planning and Scheduling Manual	1 1 1 1	23 23 20 97
Planned Preventative Maintenance of Radio Structures, Antennas and Feeders Planning & Programme Controls Standard Planning and Control of Steam Locomotive Operation Planning and Delivering Safe Work - Implementation Principles for Infrastructure Projects Planning and Delivering Safe Work Using Proscient in the East Midlands Planning and Managing Construction Work	1 1 1 1	23 23 20 97
Planned Preventative Maintenance of Radio Structures, Antennas and Feeders Planning & Programme Controls Standard Planning and Control of Steam Locomotive Operation Planning and Delivering Safe Work - Implementation Principles for Infrastructure Projects Planning and Delivering Safe Work Using Proscient in the East Midlands Planning and Managing Construction Work Planning and Scheduling Manual Planning of Engineering Access & NDS-Supplied Resource for Infrastructure Maintenance Delivery Units	1 1 1 1	23 23 20 97 83
Planned Preventative Maintenance of Radio Structures, Antennas and Feeders	1 1 1 1	23 20 97 83 96
Planned Preventative Maintenance of Radio Structures, Antennas and Feeders	1 1 1 1	23 20 97 83 96 83
Planned Preventative Maintenance of Radio Structures, Antennas and Feeders	1 1 1 1	23 20 97 83 96 83 28
Planned Preventative Maintenance of Radio Structures, Antennas and Feeders	1 1 1 1	23 20 97 83 96 83 28
Planned Preventative Maintenance of Radio Structures, Antennas and Feeders	1 1 1 1 1	23 20 97 83 96 83 28 111
Planned Preventative Maintenance of Radio Structures, Antennas and Feeders	1 1 1 1 1 1	23 20 97 83 96 83 28 111
Planned Preventative Maintenance of Radio Structures, Antennas and Feeders	1 1 1 1 1 1 1 1	23 20 97 83 96 83 28 111 116 83
Planned Preventative Maintenance of Radio Structures, Antennas and Feeders	1 1 1 1 1 1 1	23 20 97 83 96 83 28 111 16 83 32
Planned Preventative Maintenance of Radio Structures, Antennas and Feeders	1 1 1 1 1 1 1	23 20 97 83 96 83 28 111 16 83 32
Planned Preventative Maintenance of Radio Structures, Antennas and Feeders	1 1 1 1 1 1 1	23 20 97 83 96 83 28 111 16 83 32 34
Planned Preventative Maintenance of Radio Structures, Antennas and Feeders	1 1 1 1 1 1 1 1 1 1 1 1	23 20 97 83 96 83 28 111 116 83 32 34 55
Planned Preventative Maintenance of Radio Structures, Antennas and Feeders	1 1 1 1 1	23 20 97 83 96 83 28 111 16 83 32 34 55
Planned Preventative Maintenance of Radio Structures, Antennas and Feeders	1 	23 20 97 83 96 83 28 111 16 83 32 34 55 119 63
Planned Preventative Maintenance of Radio Structures, Antennas and Feeders	1 	23 20 97 83 96 83 28 111 16 83 32 34 55 119 63
Planned Preventative Maintenance of Radio Structures, Antennas and Feeders		23 20 97 83 96 83 28 111 16 83 32 34 55 119 63 52
Planned Preventative Maintenance of Radio Structures, Antennas and Feeders		23 20 97 83 96 83 28 111 16 32 34 55 119 63 52 98

Possession of the Line for Engineering Work Delivery Requirements	
Post-work Activities Following Works Using On-track Maintenance Machines Power Supply Outage Management	
Prover Supply Outage Management Preparation for use of On-track Machines	
Preparation of Site Specific Method Statement for Rail Delivery	
Preparation or Modification of Comprehensive Track Diagrams	
Preventative and Corrective Maintenance of Lever Frames	
Preventative and Corrective Maintenance of Mechanical Signalling Wire Runs and Rodding Preventative Maintenance of Signalling Assets	
Prevention Through Engineering and Design (PtED) Policy	
Preventive Maintenance of Operational Plant, 25kV Distribution, ETE and ETM Assets	
Preventive Maintenance of Operational Telecoms Assets	
Primary PCM Multiplex Equipment Principal Contractor Licensing Scheme	
Principal Supply Point (DNO + DG) Specification	
Principles, Timescales and Functional Responsibilities for Engineering Work, Access and Heavy Resource Planning	
Prioritisation of Signal Engineering Equipment Defects	
Procedure and Competence Requirements for Persons Undertaking Works in the Vicinity of High Voltage Cables	
Procedure for Creating a Technical Query Procedure for the Entry into Operational Service of Railway Infrastructure	
Procedure for the Requisitioning of Railway Spares	
Process for Closing or Downgrading Public Level Crossings	
Process for Cold-expanding Existing Fishbolt Holes by the Split Sleeve Method Using FTI Tooling and Consumables	
Process for Cold-expanding New Fishbolt Holes by the Split Sleeve Method Using FTI Tooling and Consumables	
Process for Management of Signal Engineering Technical Instructions and Notice Boards Process for Managing Telecoms Software/Hardware Changes	
Process for the Disconnection and at Risk Process for Telecom Bearer Circuits and Systems	
Process for the Implementation of New or Revised Maintenance Regimes Using Reliability Centred Maintenance (RCM)	76
Product Design for Reliability	
Product Specification - Cable Glands for use in Class II Based Signalling Power Distribution Systems	
Product Specification - Flexible Conduits for Class II Based Signalling Power Distribution Systems Product Specification - Plug Couplers for Connection of Cables to Lineside Signalling Equipment	
Product Specification for an Obstacle Detection System at Level Crossings	
Product Specification for AzLM Axle Counter Cable	
Product Specification for Connectors and Joints for Signalling Power Cables	
Product Specification for Distribution Interface Transformer Assemblies (DITA) for Signalling Power Distribution Systems	
Product Specification for Functional Supply Points (FSP) Product Specification for Fused Isolators	
Product Specification for High Voltage Cables and Accessories for Traction Supplies	
Product Specification for National Procurement of OLE Components	
Product Specification for Polymeric Insulators for Top-Contact Conductor Rails	
Product Specification for Power Transformers for Signalling Systems	
Product Specification for Signalling Power Distribution Cables	
Product Specification for Standby Diesel Generators for Signalling Supplies Product Specification For Telecoms Jumper Wire	
Product Specification for UMTS, GSM and GSM-R Modems	
Product Specification for Uninterruptible Power Supplies (UPS)	
Product Specification for Wireless Connectivity Solutions	
Production and Maintenance of Training and Assessment Solutions	
Production of Comprehensive Track Diagrams and Operations Diagrams Production of Non-Conceptual Signalling Design	
Project Advice Note (PAN) Process	
Project Interface Management	
Project Management and the Environment	
Project Procedure for Land Negotiations (Temporary and Permanent).	
Project, Programme and Portfolio (P3M) Professions Assurance Project, Programme and Portfolio Management (P3M) Framework Policy	
Property Clearance Process	
Protected Sites and Species Management	
Protection Standards and Methods of Calculation for 25kV AC Electrified Lines	
Provision of Isolation, Earthing and Indication Facilities Where Local Isolations are Permitted on AC Electrified Lines	
Provision of Track Category and Traffic Data - Work Instruction Provision, Risk Assessment and Review of Level Crossings	
Qualification and Certification of NDT Personnel Written Practice – Ultrasonic Testing	
Quality Assurance in Training & Assessment	
Quality Assurance in Training & Assessment	
R22 Refrigerant Systems – Phasing out Radio Communications for the Control Of Trains (Including On Track Machines and On- Track Plant) in Possessions	
Radio Communications for the Control Of Trains (including Of Track Machines and Of- Track Plant) in Possessions	
Rail Anders	
Rail and Baseplate Pads	
Rail Clamp Point Lock Performance Specification for the Microswitch with Independent Contacts	
Rail Delivery and Recovery	
Rail Delivery and Recovery Systems Overview Rail Failure Handbook	
Rail Friction Management	
Rail Testing – Detection Criteria	
Rail Testing: Non-ultrasonic Procedures	
Rail Testing: Portable Ultrasonic Equipment	
Railway Ballast and Stoneblower Aggregate Railway Operational Code Implementation, Variation and Review Process	
Railway Operational Code Implementation, variation and Review Process	105 זספ
Recording Method for DC Safe Setting Calculations	
Recording on Site Derailment Information	
Records Management	
Records Management of Health and Safety Files Reed Type RT Track Circuits	
REED IVOE RI (TACK GITCHIS	

Refurbishment of Underfloor Wheel Lathes	112	2
Re-gauging of Switch Units – Field Face to Field Face Method	. 197	7
Reinstatement of Absolute Track Geometry (ATG) West Coast Main Line (WCML) Routes	. 193	3
Reliability Centred Maintenance of Signalling Equipment		
Renewals Workbank Management		
Reporting and Investigation Manual		
Reporting of Electric Track Equipment Defects	62	2
Reporting of Permanent Way Failures and Incidents	. 199	9
Reporting of Track Unit Rates (part of the Network Rail Cost Analysis Framework)	9	8
Requirement for Powered Point Operating Equipment	40	7
Requirement for Powered Point Operating Equipment	. 12	1
Requirement Specification for "Signals On" Controls for SSI Schemes		
Requirement Specification for a Barrier Operation Relay for L.C. Barriers	. 130	0
Requirement Specification for a SSI Technician's Terminal		
Requirement Specification for an IECC System Monitor Terminal	120	a
Requirement Specification for Performance of Long Range Colour Light Signals		
Requirement Specification for Performance of Position Light Signals		
Requirement Specification for TDM Systems	. 128	8
Requirements for an Asset Maintenance Process		
Requirements for Colour Light Junction Signalling		
Requirements for Level Crossings		
Requirements for Maintenance of Trackwork in Depots by Depot Facility Operators	. 18	1
Requirements for Processes for Cold-expanding Fishbolt Holes by the Split Sleeve Method	. 18	1
Requirements for TASS Infrastructure – Installation, Test and Maintenance		
Requirements for TASS Infrastructure – System Description.	15	5
	. 10.	3
Requirements for TASS Infrastructure – System Design		
Requirements for the Operation of the Dynamic Track Stabiliser on or Adjacent to Structures		
Requirements for the Provision and Management of TASS Infrastructure Data	. 12	5
Requirements for the Provision of SPAD Alarms at Signalling Control Centres		
Requirements for the Weekly Operating Notice, Periodical Operating Notice and Local Operating Instructions (incl. Sectional Appendix)		
Resistive Type Live Line Indicators		
Responsive Maintenance	36	6
Restrictions on Entry into Substations Equipped with GEC Type KC 33kV Switchgear	48	8
Retro-reflective Temporary Speed Equipment		
Review and Commit Planned Work		
Risk Analysis of Signalling Relays	. 15	7
Risk Assessment and Briefing of Timetable Change	. 10	5
Risk Based Campaign for the Installation of Tubular Stretcher Bars	. 16	1
Risk Based Maintenance – Implementation Guidance		
Risk Control Manual		
Risk Control Manual	04	4
Road Vehicle Incursions: Risk Assessment of Public and Non-Public Bridge and Neighbouring Sites		
ROSE Project – Implementation Guide	. 15	5
Route Business (Non-Operations) Briefing Process	76	6
Routine Inspection and Maintenance of Diesel and Electrically Driven Compressed air Installations		
S&C System Specification for the Design of Switches and Crossings		
S&C Track Design Good Practice Guide		
Safe Working Practices When Working on or Near Signalling Equipment		
Safe Working Practices When Working on or Near Signalling Power Distribution Equipment Above 175 Volts	. 154	4
Safety of People Working on or Near the Line		
Safety Procedure Manuals		
Safety / Vicidation and Constraints and Constr		0
Safety Validation of Organisational Change		
Saw and Disc Cutting and Drilling of Rail		
Scanning of Documentation	7	5
Scour Assessment of Bridges, Culverts and Retaining Walls	3'	1
Screening Conductor for the Immunisation of Telecommunications Cables		
Sentinel Scheme Rules		
Serviceable Concrete Sleepers for use in Running Lines and Sidings		
Serviceable Rail for use in Running Lines and Sidings	. 180	0
Serviceable Switches and Crossings		
Sharing Framework for Information		
Short-term Works Planning in Infrastructure Maintenance		
Shunting Vehicles for use with Underfloor Wheel Lathe Facilities.		
Signal Box Telephone Concentrator System Design and Application Requirements		
Signal Engineering Involvement in Civil Engineering Work	. 150	0
Signal Engineering: Implementation of IRSE Licensing Scheme - the Route to Competence		
Signal Maintenance Specifications.		
Signal Overrun Risk Assessment - Gap Analysis		
Signal Post Telephone Concentrator Systems		
Signal Sighting Assessment Process	. 13 [.]	1
Signaller's Operating Guide for the use of the IECC Signalling Workstation	. 12!	5
Signalling and Telecommunications Telecoms Clearance for Fixed Transmitters		
Signalling Asset Policy		
Signalling Cable Equivalent Sizes		
Signalling Centre Desks	7	1
Signalling Design Handbook	. 132	2
Signalling Equipment Affected by Emergency and Temporary Speed Restrictions		
Signalling Equipment Support Specification		
Organimy Equipment Oupport Operation Nation (CION/EN024) Circaling Dates	. 10	1
Signalling Equipment Workshop Engineering Notice (SIGWEN021) Signalling Relays		
Signalling Functional Power Loads Data Management		
Signalling Infrastructure Condition Assessment (SICA) Handbook	. 13	5
Signalling Installation		
Signalling Maintenance Task Intervals		
Signalling Maintenance Testing Handbook (NR/SMTH)		
Signalling Maintenance Vehicle Stock Check and Replenishment	15'	2
Signalling of Modular Switch and Crossing Renewals		
Signalling of Modular Switch and Crossing Renewals	. 143	3
	. 14: . 14:	3 3

Signalling Power Distribution Equipment above 175 Volts	
Signalling Principles Handbook	
Signalling Product Specifiactions	
Signalling Relays (SIGTAN020)	
Signalling Requirements for the Application Design & Management of Points	
ignalling Responsibilities for S&C Maintenance ignalling Risk Assessment Handbook	
ignalling Scheme Plan Number Controls	
signalling Scheme Plan Technical Approval Process	
Signalling Scope of Work for Switch and Crossing Renewal Projects	13
signalling Works Test Specifications and Historical Test Value Data	15
ignalling Works Testing Handbook	14
ignals Passed at Danger and Signal Reversions	
SIGTAN008 Sangamo/Schlumberger Time Switches Used at Level Crossings	1
SIGTAN010 Circuit Controllers Used with BR843 Level Crossing Lifting Barriers	
SIGTAN012 Cables and Wiring Used for Signalling Systems	
SIGTANO14 Mechanical Handbook	
GTAN016 Westinghouse M3 Point Machine	
IGTAN019 Westinghouse Signal Machines	
IGTAN023 Signal Post Replacement Switches	1/
IGTAN024 Signalling Control Panels	1!
IGTAN025 Electric Lever Locks and Circuit Controllers	15
IGTAN026 Track Circuit Equipment	1!
IGTAN030 Earth Testing of Bus-bars	1
IGTAN032 Alignment of Colour Light Signals	
IGTAN036 Test and Measurement Meters	
GTAN039 Signals (General)	
GTAN040 Train Protection Systems	1t 47
GTAN041 Ballery Cells	
GTAN044 Level Crossings	
GTAN046 Treadles	
GTAN047 Points (General)	
GTAN048 TPWS Trackside Equipment	
GTAN050 Western Region Type Barrier Machine Hydraulic Ram-ram Pin Failure	1
GTAN051 GEC FDM Reed Equipment	1
GTAN052 TPWS in Radio Electronic Token Block (RETB) - Faulting Guidance	
GWEN003 GEC-GS HW Point Machine	
GWEN006 Smiths Industries Clamp Lock Power Pack	
GWEN007 BR843 Level Crossing Lifting Barriers	10
GWEN008 Westinghouse Signal Machines	
GWEN011 BR817 Hydraulic Clamp Lock Power Packs GWEN014 Labelling of Signalling Equipment	10
IGWEN014 Labelling of Signaling Equipment	10
licone–Rubber Covered Primary Live Line Insulated Poles	
Iver Migration	
INCS (Šignalling) For Network Rail Fault Management	
ngle to Three Phase Converter Installations	
ting Requirements for Lineside Apparatus Housings	1
ttingbourne - Sheerness: Control and use of VHLC Local Control Panels	1
ills Assessment Scheme	
ourcing and Purchasing Policy	
purcing and Supplier Governance Policy	
ecial Inspection of AOCL/AOCL+B and ABCL Level Crossings Including Power Supplies	
vecial Inspection of Architectural Features Attached to Station Building Assets	
pecial Inspection of Bonding at Bridges, Tunnels and Other Overline Structures Decialist Risk Assessment - COSHH for Functions other than Maintenance, Operations and Customer Services and the National Delivery Service (NDS)	
ecialist Risk Assessment - COSHH for Functions other than Maintenance, Operations and Customer Services and the National Delivery Service (NDS)	
ecialist Risk Assessment - COSHH for NDS	
cialist Risk Assessment - Hand Arm Vibration	
ecialist Risk Assessment – New and Expectant Mothers	
ecialist Risk Assessment - Workplace Noise	
ecialist Risk Assessment COSHH	1
ecification for 11, 22, 33 kV Aux. Transformer up to and Including 500kVA for DC Traction Substations	
ecification for 25-0-25kV Traction Autotransformers	
ecification for 25kV AC System Protection Calculations	
ccification for 25kV Booster Transformers for AC Electrified Lines	
ecification for 25kV Disconnectors, Earthing Switches and Switches	
ecification for 415V and 440V Changeover Switchboards for DC Traction Substations	
ecification for Ancillary Wiring of Electrical Distribution Equipment on AC and DC Electrified Lines	
ecification for B.T. Circuits – Procurement Requirements	
ecification for Cable Troughing	
ecification for Calculation of Protection Settings for DC Circuit Breakers	
ecification for Class II Based Signalling Power Distribution Systems	
ecification for Computer Aided Design	
ecification for Computer Aided Design Formats for Electrification and Plant Documentation	
ecification for DC Immune 25kV Single Phase Isolating Transformers for Interfaces Between AC and DC Electrified Lines	
ecification for Design and Maintenance of Hydraulic Fluid Power Systems	
ecification for Earthing and Bonding for Dollands Moor International Freight Yard	
ecification for Impedance Protection Relay for 650/750V DC Track Feeder Circuit Breakers	
pecification for Installation of Cable Routes Forming Part of The Traction Distribution System Decification for Network Rail Telecoms Systems Architecture, Technical Design and Test Assurance	

Specification for Optical Fibre Network Design	173
Specification for Outdoor Ancillary Cubicles for 25kV AC Isolation Transformers	
Specification for Point Interface Location	
Specification for Prefabricated and Modular Steel Housings for Electrical Distribution Equipment on DC Electrified Lines	
Specification for Protection and Control Devices for Electrical Systems	
Specification for Railway Pumping Installations	
Specification for Remote Control Equipment for Electrical Distribution Systems	
Specification for Secure Configuration and Management of Network Rail Telecom Internet Protocol (IP) Networks, Systems and Devices	174
Specification for Signal Sighting Assessment	
Specification for Signalling Power Supplies	
Specification for Station, Footpath, Bridleway, and User Worked Level Crossings.	
Specification for Step-down 3-phase Transformers and Earthing Resistors for Power Distribution in DC Traction Systems	
Specification for the Assessment and Certification of Protective Coatings and Sealants	
Specification for the Inspection and Minor Maintenance of Lineside S&T Cable Routes.	
Specification for the Installation and Operation of Buffer Sections and Permanently Earthed Sections in AC Overhead Line Equipment	
Specification for the Maintenance of Analogue Transmission Systems	172
Specification for the Maintenance of Cable Distribution Frames and Location Cases	175
Specification for the Maintenance of CCTV Cameras	
Specification for the Maintenance of CCTV Monitoring Equipment	
Specification for the Maintenance of CCTV Video Recorders	
Specification for the Maintenance of CIS Computers	
Specification for the Maintenance of Clocks	
Specification for the Maintenance of Customer Information System Monitors	
Specification for the Maintenance of DOO(P) CCTV, Guard-Assisted CCTV and DOO Mirror Systems	
Specification for the Maintenance of Driver-to-Signalbox Radio Systems (CSR and SMA)	
Specification for the Maintenance of Electro-mechanical Concentrators	
Specification for the Maintenance of Electronic PABX Concentrators	169
Specification for the Maintenance of Electronic PABX Switches	172
Specification for the Maintenance of GSM-R Radio BTS, BSC, TCU, Repeater & IVRS Equipment	
Specification for the Maintenance of Help Points	171
Specification for the Maintenance of LCD/LED Displays	171
Specification for the Maintenance of Lineside Plug Points and Tunnel Emergency Communication Systems (Pinch Wires)	170
Specification for the Maintenance of Lineside Telephones and Tail Cables	
Specification for the Maintenance of National Radio Network (NRN) and Overlay Radio Network (ORN)	169
Specification for the Maintenance of Network Control Processor Systems	
Specification for the Maintenance of Public Address PCs	171
Specification for the Maintenance of Public Address Systems	171
Specification for the Maintenance of Radio Electronic Token Block Telecoms Equipment	
Specification for the Maintenance of Recorded Announcement Equipment	
Specification for the Maintenance of Telecommunication Earths and Screening Systems	
Specification for the Maintenance of Telecoms Copper Cables	
Specification for the Maintenance of Telecoms Digital Transmission Systems	
Specification for the Maintenance of Telecoms Optical Fibre Cables	
Specification for the Maintenance of Telephone Instruments in Operational Buildings	
Specification for the Maintenance of UHF Spot Scheme and Marine Radio Systems	
Specification for the Maintenance of Whiteley PETS	
Specification for the Management of Safety Related Infrastructure Records	
Specification for the Preparation and Implementation of Train Describer System Parameter Tables	128
Specification for the use of Protective Coating Systems	
Specification for the Welding of Transformer Tanks and Conservators During Manufacture	
Specification for Transformer/rectifier Equipments for DC Traction Substations	
Specification for Tyne and Wear Metro (Sunderland Extension) – OLE Maintenance	
Specification of Batteries and Battery Charging Equipment for Electrification Applications	
Specification of Indoor Switchgear for 11, 22, 33kV Distribution Systems for DC Traction Substations	
Specification of Low Voltage Electrical Installations on Railway Premises (Including Plugs, Sockets, Trailing Leads and Appliances)	
Specification of Maintenance Frequency and Defect Prioritisation of Overhead Line Electrification Equipment	
Specification of Security Palisade Fencing for Electrical Distribution Installations for AC and DC Electrified Lines	
Specification of Voltage Testing of High Voltage Electrical Distribution Equipment (Including Cables) on AC and DC Electrified Lines	
Specification: Concrete Sleepers and Bearers Sponsor's Handbook	
SSI Applications Manual Contents SSI Configuration Guide	
SSI Hardware Problems SSI Long Line Link Telecommunications	450
SSI Program and Data Problems	
	127
	127 155
SSI Technicians Manual	127 155 156
SSI Technicians Manual Standard for Replacement Components to be Used on Electrification Equipment	127 155 156 64
SSI Technicians Manual Standard for Replacement Components to be Used on Electrification Equipment Standard Maintenance Procedure: Ordering of Switch and Crossing Components	127 155 156 64 195
SSI Technicians Manual Standard for Replacement Components to be Used on Electrification Equipment Standard Maintenance Procedure: Ordering of Switch and Crossing Components Standards and Controls Management Manual	127 155 156 64 195 38
SSI Technicians Manual Standard for Replacement Components to be Used on Electrification Equipment Standard Maintenance Procedure: Ordering of Switch and Crossing Components Standards and Controls Management Manual Standards Challenge - Application Form	
SSI Technicians Manual Standard for Replacement Components to be Used on Electrification Equipment Standard Maintenance Procedure: Ordering of Switch and Crossing Components Standards and Controls Management Manual Standards Challenge - Application Form Standby Power Supply Requirements for Telecommunications Equipment	
SSI Technicians Manual Standard for Replacement Components to be Used on Electrification Equipment Standard Maintenance Procedure: Ordering of Switch and Crossing Components Standards and Controls Management Manual Standards Challenge - Application Form Standby Power Supply Requirements for Telecommunications Equipment Steel Keys for Bullhead Rail	127 155 64 195 38
SSI Technicians Manual Standard for Replacement Components to be Used on Electrification Equipment Standard Maintenance Procedure: Ordering of Switch and Crossing Components Standards and Controls Management Manual Standards Challenge - Application Form Standby Power Supply Requirements for Telecommunications Equipment Steel Keys for Bullhead Rail Steel Sleepers	
SSI Technicians Manual Standard for Replacement Components to be Used on Electrification Equipment Standard Maintenance Procedure: Ordering of Switch and Crossing Components Standards and Controls Management Manual Standards Challenge - Application Form Standby Power Supply Requirements for Telecommunications Equipment Steel Keys for Bullhead Rail Steel Sleepers Stock Rail Bolt Torque Application	
SSI Technicians Manual Standard for Replacement Components to be Used on Electrification Equipment Standard Maintenance Procedure: Ordering of Switch and Crossing Components. Standards and Controls Management Manual Standards Challenge - Application Form Standby Power Supply Requirements for Telecommunications Equipment Steel Keys for Bullhead Rail Steel Sleepers Stock Rail Bolt Torque Application Storage, Installation & Testing of TSR & ESR AWS Magnets	
SSI Technicians Manual Standard for Replacement Components to be Used on Electrification Equipment Standard Maintenance Procedure: Ordering of Switch and Crossing Components Standards and Controls Management Manual Standards Challenge - Application Form Standby Power Supply Requirements for Telecommunications Equipment Steel Keys for Bullhead Rail Steel Sleepers Stock Rail Bolt Torque Application Storäge, Installation & Testing of TSR & ESR AWS Magnets Strructural Assessments	
SSI Technicians Manual Standard for Replacement Components to be Used on Electrification Equipment Standard Maintenance Procedure: Ordering of Switch and Crossing Components. Standards and Controls Management Manual Standards Challenge - Application Form Standby Power Supply Requirements for Telecommunications Equipment Steel Keys for Bullhead Rail Steel Sleepers Stock Rail Bolt Torque Application Storage, Installation & Testing of TSR & ESR AWS Magnets	
SSI Technicians Manual Standard for Replacement Components to be Used on Electrification Equipment Standard Maintenance Procedure: Ordering of Switch and Crossing Components Standards and Controls Management Manual Standards Challenge - Application Form Standby Power Supply Requirements for Telecommunications Equipment Steel Keys for Bullhead Rail Steel Sleepers Stock Rail Bolt Torque Application Storage, Installation & Testing of TSR & ESR AWS Magnets Structural Assessments Structure Gauge Recording	
SSI Technicians Manual Standard for Replacement Components to be Used on Electrification Equipment Standard Maintenance Procedure: Ordering of Switch and Crossing Components. Standards and Controls Management Manual Standards Challenge - Application Form Standby Power Supply Requirements for Telecommunications Equipment Steel Keys for Bullhead Rail Steel Sleepers Stock Rail Bolt Torque Application Storage, Installation & Testing of TSR & ESR AWS Magnets Structural Assessments Structural Assessments Structure Gauge Recording STS Concentrator Auto Line Card Supplementary Audible Warning Device (SAWD) for Footpath and Bridleway Level Crossing Systems Protected by a Whistle Board	127 155 64 195
SSI Technicians Manual Standard for Replacement Components to be Used on Electrification Equipment Standard Maintenance Procedure: Ordering of Switch and Crossing Components Standards and Controls Management Manual Standards Challenge - Application Form Standby Power Supply Requirements for Telecommunications Equipment Steel Keys for Bullhead Rail Steel Sleepers Stock Rail Bolt Torque Application Stork Rail Bolt Torque Application Storage, Installation & Testing of TSR & ESR AWS Magnets Structural Assessments Structure Gauge Recording STS Concentrator Auto Line Card	
SSI Technicians Manual Standard for Replacement Components to be Used on Electrification Equipment Standard Maintenance Procedure: Ordering of Switch and Crossing Components. Standards and Controls Management Manual Standards Challenge - Application Form Standby Power Supply Requirements for Telecommunications Equipment Steel Keys for Bullhead Rail Steel Sleepers Stock Rail Bolt Torque Application Storage, Installation & Testing of TSR & ESR AWS Magnets Structural Assessments Structural Assessments Structure Gauge Recording STS Concentrator Auto Line Card Supplementary Audible Warning Device (SAWD) for Footpath and Bridleway Level Crossing Systems Protected by a Whistle Board Supplementary Audible Warning Device (SAWD) Route Business Process	
SSI Technicians Manual	
SSI Technicians Manual Standard for Replacement Components to be Used on Electrification Equipment Standard Maintenance Procedure: Ordering of Switch and Crossing Components Standards and Controls Management Manual Standards Challenge - Application Form Standby Power Supply Requirements for Telecommunications Equipment Steel Keys for Bullhead Rail Steel Sleepers Stock Rail Bolt Torque Application Storage, Installation & Testing of TSR & ESR AWS Magnets Structure Gauge Recording Structure Gauge Recording STS Concentrator Auto Line Card Supplementary Audible Warning Device (SAWD) for Footpath and Bridleway Level Crossing Systems Protected by a Whistle Board Supplementary Audible Warning Devices (AWDs) at Footpath and Bridleway Level Crossings Protected by a Whistle Board Supplementary Point Drives and Detection	
SSI Technicians Manual	127 155 64 195

		~~
Supply and Maintenance of Personal Protective Equipment.		
Supply Chain Operations, T&RS and OTM Engineering and Management Manual		
Supply of Optical Fibre Patchcord and Pigtail Assemblies Surveillance of Signal Engineering Activities	- 1. 1'	20
Switch & Crossing Assemblies		
Synchronous Digital Hierarchy Multiplexing Equipment	10	66
Target Earth Calculation Methodology for Signalling Power Systems		
Technical Audit Procedure for Plant and Traction and Rolling Stock.	1	16
Technical Briefing Document		
Technical Competency Requirements for Design of Overhead Line Equipment		49
Technical Requirements for Legacy Train Radio Communication		
Technical Requirements for Security CCTV Systems on Network Rail Infrastructure		
Telecom Cable and Route Installation	. 1	78
Telecom Maintenance Testing & Fault Investigation Process	. 1	74
Telecommunications Optical Fibre Cable		
Telecoms Asset Management	. 10	67
Telecoms Assurance and Compliance		
Telecoms Back Up Power Selection Guidance		
Telecoms Design		
Telecoms Installation		
Telecoms Lineside Copper Cable Enclosures		
Telecoms Maintenance Work Instructions Handbook		
Telecoms Network Terminating Points.		
Telecoms Testing and Commissioning Procedure		
Temporary Insulating Covers for Network Rail Signalling Location Cases Temporary Vehicular Level Crossings and Temporary Increased use of Existing Level Crossings		
Test and Inspection Plan	. 11	07
Testing and Commissioning of New or Modified Overhead Contact Systems		
Testing and Commissioning of Telecommunications Equipment and Systems		
Testing for Drugs and Alcohol		
Testing Requirements – Operational Voice Recorders	- 1/ 1'	-2 77
Testing Requirements – Operational voice Recorders		
Testing Requirements - Security CCTV		
Testing Requirements – Signal Box Concentrator		
Testing Telephones at Level Crossings		
The Application of the Observational Approach to the Design of Remedial Works to Earthworks		
The Assessment of Underbridge Capacity		
The Collection and Recording of E&P Condition Data	'	79
The Definition and Review of Maintenance Compliance Indicators	···· '	76
The Design of Car Parks for Railway Stations and Depots		34
The Installation and Maintenance of Stretcher Bars		
The Installation and Upgrading of Escalators and Passenger Conveyors		
The Installation of Electric Point Heating	(68
The Installation of Switching Station Slab Foundation Bases	(66
The Loading Manual for Infrastructure Traffic		
The Maintenance of Processor Controlled Concentrators.		
The Management of Heat Related Emergency Restrictions of Speed Resulting from High Air Temperatures		
The Management of Rail Defect Removal Timescales The Management of Reports of Safety-Related Events on Civil Engineering Infrastructure		
The Management of Structures		
The Management of the Movement of Abnormal Road Loads	••••	21
The Provision of Track Category and Traffic Data - Procedure		63
The Provision of Welfare Facilities		
The Removal and Reporting of OLE Defects by the OCR Team.		
The Reporting, Investigation and Recording of Safety and Sustainable Development Events and Close Calls within Infrastructure Projects	1	23
The Siting of Pantograph Monitoring Equipment.		
The Specification and Design of Plain Line Track Renewals		
The Structural Assessment of Underbridges		
The Survey and Design of Telecoms Cable and Route	. 1	78
The Transmission of Safety Related Information		
The Use of Protective Treatments and Sealants	;	35
Topographic, Engineering, Land and Measured building surveying – Overhead Line Electrification	. 19	96
Topographic, Engineering, Land and Measured Building Surveying – Strategy and General		
TPWS – Selection of Signals and Other Locations for Provision of Track Sub-system	. 12	27
TPWS – Track Sub-system Equipment		
TPWS – Track Sub-system Installation Requirements		
TPWS - Transmitter Loop Requirements and Positioning		
TPWS in Areas Where the Control of Train Rovements is by RETB Signalling		
TPWS Self Powered Overspeed Sensor (SPOSS) Battery Procurement Specification.		
TPWS Signalling Interface Design Requirements		
Track Ballast Returned by Automatic Ballast Cleaners		
Track Bed Investigation, Design and Installation		
Track Blanketing Sand Track Cable for DC Electrified Lines		
Track Cable for DC Electified Lines		
Track Circuit Assister Interference Detectors		
Track Circuit Interrupters		
Track Circuit Operating Device (1-00D) Identification of Locations for use		
Track Datum Markers on all Overhead Electrified Lines		
Track Design Handbook		
Track Gauge Specification		
Track Geometry and Rail Ultrasonic Testing Inspection Plans – Compliance Check		
Track Geometry Recording		
Track Geometry: Management of Recording and of Intervention and Immediate Actions Limits	. 18	85
Track Lubricants		
Track Maintenance Handbook		
Track Maintenance Renewal or Alteration - Used Ballast and Excavation Waste Handling	'	70

Track Quality Requirements at Wheel Impact Load Detection System Locations Track Standard Drawings (RE/PW Series)	
Track Visitor Permits	
Track Warning Systems	
Tracklink 2/HSD2000 Platform Identification Beacon System (PIBS) For Selective Door Operation (SDO)	
Trackside Pantograph Monitoring Equipment	
Traction Power Isolation Documentation	
Train Actuated Disconnector (TAD)	
Train Borne Monitoring of Traction Power Contact Systems Train Detection	
Train Detection and Warning System (TPWS) – Failure Indication Unit	۱ <i>۲۲</i> 128
Trainer Approval	43
Training and Competence in Telecommunication Engineering	
Training Evaluation	
Training, Competence and Assessment in Accident and Incident Investigation	
Training, Planning and Administration	
Traumatic Incident Management	
Tunnel Emergency Communication Wire Product Specification Unit Twin Copper Telecommunications Cable	
Urgent Corrective Maintenance of E&P Assets	
Use of Ballast Gluing to Increase the Lateral Resistance of Track	
Use of Lookout Operated Warning System (LOWS) Equipment	
Use of Work Activity Risk Assessment in a Safe System of Work (P&E)	
VDU Based Signalling Control System	
Vehicle Lifting Jacks	
Verification Protocol for Assessment in The Line (AiTL)	
Vital Signalling Timer	
VT1 Type Relays Inspection	
Warning and Other Signs for AC and DC Electrified Lines	
Waste Management	
Waste Management Manual	
Waterproofing Systems for Underline Bridge Decks	
Waterproofing Underline Bridge Decks	
Weather – Managing the Operational Risks	
Weekly Operating Notice - Format and Content	
Welding Process - Repair of Wheelburns and Squats	
Welding Process – Use of Welding Tents	
Welding Process – Use of Welding Umbrella and Support Clamp Westinghouse Signals FS2600 Track Circuits	
Westinghouse Signals F32000 Track Circuits	
Weelset and Axle Bearings Manual	
Winching Overhead Line Conductors	
Wind Loading of Overhead Line Equipment and Structures	
Wiring of Copper Telecoms Terminations	
Wood Sleepers, Bearers and Longitudinal Timbers	
Work Activity Risk Assessments	
Work Activity Risk Management	
Work Instruction for Carrying out Testing on all Electrified Lines	
Work Instruction for Derect Reporting	
Work Instruction for Network Rail/Euro Tunnel Electrical Interface at Folkestone Operating and Maintenance Procedures	
Work Instruction for Production of Mean and Peak Current Profiles for 25kV AC Electrification	
Work Instruction for the Maintenance of Public Address Voice Alarm (PAVA) Equipment	
Work Instruction for the Maintenance of Telecommunication Power Plant, Batteries, Inverters and Uninterruptible Power Supplies	
Work Instruction for the Maintenance of Voice Recorders	
Work Instruction for the Manual Installation of Telecommunications Cables	
Work Instruction for the Operation of 11kV Supplies at Slade Green Depot, Ashford IECC and Victoria Station	
Work Instructions for Ultrasonic Rail Testing	
Working Instructions for DC Electrified Lines in the Liverpool Area	
Working of Passenger Trains Over Non-Passenger Lines	
Working on or About 25kV AC Electrified Lines	
Working on or Adjacent to Conductor Rail	
Working on or Near 650V Signalling Power Supplies	
Working Safely at Height	
Working Safely at Height Manual	
Working safely in the vicinity of buried services	
Working with Information Classifications - Security	
Works Planning Using PossMan	
Worksafe Procedure	
Worksafe Review Procedure	

Individual Standards Order Form - Network Rail Standards

Please send me the following publication	tions. (See page 15 for p	rice bands)		
Standard/Module No. Title		Quantity	Paper/ Digital	Total
			Subtotal	
Delivery & Packaging (Paper only) UK	1-2 Days) add 5% (Min £	5.95+VAT, ma	ax £50+VAT)	
	4-5 Days) add 7% (Min £9			
	Days) add 15% (Min £14.			
			AND TOTAL	
Payment method:	Delivery address:			
Payment enclosed (cheques made payable to IHS)	Name			
Please charge my credit card	Job title			
AMEX Mastercard/Eurocard	Company			
VISA Switch/Maestro	Address			
Card Security No.				
Card No.				
Start Date / Expiry Date /	Telephone			
Signature	Email			
	Opt-in news and (Please clearly p			
	EC CUSTOMERS. Please i MOMS / FPA / IVA / ALV reg			
Network Rail Document Centre	L			

Network Rail Document Centre IHS Retail, IHS Global Ltd Capitol Building, Oldbury Bracknell RG12 8FZ Tel: 01344 328039 Fax 01344 328005 Email: emeastore@ihs.com Please quote ref:Nr109 when placing an order

